THE EFFECT OF ADDITION OF CHIA SEEDS ON STORAGE PERIOD OF PROCESSED MEAT AND ITS EFFECT ON THE FINAL PRODUCT QUALITY

By

Thnaa M. H. Gouda Assist Prof of Food science and nutrition, Home Economics Department, Faculty of Specific Education, Fayoum University drthnaa@yahoo.com Noheer Galal Elden Rashad Lecture of Food science and nutrition, Home Economics Department, Faculty of Specific Education, Fayoum University, P. 0.63514, Fayoum, Egypt. ngr00@fayoum.edu.eg

Research Journal Specific Education

Faculty of Specific Education Mansoura University

ISSUE NO. 85 JULY , 2024

— The Effect of addition of chia seeds on storage period of processed meat and its effect

-

Research Journal Specific Education - Issue No. 85 - July 2024

THE EFFECT OF ADDITION OF CHIA SEEDS ON STORAGE PERIOD OF PROCESSED MEAT AND ITS EFFECT ON THE FINAL PRODUCT QUALITY

Thnaa M. H. Gouda* Noheer Galal Elden Rashad **

Abstract:

This study aimed to verify the effect of chia seed (Salvia hispanica) at concentrations of 1%, 3% and 5% as an antimicrobial in sausage frankfurter and to evaluate pH, lipid stability, and microbiological stability and sensory attributes during refrigerated storage, measurement of lipid stability by TBARs values; microbiological; and sensory analysis. The results regarding the pH of the sausage increased over time in storage. After 14 days of storage, TBARs values were 1.62 mg MDA/ kg for the treatment with 3% chia extract and 2.87 mg MDA/kg for the control treatment. Microbiological analyzes on day 14 recorded a noticeable decrease in all samples prepared with chia seeds, especially at a concentration of 5%. While samples on day 21 showed an increase in their numbers at the end of storage. The sensory evaluation characteristics were maintained. The extract of chia seed (Salvia hispanica) at a concentration of 3% was shown to inhibit lipid oxidation of sausages frankfurter and microbial inhibition of Enterobacteriaces bacteria during the storage period.

Keywords:

Chia seeds, smoked meats, storage condition and Antioxidant.

Introduction

Sausages are one of the most popular foods among all people with different ages. Frankfurter is a smoked sausage, the fat particles are distributed inside it, and manufactured Frankfurter is found in local stores. In addition, frankfurters-type sausages are the most widespread type of emulsified meat product in the world (Safaa et al., 2019; Ashura Katunzi-

^{*} Assist Prof of Food science and nutrition, Home Economics Department, Faculty of Specific Education, Fayoum University.

^{*} Lecture of Food science and nutrition, Home Economics Department, Faculty of Specific Education, Fayoum University, P. O.63514, Fayoum, Egypt

Kilewela et al., 2021), mainly differentiated by the seasonings used and to regional preferences (Jandásek, 2014). On the other hand, the consumption of this type of product is related to negative health concerns, even if it is manufactured according to international or local specifications (Zettel and Hitzmann, 2013; Grasso et al., 2014), The reason is because its technical components are rich in fats (Novakovic et al., 2019). Hence, the contamination in meat products such as Sausages, especially by foodborne bacteria, are a major concern for meat producers, high fat content it results in a decrease in quality (flavor and texture) during storage (Campos et al., 2016 ;Alirezalu et al., 2019). Hence researchers endeavor to reduce contamination in sausages using natural antimicrobials (Fernandes et al., 2018; Das, 2018). The antimicrobial effect of chia seeds in combination with natural antioxidants was studied according to Falowo et al., (2014); Oliveira-Alves et al., (2017) in Frankfurter sausages on the quality characteristics and stability of frankfurter sausages during storage. In this context, chia offers considerable potential for the development of healthier foods, and with it has been widely used as an ingredient in foods such as bread and cakes (Fernandes and Salas-Mellado, 2017; Muhammad Abdullah Bin Masood, 2022), cookies, snacks, ready-to-eat meals, beverages, etc (Coelho et al., 2015; Ding et al., 2018). Chia (Salvia *Hispanica L.*) is an annual herbaceous plant belonging to the Lamiaceae or Labiatae family. Chia seed is composed of protein (15–25%) according to Grancieri et al., (2019), fats and omega-3 (30–33%) (Villanueva-Bermejo et al., 2019), carbohydrates (26–41%), dietary fiber (18–30%), and ash (4-5%), it also contains a high amount of vitamins, minerals, dry matter (90– 93%) and antioxidants (Engy F. Zaki., 2018; Barros et al., 2018; Bartosz Kulczy nski et al., 2019). This research was aimed to Effect of addition of chia seeds on storage period of processed meat and effect on the final product quality.

- 2. Material and Methods
- **2.1. Preparing frankfurters**





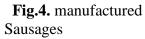


Fig.3. processed sausages



Fig.2. Sausage filling



Fig.1.Chia seeds

The frankfurters are made according to a traditional formula (Bover et al., 2000) (Only meat percentages up to 100%) but other ingredient percentages are meat related): beef (70%) and lamb fat (30%), 15% water (ice form w/w), 3% potato starch (w/w), 2% sodium Chloride (w/w), 300 mg/kg, casein 1.5%, 0.2 ml/kg smoke liquid sauce and spices (mixture) white pepper, mace, and coriander) and Chia seeds were previously grinded, chia seeds, Chia seeds were previously provided from Those samples were purchased from Egyptian Bio Aloe Vera & Organic. Casings to fill your sausage you need a natural sheep casing caliber 20/22. Batches of 2kg of each formula were handily mixed and formed by using a filling attachment for your meat grinder. This original mixture was divided in four batches (500 g approx.). Batch 1 was used as control, while chia products were added to the other three batches: batch 2 contained 1% chia seeds; batch 3 contained 3% of chia seeds; and batch 4 had 5% chia seeds. The products were prepared in Fayoum University laboratories according to ((Bover et al., 2000). After homogenization, the resulting meat batter was stuffed using a piston stuffer into natural sheep casing caliber 20/22. Samples: were hand linked and cooked in a water bath (90 °C) and monitor product temperature, the sausages were immediately chilled in ice for 5 min. in plastic bags (high barrier film of water vapour permeability). All samples were stored immediately after packing at $(4^{\circ}C \pm 1^{\circ}C)$ under darkness conditions. For frankfurter characterization (proximate composition, texture, and sensorial). Further analyses (pH, colour, lipid oxidation, residual nitrite level, and microbiological analysis) were carried out on days 0, 7, 14 and 21 to monitor the effect of storage on quality characteristics.

2.2. Technological properties

2.2.1. P^H

 $\mathbf{P}^{\mathbf{H}}$ Determination of frankfurter Cubes, frankfurter cubes were weighed approximately 2-2.5 g and mixed with distilled water (1:10 w/v) and homogenized at 12000 rpm for 2 min. The $\mathbf{P}^{\mathbf{H}}$ of samples was measured in duplicate by a $\mathbf{P}^{\mathbf{H}}$ meter (Hanna Instruments, Portugal).

2.2.2 Determination of Oxidative Stability of frankfurter

For the determination of oxidative stability of refrigerated stored frankfurter at days 0, 7, 14, and 21 thiobarbituric acid-reactive substances (TBARs) assay was performed with a slightly modified method of **Bekhit et al., (2003).** For analysis, 2.5 g sample was placed into a beaker containing 25 mL of 0.38 % TBA and 15 % TCA prepared in 0.25 N HCl solution. The sample was homogenized at 10000 rpm for 3 min and three 5 mL aliquots obtained from homogenate was heated for 10 min in boiling water bath to develop a pink color and then cooled in tap water. The boiled samples were then clarified by centrifugation at 5000 rpm for 10 min and their absorbance was measured at 532 nm by using a Shimadzu (Model 2450, Japan) spectrophotometer. Average of three absorbance values was used to determine the oxidative stability of stored samples.

2.3. Microbiological analysis:

Samples of chia different concentration were prepared to be used for microorganisms tests. Microbiological analysis of frankfurters was carried out by duplicate as follows: for each sample, 10 g was taken and placed in flask with 90 ml of Distilled water. Appropriate decimal dilutions were pour plated on the following media: plate count agar for the total viable count (TVC) (37 °C for 48 h); for lactic acid bacteria (LAB) (37 °C for 48 h); and Enterobacteriaceae (37 °C for 24 h). Results are expressed as logarithms of colony forming units per gram (log cfu/g) were determined according to **Ercolini et al., (2009).**

2.4. Sensory evaluation

A sensory panel consisting of 20 individuals (between males and females) aged between (18-55 years) and without specific training in sensory analysis. Frankfurter (smoked sausage) is among the employees and students at Fayoum University. Sensory analysis protocols were pre-approved Scientific Ethics Committee at Fayoum University.

2.5. Statistical analysis

One way analysis of variance (ANOVA) was performed to evaluate the statistical significance ($P \le 0.05$) of the effect of sample formulation (product characterization) and two-way ANOVA as a function of formulation and storage time (product shelf-life) using the SPSS program v. 27 for Windows

3. Results and Discussion

3.1- Technological properties:

3.1.1- P^H value

Table 1: Evolution of P^H , respect to with different levels of Chia seeds, during storage of the frankfurters at 4°C for 21 days.

	Storage periods (days)				
Samples	0	7	14	21	
	P ^H				
Control	5.48±0.39 ^{Ab}	5.39±0.04 ^{Aa}	$5.37{\pm}0.04^{Ab}$	5.31±0.13 ^{Ab}	
1% Chia seeds	5.45±0.22 ^{Aa}	5.34±0.12 ^{Ab}	5.20±0.04 ^{Aa}	5.06 ± 0.03^{Ab}	
3% Chia seeds	5.50±0.01 ^{Aa}	5.36±0.03 ^{Aa}	$5.22{\pm}0.08^{\rm Aa}$	5.22±0.08 ^{Aa}	
5% Chia seeds	5.47 ± 0.05^{Ab}	5.33±0.02 ^{Aa}	$5.29{\pm}0.03^{Ab}$	5.29±0.15 ^{Ab}	

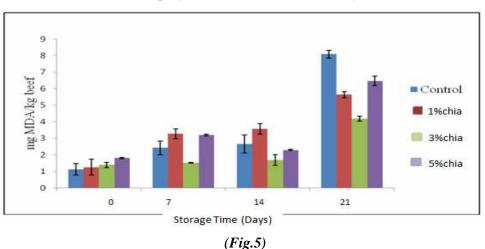
Each value represents the mean \pm SD (n-3). Means within the same row with different superscripts letters are significantly different (p \leq 0.05).

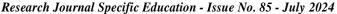
Data of $\mathbf{P}^{\mathbf{H}}$ value of smoked sausage (frankfurter) formulated with different levels of chia seeds during storage are shown in Table 1. No significant differences were found in $\mathbf{P}^{\mathbf{H}}$ value between control and samples at zero time. In other words, the addition of chia (in any of its presentation forms) did not have any positive or negative effect on $\mathbf{P}^{\mathbf{H}}$ changes for

frankfurters at day 0. This study agreed with (Fernández-Ginés, FernándezLópez, Sayas-Barbera, Sendra, & Pérez-Álvarez, 2004), the $\mathbf{P}^{\mathbf{H}}$ value of all samples slightly decreased during the first 7 days of storage. But at 14 and 21 days differences were noted between the $\mathbf{P}^{\mathbf{H}}$ of the control frankfurters and those with added with different concentrations chia seeds (P < .05). The decreasing trend in $\mathbf{P}^{\mathbf{H}}$ could be due to carbohydrates Contained in frankfurter formulations during preparation may promote this growth. Similar data have been reported by many from authors on some of the processed meat products. (Pintado, et al., 2016, Engy F 2018; Fernández-López et al., 2018).), while the results differed (Kerem et al., 2010) as they showed that the 7th day pH values increased until 21 day except for the sample treated with 3%.

3.1.2- Effect of chia seeds on Oxidative Stability of frankfurter:

Lipid oxidation is one of the most undesirable change that affect the quality of foodstuff during storage e due to deterioration of polyunsaturated fatty acids (PUFA) (de Falco et al., 2017). The oxidative stability of frankfurter was examined by conducting, thiobarbituric acid-reactive substances. (TBARs) assay. Absorbances obtained from these assays at 532 nm, were then used to calculate amount of TBARs. Results are given in Figure (5) as mg malonaldehyde equivalent/kg beef. The initial TBARs value of fresh frankfurter were determined as 0.91±0.063 mg MDA/kg beef. Level of lipid oxidation was increased in all control and treated samples during refrigerated storage. Although treatment with 5% chia seeds reduced the lipid oxidation of frankfurter by 0.7, the best result against lipid oxidation was obtained from frankfurter treated with 3% chia seeds after 14 days of cold storage; 2% chia seeds kept TBARs value of beefs. This result may be attributed to the amount of hydroxyl groups within the phenolic structures of constituents present in crude chia seeds mainly. It is assumed that inhibition of lipid oxidation and hydrogen donor ability is enhanced with the increasing amount of hydroxyl groups (Ö Yüncü et al., 2021).





3.1.3- Lipid oxidation

TBARs values in all the samples were below the level of incipient rancidity (\geq 1.0) throughout the storage period are presented in Table 2. While there were no differences between all samples At day 0, frankfurters containing chia seeds 5% showed the best TBARs value (P < .05) Long storage period compared with the other samples. Taking into account that chia products contain highly unsaturated fatty acids, which are very susceptible to lipid oxidation, a higher oxidation rate in the frankfurters containing chia products was to be expected. This pattern of lipid oxidation could be related to the presence of antioxidant compounds in chia products (**Park et al., 2017; Fernández-López et al., 2018; Kulczyński et al., 2019; Maša Knez Hrnčič et al., 2020).**

— The Effect of addition of chia seeds on storage period of processed meat and its effect

Table (2) Evolution of lipid oxidation (TBAR_S values, expressed as mg MA/kg) and residual nitrite level (mg/kg) during storage of the frankfurters

Treatments	Storage periods (days)			
	0	7	14	21
	Lipid oxidation			
Control	0.26 ± 0.02^{bv}	0.43 ± 0.02^{aw}	0.58 ± 0.02^{ax}	0.64 ± 0.03^{ay}
1% Chia seeds	$0.28{\pm}0.01^{bv}$	$0.35\pm0.01^{\rm cw}$	$0.41{\pm}0.02^{bx}$	$0.42{\pm}0.02^{bx}$
3% Chia seeds	0.39 ± 0.02^{av}	0.41 ± 0.03^{bv}	$0.41{\pm}0.02^{bw}$	$0.41{\pm}0.02^{bw}$
5% Chia seeds	0.29 ± 0.03^{bv}	0.31 ± 0.01^{dw}	0.35 ± 0.02^{cx}	$0.42{\pm}0.03^{by}$

Each value represents the mean \pm SD (n-3). Means within the same row with different superscripts letters are significantly different (p \leq 0.05).

3.2.1- Microbiological analyses during storage:

Table.3 *Enterobacteriaces* bacteria and Lactic acid bacteria count of smoked sausage (frankfurter) formulated with different levels of chia seeds during storage at 4°C for 21 days:

Treatments	Storage periods (days)				
	0	7	14	21	
	Enterobacteriaces bacteria (Log CFU/g)				
Control	2.41 ± 0.02^{av}	2.8 ± 0.04^{aw}	3.55 ± 0.03^{az}	4.41 ± 0.04^{ay}	
1% Chia seeds	2.38 ± 0.06^{av}	2.89 ± 0.06^{aw}	3.60 ± 0.04^{ax}	$4.49\pm0.06^{\rm av}$	
3% Chia seeds	2.50 ± 0.05^{av}	2.99 ± 0.09^{aw}	3.87 ± 0.09^{bx}	4.46 ± 0.03^{ay}	
5% Chia seeds	2.59 ± 0.02^{av}	3. 1 ± 0.05^{aw}	4. 01 ± 0.05^{bx}	4. 5 ± 0.05^{ay}	

Each value represents the mean \pm SD (n-3). Means within the same row with different superscripts letters are significantly different (p \leq 0.05).

Different levels of chia seeds were shown in Table 3. The microbiological stability of processed meat products depends on internal factors, such as its composition, and external factors, especially the packaging and storage temperature, different levels of chia seeds were shown in Table 3. No significant differences were found in total bacterial

Research Journal Specific Education - Issue No. 85 - July 2024

count of fresh samples (control and products formulated with different concentration chia seeds). Total bacteria count for all samples decreased slightly on 7 days of cold storage, while on day 14 was a noticeable decrease in all samples processed by chia seeds specially 5% concentration. While samples on day 21 showed increase numbers at the end of storage. The end of the experiment was below 5.0 log cfu/g, which is the level that was taken into account insufficient to enhance the quality property of the product. *Enterobacteriaceae* were detected in the frankfurter only on the 21th day Storage. Bacterial count values for frankfurter samples were slightly higher than reported by **Engy F. (2018)** but are comparable for those **Viuda Martos et al., 2010; Silva et al., 2015; Ángel et al., 2017; Ranucci et al., 2018; Rabail et al., 2021).**

3.3- Sensory evaluation

As regards the sensory analysis of the frankfurters, samples generally scored significantly Acceptance for all the sensory parameters considered except texture, for which scores were similar (P > .05) in all the samples. Only texture was not modified by the addition of any chia product, all the samples obtaining similar scores to the control. For the rest of the attributes evaluated (colour, flavour, taste and general acceptability).

Duonoution	G	Samples			
Properties	Score	Α	A B		
appearance	10	$5.42{\pm}1.05^{a}$	4.76 ± 1.01^{a}	$5.15{\pm}1.28^{a}$	
Color	10	$5.27{\pm}1.17^{a}$	5.32±1.27 ^a	5.25±1.13 ^a	
Taste	10	$5.42{\pm}1.05^{ab}$	5.82 ± 0.82^{a}	5.10±1.31 ^a	
Odor	10	5.23±1.13 ^a	$5.39{\pm}1.07^{a}$	5.05±1.22 ^a	
Softness	10	5.39±1.04 ^a	$5.45{\pm}1.05^{a}$	5.42±1.07 ^a	
Overall acceptable	50	3.71 ± 0.76^{a}	3.92±1.09 ^a	3.71 ± 0.74^{a}	

Table (4): Organoleptic e	evaluation of	f laboratory	frankfurter	treated	with
different concentrations of	chia seeds.				

Each value represents the mean \pm SD (n-3). Means within the same row with different superscripts letters are significantly different (p \leq 0.05).

The Effect of addition of chia seeds on storage period of processed meat and its effect

Conclusion:

The chemical composition of chia seeds with added different concentrations Helped raise Product Quality. The mean values of pH in the different analyzed treatments increased 14 day during the period of storage. TBARs levels tended to increase over time in storage. The extract of chia seeds (*Salvia hispanica*) was efficient regarding the oxidative stability of the frankfurter sausage, during 14 days of storage, when all treatments with added chia extract had lower oxidation than the control treatment; the treatment with 1% added chia extract had the lowest lipid oxidation for all the treatments In addition to proven non-resistance to *Enterobacteriaces* bacteria. In the sensory analysis, the mean values of the scores of the analyzed attributes were "moderately liked." sausages frankfurter containing 3% chia seed showed the best results compared to the other concentrations with regard to lipid oxidation and microbial inhibition.

References:

- Alirezalu, K.; Hesari, J.; Nemati, Z.; Munekata, P.E.S.; Barba, F.J.; Lorenzo, J.M. (2019) Combined effect of natural antioxidants and antimicrobial compounds during refrigerated storage of nitrite-free frankfurter-type sausage. Food Res. Int. 120, 839–850.
- Ángel Santillán-Álvarez, Octavio Dublán-García, Leticia Xochitl López-Martínez, Baciliza Quintero-Salazar, Leobardo Manuel Gómez-Oliván1, Daniel Díaz-Bandera1 and María Dolores Hernández-Navarro, (2017). Effect of Chia Seed on Physicochemical and Sensory Characteristics of Common Carp Restructured as Functional Food. Journal of Food Science and Engineering, 7, 115-126.
- Ashura Katunzi-Kilewela, Lillian D. Kaale, Oscar Kibazohi and Leonard M. P. Rweyemamu, (2021). Nutritional, health benefits and usage of chia seeds (Salvia hispanica): A review. African Journal of Food Science, Vol. 15(2) pp. 48-59.
- Barros, J. C., Munekata, P. E. S., Pires, M. A., Rodrigues, I., Andaloussi, O. S., da Costa Rodrigues, C. E., & Trindade, M. A. (2018). Omega-3-and fibreenriched chicken nuggets by replacement of chicken skin with chia (Salvia hispanica L.) flour. LWT, 90, 283-289.

Research Journal Specific Education - Issue No. 85 - July 2024

- Bartosz Kulczy ´nski , Joanna Kobus-Cisowska , Maciej Taczanowski , Dominik Kmiecik and Anna Gramza-Michałowska, (2019). The Chemical Composition and Nutritional Value of Chia Seeds—Current State of Knowledge. Nutrients, 11, 1242.
- Bekhit A.E.D, Geesink G.H, Ilian M.A, Morton J.D, Bickerstaffe R., (2003). The effects of natural antioxidants on oxidative processes and metmyoglobin reducing activity in beef patties. Chemistry, Volume May, Pages 175-187.
- Bover Sara -Cid, Marta Hugas, Maria Izquierdo-Pulido, M.Carmen Vidal-Carou (2000), Amino acid-decarboxylase activity of bacteria isolated from fermented pork frankfurter sausages, <u>International Journal of Food</u> <u>Microbiology Volume 66, Issue 3, 15 June 2001, Pages 185-189.</u>
- Campos, B.E.; Ruivo, T.D.; Scapin, M.; Madrona, G.S.; Bergamasco, R.C., (2016). Optimization of the mucilage extraction process from chia seeds and application in ice cream as a stabilizer and emulsifier. LWT Food Sci. Technol, 65, 874–883.
- Coelho, M.S.; Salas-Mellado, M.M., (2015). Effects of substituting chia (Salvia hispanica L.) flour or seeds for wheat flour on the quality of the bread. LWT Food Sci. Technol, 60, 729–736.
- Das, A. Advances in Chia Seed Research. Adv. Biotechnol. Microbiol. 2018, 5, 5–7.
- De Falco, B.; Amato, M.; Lanzotti, V., (2017). Chia seeds products: an overview. Phytochem. Rev, 16, 745–760.
- Ding, Y.; Lin, H.W.; Lin, Y.L.; Yang, D.J.; Yu, Y.S.; Chen, J.W.; Wang, S.Y.; Chen, Y.C., (2018). Nutritional composition in the chia seed and its processing properties on restructured ham-like products. J. Food Drug Anal, 26, 124–134.
- Engy F. Zaki, (2018). Impact of Adding Chia Seeds (Salvia hispanica) on the Quality Properties of Camel Burger "Camburger" during Cold Storage Int.J.Curr.Microbiol.App.Sci.7 (3): 1356-1363.
- Ercolini, D., Russo, F., Nasi, A., Ferranti, P., and Villani, F. (2009). Mesophilic and Psychotropic Bacteria from Meat and Their Spoilage Potential In Vitro and in Beef. Applied and environ.

- The Effect of addition of chia seeds on storage period of processed meat and its effect
- Falowo, A. B., Fayemi, P. O., & Muchenje, V. (2014). Natural antioxidants against lipid–protein oxidative deterioration in meat and meat products: A review. Food Research International, 64, 171-181.
- Fernandes, S.S.; Salas-Mellado, M.M., (2017). Addition of chia seed mucilage for reduction of fat content in bread and cakes. Food Chem, 227, 237–244.
- Fernandes, R.P.P.; Trindade, M.A.; Lorenzo, J.M.; de Melo, M.P (2018). Assessment of the stability of sheep sausages with the addition of different concentrations of Origanum vulgare extract during storage. Meat Sci. 137, 244–257.
- Fernández-Ginés, J. M., Fernández-López, J., Sayas-Barbera, E., Sendra, E., & Pérez-Álvarez, J. A. (2004). Lemon albedo as a new source of dietary fiber: Application to bologna sausages. Meat Science, 67, 7–13.
- Fernández-López, J., Lucas-Gonzalez, R., Viuda-Martos, M., Sayas-Barberá, E., & PérezAlvarez, J. A. (2018). Chia oil extraction coproduct as a potential new ingredient for the food industry: Chemical, physicochemical, techno-functional and antioxidant properties. Plant Foods for Human Nutrition, 73, 130–136.
- Grancieri, M.; Duarte Martino, H.S.; Gonzalez de Mejia, E., (2019). Chia seed (Salvia hispanica L.) as a source of proteins and bioactive peptides with health benefits: A review. Compr. Rev. Food Sci. Food Saf, 18, 480–499.
- Grasso, S., Brunton, N. P., Lyng, J. G., Lalor, F., & Monahan, F. J. (2014). Healthy processed meat products – Regulatory, reformulation and consumer challenges. Trends in Food Science & Technology, 39, 4–17.
- Jandásek, J. (2014). Seasoning in the production of frankfurters and sausages. Maso International- Journal of Food Science and Technology, 1, 53–62.
- Kerem, A; Figen. K; Oğuz. B; Sacide. A and Durmuş. Ö (2010): Antimicrobial and Antioxidant Activities of Concentrations Chia Seeds and Its Science Food Applications. Food and Technology 33 (3): 144-158.
- Kulczyński, B.; Kobus-Cisowska, J.; Taczanowski, M.; Kmiecik, D.; Gramza-Michałowska, A., (2019). The Chemical Composition and Nutritional Value of Chia Seeds - Current State of Knowledge. Nutrients, 11, 1–16.

- Maša Knez Hrnčič, Maja Ivanovski, Darija Cör and Željko Knez, (2020). Chia Seeds (Salvia hispanica L.): An Overview— Phytochemical Profile, Isolation Methods, and Application. Molecules, 25, 11.
- Muhammad Abdullah Bin Masood, (2022). Chia Seeds as Potential Nutritional and Functional Ingredients: A Review of their Applications for Various Food Industries. Journal of Nutrition Food Science and Technology. (3) 1, 1 – 14.
- Novakovic, S.; Djekic, I.; Klaus, A.; Vunduk, J.; Djordjevic, V.; Tomovi´c, V.; Šoji´c, B.; Koci´c-Tanackov, S.; Lorenzo, J.M.; Barba, F.J.(2019) The effect of Cantharellus cibarius addition on quality characteristics of frankfurter during refrigerated storage. Foods, 8, 635.
- Oliveira-Alves, S.C.; Vendramini-Costa, B.D.; Baú Betim Cazarin, C.; Maróstica, M.R., Jr.; Ferreira, J.P.B.; Silva, A.B.; Prado, M.A.; Bronze, M.R., (2017). Characterization of phenolic compounds in chia (Salvia hispanica L.) seeds, fiber flour and oil. Food Chem, 232, 295–305.
- Park, J.H.; Lee, Y.J.; Kim, Y.H.; Yoon, K.S., (2017). Antioxidant and Antimicrobial Activities of Quinoa (Chenopodium quinoa Willd.) Seeds Cultivated in Korea. Prev. Nutr. Food Sci, 22, 195–202.
- Pintado, T.; Herrero, A.M.; Jimenez-Colmenero, J.; Ruiz-Capillas, C., (2016). Strategies for incorporation of chia (Salvia hispanica L.) in frankfurters as a health-promoting ingredient. Meat Sci, 114, 75–84.
- Rabail, R.; Khan, M.R.; Mehwish, H.M.; Rajoka, M.S.R.; Lorenzo, J.M.; Kieliszek, M.; Khalid, A.R.; Shabbir, M.A.; Aadil, R.M., (2021). An overview of chia seed (Salvia hispanica L.) bioactive peptides' derivation and utilization as an emerging nutraceutical food. Front. Biosci. Landmark 2021, 26, 643–654. Front. Biosci. Landmark, 26, 643–654.
- Ranucci, D., Miraglia, D., Branciari, R., Morganti, G., Roila, R., Zhou, K., Braconi, P. (2018). Frankfurters made with pork meat, emmer wheat and almonds nut: Evaluation during storage of a novel food from an ancient recipe. Meat Science, 145, 440–446.
- Safaa, A. Limam and Rewaa A.A. Mohamed, (2019). Quality Characteristics of Chicken Sausage Formulated with Chia Seeds. Journal of Food Sciences; Suez Canal University, Volume 6 (1): 87-96.

- The Effect of addition of chia seeds on storage period of processed meat and its effect
- Silva, A. F. C., Schimdt, M. M., Scapin, G., Prestes, R. C., Ferreira, S., & da Rosa, C. S. (2015). Effect of extract of chia seed (Salvia hispanica) as an antioxidant in fresh pork sausage. International Food Research Journal, 22(3), 1195-1202.
- Villanueva-Bermejo, D.; Calvob, M.V.; Castro-Gómez, P.; Fornaria, T.; Fontecha, J., (2019). Production of omega 3-rich oils from underutilized chia seeds. Comparison between supercritical fluid and pressurized liquid extraction methods. Food Res. Int, 15, 400–407.
- Viuda-Martos, M., Ruíz-Navajas, Y., Fernández-López, J., & Pérez-Alvarez, J. A. (2010). Effect of orange dietary fibre, oregano essential oil and packaging conditions on shelflife of bologna sausages. Food Control, 21, 436–443.
- Ö Yüncü, H S Kavuşan and M Serdaroğlu, (2021). Effects of using chia (Salvia hispanica L.) mucilage and different cooking procedures on quality parameters of beef patties. IOP Conf. Series: Earth and Environmental Science, 854.
- Zettel, V.; Hitzmann, B., (2013). Applications of chia (Salvia hispanica L.) in food products. Trends Food Sci. Technol, 80, 43–50.

تأثير إضافة بذور الشيا على مدة التخزين للحوم المنعة و أثرها على جودة المنتج النهائي اللخص العربى:

هدفت هذه الدراسة إلى التحقق من تأثير بذور الشيا (Salvia hispanica) بتراكيزها ١٪ و ٣٪ و ٥٪ كمضاد للميكروبات في نقانق فرانكفورتر ولتقييم درجة الحموضة واستقرار الدهون والاستقرار الميكروبيولوجي والصفات الحسية خلال تخزين مبرد. قياس استقرار الدهون بقيم TBARs؛ الميكروبيولوجية والتحليل الحسي. النتائج المتعلقة بالرقم الهيدروجيني للسجق زيادة مع مرور الوقت في التخزين. بعد ١٤ يومًا من التخزين، كانت قيم TBARs 1.62 ملجم MDA/ مرور الوقت في التخزين. بعد ١٤ يومًا من التخزين، كانت قيم 1.62 الميارة. وسجلت التحاليل كغم للمعاملة بمستخلص الشيا ٣٪ و ٢،٨٧ ملجم MDA/كجم لمعاملة المقارنة. وسجلت التحاليل الميكروبيولوجية في اليوم ١٤ انخفاضا ملحوظا في جميع العينات المحضرة ببذور الشيا وخاصة عند التركيز ٥٪. بينما أظهرت العينات في اليوم ٢١ زيادة في أعدادها عند نهاية التخزين. التقييم الحسي تم الحفاظ على الخصائص. خلاصة بذور الشيا (Salvia hispanica) بتركيز تبين أن ٣٪ يثبط أكسدة الدهون في نقانق فرانكفورتر ويمنع البكتيريا Enterobacteriaces خلال فترة التخزين.

الكلمات المفتاحية: بذور الشيا، اللحوم المدخنة، ظروف التخزين و مضادات الأكسدة.