

Yousif Elhassaneen, Heba Ghamry and Ghada Elbassyouny

Improvement of rheological properties, bioactive compounds content and antioxidant activity in soft dough biscuits with the incorporation of prickly pear peels powder

Yousif Elhassaneen¹, Heba Ghamry² and Ghada Elbassyouny³

¹Department of Nutrition and Food Science, Faculty of Home Economics, Minoufiya University, Shebin El-Kom, Egypt, ² Department of Home Economics, Home Economics College, King Khalid University, Saudi Arabia and ³Department of Home Economics, Faculty of Specific Education, Benha University, Benha, Egypt

Abstract: Prickly pear peel considered as a waste by-product which obtained during processing/eating of prickly pear, huge amount of peel is generated, and its disposal is a major problem and causes environmental pollution. It constitutes about 22.5% of prickly pear fruit. In the present study, prickly pear was dehydrated under vacuum at 70° C for 4 hrs to obtain prickly pear powder (PPP) with 6.06% moisture content. PPP was chemically analyzed, incorporated into biscuits at two different levels, 5.0 and 10.0% as a potential source of bioactive compounds and natural antioxidants. Chemical analysis indicated that PPP contains high levels of many valuable antioxidants such total phenolics, (411.87 mg EGA.100g⁻¹ DW) and carotenoids (269.65 mg.100g⁻¹ DW) as well as total dietary fiber (36.67 g.100g⁻¹DW). The total dietary fiber, carotenoids and total phenolics content in biscuit increased from 6.92 to 10.74 g.100g⁻¹, 3.49 to 30.94 mg.100 g^{-1} and 111.87 to 158.98 mg EGA.100 g^{-1} with 10% incorporation of PPP, respectively. Also, the antioxidant activity (AA) in control biscuits was 30.65% which increased to 36.87 and 44.45% with the incorporation of PPP by 5 and 10%, respectively. Also, significant (P≤0.05) improvements in rheological properties of biscuits dough including farinograph and extensograph parameters were reported by PPP incorporation. In conclusion, the results suggest that by PPP incorporating up to level 10%, it is possible to enhance the nutritional quality, rheological properties, bioactive compounds content and antioxidant activity of biscuit without affecting on its sensory characteristics.

Keywords: Prickly pear powder, biscuit, incorporation, dietary fiber, total phenolics, phenolics, carotenoids, antioxidant activity, sensory characteristics.

Introduction

التعليم النوعر

Prickly pear (*Opuntia ficus-indica*), commonly known as prickly pear, belongs to the family *Cactaceae*. This family is reported to contain about 130 genera and nearly 1500 species, which were originally native to the New World. Being so water-use efficient, they are highly useful in arid and semiarid environments, particularly during prolonged dry spells or failure of the monsoon (Sing, 2003). The prickly cactus pear is widely distributed in Latin America, South Africa and the Mediterranean area including Egypt, (Hassan, 2011). It has been used in traditional folk medicine because of its role in treating a number of diseases and conditions, including anti-inflammatory effects (Park *et al*, 1998), hypoglycemic effects (Frati *et al*, 1990), inhibition of stomach





ulceration (Galati *et al.*, 2003), neuroprotective effects (Dok-Go *et al.*, 2003). Through antioxidant actions and also used for treating diabetes, burns, bronchial, asthma and indigestion in many countries over the world (Kim *et al.*, 2006). One of the most frequently utilized fruit and vegetable technologies is juice production. Juices, in general, are represent a good source of sugars, vitamins and minerals; all valuable components to human health. Also, Pontiac fruits and young stems have been traditionally used in folk medicine to treat diabetes, hypertension, asthma, burns, edema, and indigestion (Cardador-Martinez *et al.*,2011 and Abou-Elella and Ali, 2014). In addition to their nutritional and medicinal properties, these plants contain compounds which have several commercial applications. In addition, the phenolic constituents of the of peels prickly pear cactus were isolatedand identified using different chromatographic techniques (Huseain, 2013). Studies aims to magnify the using of prickly pear peel in food and nutritional applications are still a dearth, and more research is required.

Bakery products such Biscuits are the most popularly consumed bakery items in almost countries all over the world including Egypt because of their ready to eat nature, affordable cost, good nutritional quality, availability in different tastes and longer shelf life (Gandhi *et al.*, 2001). Many studies were carried out on the use of oat bran, wheat bran, rice bran as a source of dietary fiber content in bread and other bakery products as well as the influence of these different cereal brands on sensory characteristics of biscuits (Leelavathi and Haridas, 1993, Sidhu *et al.*, 1999 and Sudha *et al.* (2007). But other studies reported that fruit dietary fiber concentrates have better nutritional quality than those found in cereals due to higher proportion of soluble dietary fiber (SDF) and significant content of dietary fiber associated antioxidant compounds (Chau and Huang, 2003 and Vergara-Valencia *et al.*, 2007 and Ajila *et al.*, 2008).

According to our knowledge studies on the prickly pear peel as dietary fiber and bioactive compounds source are limited. Therefore, the aim of the present study is to prepare prickly pear peels powder (PPP) which will be used as a potential source of phenolics, carotenoids and dietary fiber in biscuits preparations. Also, rheological properties of the ppp mixing flour biscuits will be in the scope of this investigation.

Materials and Methods

Materials

التعليم النوع

Fresh prickly pear fruits were purchased from local market at Benha city during the summer season of the year, 2017. Wheat Flour (72%) was purchased from El Doha for Food Stuff Packaging, 10th of Ramadan, El Sharkeya, milk powder (skim) from Nestlé, sugar and margarine from Savola Foods, corn oil from ARMA Oils, 10th of Ramadan, vanillin and baking powder from Tag El- Melouk for Food Industries 6th October City and fresh egg from supermarket hypermarket at Benha city, Egypt. Phenolic standards and α -tocopherol were purchased from Sigmae-Aldrich Chemical Co

المؤتمر الدولي الأول - التعليم النوعي .. الابتكارية وسوق العمل، كلية التربية النوعية .جامعة المنيا مجلة البحوث في مجالات التربية النوعية، ع١٧، ج ١ يوليو ٢٠١٨ (عدد خاص: تغذية وعلوم اطعمة) ISSN-1687-3424/2001



Improvement of rheological properties, bioactive compounds content and antioxidant activity in soft dough biscuits with the incorporation of prickly pear peels powder

Yousif Elhassaneen, Heba Ghamry and Ghada Elbassyouny

agent, Egypt. All other chemicals and solvents were of analytical Grade and purchased from AlGhomhoria Co for Trading Drugs, Chemicals and Medical Instruments, Cairo, Egypt.

Methods

Prickly pear peels powder (PPP) preparation

Fresh prickly pear fruits were washed with cold water and fractionated to separate the peels. The obtained peels were subjected to dehydrate under vacuum (Vacutherm Vacuum Ovens, Leicestershire, UK) at 70 0C for 4 hrs. Dried peels parts were milled in electrical blender (Philips, France). The final peels powder was packed in polyethylene bags and stored at 40C until using.

Processing of biscuit samples

Biscuit were prepared using the formula suggested by Omobuwajo (2003) as follows: 500 g flour, 150 g fat, 160 g sugar, 10g milk powder, 5.4g sodium chloride, 2 g sodium bicarbonate or baking powder, 100 g shortening and 150-500 ml water. Blends of 5.0 and 10% were prepared by substituting wheat flour with PPP. The ingredients were formed into dough in a z-blade mixer (Moulinex mixer model super mix 150, France). The fat and sugar were first blended for 2 min. Then the Sodium bicarbonate or Baking powder and salt, which were dissolved in some of the water, was added followed by the reconstituted milk. The flour was fed into the mixer and as it started to blend with the other ingredients, the remaining water was added. Mixing time was between 5 and 7 min. By using semiautomatic biscuits machine (Measure 10, China), the dough was rolled into a continuous sheet of approximately (0.8 cm) thickness and cut using a (3.7cm) diameter round cutter with a molding shell. Biscuits were transferred to baking tray and baked tray and baked at 190 °C for 8-10 min in a Michael Wenze Ideal oven (Michael Wanze, Arnstein, Netherlands). After baking, biscuits were left from baking tray with a wide spatula, left to cool at room temperature, packed in polypropylene pouches and sealed until further analysis.

Chemical analysis of PPP and biscuits samples

PPP and biscuits samples were analyzed for moisture, protein ($TN \times 6.25$, micro - kjeldahl method using semiautomatic apparatus, Velp company, Italy), fat (soxhelt semiautomatic apparatus Velp company, Italy , petroleum ether solvent), ash and fiber contents were determined using the methods described in the AOAC. (1995). Carbohydrates calculated by differences:

Carbohydrates (%) = 100 - (% moisture + % protein + % fat + % Ash + % fiber)

Water (WHC) and oil (OHC) holding capacity of PPP

Water (WHC) and oil (OHC) holding capacity were determined according to the method of Larrauri *et al.*, (1996). Twenty-five milliliters of distilled water or commercial corn oil were added to 0.5 g of PPP, shacked vigorously for 1 min and then

المؤتمر الدولي الأول - التعليم النوعي .. الابتكارية وسوق العمل، كلية التربية النوعية جامعة المنيا مجلة البحوث في مجالات التربية النوعية، ع١٧، ج ١ يوليو ٢٠١٨ (عدد خاص: تغنية وعلوم اطعمة) ISSN-1687-3424/2001





Yousif Elhassaneen, Heba Ghamry and Ghada Elbassyouny

centrifuged for 15 min at 10,000g. The residue was weighed and the WHC and OHC were calculated as g water or oil per g of dry sample, respectively.

Rheology properties measurements

Both wheat flour control sample and samples with additions of PPP were determined by using of farinograph and extensograph tests according to the methods of A.A.C.C. (1969) as the following:

Farinograph

Farinograph test was carried out on a Brabender R Farinograph (Brabender R GmbH & Co, Duisburg, Germany) to determine the water absorption, dough development time, dough stability and dough weakening of wheat flour control sample and samples with additions of PPP according to the following procedure: A 300 grams of wheat flour were placed in the farinograph bowel and the burette filled with water at room temperature and set at zero adjustment. The machine was set at high speed and was run for one minute until zero minute line was reached. Water was added immediately to the side of the bowel from the burette nearly to the volume expected to be the right absorption of flour. When the dough was beginning to be form, sides of the bowel were scraped down. When the mixing curve leveled off at a value larger then 500 Brabender unit (B.U), more water was added and the bowel was covered with a glass plate tp prevent evaporation. Subsequent titration were needed to adjust the absorption curve at 500 B.U for final titration the total volume of water was added within 25 seconds after opening burette's stopcock. Absorption values were corrected to the nearest 0.1% and were calculated on 14% moisture basis by means of the following equation:

Absorption % =
$$(x + y - 300)/3$$

Where:

x, ml of water required to produce curve with maximum consistency entered on 500 B.U. line and y, grams of flour equivalent to 300 grams 14% moisture basis.

Extensograph

Extensograph test was carried out on a Brabender R Extensograph (Brabender R GmbH & Co, Duisburg, Germany) to determine the maximum resistance to extension extensibility and strength of the dough (energy) of wheat flour control sample and samples with additions of PPP according to the following procedure: A normal run of a farinograph was made in order to estimate the water absorption capacity of the flour. The estimated water containing 6 grams of salt was added to 300 grams of flour to form dough having consistency of 500 B.U. The ingredients were then mixed for one minute and the mixing was stopped after 5 minutes of rest mixing was resumed and continued until the full development time of the farinograph. When mixing was completed dough

المؤتمر الدولي الأول - التعليم النوعي .. الابتكارية وسوق العمل، كلية التربية النوعية ـ جامعة المنيا مجلة البحوث في مجالات التربية النوعية، ع١٧، ج ١ يوليو ٢٠١٨ (عدد خاص: تغذية و علوم اطعمة) ISSN-1687-3424/2001

32

Yousif Elhassaneen, Heba Ghamry and Ghada Elbassyouny

التعليم النوع

of 150 grams was scaled off and was given 20 revolution in the extensograph rounder. The dough ball was carefully centered on the shaping unit and rolled into a cylindrical test piece, which was then clamped in a lightly greased dough holder and stored in humified chamber for testing. After rest period of nearly 45 minutes from the shaping operation, the test sample was placed on the balance arm of the extensograph and pen was adjusted horizontally of zero line on chart. At exactly 45 minutes from the end of the shaping operation, the stretching hook was started. It was stopped when the test piece broke. Afterthat, the dough was removed from its holder, reshaped and allowed a rest period of 45 minutes, and then stretched again. By repeating this procedure, the dough was tested at 45 minutes, 90 minutes and 135 minutes total time. The following measurements were made on the extensograms, resistance to extension, extensibility and energy (area under curve, cm^2), to evaluate the results of the extensograph.

Determination of total phenolics, carotenoids, total dietary fiber and antioxidant activity

Total phenolics, carotenoids and Total dietary fiber in PPP and biscuits samples were analyzed as follow: PPP was extracted with 80% acetone and centrifuged at 10,000g for 15 min. For biscuits samples, one gram of biscuit powder was extracted with 20 ml of 80% acetone and centrifuged at 8000g at room temperature. The supernatant obtained from both samples were used for the analysis of total phenolics, carotenoids and antioxidant activity.

Total phenolics were determined using Folin-Ciocalteu reagent (Singleton and Rossi, 1965). Two hundred milligrams of sample was extracted for 2 h with 2 mL of 80% MeOH containing 1% hydrochloric acid at room temperature on an orbital shaker set at 200 rpm. The mixture was centrifuged at 1000g for 15 min and the supernatant decanted into 4 mL vials. The pellets were combined and used for total phenolics assay. One hundred microliters of extract was mixed with 0.75 mL of Folin-Ciocalteu reagent (previously diluted 10-fold with distilled water) and allowed to stand at 22 0C for 5 min; 0.75 ml of sodium bicarbonate (60g/L) solution was added to the mixture after 90 min at 22 0C, absorbance was measured at 725 nm. Results are expressed as ferulic and equivalents. The total carotenoids in 80% acetone extract were determined by using the method reported by Litchenthaler (1987). Total dietary fiber content in the MPP was estimated according to the method described by Asp *et al.*, (1983).

Antioxidant activity of PPP, biscuits samples extract and standards (α -tocopherol, BHA, ans BHT; Sigma Chemical Co., St. Louis, Mo) was determined according to the β -carotene bleaching method following a modification of the procedure described by Marco (1968). For a typical assay, 1mL of β -carotene (Sigma) solution, 0.2 mg/mL in chloroform, was added to round-bottom flasks (50 mL) containing 0.02 mL of linoleic acid (J.T. Baker Chemical Co., Phillipsburg, NJ) and 0.2 mL of Tween 20 (BDH Chemical Co., Toronto, On). Each mixture was then dosed with 0.2 mL of 80% MeOH

المؤتمر الدولي الأول - التعليم النوعي .. الابتكارية وسوق العمل، كلية التربية النوعية ـ جامعة المنيا مجلة البحوث في مجالات التربية النوعية، ع١٧، ج ١ يوليو ٢٠١٨ (عدد خاص: تغذية و علوم اطعمة) ISSN-1687-3424/2001



Yousif Elhassaneen, Heba Ghamry and Ghada Elbassyouny

(as control) or corresponding plant extract or standard. After evaporation to dryness under vacuum at room temperature, oxygenated distilled water (50 ml) was added and the mixture was shaken to form a liposome solution. The samples were then subjected to thermal auto-oxidation at 50 0C for 2 h. The absorbance of the solution at 470 nm was monitored on a spectrophotometer (Beckman DU-50) by taking measurements at 10 min intervals, and the rate of bleaching of β -carotene was calculated by fitting linear regression to data over time. All samples were assayed in triplicate. Various concentrations of BHT, BHA, and α -tocopherol in 80% methanol was used as the control.

Antioxidant activity was calculated in four different ways. In the first, absorbance was plotted against time, as a kint curve, and the absolute value of slope was expressed as antioxidant value (AOX). Antioxidant activity (AA) was all calculated as percent inhibition relative to control using the following equation (Al-Saikhan *et al.*, 1995).

AA= (R control - R sample) / R control x 100

Where: R _{control} and R _{sample} were the bleaching rates of beta-carotene in reactant mixture without antioxidant and with plant extract, respectively.

The third method of expression based on the oxidation rate ratio (ORR) was calculated according to the method of Marinova *et al.*, (1994) using the equation:

$$ORR = R_{sample} / R_{control}$$

Where: R control and R sample are the same in the previous equation.

In the fourth method, the antioxidant activity coefficient (AAC) was calculated as described by Mallet *et al.*, (1994).

$$AAC = (Abs_{S 120} - Abs_{C 120}) / Abs_{C 0} - Abs_{C 120}) \times 1000$$

Where: Abs $_{S 120}$ was the absorbance of the antioxidant mixture at time 120 min, Abs $_{C 120}$ was the absorbance of the control at time 120 min, Abs $_{C 0}$ was the absorbance of the control at zero time.

Sensory evaluation of biscuits

The sensory characteristics of control biscuits and that incorporated with PPP were conducted to determine the acceptability of the product. Biscuit samples were presented in a sealed pouch coded with different numbers to twenty panelists who were asked to rate each sensory attribute. Biscuits were evaluated for crust appearance, crust colour, texture, crispness, taste and flavor, mouth feel and overall acceptability on a 10-point hedonic scale.

Statistical analysis

التعليم النوء

All data of antioxidant activity tests was the average of triplicate analyses. The data were recorded as mean \pm standard deviation (SD). Significant differences between means were determined by student's-t test, p values ≤ 0.05 were regarded as significant.

34



Yousif Elhassaneen, Heba Ghamry and Ghada Elbassyouny

Results and Discussion

Chemical analyses of prickly pear peels powder (PPP)

The proximate chemical composition of PPP is shown in Table (1). The results showed that the moisture content was recorded $6.06 \pm 0.96\%$, total protein was $2.84 \pm 0.42\%$, crude fat was $1.05 \pm 0.11\%$, crude fiber was $8.51 \pm 1.02\%$, ash content was $2.98 \pm 0.44\%$ and total carbohydrate content was $78.56 \pm 4.51\%$. Such data confirmed that PPP could be a good source of fiber and minerals. Also, it could be used successfully in food technology applications due to its high nutritional value. The present data are in accordance with that observed by Mashaal (2016). Also, Kunyanga et al., (2012) reported that the chemical composition of PPP including moisture content, total ash, protein, fat content, total fiber and carbohydrates were 81.73, 2.90, 0.80, 0.42, 7.74 and 7.21% on wet weight basis. According to our knowledge, there is a dearth of information related to PPP chemical composition which makes the comparison and confirmation the present data is relatively difficult. In general, the present data with the other reflected the effect of prickly varieties on the chemical composition of peel (Vasso and Constantina, 2007 and Mashaal, 2016).

Component	Content
Moisture	6.06 ± 0.96
Total protein	2.84 ± 0.42
Crude fat	1.05 ± 0.11
Crude fiber	8.51 ± 1.02
Ash	2.98 ± 0.44
Carbohydrates (by difference)	78.56 ± 4.51

Table 1. Proximate composition (g.100 g⁻¹ dry sample) of PPP

Each value represents the mean of three replicates ±SD.

Physical properties of PPP

The water (WHO) and oil (OHC) holding capacity of PPP was listed in Table (2). From such data it could be noticed that PPP recorded high WHC and OHC being 6.01 ± 0.43 g H₂O.g⁻¹ and 2.41 ± 0.15 g oil.g⁻¹, respectively. Such data are in accordance with Mashaal (2016) who reported that that the PPP high WHC is mainly attributed to high fiber content. In similar study, the WHO and OHC of some food processing by-products indicated that onion skin powder recorded the highest WHO followed by cauliflower leaves powder, potato peel powder and mango peel powder being 9.13, 8.39, 8.24 and 6.03 g H₂O.g⁻¹, respectively. Also, Ashoush and Gadallah (2011) found that mango peel powder was higher than that of mango kernel powder being 5.08 and 2.08 g water/g, respectively indicating that the higher fiber content in mango peel powder hold more





Yousif Elhassaneen , Heba Ghamry and Ghada Elbassyouny

water compared to mango kernel powder. This observation is agreed with those reported by Abdalla *et al.* (2007) and Ajila *et al.*, (2010).

Table 2. Physical properties of PPP

Parameters	Value
Water holding capacity (WHC, g $H_2O.g^{-1}$)	6.01 ± 0.43
Oil holding capacity (OHC, g oil.g ⁻¹)	2.41 ± 0.15

Each value represents the mean of three replicates ±SD.

Effect of PPP on the rheological parameters of flour biscuits

Farinograph parameters

The results showed that all farinograph parameters were determined for wheat and wheat flour substituted with 5 and 10% PPP and the results are presented in Table (3) and Figure (1). The incorporating of tested PPP in dough increased the water absorption from 56.98 \pm 1.23 for control to 58.02 \pm 0.99 and 62.11 \pm 1.07% for dough contained 5 and 10% PPP, respectively. In similar study, Ahmed (2016) reported that the incorporating of food by-products in dough increased the water absorption from 61,21% for control to 66.91, 67.03, 65.32 and 63.65% for dough contained 5% potato, cauliflower, onion and mango peels powder, respectively. This increment dough water absorption may be due to high content of dietary fiber in these by-products which with significant difference with control. It was also substantiated by the chemical composition of PPP (See Table 1). Sudhakar and Maini, (2000) reported that byproducts are rich in pectin (such PPP) which is a soluble dietary fiber and it had water holding capacity (See Table 2) more than cellulose. The increase in water absorption in PPP incorporated wheat flour is mainly due to the interaction between water and hydroxyl groups of polysaccharides through hydrogen bonding (Rosell et al., 200; Chaplin, 2003 and Dikeman and Fahey, 2006). The dough development time and dough stability increased from 2.9 \pm 0.25 to 3.3 \pm 0.31 and 4.2 \pm 0.40 min with 5 and 10% incorporation of PPP, respectively this may be due to high content of dietary fibers in PPP and pectin which act as a food hydrocolloid. The increasing dough development time illustrates that the dough with the addition of PPP a longer relaxation time (the dough is tougher). Our data are in agreement with that mentioned by Ali, (2013) and Ahmed (2015). Such as mentioned by Khalil et al., (1976) and Nasr (1998) the peak dough development time was affected and varied proportionally with the protein content of the flour and its quality. Consequently, the affecting on the peak dough development of wheat flour as the result of PPP addition can comes through changes occurred in wheat flour protein quality. Dough stability in minutes is the most important index for dough strength. Addition of PPP to flour samples showed markedly longer stability periods than the control samples (flour without addition of PPP). This affect was significantly with the addition of 5 and 10% of PPP for wheat flour. This affect could be

المؤتمر الدولي الأول - التعليم النوعي .. الابتكارية وسوق العمل، كلية التربية النوعية .جامعة المنيا مجلة البحوث في مجالات التربية النوعية، ع١٧، ج ١ يوليو ٢٠١٨ (عدد خاص: تغذية وعلوم اطعمة) ISSN-1687-3424/2001



Yousif Elhassaneen , Heba Ghamry and Ghada Elbassyouny

attributed to the effect of PPP addition on the quality of protein and dietary fiber flour in particular the binding force property. From the viewpoint of dough farinograph quality number (FQN), statistically significant difference was found between the control sample (flour without the addition of PPP and the dough with additions of 5 and 10% of PPP (P < 0.05). It is meaning that an improvement in the quality of the dough occurred after the addition of 5 and 10% of PPP, when the FQN value significantly increased in comparison with the control sample. Such as mentioned by Pecivova *et al.*, (2011), FQN determines the quality of dough and thus influences the quality of the final bakery products. Therefore, in order to improve the quality of bakery products such biscuits, additions of the PPP by 5 and 10% to dough are recommended.

Extensograph parameters

التعليم النوع

Data in Table (4) and Figure (2) show the extensograph results of wheat flour control dough and dough's with additions of PPP. Dough strength (Extensibility) determined by the area under the curve and is proportional to energy needed to bring about rupture. The incorporating of PPP in dough increased the extensibility from 167 \pm 3.7 mm for control to 175 ± 4.1 and 184 ± 2.8 mm for dough contained 5 and 10% of PPP, respectively. In similar study by Sayed-Ahmed, (2016) reported the incorporating of food by-products in dough increased the extensibility from 181 mm for control to 196, 201, 185 and 187 mm for dough contained 5% Potato, cauliflower, onion and mango peels powder, respectively. Dough resistance to extension in BU is the most important index for dough ability to retain gas. Addition of PPP to flour samples showed markedly increasing resistance to extension than the control samples (flour without the addition of PPP). The effect of PPP on increasing the extensibility of the wheat flour may be due to the alteration of the viscosity (Kent-Jones and Amos, 1967) and forced the gluten network (Abdel-Hamid et al., 1986). Additionally, several reports suggest that all tested food by-products (PPPP and PPP) have antioxidant activity (See Table 4) (Mohmed, 2012; Elhassaneen et al., 2013; Abou-Elella and Ali (2014); Osuna-Martínez et al.,2014) which could be easily prevented the oxidation process usually decreases dough extensibility (Khalil et al., 1976). Also, PPP have scavenging of free radical species including reactive oxygen species (ROS) (Vasso and Constantina, 2007; Osuna-Martínez et al., 2014). Oxygen from air oxidizes -SH groups forming disulfide linkage and thus, increases the cross linkage between the protein molecules responsible for the decreasing of the dough extensibility.

37

المؤتمر الدولي الأول - التعليم النوعي .. الابتكارية وسوق العمل، كلية التربية النوعية . جامعة المنيا مجلة البحوث في مجالات التربية النوعية، ع١٧، ج ١ يوليو ٢٠١٨ (عدد خاص: تغذية وعلوم اطعمة) ISSN-1687-3424/2001



Yousif Elhassaneen, Heba Ghamry and Ghada Elbassyouny

Treatment	Water absorption (WA, %)	Arrival time (AT, min)	Dough development time (DDT, min)	Dough stability (DS, min)	Farinograph quality number (FQN)
Control crackers (CC)	56.98 ± 1.23^{b}	1.4 ± 0.21 ^b	2.9 ± 0.25^{b}	4.7 ± 0.39^{b}	$142 \pm 4.2^{\circ}$
CC + 5% PPP	58.02 ± 0.99^{b}	$1.9\pm0.32^{\text{ b}}$	$3.3 \pm 0.31^{\text{ b}}$	$5.6\pm0.53^{\ ab}$	151 ± 2.1 ^b
CC + 5% PPP	62.11 ±1.07 ^a	$2.14\pm0.11~^{a}$	$4.2\pm0.40^{\text{ a}}$	$6.7\pm0.46^{\rm \ a}$	159 ± 1.8^{a}

Table 3. Farinograph parameters of the control and composite flour biscuits

Each value represents the mean of three replicates \pm SD. Mean values with the different letters in the same column mean significantly different at level p≤0.05.


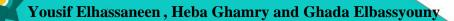


Figure 1. Farinograms of wheat flour control dough and dough's with additions of PPP [A: control dough, B: 5% PPP and B: 10% PPP]

المؤتمر الدولي الأول - التعليم النوعي .. الابتكارية وسوق العمل، كلية التربية النوعية جامعة المنيا مجلة البحوث في مجالات التربية النوعية، ع١٧، ج ١ يوليو ٢٠١٨ (عدد خاص: تغذية وعلوم اطعمة) ISSN-1687-3424/2001





Treatment	Extensibility (mm)	Relative resistance to extension (BU)	Proportional number	Energy (cm ²)
Control crackers (CC)	167 ± 3.7 °	511 ± 5.5 °	2.83 ± 0.34^{a}	107 ± 4.7 ^b
CC + 5% PPP	175 ± 4.1 ^b	521 ± 3.1 ^b	2.70 ± 0.12^{b}	112 ± 3.1 ^b
CC + 5% PPP	184 ± 2.8ª	532 ± 2.9 ª	2.76 ± 0.44 ^b	120 ± 5.9 ª

Table 4. Extensograph of the control and composite flour biscuits

التعليم النوعي

Each value represents the mean of three replicates \pm SD. Mean values with the different letters in the same column mean significantly different at level p \leq 0.05.




Figure 2. Extensograms of wheat flour control dough and dough's with additions of PPP [A: control dough, B: 5% PPP and B: 10% PPP]

المؤتمر الدولي الأول - التعليم النوعي .. الابتكارية وسوق العمل، كلية التربية النوعية جامعة المنيا مجلة البحوث في مجالات التربية النوعية، ع١٧، ج ١ يوليو ٢٠١٨ (عدد خاص: تغذية وعلوم اطعمة) ISSN-1687-3424/2001





Yousif Elhassaneen, Heba Ghamry and Ghada Elbassyouny

Content of dietary fiber, carotenoids and total phenolics in PPP incorporated biscuits

Data in Table (5) indicated that biscuits formulated with PPP exhibited increased total dietary fiber (TDF) content. The TDF content in control biscuits was 6.92 ± 1.65 g. $100g^{-1}$ which increased to 10.74 ± 0.48 g. $100g^{-1}$ with the incorporation of PPP by 10%. The present data are in accordance partially with that reported by Mashal, (2016) and Elhassaneen, (2016). On the other side, data indicated that the increase in TDF is more than the dietary fiber contributed by the PPP. Like of that increasing could be attributed to the baking process. During baking process some of the components present in PPP might have contributed to the formation of additional dietary fiber. In this attention, Kutos *et al.*, (2003), Agustiniano *et al.*, (2005) and Kim *et al.*, (2006) indicated that the formation of resistant starch sucg as found in PPP, wheat flour and soybean during baking, extrusion or cooking was observed. Oxidative enzymes like peroxidase and polyphenol oxidase catalyse the formation of cross-links between carbohydrates like arabinoxylans, also between carbohydrate and side chains of amino acids in protein via phenolic molecules like ferulic acid. All of these factors could be participated in raising the TDF in biscuits beside PPP incorporated.

Table (5): Content of dietary fiber, carotenoids and total phenolics in PPP incorporate	ted
iscuits	

Treatment	Total dietary fiber (g.100g ⁻¹)	Total carotenoids (mg.100 g ⁻¹)	Total phenolics (mg EGA.100g ⁻¹)	
Prickly pear peel powder (PPP)	36.67 ± 4.75	269.65 ± 14.92	411.87 ± 26.31	
Control biscuits (CB)	6.92±1.65 °	$3.49 \pm 0.76^{\circ}$	111.87±10.65 °	
CB + 5% PPP	8.81±0.62 ^b	18.86±1.89 ^b	135.86±0.64 ^b	
CB + 10% PPP	10.74 ± 0.48^{a}	30.94±3.76 ^a	158.98±1.01 ^a	

Each value represents the mean of three replicates \pm SD. Mean values with the different letters in the same column mean significantly different at p \leq 0.05.

The total carotenoids content in control biscuits was $3.49\pm 0.76 \text{ mg.g}^{-1}$ which increased to $30.94\pm3.76 \text{ mg.g}^{-1}$ with the incorporation of PPP by 10%. The increasing in total carotenoids content in biscuits is partially due to the total carotenoids content contributed by the PPP. Regarding the total phenolics content in the control and treated biscuits, data showed that incorporation of PPP increased the content of total phenolics in the treated biscuits samples. The total phenolics content in control biscuits was $111.87\pm10.65 \text{ mg.g}^{-1}$ which increased to $158.98\pm1.01 \text{ mg}$ EGA.g⁻¹ with the incorporation of PPP by 10%. Data reported that a great loss in total carotenoids and phenolics content during baking process which highly increased in biscuits as the result of incorporation with PPP. Many studies indicate that conventional and microwave cooking significantly decreased the phenolics content in different vegetables (El-Sadaney, 2001and Roy *et al.*, 2007). Finally, our data declared enrichment of prickly pear peel increased the content of natural antioxidant compounds subsequently increasing the nutritional significance of the products such biscuits.

المؤتمر الدولي الأول - التعليم النوعي .. الابتكارية وسوق العمل، كلية التربية النوعية جامعة المنيا مجلة البحوث في مجالات التربية النوعية، ع١٧، ج ١ يوليو ٢٠١٨ (عدد خاص: تغذية و علوم اطعمة) ISSN-1687-3424/2001



Yousif Elhassaneen, Heba Ghamry and Ghada Elbassyouny

Antioxidant activity of PPP enriched biscuits

التعليم النوء

Table (6) shows the antioxidant activities of control and enriched PPP biscuits. The antioxidant activity (AA) in control biscuits was $30.65 \pm 3.87\%$ which increased to 36.87 ± 2.99 and $42.45 \pm 4.09\%$ with the incorporation of PPP by 5 and 10%, respectively. PPP enriched biscuits showed strong activity probably due to its high bioactive compounds content including carotenoids and phenolics. Many similar studies indicated that there was a positive and significant (p < 0.01) relationship between total phenolics and antioxidant activity in different plant parts (El-Mokadem, 2010; ElSafty, 2008; Hegazy, 2009 and Ahmed, 2010). Plant-based foods generally are considered important sources of antioxidants in the diet. Antioxidants help protect cells from the potentially damaging physiological process known as "oxidative stress" (damage to healthy cells or DNA by unpaired electrons known as free radicals). Oxidative stress is thought to be associated with the development of chronic diseases including cancer, heart disease, conditions of ageing including neurodegenerative diseases such as Parkinson's and Alzheimer's disease. There are a variety of plant antioxidants with different chemical structures. There are the antioxidant nutrients such as vitamins C, E, β -carotene and the trace element selenium (found in PPP) for which there are Dietary Reference Values (DRVs). However, there are thousands of other bioactive compounds in foods that have antioxidant activity but are not classified as "nutrients." These "nonnutrient antioxidants" include phenolic compounds, found PPP, (Ajila et al., 2008).

	Antioxidant activity					
Treatment	Antioxidant	Antioxidant	Oxidation	Antioxidant activity		
meatment	value ^a	activity ^b	rate ratio ^c	coefficient ^d		
	AOX (A/h)	AA (%)	(ORR)	(AAC)		
Prickly pear peel	0.148 ± 0.079	73.87 ± 5.98	0.261 ± 0.076	764 ± 45		
powder (PPP)	0.146 ± 0.079	/3.8/ ± 3.96	0.201 ± 0.070	704 ± 45		
Control biscuits (CB)	0.392 ±0.097	30.65 ± 3.87	0.692 ± 0.124	13 ± 17		
CB + 5% PPP	0.357 ± 0.103	36.87 ± 2.99	0.630 ± 0.210	121 ± 19		
CB + 10% PPP	0.325 ± 0.098	44.45 ± 4.09	0.574 ± 0.023	218 ± 26		
α-tocopherol, 50 mg/L	0.016 ±0.007	97.08 ± 1.11	0.029 ± 0.008	1168 ± 231		

Table 6. Antioxidant activity of PPP enriched biscuits

^a Antioxidant value (AOX, A/h) = The absolute value of slope (Abs was plotted against time).

^b Antioxidant activity (AA, %) = (R control - R sample) / R control x 100 where: R control and R sample were the bleaching rates of beta-carotene in reactant mixture without antioxidant and with plant extract, respectively.

^c Oxidation rate ratio (ORR) = R sample / R control

^d Antioxidant activity coefficient (AAC) = (Abs S 120 - Abs C 120) / Abs C 0 - Abs C 120) x 1000 where: .Abs S 120 was the absorbance of the antioxidant mixture at time 120 min, Abs C 120 was the absorbance of the control at time 120 min, Abs C 0 was the absorbance of the control at zero time. Each value represents the mean of three replicates \pm SD.

41

Sensory evaluation of biscuits enriched with PPP

Yousif Elhassaneen, Heba Ghamry and Ghada Elbassyouny

التعليم النوع

Results of sensory evaluation of biscuits enriched with PPP in terms of colour, crunchiness, taste and overall acceptance are presented in Table (7) and Figure (3). Colour was not significantly different between the control and PPP biscuits. Broyart et al. (1998) reported that the initial acceptance of baked products is much influenced by colour, which can also be an indicator of baking completion. In similar study, among the tested food by-products, the colour of PPP crackers was rated the highest (7.10) by the panelists. The desirable colour of biscuits is mainly due to the Millard browning during baking. However, in PPP biscuits, the colour could be partially contributed by the carotenoid in PPP flour which imparts a yellowish colour to the biscuits. Similar findings were reported in a study by Brannan et al. (2001) who observed that an increased flour and thus muffin visual lightness (with more yellowness and brownness rather than dark and yellow green) yield a higher aroma, texture and colour acceptability scores. Crispiness is perceived when food is chewed between molars, and is usually expressed in terms of hardness and fracturability. In this study, there was no significant difference in crispiness amongst the different samples with different composite flour biscuits types. This observation could be due to the small percentage of wheat flour substitution in the biscuits formulation, which did not affect the gluten network in the dough nor the development of an open internal structure upon baking. In similar study, Sudha et al., (2007) reported that in biscuits prepared from different cereal fiber and found to be crispy at incorporation level of 40% oat bran, with a very small increase in hardness. No significant difference was observed in terms of taste between the control and PPP biscuits. This could probably be due to the nature of PPP which did not impart any additional flavour to the biscuits. There was no significant difference in term of overall acceptability among the control and PPP biscuits. This could be attributed to the close resemblance of the biscuits types in terms of the colour, crispiness and taste of the commercial biscuits in the market. In similar study of Ashoush and Gadallah, (2011) investigated the effect of mango peels powder at different replacing levels (5, 10, 15 and 20%) and mango kernels powders at 20, 30, 40 and 50% on sensory properties of biscuits were evaluated. Acceptable biscuits with mango flavor were obtained by incorporating up to 10% mango peel powder and with mango kernel powder up to 40%. Recently, Mashal (2016) acceptable breads with PPP were obtained by incorporating up to 10%.

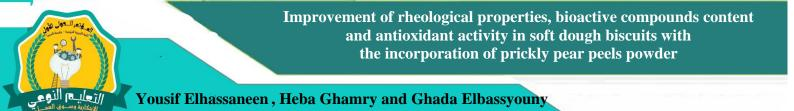
Treatment	Crust appearance	Crust colour	Texture	Crispness	Taste and Flavor	Mouth feel	Overall acceptability
Control biscuits (CB)	9.61±0.44 ^ª	8.40±1.11 ^ª	8.97±0.32 ^ª	8.71±0.61 ^ª	8.54±0.46 ^ª	8.53±0.42 ^ª	9.18±0.23 ^ª
CB + 5% PPP	8.71±0.21 ^ª	8.21±1.06 ^ª	7.89±0.51 ^b	8.21±0.19 ^ª	8.38±0.33 ^ª	8.24±0.84 ^ª	8.75±0.73 ^ª
CB + 10% PPP	7.54±1.04 ^b	7.91±0.34 ^ª	7.07±0.30 ^{bc}	8.05±0.22 ^{bc}	8.01±0.56 ^ª	6.95±0.72 ^b	8.55±0.54 [°]


Table 7. Sensory evaluation of biscuits enriched with PPP

^e Each value represents the mean of ten replicates ±SD. Mean values with the different letters in the same column mean significantly different at $p \le 0.05$.

42

المؤتمر الدولي الأول ـ التعليم النوعي .. الابتكارية وسوق العمل، كلية التربية النوعية .جامعة المنيا مجلة البحوث في مجالات التربية النوعية، ع١٧، ج ١ يوليو ٢٠١٨ (عدد خاص: تغذية وعلوم اطعمة) ISSN-1687-3424/2001





Control biscuits (CB) CB + 5% PPP CB + 10% PPP Figure 3. Photo of biscuits enriched with PPP

المؤتمر الدولي الأول - التعليم النوعي .. الابتكارية وسوق العمل، كلية التربية النوعية ـ جامعة المنيا مجلة البحوث في مجالات التربية النوعية، ع١٧، ج ١ يوليو ٢٠١٨ (عدد خاص: تغذية و علوم اطعمة) ISSN-1687-3424/2001



Yousif Elhassaneen, Heba Ghamry and Ghada Elbassyouny

In conclusion, the chemical composition of PPP showed that it is a good source of dietary fibers and bioactive compounds such as carotenoids and phenolics. Incorporation of PPP with biscuit flour improved the rheological properties of the dough including farinograph and extensograph parameters subsequently their baking characteristics. Biscuit samples enriched with PPP showed higher TDF, carotenoids and total phenolics content than the control biscuits. Increasing of such bioactive compounds in PPP incorporated biscuits exhibited improving of antioxidant activity. The PPP incorporated biscuits up to 10% doesn't affect on their overall quality.

References

التعليم النوء

- A.A.C.C. (1969). Approved Methods of the American Association of Cereal Chemists. Published by American Association of Cereal Chemists. Ins. St. Paul. Minnesota, MI.
- A.O.A.C. (1995). "Official Methods of the Association of Official analytical Chemists" 16 th Ed. Published by the Association of Official Analytical Chemists. Arlington, Virginia, USA.
- Abdalla, A.; Darwish, M.; Ayad, E. andEl-Hamahmy, R. (2007). Egyptian mango by-product 1.Compositional quality of mango seed kernel. Food Chemistry, 103: 1134-1140.
- Abdel-Hamid, N.; Osman, A.; Mervat, A. and El-Farra, A. (1986). Effect of addition broad bean flour on rheological properties of dough and baking quality of balady bread. Egypt. J. Food Sci., 14 (2): 429 434.
- Abou-Elella, F. and Ali, R. (2014). Antioxidant and Anticancer Activities of Different Constituents Extracted from Egyptian Prickly Pear Cactus (*OpuntiaFicus-Indica*) Peel .Biochem Anal Biochem, 3: 158.
- Agustiniano-Osornio, J. C.; Gonzalez-Soto, R.A.; Flores-Huicochea, E.; Manrique-Quevedo, N.; Sanchez-Hernandez, L.; Bello-Perez, L.A. (2005). Resistant starch production from mango starch using a single screw extruder. *Journal of the Science of Food and Agriculture*, 85, 2105-2110.
- Ahmed, A. S. (2016). Nutritional and technological studies on the effect ofphytochemicals on obesity injuries and their related diseases by using experimental animals ".Ph.D. Thesis in Nutrition and Food Science, Faculty of Specific Education, Port Saied University, Port Saied, Egypt.
- Ahmed, S. (2010). Biological evaluation of some food additives distributed in Egyptian local markets" M.Sc. Thesis in Nutrition and Food Science, Faculty of Home Economics, Minoufiya University, Egypt.
- Ahmed, S. K. (2015). Utilization of by-products of food industries in the production of snacks with high nutritional value and healthy safe "Ph.D. Thesis in Nutrition and Food Science, Faculty of Home Economics, Minoufiya University, Egypt.
- Ajila, C.; Aalami, M.; Leelavathi, K. and Prasada, R. (2010). Mango peel powder: A potential source of antioxidant and dietary fiber in macaroni preparations. Innovative Food Science & Emerging Technologies, 11(1): 219-224.

44



Yousif Elhassaneen , Heba Ghamry and Ghada Elbassyouny

التعليم النوء

- Ajila, C.; Leelavathi, K. and Prasada, J. (2008). Improvement of dietary fiber content and antioxidant properties in soft dough biscuit with the incorporation of mango peel powder. J. Cereal Sci., 48: 319-326.
- Ali, A. (2013). Technological studies on some vegetables and fruits peel and their utilization on raising the nutritional values of child foods. Ph.D. Thesis, Faculty of Home Economics, Minufiya University, Shebin El-Kom, Egypt.
- Al-Saikhan, M. S.; Howard, L. R. and Miller, J. C., Jr. (1995). ntioxidant activity and total phenolics in different genotypes of potato (Solanum tuberosum, L.). J. Food Sci., 60 (2), 341-347.
- Ashoush, I. and Gadallah, E. (2011). Utilization of mango peels and seed kernels powders as sources of phytochemicals in Biscuit.World Journal of Dairy & Food Sciences, 6 (1): 35-42.
- Asp, N.G.; Johnson, C.G.; Hallomer, H. and Siljestrom, H (1983). Rapid enzymatic assay of insoluble dietary fiber. *Journal of Agricultural and Food Chemistry*, 31, 476-482.
- Broyart, B. *et al.*, (1998). Predicting colour kinetics during cracker backing. J Food Eng, 35(3): 351-368
- Cardador-Martínez, A.; Jiménez-Martínez, C. and Sandoval, G. (2011). Revalorization of cactus pear (*Opuntia spp.*) wastes as a source of antioxidants. Ciê e Tecn.Alim, 31: 782-788.
- Chaplin, M. (2003). Fiber and water binding, Proceedings of the Nutrition Society, 62: 223-227.
- Chau, C. and Huang, Y. (2003). Comparison of the chemical composition and physicochemical properties of different fibers prepared from the peel of Citrus sinensis L. Cv. Liucheng. Journal of Agricultural and Food Chemistry, 51 (9): 2615–2618.
- Dikeman, C. and Fahey, J. (2006). Viscosity as related to dietary fibre: a review. Critical Reviews in Food Science and Nutrition, 46: 649-663.
- Dok-Go, H.; Lee, K.; Kim, H.; Lee, E.; Song, J.; Lee, Y. and Jin, C. (2003). Neuroprotective effects of antioxidative flavonoid, quercetin, (1) dihydroquercetin and quercetin 3-methyl ether, isolated from *Opuntiaficus-indica*var.saboten. Brain Research, 965: 130–136.
- Elhassaneen, Y.; El-Waseef, S., Fathy, N. and Sarah, S. A. (2016). Bioactive Compounds and Antioxidant Potential of Food Industry By-products in Egypt. American Journal of Food and Nutrition, 4(1): 1-7.
- Elhassaneen, Y.; Sherif, R.; Alaa, E. and Abeer, E. (2013). Mango peel powder: A potential source of phenolics, carotenoids and dietary fiber in Biscuits preparations 2nd International-16th Arab Conference of Home Economics " Home Economics in the Service of Industry"10-11 September, Faculty of Home Economics, Minoufiya University, Shebin El-Kom, Egypt.
- El-Mokadem, K. (2010). The effect of technological treatments on phytochemical properties of some foods ".M.Sc. Thesis in Nutrition and Food Science, Faculty of Home Economics, Minoufiya University, Egypt.





Yousif Elhassaneen , Heba Ghamry and Ghada Elbassyouny

التعليم النوء

- El-Sadany, M. (2001). The effect of dietary phytochemicals on the prevention of liver cancer initiation induced by some chemical carcinogenesis "M.Sc. Thesis in Nutrition and Food Science, Faculty of Home Economics, Minoufiya University, Egypt.
- El-Safty, A. (2008). Chemical, Technological and Nutritional studies on marjoram (majoranahartensis). M.Sc. Thesis, Fac. Of Home Economics, Minufiya University, Shebin El-Kom, Egypt.
- Frati, A.; Gordillo, B.; Altamirano, P.; Ariza, R.; Cortes-Franco, R. and Chavez, N. (1990). Acute hypoglycemic effect of OpuntiasteptacanthaLemaire in NIDDM. Diabetes Care, 13: 455-456.
- Galati, E.; Mondello, M.; Giufferida, D.; Dugo, G.; Miceli, N.; Pergolizzi, S. and Taviano, M. (2003). Chemical characterization and biological effects of Sicilian *Opuntiaficusindica* (L.) Mill. Fruit juice: antioxidant and antiulcerogenic activity. J. Agric. Food Chem., 51: 4903–4908
- Gandhi, A.; Kotawaliwale, N.; Kawalkar, J.; Srivastava, D.; Parihar, V. and Raghu, P. (2001).
 Effect of incorporation of defatted soy flour on the quality of sweet biscuits . Journal of Food Science and Technology, 38(5): 502–503
- Hassan, A. (2011). The effect of phytochemicals on prevention and/or treatment of liver cancer induced by some food pollutants. Ph.D. Thesis, Faculty of Home Economics, Minoufiya University, Shebin El-Kom, Egypt.
- Hegazy, W. (2009). Antioxidant activity of pomegranate (punicagranatum) fruits and its relationship with phenolic composition and processing technology. M.Sc. Thesis in Nutrition and Food Science, Faculty of Home Economics, Minoufiya University, Egypt.
- Huseain, A. E. (2013). Technological studies on some vegetables and fruits peels and their utilization on rasing the nutritional values of child foods" Ph.D. Thesis in Nutrition and Food Science, Faculty of Home Economics, Minoufiya University, Egypt.
- Kent-Jones, D. and Amos, A. (1967). Modern cereal chemistry, Food Trade Press. LTD., London.
- Khalil, M.; Moustafa, E.; Zouel, M. and Aman, M. (1976). Effect of supplementation of wheat flour with FPF on the rheological properties of resultant doughs. Egypt, J. Food Sci., 4(1-2): 25 - 35.
- Kim, J.; Park, S.; Ha, H.; Moon, C.; Shin, T.; Kim, J. and Lee, N. (2006). Pontiac ficus-indica attenuates neuronal injury in vitro and in vivo models of cerebral ischemia. Journal of Ethnopharmacology, 104: 257–262.
- Kunyanga, C. N.; Imungi, J. K.; Okoth, M. W.; Biesalski, H. K. and Vellingiri, V. (2012). Total phenolic content, antioxidant and antidiabetic properties of methanolic extract of raw and traditionally processed Kenyan indigenous food ingredients. LWT – Food Sci. Technol., 45(2): 269–276.
- Kutos, T.; Golob, T.; Kac, M., and Plestenjak, A. (2003). Dietary fiber content of dry and processed beans. Food Chemistry 80, 231-235.

المؤتمر الدولي الأول - التعليم النوعي .. الابتكارية وسوق العمل، كلية التربية النوعية جامعة المنيا مجلة البحوث في مجالات التربية النوعية، ع١٧، ج ١ يوليو ٢٠١٨ (عدد خاص: تغذية وعلوم اطعمة) ISSN-1687-3424/2001





Level as the second sec

Yousif Elhassaneen, Heba Ghamry and Ghada Elbassyouny

- Larrauri, J.; Ruperez, P.; Borroto, B. and Saura-Calixto, F. (1996). Mango peels as a new tropical fibre: preparation and characterization. Lebensmittel-Wissenschaft– Food Science and Technology, 29(8): 729–733.
- Leelavathi, K. and Haridas Rao, P. (1993). Development of high fiber biscuits using wheat bran. *Journal of Food Science and Technology*, 30 (3):187–191.
- Mallet, J.F.; Cerrati, C.; Ucciani, E.; Gamisana, J. and Gruber, M. (1994). Antioxidant activity of plant leaves in relation to their a-tocopherol content. *Food Chemistry journal*, 49, 61-65.
- Marco, G. (1968). A rapid method for evaluation of antioxidants. J. Am. Oil Chem. Soc., 45: 594-598.
- Marinova, E. M.; yanishlieva, N. and Kostova, I.N. (1994). Antioxidative action of the ethanolic extract and some hydroxycoumarins of Fraxinus ornus bark. *Food Chemistry Journal*, 51:125-132.
- Mashaal, R. (2016). Technological and chemical studies on the fortification of pakery products with phytochemicals" Ph.D. Thesis in Nutrition and Food Science, Faculty of Home Economics, Minoufiya University, Egypt.
- Mohammed, N. H. (2012). Chemical and technological studies on some food products supplemented with gum Arabic. M.Sc. thesis in nutrition and Food Science, Faculty of Home Economics, Minoufiya University, Egypt.
- Nasr, W. (1998). Nutritional, chemical and rheological studies, on flour and its products infested with insects. M. Sc. Thesis in Nutrition and Food Science, Faculty of Home Economics, Minoufiya University, Egypt.
- Omobuwajo, T.O. (2003). Compositional characteristics and sensory quality of biscuits, prawn crackers and fried chips produced from beadfruit. *Innovative Food Science & Emerging Technologies*. 4(2): 219–225.
- Osuna-Martinez, U.; Reyes-Esparza, J. and Rodríguez-Fragoso, L. (2014). Cactus (*Opuntiaficus-indica*): A Review on its Antioxidants Properties and Potential Pharmacological Use in Chronic Diseases.University of Sinaloa, Faculty of Biological and Chemical Sciences, Cualiacan, Mexico. Nat Prod Chem Res, 2:153.
- Park, E.; Kahng, J. and Paek, E. (1998). Studies on the pharmacological actions of cactus: identification of is anti-inflammatory effect. Arch. Pharm. Res, 21: 30–34.
- Pečivova, P.; Juřikova, K.; Burešova, I.; Černa, M. and Hrabě, J. (2011). The effect of pectin from apple and arabic gum from acacia tree on quality of wheat flour dough.ACTAUniversitatisAgriculturaeEtSilviculturaeMendelianaeBrunensis.LIX (6): 255-264.
- Rosell, C.; Rojas, J. and Benedito, D. (2011). Influence of hydrocolloids on dough rheology and bread quality. Food Hydrocolloids, 15: 75-81.
- Roy, M.K.; Takenaka, M.; Isobe, S. and Tsushida, T., (2007). Antioxidant potential, antiproliferative activities, and phenolic content in water-soluble fractions of some

المؤتمر الدولي الأول - التعليم النوعية . الابتكارية وسوق العمل، كلية التربية النوعية . جامعة المنيا مجلة البحوث في مجالات التربية النوعية، ع١٧، ج ١ يوليو ٢٠١٨ (عدد خاص: تغذية وعلوم اطعمة) ISSN-1687-3424/2001





Yousif Elhassaneen, Heba Ghamry and Ghada Elbassyouny

commonly consumed vegetables: effect of thermal treatment. *Food Chemistry*, 103, 106-114.

- Sayed-Ahmed, S. (2016). Nutritional and technological studies on the effect of phytochemicals on obesity injuries and their related diseases by using experimental animals" Ph.D. Thesis in Home Economics (Nutrition and Food Science), Faculty of Specific Education, Port Said University, Egypt.
- Sidhu, J.; Suad, N. and Al-Saquer, J. (1999). Effects of adding wheat bran and germ fractions on the chemical composition of high fiber toast bread. Food Chemistry, 67(4): 365–371.
- Sing, G. (2003). General Review of Opuntias in India. Journal of the Professional Association for Cactus Development, 2: 201-213.
- Singleton, V. and Rossi, J. (1965). Colorimetry of total phenolics with phosphomolybdicphosphotungstic acid reagents. Am. J. Enol. Vitic., 16: 144-158.
- Sudha, M.; Vetrimani, R. and Leelavathi, K. (2007). Influence of fibre from different cereals on the rheological characteristics of wheat flour dough and on biscuit quality. Food Chemistry, 100 (4): 1365–1370.
- Sudhakar, D. and Maini, S. (2000). Isolation and characterization of mango peel pectins. Journal of Food Processing and Preservation, 24: 209-227.
- Vasso, O. and Constantina, T. (2007). Utilization of Plant By-Products for the Recovery of Proteins, Dietary Fibers, Antioxidants, and Colorants. In: Utilization of By-Products and Treatment of Waste in the Food Industry. Ed. By: VassoOreopoulou and Winfried Russ. Springer ScienceBusiness Media, LLC, 209–232.
- Vergara-Valencia, V. N.; Granados-Perez, E.; Agama-Acevedo, E.; Tovar, J.; Ruales, J. and Bello-Perez, L. A. (2007). Fiber concentrate from mango fruit: characterization associated antioxidant capacity and application as a bakery product ingredient. LWT -Food Science and Technology, 40(4): 722–729.

المؤتمر الدولي الأول - التعليم النوعي .. الابتكارية وسوق العمل، كلية التربية النوعية . جامعة المنيا مجلة البحوث في مجالات التربية النوعية، ع١٧، ج ١ يوليو ٢٠١٨ (عدد خاص: تغذية وعلوم اطعمة) ISSN-1687-3424/2001



Yousif Elhassaneen , Heba Ghamry and Ghada Elbassyouny

التعليم النوعي

تحسين الخصائص الريولوجية ومحتوى المركبات النشطة حيويا والنشاط المضاد للأكسدة لعجين البسكويت بإضافة مسحوق قشور التين الشوكى

يوسف عبد العزيز الحسانين'، هبه ابراهيم غمرى '، غادة محمود البسيوني '

ا قسم التغذية و علوم الأطعمة- كلية الاقتصاد المنزلى- جامعة المنوفية - شبين الكوم- مصر آ قسم الاقتصاد المنزلى - كلية الاقتصاد المنزلى، جامعة الملك خالد، المملكة العربية السعودية آ قسم الاقتصاد المنزلى- كلية التربية النوعية - جامعة بنها - بنها- مصر

الملخص

يعتبر قشر ثمار التين الشوكي (PPP) أحد النواتج الثانوية المتخلفة أثناء تصنيع االتين الشوكي/التغذية عليه، حيث تنفصل كميات كبيرة من هذا المخلف، حيث يشكل هذا المخلف والتخلص منها مشكلة كبيرة مسببا التلوث البيئي، حيث يشكل هذا المخلف حوالي ٢٢.٥ % من إجمالي فاكهة التين الشوكي المصنعة. وللتغلب على تلك المشكلة فقد تم تجفيف هذا المخلف تحت تفريغ على ٧٠ درجة مئوية لمدة ٤ ساعات للحصول على مسحوق قشر التين الشوكي (PPP) بمحتوى رطوبة ٦.٠٦٪، كما تم تحليل هذا المسحوق كيميائيا ثم أضيف الى الدقيق أثناء صناعة البسكويت في مستويين مختلفين، ٥ ، ١٠٪ كمصدر محتمل للمركبات النشطة حيويا ومضادات الأكسدة الطبيعية في صناعة البسكويت. ولقد أشار التحليل الكيميائي أن PPP يحتوى على مستويات عالية من المواد المضادة للاكسدة عالية القيمة مثل الفينولات الكلية والتي بلغ قيمتها (٤١١.٨٧ ملجم حامض الجاليك المكافئ /١٠٠ جرام مادة جافة)، والكاروتينات (٢٦٩.٦٥ ملجم/ ١٠٠ جرام مادة جافة)، إضافة الى الألياف الغذائية (٣٦.٦٧ جم ل/١٠٠ جرام مادة جافة). كذلك ارتفع إجمالي محتوى الألياف الغذائية، والكاروتينات، الفينولات الكلية في البسكويت من ٦.٩٢ الى ١٠.٧٤ جم /١٠٠ جرام مادة جافة ، ٣.٤٩ الى ٣٠.٩٤ ملجم/ ١٠٠جرام مادة جافة، ١١١.٨٧ الى ١٥٨.٩٨ ملجم حامض الجاليك المكافئ / ١٠٠ جرام مادة جافة على التوالي. كذلك سجلت عينات البسكويت الضابطة قيمة مقدارها ٣٠.٦٥% فيما يتعلق بالنشاط المضاد للأكسدة والتي إرتفعت الى ٣٦.٨٧ ، ٤٤.٤٥ % مع إضافة مستويات ٥، ١٠% من مسحوق قشر التين الشوكي على الترتيب. كما أدى إضافة مسحوق التين الشوكي الى دقيق البسكويت الى حدوث تحسن معنوى (p≤0.05) في الخصائص الريولوجية والتي تشمل مقاييس الفارينوجراف والإكسنسوجراف. والخلاصة ، تقترح الدراسة إضافة مسحوق قشر التين الشوكي حتى مستوى ١٠% الى الدقيق (العجين) والذى يؤدى الى حدوث تحسن واضح في الخواص الغذائية والخصائص الريولوجية والمحتوى من المركبات النشطة حيويا وزيادة درجة النشاط المضاد للأكسدة للبسكويت دون أن يؤثر ذلك على خصائصه الحسية.

الكلمات المفتاحية: مسحوق قشر االتين الشوكى – البسكويت– الخلط – الألياف الغذائية– الفينولات الكلية– الكاروتينات– النشاط المضاد للأكسدة – الخصائص الحسية.

