Misr J. Ag. Eng., 26(3): 1155 - 1171 FARM MACHINERY AND POWER THE SEMI- AUTOMATIC TRANSPLANTER OF SUGAR BEET Ismail, Z. E.* and A. S. Ghattas**

ABSTRACT

The aim of the present study has been concerned with a particular problem, associated with the sugar beet seedling transplanting. That aim was seen to be achieved through developing a transplanting machine with feeding system of the elastics disc which its idea depend on using the horizontal belt feed to vertical belt instead of using control guide. The general trend of this investigated that face the problem of little germination of sugar beet seeds in salted lands by using the seedling transplantation, and to control the row spacing in field. Under forward speed of 0.4m/s, the best results were obtained using feeding metering speed of 0.16 m/s. The theoretical distance was 29.5 cm and the actual distance was 32.45 cm. This was acceptable result as it was in the right limit (the interference is 10%). while by changing the seedling location from 7.0 to 10 cm to the highest value of seedling dispersion 10.3% was obtained under forward speed of 1.16 m/s with metering speed of 35rpm. The maximum field efficiency of 94.5 % was obtained at forward speeding of 1.5 km/h and the minimum field efficiency of 83.2 % was obtained at forward speed of 4.2 km/h.

INTRODUCTION

Sugar beet (Beta vulgaris, L.) is an important crop not only in Egypt but also all over the world as a source of sugar, it is the second crop after sugar cane in Egypt in this respect. During 2005 season, the total cultivated area of sugar beet in Egypt reached up to 167390*feddan, with an average production of 21.68 ton per fed. (F.A.O. Statistics, 2006). Strategic decision has been taken to increase the planted area of sugar beet in Dakahlia and Fayium Governorates as well as Nobaria region in an attempt to narrow the gab in sugar commodity.

^{*}Professor of power technology and farm machinery Agric. Engineering department Faculty of Agric. Mansoura University Mansoura Egypt.

^{**} Higher studies(Ph.D.) Agric. Engineering department Faculty of Agric. Mansoura University Mansoura_Egypt.

The importance of this crop is not only limited at being a supplement for sugar production, but it also extends to the use of it as by products in producing untraditional animal food, as well as many other secondary industries .Therefore, the government is planning to increase the growing area of sugar beet and improving the technique of agricultural processes.

There are two common types of transplanting systems presently available to the farmers, which are manual and mechanical transplanting. Hand transplanting is arduous work, slow process and need consuming more labors than any other operation in vegetable planting (**Saleh**, **1990**)

The advantages of mechanical transplanting are place seeding more uniform than manual transplanting. The uniformity of placing seedlings by the mechanical transplanting attributed to the transplanting mechanism design more than the operation condition. Ground speed of 0.9km/h was suitable for operating the mechanical transplanting (**Harb et al., 1993**).

Many investigations evaluated the factors affecting the vegetables seedling transplanting performance such as: shape and size of seedling, tall soil block around the seedlings root, the diameter of block and the old of seedling grown in soil block as indicated by many researchers, **Tamatsu (1982); Saleh (1990); and Mortada, (2002).**

Harb et al. (1993) indicated that the advantages of mechanical transplanting are place seeding more uniform than manual transplanting. And he added that the uniformity of placing seedlings by the mechanical transplanting attributed to the transplanting mechanism design more than the operation condition. **Ismail and El shekha (1989)** describe the theoretical feeding position of seedling from inertia point to level of seed the seedling in the soil. They added that ground speed of 0.9km/h was suitable for operating the mechanical transplanting.

The multiple loading feature mechanism significantly increased the operator speed because it allowed up to five plants to be fed into the mechanism before they are actually needed. One operator on the machine with multiple loading stations could transplant at the same rate (about 70 to 80 plant/min) as two operators on conventional one-row machine. While **Hamad et al. (1983)** reported that the seeding damage faulty in planting and feeding losses increased due to increasing transplanter forward speed.

In report of ASAE (1989) and Odigbah and Akubuo (1991) found that the field efficiency decreased by increasing forward speed. Also, Helmy et al. (2000) found that the sugar yield (and root yield) of sugar beet decreased from about 4.5 to 3.5 Mg/fed by increasing Holland transplanter forward speed from 0.95 to 3.65 km/h respectively.

Two major problems prevented its use in transplanting sugar beet seedling. First, sugar beet seedlings at transplanting time have a larger spread of root area than other seedling. Dropping sugar beet seedlings through a tube under suction pressure could easily damage their fragile root. Second, any degree of root damage prevent to low size of beet and more divergence in root body.

There fore the aim of our work are:-

- 1- Investigated the feeding system have the ability to transplant the sugar beet seedling
- 2- Studies the parameters affecting the transplanting performances.

MATERIALS AND METHODS

The new investigated of transplanter machine must be meeting the following requirements to transplant the sugar beet seedling: Seedling should be planted perpendicular to the soil without roots being unduly curved (max. permissible deviation from the vertical of plants grounded should not exceed 3 %); planting should be done at the required depth (15-20cm) depending on the size of seedling bulb (\pm 2cm); deviations from required spacing between seedlings in row should not exceed that 10% and No damage to seedling in planting (maximum up to 1 .0 %); To utilize these conditions the main descriptions of the proposed design are:-

1- The feeding unit

1-1-**The Seedling System**, the seedlings are manually placed in a horizontal belt in a certain distance by the operators. As shown in Fig. (1), the two pulleys with dimensions of 10mm diameter and width of 220mm are connected with the transplanter frame. The distance between the two pulleys center is 700mm and with belt width of 200mm. The driver pulleys take the motion from the transmission system, which transmits the power from press wheels (land wheel). And also it designed the functioning of cloth

(belt) suitable for the transplant sugar beet moves on two axes and ball bearing.

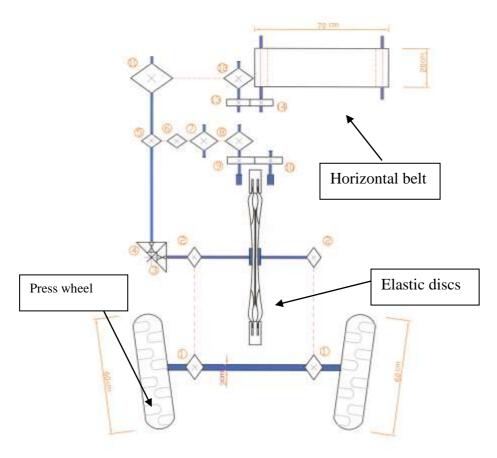


Fig. (1): The general layout of transplanting machine

1-2-Vertical conveyor, It has two vertical belts as shown in Fig. (2). the interactions in space between the two vertical belts help the seedling to convey from the highest contact level to the lower point. Then, the seedling drops between the elastic discs. To keep a good contact between the seedling and vertical belts and to overcome the seedling inclination, the vertical belts are supplied with elastic excessive

1-3-Elastic disc, two elastic discs, 520mm in diameter and 0.3mm thickness, are inclined toward a vertical plane of an angle of 22°. Spacing between the disc center amount to 45mm, the length of the discs contact arc is 380mm. The two discs are driven by two gears on the press wheel .The transmission system from press wheel to the elastic discs is as shown in Fig. (3). The discs lie flat against each other at the front but are kept apart at the rear by small rollers press which enable a plant to be placed up side-down between the tops of the discs just before they meet and to be planted in the ground when the discs move apart.




Fig. (2): A two vertical belts Fig. (3): The elastic discs and small rollers press

1-4- Press wheels, the elastic discs are driven by the two press wheel with diameter of 600mm and width of the wheel rim is 60mm. They are inclined to the horizontal motion with angles to press the soil around the seedlings. In the event of a momentary difference in the slipping of the right and the left hand press wheel, due to a difference in adherence to the soil, even a slight jumping of the plant in between the discs produces a stretching of the helical belt and the speed of the left-hand disc becomes equal to that of the right-hand.

2- The Secondary Units

- **2-1- cart holding seedling**, hopper, and boxes is located on platforms, which seedlings are removed manually into transplanting device.
- **2-2-furrow opener**, the frame is attached a furrow opener, the number of furrow depending on the transplanter unit. The shape of openers is such that they form a furrow with cross section approximating a rectangle. The used furrow opener is shaped at that the furrow shape formed, the depth of the furrow is about 200 mm and the width is 150mm. The furrow openers are usually employed, while a pair of press wheels tilted outward at the top accomplishes furrow closing and soil fir.

2-3- Coverers units, it is consists of two units, namely, close discs and two rollers which formed the furrow.

The Seedling Preparation: Sugar beet "Helna–variety" of mono-germs seeds was planted in paper-pot, which it set in 15 cm length for two sizes diameters "2.5 and 4 cm". The seedlings were prepared in 22^{ed} August 2005 and in 25Th November 2006. A nursery was irrigated weekly. Sugar beet seeds grew after a week.

The Variables Parameters: For optimization of the affecting performance of investigated transplanter, experiments were conducted with three transplanter traveling speeds of 0.4; 0.8 and 1.16 m/s. the seedling location on the horizontal belt are 5, 7 and 10cm which realizing the distance between seedling in row of 15, 21 and 30cm. the number of the rubber disc of 21.4; 29.8; and 36.69 rpm. The transmitted systems ratio between the revolution numbers of rubber disc and the press wheel is regulated to keep the ratio between seed space and seedlings dropping from transplanting device synchronize. The clearance between the feeding rubber discs is regulated by the roller press diameters therefore; three levels of roller press diameter of 15, 18 and 21 mm are used. The last variables parameters are the size or diameters of paper pot diameters, two parameters of 2.5 and 4 cm are recommended by the authors. The tests were replicated three times for each treatments of transplanter.

Source of Power: the experimental lab is conducted by providing the investigated transplanter with a lathe as a source of power. The power

transported from lathe to press wheel shaft through two pulleys and belt, which converted the rotating speed with group of gears.

Seedling Miss Index (Sm, %)

The seedling miss index could be considered as the seedling disposing performance. It was estimated for each treatment by counting the number of location that have no seedlings and counting the total number of the seedling in each treatment. Then the percentage of miss index can be calculated as follows (**Srivastava, 1995**):

$$Sm,\% = \frac{B_n}{M} * 100 \tag{3}$$

Where:

 S_m = The percentage of seedling miss index, %

M = The total number of the used seedling.

 B_n = The number of seed location that have no seedling.

The seedlings multiples index, (S_{mu} %)

The seedling double ratio could be considered as the second indicator for the seedling disposing performance. It was estimated for each treatment by counting the number of holes that have more than one seedling and counting the number of the total seedling in each treatment. Then the percentage of seedlings multiples index can be calculated as follows:

$$S_{mu},\% = \frac{A_n}{M} * 100$$
 (4)

Where:

 S_{mu} , % = the percentage of seedlings multiples index, %

 A_n = the number of holes that have more than one seedlings.

The quality of feed index (UH, %)

The uniformity of the seedling in row could be considered as the third indicator for the seed disposing performance. It was estimated by calculating the seed miss index and the seed multiples index. Then the percentage of the quality of feed index in row can be calculated as follows:

$$UH, \% = 100 - (Sm, \% + Smu, \%)$$
⁽⁵⁾

The amount of seedling rate (Q, seedling/s)

The actual amount of seedling rate (Ismail, 2004) was measured according to the equation of

$$Q = \frac{M_1 \times 100}{\psi}, \qquad Seedling/s \qquad (6)$$

Where:

- M₁: The number of seedling out from devices per certain times, dimensionless
- Ψ : The theoretical seedling numbers, dimensionless

The static analyses: The data were statistically analyzed to determine the effect of the traveling speed of transplanter under two different of the paper pot diameters (2.5 and 4.0 cm) on performance indices. Namely, mean seed spacing, miss and multiples indexes, quality of feed index, precisions in spacing and the amount of seed rate. The ASA programming was used to analyses the obtained data under different variables.

RESULTS AND DISCUSSION

The performance of developed seedling device for transplanting sugarbeet was tested and evaluated according to the following criteria: Seedlings longitudinal dispersion; seedlings lateral dispersion; and the quality of seedling index.

1- Effect of transplanter speed (m/s) on the longitudinal dispersion

Figs from (4) and (5) illustrate the relationship between forward speed and means of distance between seedlings under different metering speeds on longitudinal dispersion for sugar beet seedlings. General trends clearly revealed that, the longitudinal dispersion is directly proportional to forward speed (V), and also it is directly proportional to the roller press diameter (Pr). From mentioned Figs, under forward speed of 0.4 m/s with different roller press diameters of 15; 18 and 21 mm were 28.85, 35.23 and 53.81cm respectively. By increasing forward speed to 0.8 m/s the actual distances were 42.25, 37.3 and 40.16 cm, respectively. With changing forward speed to 1.16 m/s. the distances were 38.1, 40.45 and 49.95 cm respectively. These results were with theoretical distances of 29.29; 39.95 and 42.83 cm. All previous results were under using paper pot diameter of 2.5 cm and at the same forward speed of feeding disc of

22rpm. There was approximately similarity between both theoretical and actual distances. As actual distances ranged from 38 cm (the highest limit) to 18 cm (the lowest limit) while sugar beet originally transplanting seedling on 20-25 cm distance intervals, the theoretical distances ranged from 35 to 20 cm. Under forward speed of 0.4, the best results were obtained by using feeding metering speed of 0.16 m/s. The theoretical distance was 29.5 cm and the actual distance was 32.45 cm. This was acceptable result as it was in the right limit (the interference is 10%). Under paper pot of 4.0 cm, the same trend was found. For example, with forward speed of 1.16 m/s accompanied by feeding metering speed of 0.20 m/s, the acceptable result of 35.5 cm actual distance with 25.4 cm theoretical distance was obtained. Also, feeding metering speed of 0.25 m/s gave a relative result. On the other hand, actual distance of 35.9 cm with theoretical distance of 21.6 cm was obtained under feeding metering speed of 0.25 m/s and forward speed of 1.16 m/s. Finally, using forward speed of 0.75 m/s and metering speed of 0.16 m/s gave the best results in all treatments with sugar beet.

Generally, any increment of forward speed resulted in increment of longitudinal dispersion (directly proportion) with paper pot of 2.5 or 4.0 cm. These results were logical as increasing forward speed led to and increase of machine vibration and consequently seedlings through feeder tube dispersed. This vibration and skipping had to disperse seedlings on the surface of soil especially with higher forward speeds.

The equations of seedling location on the average distance between seedling in row at different roller press diameters are:-

$y = 0.0449x^2 - 1.4805x + 49.306$	$R^2 = 1$ at roller press, 15 cm
$y = 0.0226x^2 - 0.0358x + 22.548$	$\mathbf{R}^2 = 1$ at roller press 18, cm
$y = 0.0338x^2 - 0.8767x + 31.064$	$R^2 = 1$ at roller press 21 cm

2- Effect of seedling location on the seedlings dispersion, %

The seedling location on the horizontal belt is considered as the primary factors affecting on the plant distribution as shown in figure 5 and 6. Data and figures showed that there was a directly proportion among the used parameters throughout the treatments. Obviously, the increment of forward speed resulted in increasing seedling dispersion.

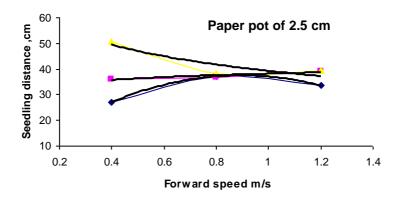


Fig.(4): Effect of forward speed on the average distance between seedlings in row at different roller press diameters

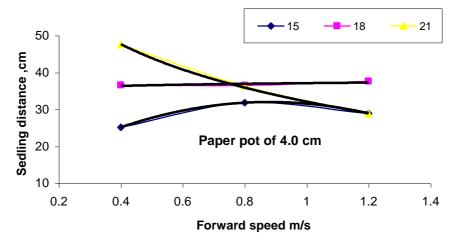


Fig.(5): Effect of forward speed on the average distance between seedlings in row at different roller press diameters

Increasing forward speed from 0.4 to 1.16 m/s increased seedling dispersion percentage about 13.32% under seedling location on horizontal belt of 5.0 cm. While increasing seedling location to 7cm caused an increase of seedling dispersion from 2.18 under increasing the forward speed to 1.16 m/s. These results were obtained under paper pot of 2.5 cm.(fig.6). The same trend was shown as seedling dispersion percentage changed from 40.2 to 55.8 by increasing forward speed from 0.4 to 1.16 m/s at seedling location of 10cm. On the other side, increasing seedling

location speed from 5.0 to 10.0cm changed seedling dispersion percentage from 40.2 to 53.8 at the same conditions. Medium forward speeds of 0.8 m/s with different seedling location distance of 5.0; 7.0 and 10,0cm for both paper pot diameters of 2.5 and 4.0 showed similar results and gave the same trend on figures.

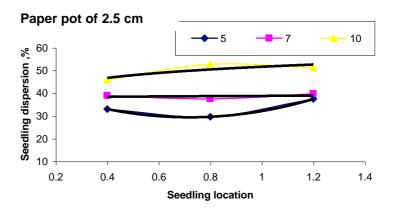


Fig. (6): Effect of seedling location on the seedlings dispersion, %.

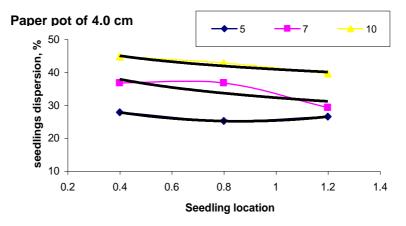


Fig. (7): Effect of seedling location on the seedlings dispersion, %

Shortly, under seedling location distance 0f 7.0 cm, the lowest values of seedling dispersion percentage of 12.3% was achieved under forward speed of 0.8 m/s at metering speed of 25rpm. Meanwhile, the highest value was 73.9 % was under forward speed (V) of 1.16 and metering speed (R) of 35rpm; while by changing the seedling location from 7.0 to

10 cm to the highest value of seedling dispersion 10.3% was obtained under forward speed of 1.16 m/s with metering speed of 35rpm. (fig.7)

Analysis of variance was also employed to test the difference of seedling location with different forward speeds under different paper pot diameters. This analysis indicated a highly significant difference of engineering parameters under study with all treatments (table-1).

From the above table, the total mean effect of the roller press wheel on the seedling of sugar beat deposition in row are found at the roller press of 21cm follow by 18cm and the low effect is the roller press of 15cm diameter. While the transplanted speed for any seedling speed is more significant. The best values were found at 15cm rolling press wheel, 0.4 m/s transplanting speed, seedling location distance of 7cm and paper pot diameters of 4.0cm.

3- Effect of seedling location on seed spacing uniformity at different rolling press

The data of distance between seedlings (spacing uniformity, %) of sugar beet seedling for relationship between seedling locations at different rolling press were summarized and plotted in figure (8).

Table (1): the analysis of dependent Variable in lab test

Sum of								
Source	I	DF Squa	ares Me	ean Square	F Value	Pr > F		
Model	5	53 124691.	7157	2352.6739	13.82	<.0001		
	Error 1026		174625	74625.9500 170.2007				
Corrected Total 1079 299317.6657								
	R-Square	Coeff Var Root MSE LabTest Mean						
	0.416587	34.77329	13.04	610 37	.51759			
Cont. of table (1):								
Source	DF	Type III S	SS Me	an Square	F Value	Pr > F		
С	2	18913.024	07 94	56.51204	55.56	<.0001		
S	2	66.76296	5 33.	38148	0.20	0.8219		
FS	2	47929.701	85 239	64.85093	140.80	<.0001		
PPV	1	10823.667	59 108	323.66759	63.59	<.0001		
C*S	4	18126.770	37 453	31.69259	26.63	<.0001		
C*FS	4	4655.248	15 116	53.81204	6.84	<.0001		
S*FS	4	2406.9425	59 60	1.73565	3.54	0.0071		
C*S*FS	8	5705.440	74 71	3.18009	4.19	<.0001		
C*PPV	2	4451.968	52 22	25.98426	13.08	<.0001		
S*PPV	2	3259.562	96 16	29.78148	9.58	<.0001		
C*S*PF	PV 4	3081.592	59 77	0.39815	4.53	0.0013		
FS*PPV	/ 2	480.524	07 24	0.26204	1.41	0.2442		
C*FS*I	PPV 4	1933.648	315 48	3.41204	2.84	0.0233		
S*FS*I			370 26	2.93843	1.54	0.1870		
C*S*F	S*PPV 8	8 1805.10	741 22	5.63843	1.33	0.2265		

They clearly show that, the average of distance between seedlings percentage with all treatments decreased by increasing each of seedling location and rolling press of feeding systems The distance between seedlings was more uniform with lower distance between seedling location on the horizontal feeding belt and lower transplanting speed and consequently higher planting speeds resulted in more skips, higher speed placement errors and higher average spacing. It is obvious that, increasing seedling location from 7 cm to 10 cm resulted in increasing seedling spacing uniformity from 27.5 to 45.3 % at forward speed of 0.4 m/s and the press diameter 15 cm. Meanwhile, increasing the press wheel diameter from 15 to 21cm resulted in increasing the seedling uniformity by about 13.6% at 10 seedling location.

4- Effect of transplanter speed on seedling miss index

The figs (9) showed the effect of transplanting speed on seedling miss index (S_{mi}). Staring directly to the shown figure, it is easy to notice that increasing transplanting speed resulted in increasing seedling miss index percentage (directly proportion). Also, the above relationship indicated that there were a higher significant. Increasing the transplanting speed the S_{mi} increased for all treatment, but the less value was found at 0.9m/s traveling speed and 2.5 cm paper pot diameters. Analytically, press wheel diameter had no effect on seedling miss index percentage (S_{mi}) as no correlation between transplanting speed and seedling location.

These were logical results as increasing seedling speed (SR) affected speed of feeding system. This high motion of the translated belts may cause seedling voided in feeder disc. This shoehorning led to seed void and gave the true obtained results. Multiple regression analysis revealed a highly significant linear relationship was found.

5- Effect of transplanter speed on seedlings multiples index, (S_{mu} %)

The figs (10) showed the effect of transplanting speed on seedling multiples index, (S_{mu} %) at different press wheel diameters (15, 15, and 21cm). Staring directly to the shown figure, it is easy to notice that increasing transplanting speed resulted in decreasing seedling multiples index, (S_{mu} %) in percentage (inversely proportion). Also, the above relationship indicated that there were a higher significant. Increasing the

transplanting speed the seedling multiples index, $(S_{mu} \%)$ decreased for all treatment, but the less value was found at 1,16m/s traveling speed and 21cm roll presses diameters. Analytically, paper pot diameter had no effect on seedling multiples index percentage $(S_{mu} \%)$ as no correlation between transplanting speed and seedling location.

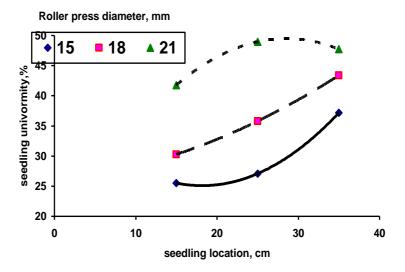


Fig. (8): Effect of seedling location on seedling uniformity, %

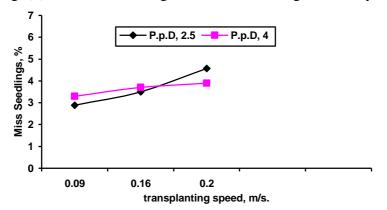
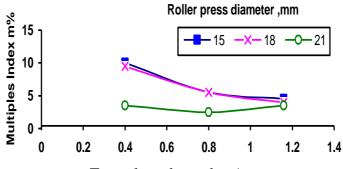


Fig (9): Effect of transplanting speed, m/s on miss seedlings.



Transplanted speed, m/s

Fig (10): Effect of transplanting speed, m/s on seedling multiples index. These were logical results as increasing seedling speed (SR) affected speed of feeding system numbers. This high motion of the translated belts may cause seedling to decrease in feeder disc. This shoehorning led to seed multiples and gave the true obtained results. Multiple regression analysis revealed a highly significant linear relationship was found.

6- The amount of seedling rate (Filed capacity and field efficiency)

Figs. (11) and (12) illustrate the relationship between field capacity and field efficiency at press wheel diameters and different machine forward speed. Fig. (11) Shows the effect of press wheel diameter on actual field capacity. From the figure the increasing in transplanting speeds from 1.44 to 4.18 km/h the actual field capacity increased from about 0.25 to 0.57 fed./h. Then the press wheel diameter for transplanting of 15cm increment about 0.47 fed./h when compared with the press wheel of 21cm.

On the other wise, Fig. (12) clarify that the field efficiency of seedlings transplanter machine decreased by increasing forward speed for all press wheel under studies. The maximum field efficiency of 94.5 % was obtained at forward speeding of 1.5 km/h and the minimum field efficiency of 83.2 % was obtained at forward speed of 4.2 km/h.

REFERENCES

- ASAE Standards (1989). Agricultural machinery management, EP 391.1 and D 230, USA: 4.
- F.A.O. Statistics devision ,(10th October 2006)
- Hamad, S.A.; M.A. Ali; M. Khalifa and Z.E. Ismail (1983). Manual feeding rice transplanter, J. Agric. Sc. Univ. of Mansoura, 8 (1): 60-80.

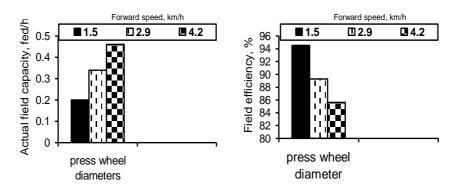


Fig. 11: Effect of transplanting Fig methods on actual field capacity.

Fig. 12: Effect of transplanting methods on field efficiency.

- Harb, S.K. Abdelmawala, H.A. and G.M. Salama (1993). Comparison between mechanical and manual transplanting of tomato. Minia J. of Agric. Res. and Develiop., Special Issue, (15): 361-375.
- Helmy, M.A.; E.M. Khalifa; H.M. Sorour and W.A. Gad (2000).Performance evaluation of some
- Sugar beet planting machines . Misr J. Ag. Eng., 17 (3): 660-674.
- Mortada, K. (2002). National Project of Damsis Planting for Fighting Pelharacia and Fashiola, Ministry of Ag., 3-12.
- Ismail, Z.E. and M. A. El sheKha (1989). The theoretical feeding system of transplantier system Misr J. Ag. Eng., 6 (3) 237 248.
- Odigbah, E.U. and C.O. Akubuo (1991) A two-row automatic mini sett yam planter J. of Agric. Eng. Res., 50 : 189 -196.
- Saleh, F.K. (1990). Mechanization of onion Planting. M.Sc. Th., Fac. of Ag., Mansoura Univ., 18-31.
- Serivastava, A.K.; C-E Goering and R.P. Rohrbach (1993). "Engineering principles of agricural machines." ASAE TEXT book Number 6. Published by the American Society of Agricultural Engineers PP.255-260.
- Tamatsu Miura (1982). Rice transplanting facilities for the raising of seedling. Rice in Japanbooks,1(2): 80 -94.

الملخص العربي

دراسة على ميكنة شتل محصول بنجر السكر

أ.د/ زكريا إبراهيم إسماعيل* م/ عبد الملاك سعد غطاس** يعد بنجر السكر من المحاصيل الإستراتيجية الهامة فى العالم لإنتاج السكر بعد محصول قصب السكر بل ان المنتجات الثانوية منه تدخل فى كثير من صناعة الكحولات واستخراج بعض الأحماض وفى صناعة العلف الحيوانى كما أن عرش البنجر يستخدم كعلف للماشية إما فى حالة طازجة أو خضراء وتحويلة الى سيلاج بالإضافة إلى دورة فى تحسين صفات التربة من حيث تحسين تركيب وبناء التربة ويزيد من نفاذيتها وخصوبتها لتعمق مجموعة الجذرى وكثرة مخلفاتة التى تتحلل فى التربة .

هذا وقد عرفت مصر زراعة بنجر السكر في أوائل الثمانينات وقدأقامت بعض المصانع الخاصة لإنتاج السكر من بنجر السكر ومن المميزات النسبية التي يتميز بها عن قصب السكر تتمثل في قصر فترة مكوثة في التربة (٦-٧ شهور بالمقارنة بقصب السكر) وانخفاض احتياجاتة المائية حوالي ٢٠٠٠متر مكعب أما قصب السكر ٢٠٠٠متر مكعب كما تنجح زراعتة في جميع أنواع الأراضي منها الملحية والرملية والجيرية أما قصب السكر فلا ينجح إلا في الأراضي جيدة الخصوبة . لهذا إتجهت الحكومة بوضع خطط استر اتيجية لزيادة المساحة المنزرعة من هذا المحصول وذلك لتضييق الفجوة الغذائية بين إنتاج السكر واستهلاكة والتي تسبب عبئا كبيرا على ميزانية الدولة والتي ترجع إلى كثرة المستورد منة لمواكبة الزيادة المضطردة في عدد السكان حيث قامت الدولة بإقامة مصنع بالحامول بكفر الشيخ بطاقة إنتاجية ٤٠ ٢ ألف طن سكر (خطين إنتاج) ومصنع بلقاس بمنطقة قلابشو بمحافظة الدقهلية بطاقة إنتاجية ١٢٠ ألف طن ومصنع أبو قرقاص بمصر الوسطى ٥٠ ألف طن سكر وقد بلغت المساحة المنزر عة من هذا المحصىول عـام ٢٠٠٥ حوالي١٦٧,٣٩ ألف فدان بمتوسط إنتاجية ٢١,٦٨ طن للفدان *(النشرة الإحصائية لمنظمة ألأغذية والزراعة ٢٠٠٦) ومحصول بنجر السكر مازال يزرع يدويا وهذا يحتاج إلى وقت كبير وعمالة كثيرة وبالتالي تُزداد تكاليف الإنتاج بالإضافة إلى زيّادة نسبة الجور الغائبة . حيث لاتتحمل بادر اتة نسبة الملوحة مما يقل من عدد النباتات في وحدة المساحة وبالتالي يؤثر على كمية الإنتاج وللتغلب على هذة المشكلات أجرى هذا البحث في موسمي ٢٠٠٦ /٢٠٠٦ ٢٠٠٦ / ٢٠٠٧ معمليا في ورش كلية الزراعة جامعة المنصورة لدراسة بعض العوامل المؤثرة على الشتل الآلى للوصول إلى الظروف المثلى للشتل وقد أظهرت النتائج الآتي:

- * أفضل النتائج المتحصل عليها باستخدام سرعة ١٦و م/ث وكانت المسافة النظرية ٢٩,٥ سم والفعلية ٣٢,٤٥ سم وكانت هذة النتائج المقبولة ١٠٪.
- بتغير وضع الشتلات على السير الأفقى بحيث تكون المسافة بين الشتلات (٢سم) أو
 ١٠ سم) كانت أعلى قيمة للتشتت ١٠,٣ % مع سرعة تقدم ألألة ١,١٦ م/ث وعدد لفات
 ٣٠ لفة /دقيقة .
- * أعلى كفاءة حقلية كانت ٩٤,٥ % مع سرعة تقدم ألآلة ١,٥ كم /ساعة وأقل كفاءة حقلية للآلة ٨٣,٢ % مع سرعة تقدم ألآلة ٤,٢ كم /ساعة .

* أستاذ تكنولوجيا القوى و الآلات الزراعية- قسم الهندسة الزراعية- كلية الزراعة جامعة المنصورة. ** دراسات عليا (دكتوراة) - قسم الهندسة الزراعية- كلية الزراعة جامعة المنصورة.