Journal of Soil Sciences and Agricultural Engineering

Journal homepage: <u>www.jssae.mans.edu.eg</u> Available online at: <u>www.jssae.journals.ekb.eg</u>

Effect of Mole Drain Spacing, Some Soil Amendments and Boron Fertilization on Improving some Soil Properties and Sugar beet Productivity in Salt-Affected Soils

Sahar H. Rashed*

Cross Mark

Soils Improvement and Conservation Dept., Soils, Water and Environ. Res. Instit. (SWERI), Agric. Res. Center (ARC), Giza, Egypt

ABSTRACT



Soil salinity and poor drainage are affecting soil properties and hence limiting crop productivity. Poor productivity and increasing population make a great food gap. So increasing soil productivity is important to address food gap. Two field trials were carried out at El-Reyadh district, Kafr El-Sheikh, Egypt during two successive seasons (2018-2019). This study aims to investigate the impact of mole drain spacing and some soil amendments on the physical and chemical soil properties and its fertility as well as applying boron fertilization on sugarbeet productivity. Split-split plot design was implemented. The main plots were occupied by mole drain spacing: at 3 distances i.e.: 3, 6 and 9 meters. The subplots were assigned to amendments with 3 combinations i.e.: (G,C and G+C). The sub-sub plots were assigned to foliar with boric acid with 3 levels i.e.: B1, (without boron), B2 (200ppm boron) and B3 (400ppm boron) application. The results showed that the soil values (ECe), (ESP), (BD), total porosity, soil basic infiltration rate and its fertility parameters (available NPK) were significantly influenced by the treatments and recorded highest values due to the interaction among studied treatments after sugar beet harvesting. The results showed that (G+C) treatment with 3m mole spacing alleviated the hazardous effects of salinity stress on sugar beet yield. The root yield of sugar beet and sugar yield was significantly increased and recorded the highest values with the interaction S1*(G+C)*B3. Therefore, Integrated soil management through soil conservation and some amendments and Boron could be considered a proper approach to sustain soil properties and improve its productivity and increase sugar beet productivity under arid and semi-arid conditions.

Keywords: Mole drain spacing, amendments, Boron foliar application, ECe, ESP, sugar beet

INTRODUCTION

Salt-affected soils occupy 10% of total dry lands, 20% of the irrigated lands in the world (Elbasiouny *et al.* 2017), 30% from Delta lands (2.0Mha) (Mohamed, 2016). In the clayey soil, the high content of clay particles probably affect soil properties directly or indirectly (Sarkar *et al.*, 2018), causing soil compaction (Churchman, 2018) and probably rising many potential problems, e.g. low infiltration rates (Alaoui *et al.*, 2018) beside of poor drainage and aeration conditions. Year's shallow tillage creates hardpan at about 15 cm depth. This hardpan influences bulk density and porosity of soil which directly or indirectly affects the growth and yield of crops. Hardpan due to subsoil compaction of agricultural soils is a global concern due to adverse effects on crop yield and environment (Hokansson and Reeder, 1994).

The sustainable uses of deep tillage breaks up high density soil layer, improves the water infiltration and movement in soil, enhance root growth, develops and increases crop production potentially (Bennie and Botha, 1986 and Amer and Hashem, 2018). Deep tillage of the soil increased corn yield up to 90% (Versa *et al.* 1997). The abiotic stress such as salinity is the main threat to the plant production all over the world, whereas it is one of the most serious factors limiting the productivity of agricultural crops (Munns and Tester, 2008) through their osmotic pressures affected by restricting the uptake of water and nutrients (Tester and Davenport 2003), the root function, growth rates and yields (Munns, 2002). The handling of salt-affected soils should include mobilization of Na⁺ and then leaching these

ions from soil profile to improve the soil properties in particular hydraulic conductivity (Day *et al.* 2019).

Overcoming salt stress in saline soil can be achieved by leaching or adding gypsum (Egamberdieva, *et al.*, 2019), to improve soil hydro-physical, chemical and biological properties (Morsy *et al.* 1982) such as bulk density (Massoud, 2006) and it remediates saline soils, being low cost, effective and also simple (Sharma and Minhas, (2005); and Makoi and Verplancke, (2010)).

The application of compost has a positive effect on soil salinity due to its improving soil physical properties; hence it leads to removing Na⁺ from root zone (Day et al. 2019), soil basic infiltration rate (Aiad. 2019), total porosity (Amer, et al. 2019), accelerates the leaching of Na+ decreases the ESP and electrical conductivity (EC), and increases water infiltration, water-holding capacity, and aggregate stability (Tejada et al., 2006 and Mahdy, 2011) and increases soil available nitrogen (Yang, et al. 2016), helps to achieve the long-term stable yields and maintain optimal soil properties Ladislav et al. (2018).Compost contains significant amounts of valuable plant nutrients (Madeleine, et al. 2005). Integrated management is a judicious use of organic and inorganic sources of soil amendments (Wailare and Kesarwani, 2017). However, organic substances can be used as soil amendments, possibly due to that the nutrients are slowly released from organic compost and not directly absorb by plants (Getinet, 2016). The humical substances stabilize aggregates for a long term in which they are mainly involved in the micro-aggregate formation (Chaney and Swift, 1986). Sugar beet root yield was increased by 7% due to

Sahar H. Rashed

improvement of the soil fertility by application of compost (Wallace and Carter, 2007). Fresh weight of roots and sugar yield/fed was increased due to application of Boron (200ppm), (Abbas, *et al.* 2018). Armin and Asgharipour (2012) studied the effect of boron spraying with (0, 0.35, 0.70 and 1.22 kg B/ha⁻¹) as boric acid; they found that increasing boron levels increased root yield and weight of sugar. There is no much researches carried out on the effects of mole drain spacing, soil amendments and spray with boron on improving soil properties and productivity of sugar beet in salt affected soil. The aim of this scientific work is to evaluate the effect of mole drain spacing, some soil amendments and foliar spray with boron on salt affected soil properties and also its productivity of sugar beet.

MATERIALS AND METHODS

Two field trials were conducted in salt affected soil at El-Reyadh district, Kafr El-Sheikh Governorate, North Nile Delta, Egypt, during winter 2018 and 2019 seasons to study the impact of mole drain spacing, some soil amendments and boron foliar application on soil properties and yield of sugar beet. The salinity of irrigation water was 0.81 dSm⁻¹ and **Table 1. Some physical properties of the experimental soil.**

drainage water salinity was 3.45 dSm⁻¹. The area is under subsurface drainage system installed at a depth of approximately 2.0 m with 25 m lateral spacing. The water table in this area is 85 cm from the soil surface. The recommended agricultural practices were followed during both seasons. Chemical and physical characteristics of the experimental site during the two growing seasons and chemical characteristics of different compost plant residues are presented in Table 1. Climatic elements were collected from Sakha Agro Meteorological Station and recorded during the two seasons of sugar beet growth and presented in Table 2. The experimental plot was 200 m² and the treatments were arranged in split-split plot design with three replicates as follows: the main plot was occupied by mole spacing at distances 3, 6 and 9 meters. The subplots were assigned to amendments with three combinations (gypsum requirements, compost (4ton/fed.) and (gypsum requirements + compost (4ton/fed.))). The sub-sub plots were assigned to foliar spray with boric acid with 3 levels i.e. B_1 , (without boron), B_2 (200ppm boron) and B₃ (400ppm boron)

Coll donth	Soil physical properties									
Soil depth	Soil moisture characteristics						Particle size distribution (g/kg)			
(cm)	F.C. (%)	W.P. (%)	A.W. (%)	BD (kg	m ⁻³) Total p	orosity (%)	Sand	Silt	Clay	Soil texture
0-20	43.5	21.81	21.69	1.35		49.06	181.2	242.2	571.6	clay
20-40	40.36	20.75	19.61	1.45		45.03	187.3	249.4	563.3	clay
40-60	37.21	19.20	18.01	1.58		40.40	192.5	239.7	567.8	clay
mean	40.36	20.59	19.77	1.46		44.83	187.0	243.8	567.6	clay
			Some che	emical pro	operties of th	e experiment	al soil.			-
Soil depth	pH(1:2.	5) E	C I	ESP	CEC	OM	CaCO ₃	Ν	Р	K
(cm)	- (dSm ⁻¹)		m ⁻¹) ((%) (cmole kg ⁻¹) (g kg ⁻¹)		(gkg ⁻¹)	(gkg ⁻¹) (mgkg ⁻¹))	
0-20	8.30	6.	53 1	6.23	39.75	16.5	25.3	36.75	8.43	275
20-40	8.50	7.	19 1	7.36	38.43	14.8	24.1	28.96	8.86	257
40-60	8.55	8.	81 2	0.18	37.85	11.8	22.5	24.38	7.93	210
mean	-	7.	51 1	7.92	38.68	14.4	24.0	30.03	8.41	247.33
	Some chemical properties of compost									
EC	PH	C C	M C	Ľ/N	N	Р	K I	Fe Z	Zn Mi	n Moisture
dSm ⁻¹	(1:2.5) (gkg ⁻¹) ratio					(mgkg ⁻¹)			%	
3.12	7.71	315.0 54	1.8 1	8.0	17.5	9.2 1		65 7	1 120	0 27.8

F.C.: Field Capacity; W.P.: Wilting Point; A.W.: Available Water; BD: Bulk Density; PH: was determined in soil water suspension (1:2.5); EC: was determined in saturated soil paste extract; ESP: Exchangeable Sodium Percent; CEC: Cation Exchange Capacity; OM: Organic Matter.

Before the winter season 2018, mole drain was conducted with 3, 6, 9 m spacing and 60 cm depth perpendicular to the open drain. Open drainage was used to collect the drainage water brought by mole laterals. All plots received 100 kg fed⁻¹mono-super phosphate (15.5% P₂O₅) and 50 kg Fed.⁻¹potassium sulfate, (48% K₂O) during soil tillage (1 feddan = 0.42 ha). The recommended N for sugar beet crop (80 kg N fed⁻¹) was added to the plots that didn't receive compost. Before the application of treatments, the area was ploughed with chisel plough and laser land dead leveled. Leaching requirements was calculated according ECw of irrigation and the permissible salinity of drainage water and applied (about 20%). Gypsum and compost (4 ton fed⁻¹) were applied in the first season only then soil ploughed followed by irrigation. Gypsum requirements were determined according to the methods described by U.S., salinity laboratory staff (FAO and IIASA, 2000) and Richards (1954), so 3.94 Mg fed^{-1} , (Mg = metric tons; 1 fed = 0.42 ha) are sufficient to reduce the initial ESP from 17.92 to 12% for 30-cm soil matrix as follows:

GR=(ESPi-ESPF)/100 x CEC x 1.72

Where GR: gypsum requirement (Mgfed⁻¹), ESP_i: initial soil ESP, ESPf: the required soil ESP and CEC: cation exchange capacity (cmolekg⁻¹). The soil in the experimental site is clayey salt affected soil. Soil samples were taken from each treatment before experiment and after harvesting. Electrical conductivity, EC (dSm⁻¹), soluble cations and anions were determined in saturated soil paste extract, and cation exchange capacity was determined according to Page (1982). Particle size distribution of soil was measured using pipette method according to Gee and Bauder (1986). Soil bulk density and total porosity were determined for each treatment according to Klute (1986). Field capacity and permanent wilting point were calculated from soil moisture tension curve (Black, 1965).

Plant sampling and analysis:

At harvest, plants were taken from each plot to determine root and top yield (Mg fed.⁻¹). 10 kg of roots were taken randomly from each plot to determine root quality by sugar beet Laboratory at EL-Hamool Sugar Factory. Sugar yield (Mg fed⁻¹) was calculated by multiplying root yield by sucrose percentage. The data were analyzed statistically by the statistical analysis according to Gomez and Gomez (1984) Duncan test according to Duncan (1955) was used for paired mean comparisons.

1 st season									
Month	T(C°)	R.H. (%)	W.S. (km day ⁻¹)	P. E. (cm day ⁻¹)					
August	29.6	65.7	87.1	0.642					
Sept.	28.2	65.7	68.7	0.498					
Oct.	25.1	66.1	57.9	0.324					
Nov.	21.2	70.6	24.2	0.160					
Dec.	16.7	67.8	33.1	0.108					
Jan.	15.6	72.6	28.6	0.114					
2 nd season									
August	31.6	68.15	76.9	0.683					
Sept.	30.2	57.20	68.4	0.590					
Oct.	25.2	66.2	58.0	0.325					
Nov.	21.5	70.8	24.3	0.161					
Dec.	17.1	67.9	33.3	0.109					
Jan.	15.8	72.5	28.9	0.115					

Table 2. Climatological data of Sakha Agricultural
Research Station during the two sugar beet
growing seasons (2018 and 2019)

T. (C $^{\circ}$), average of maximum and minimum temperature; R.H.: relative humidity; W.S.: wind speed (at 2 m height); P.E.: Pan Evaporation. Source: Meteorological station at Sakha Agric. Res. Station.

RESULTS AND DISCUSSION

Soil chemical properties

The effects of mole spacing, soil amendments and boric acid foliar application and their interactions on soil chemical properties are given inTable 3 and Fig. 1.The obtained data clearly revealed that EC, dSm⁻¹ and exchangeable sodium percentage (ESP) significantly decreased by mole drain spacing treatment and recorded the lowest values (6.16 dSm⁻¹) with S₁. ECe and ESP were affected by different treatments according to the following descending order: $S_1 > S_2 > S_3$. With regard to effect of soil amendments, EC, dSm⁻¹and ESP were significantly decreased and recorded the lowest values with application of compost +gypsum, and it could be put in this order: (compost +gypsum) > gypsum > compost. These results may be due to the role of gypsum in providing Ca⁺² to replace the exchangeable Na⁺ on the exchange positions as observed by (Khuder et al., 2017 and Amer and Hashem, 2018)

On the other hand, EC, dSm-1 and ESP were insignificantly affected by boric acid foliar application. The interaction between S*A*F recorded the lowest values of EC, dSm⁻¹ and ESP, while they weren't affected by the interaction between A*F and S*F. The highest mean relative reduction of EC, dSm⁻¹ and ESP for both seasons (42.7 and 27.6%, respectively) were achieved with S*A (Fig.1). Table 3 revealed that the ECe and ESP in root zone (0-60 cm depth) recorded the lowest values and highest relative reduction (38.5% and 25.1%) with gypsum and mole spacing (S_1) . Also the data showed that application of compost had a positive effect on decreasing ECe and ESP relative reduction (32.4 and 21.9%) by application of gypsum under mole spacing (3 m) as compared with before treatment (Fig.1). The reduction in ECe and ESP due to application of compost may be related to release of Ca²⁺ from soil CaCO₃ or leaching of Na+ from soil (Sarwar et al., 2008). It may due to gum compounds, polysaccharides and organic acids produced from compost decomposition improving soil structure and help in leaching of soluble salts, where the ECe and ESP were recorded the lowest values due to application of (G+C) with mole spacing (3 m). These results were supported with those obtained by Amer and Hashem (2018). Also, data showed that the ECe and ESP recorded the lowest values for over mean of all both the two seasons (4.3dSm⁻¹ and 12.98%) with reduction of 42.7 % and 27.6 %, by application of (G+C). However, ECe was not affected by foliar application of boric acid. These results may

be due to that gypsum plays a significant role in the providing with Ca^{2+} to replace the exchangeable Na⁺ on the exchange positions and leaching it out into the ground water (Sharma and Minhas, 2005). And also to the decomposition byproducts and increasing exchangeable calcium which enhance aggregation process and consequently increase apparent soil volume and decrease soil bulk density which increased the efficiency of leaching processes (Abd El-Hamid *et al*, 2011)

Table 3. Mean values of EC, dSm⁻¹ and exchangeablesodium percentage (ESP) as affected bytreatments after harvesting of sugar beet crop.

	1 st se	eason	2 nd s	eason	Mean			
Treatments	EC, dSm ⁻¹	ESP	EC, dSm ⁻¹	ESP	EC, dSm ⁻¹	ESP		
Mole spacing (S)								
S_1	5.16c	14.13c	4.16c	12.79c	4.66c	13.46c		
S_2	5.51b	14.64b	4.48b	13.24b	5.00b	13.94b		
S_3	6.16a	15.46a	5.10a	14.06a	5.63a	14.76a		
Ftest	**	**	**	**	**	**		
		Amendr	nents (A	.)				
G	5.48b	14.66b	4.56b	13.34b	5.02b	14.00b		
С	6.13a	15.35a	4.87a	13.76a	5.50a	14.55a		
G+C	5.23c	14.22c	4.32c	13.00c	4.77c	13.61c		
Ftest	**	**	**	**	**	**		
	I	Boric acio	l foliar (F)				
B_1	5.6	14.73	4.57	13.36	5.1	14.04		
B_2	5.61	14.74	4.58	13.37	5.1	14.05		
B ₃	5.61	14.74	4.58	13.37	5.1	14.05		
Ftest	ns	ns	ns	ns	ns	ns		
Interaction								
S*A	**	**	**	**	**	**		
A*F	ns	ns	ns	ns	ns	ns		
S*F	ns	ns	ns	ns	ns	ns		
S*A*F	**	**	**	**	**	**		

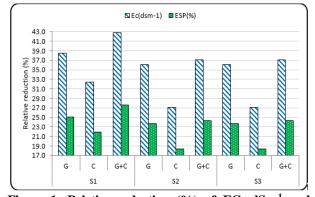


Figure 1. Relative reduction (%) of EC, dSm⁻¹ and exchangeable sodium percentage (ESP) as affected by treatments after harvesting of sugar beet crop (over mean both of two seasons)

Soil physical properties

Table 4 showed that the effect of mole spacing, soil amendments and boron foliar application and their interactions on soil physical properties. The obtained data clearly revealed that bulk density (Mgm³) was significantly decreased by decreasing the distance of mole spacing treatment (S₁) and both of soil porosity and basic infiltration rate, IR (cmh⁻¹) were increased under the same treatment. bulk density, soil porosity. infiltration rate IR (cmh⁻¹) were affected by mole treatment according the following descending order: S₁ > S₂ > S₃.bulk density, soil porosity and basic infiltration rate, IR were significantly affected and recorded most values with application of (G+C), and it could be put in the order (G+C) > C > G. The previous soil physical properties were insignificantly affected by boron foliar

application or A*F and S*F. The more significant effects were obtained due to the interaction between S*A*F

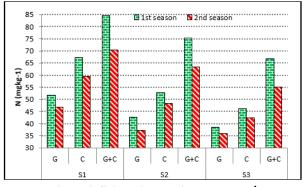
The attached improvement in the soil physical properties might be due to that gypsum alone or combined with other used amendments improved the hydro-physical properties (Morsy et al. 1982) such as soil bulk density which decreased with gypsum application (Massoud, 2006) through involved Ca2+ which improved soil aggregation and permeability (Ahmed, 2009). Also, humical substances stabilize soil aggregates for a long term in which they are mainly involved in the micro-aggregate formation (Chaney and Swift, 1986), or the application of compost improved soil physical properties such as total porosity (Amer et al,2019). Finally, the application of soil gypsum and compost on improving soil properties by enhancing soil quality parameters such as bulk density, soil porosity, aggregation, structure and water holding capacity,(Amer and Hashem, 2018, Bayoumy et al., 2019 and Aiad (2019).

Table 4. Soil bulk density, soil porosity and soil basic infiltration rate (IR) as affected by treatments after harvesting of sugar beet crop.

		vesung o	i sugai i							
	1 st S6	eason		2 nd season						
Treatments	Bulk density (Mgm ⁻¹)	Soil Porosity, (%)	BIR (cnhr ⁻¹)	Bulk density (Mgm ⁻¹)	Soil Porosity, (%)	BIR (cnhr ⁻¹)				
		Mole	spacing (S	5)						
S_1	1.29c	51.32a	1.19a	1.25c	52.29a	1.25a				
S_2	1.35b	49.18b	1.10b	1.31b	50.69b	1.19b				
S ₃	1.38a	48.05c	0.85c	1.32a	50.06c	1.06c				
Ftest	*	*	*	*	*	*				
-	Amendments (A)									
G	1.37a	48.30c	0.88c	1.33a	49.94c	1.05c				
С	1.34b	49.43b	1.07b	1.29b	51.20b	1.19b				
G+C	1.30c	50.82a	1.19a	1.26c	51.91a	1.26a				
Ftest	**	**	*	*	*	*				
	Boric acid foliar (F)									
B_1	1.34	49.52	1.05	1.29	51.02	1.17				
B_2	1.34	49.52	1.05	1.29	51.02	1.17				
B ₃	1.34	49.52	1.05	1.29	51.02	1.17				
Ftest	ns	ns	ns	ns	ns	ns				
Interaction										
S*A	*	*	*	*	*	*				
A*F	ns	ns	ns	ns	ns	ns				
S*F	ns	ns	ns	ns	ns	ns				
S*A*F	*	*	*	*	*	*				

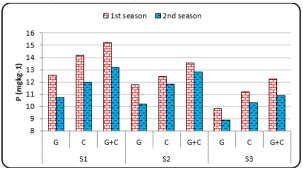
Availability of some soil nutrients

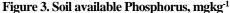
Data in Figures (2-4) pointed out that soil available content of nitrogen, phosphorus and potassium were increased with decreasing the distance of mole spacing down up 3m (S_1). Application of soil amendments had a positive effect on increasing the availability of N, P and K in soil where it recorded the highest values with application of G+C for both of two growing seasons

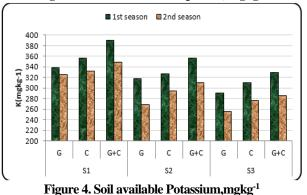




Finally, application of G+C with mole spacing at 3 m has the highest effect on increasing the availability of nitrogen, phosphor and potassium. These results may be due to the decomposition byproducts and increasing availability of Nitrogen, Phosphorus, Potassium and some other nutrients. (Amer *et al*, 2019)







Yield of sugar beet

Data in Table (5) showed that root and top yields of sugar beet were significantly increased due to mole spacing treatment and recorded the highest values with the lowest distance 3 m (S₁), where the previous characters were positively responded as $S_1 > S_2 > S_3$ during both of two seasons. Application of soil amendments had significant effect on increasing root and top yield of sugar beet and recorded the highest values (20.43, 21.18) and (11.18,12.36) tonfed⁻¹ with application of (G+C). The results may be due to that gypsum alleviated the hazardous effects of salinity stress on yield (Wallace and Carter, 2007), Amer and Hashem, 2018 and HeshamAboelsoud *et al.*, 2020) and supported by that root of sugar beet yield was increased by 7% due to improvement of the soil fertility with application of compost.

Also the same data revealed that root and top yields of sugar beet were significantly increased by foliar application of boric acid and recorded the highest values with B_2 treatment as compared with other treatments. Thesis results superseded by Armin and Asgharipour (2011)

Root and top yields were significantly increased due to interaction of the treatments: S*A, A*F, S*F and S*A*F during both of the two growing seasons

Sugar percentage and sugar yield (tonFed.⁻¹) were significantly affected by mole treatment and recorded the highest values (18.89, 19.38) % and (3.47, 3.81) ton /fed.⁻¹ with (S₁), during both of the two growing seasons. With regarding to effect of application of soil amendments on sugar percentage and sugar yield application of (G+C) is the best treatment on increasing the previous studied characters .

Results in Table (5) showed that application of boric acid (B₂) is highly significantly affected increasing sugar percentage and sugar yield. Also, Sugar percentage and sugar yield were significantly increased due to the interaction effect between: S*A, A*F, S*F and S*A*F during both of the two growing seasons Finally Root, top yields, sugar percentage and sugar yield were significantly increased due to the interaction effect between all studied treatments and recorded the highest values with S*A*F during both of the two growing seasons

Table 5. Yield and their component of sugar beet crop as affected by studied treatments after harvesting of sugar beet plants.

Tuest	Root yield (tonFed. ⁻¹)		Top yield (tonFed. ⁻¹)		Sugar percer	Sugar percentage (%)		Sugar yield (tonFed. ⁻¹)	
Treat.	1 st season	2 nd season	1 st season	2 nd season	1 st season	2 nd season	1 st season	2 nd season	
			N	Iole spacing (S)					
S1	18.38a	19.68a	10.28a	11.15a	18.89a	19.38a	3.47a	3.81a	
S_2	16.97b	17.36b	9.31b	10.38b	17.92b	18.33b	3.04b	3.18b	
S ₃	15.36c	16.25c	8.12c	9.45c	17.12c	17.56c	2.63c	2.85c	
Ftest	**	**	**	**	**	**	**	**	
			A	mendments (A)					
Gypsum(G)	16.23c	17.96c	8.96c	9.83c	18.15c	18.788c	2.95c	3.37c	
Compost(C)	18.75b	19.58b	9.12b	10.94b	18.95b	19.40b	3.55b	3.79b	
G+C	20.43a	21.18a	11.18a	12.36a	19.63a	20.15a	4.01a	4.28a	
Ftest	**		**		**	**	**	**	
			Bo	ric acid foliar (F)					
B ₁	16.89c	17.75	8.58c	9.11c	17.35c	17.85c	2.93	3.17c	
B_2	17.78b	18.54	9.83b	10.35b	19.38b	20.28b	3.45	3.76b	
B ₃	19.34a	20.62	10.75a	11.18a	20.85a	21.10a	4.03	4.35a	
Ftest	**	**	**	**	**	**	**	**	
				Interaction					
S*A	**	**	**	**	**	**	**	**	
A*F	*	*	*	*	*	*	*	*	
S*F	*	*	*	*	*	*	*	*	
S*A*F	**	**	**	**	**	**	**	**	

CONCLUSION

This study was done to evaluate the effect of mole spacing, gypsum, compost as amendments and foliar application of boric acid on some soil properties and productivity of sugar beet grown in salt affected soil. It could be concluded that the combination of mole spacing (3m), GR with compost and foliar boric acid application with B_3 was more effective treatment on plant growth and soil properties and alleviated the harmful effects of salinity stress on crop yield and quality of sugar beet.

REFERENCES

- Abbas, M.S.; Amira, S.H. Soliman; Zeinab R. Moustafa and K.M. Abd El- Reheem (2018). Effect of some soil amendments on yield and quality traits of sugar beet under water stress in sandy soil. Egypt. J. Agron., 40 (1): 75-88.
- Abd- El-Hamid, Azza, R.; S.F. Mansour; T.A. EL-Maghraby, and, M.A.A. Barky (2011). Competency of some soil amendments used for improvement of extreme salinity of Sahl El-Tina, soil J. Soil Sci. and Agric. Eng. Mansoura Univ., 2 (6): 649-667.
- Abo elsoud H., B. Engel and K. Gad (2020).Effect of planting methods and gypsum application on yield and water productivity of wheat under salinity conditions in North Nile Delta. MDPI, Agronomy, Volume 10; doi: 10.3390/agronomy10060853
- Aiad M. A. (2019) Productivity of heavy clay soils as affected by some soil amendments combined with irrigation regime. Env. Biodiv. Soil Security, 3, 147 - 162
- Alaoui, A., Rogger, M., Peth, S. and G. Blöschl, (2018) Does soil compaction increase floods? A review, J. of Hydrology, 557, 631-642.
- Amer M, M. Aiad; S. Rashed and H. El-Ramady (2019) Sustainable Irrigation and Fertilization Management of Successive Cultivated Sugar Beet and Cotton under Salt-affected Soil Conditions Env. Biodiv. Soil Security, 3, 227 - 239

Amer M.M. and I.M. Hashem (2018).Impact of some soil amendments on properties and productivity of salt affected soils at Kafr El-Sheikh Governorate. Egypt. J. Soil Sci., 58(2):177-191.

- Armin, M. and M.R. Asgharipour (2012). Effect of time and concentration of boron foliar application on yield and quality of sugar beet. Am. Eur. J. Agric. Environ Sci., 12 (4): 444-448.
- Bayoumy, M. A.; T. H. H. Khalifa and H. M. Abo elsoud (2019).Impact of some organic and inorganic amendments on some soil properties and wheat production under saline sodic soil. J. soil sci. and Agric. Eng., Mansoura Univ., 10(5): 307-313.
- Bennie T.P. and F.J.P. Botha (1986).Effect of deep tillage and controlled traffic on root growth, water use efficiency and yield of irrigated maize and wheat. Soil and Tillage Res.;7:85-95.
- Black, C.A. (1965). Methods of Soil Analysis. Amer. Soc. Agro. Inc., Madison, Wisconsin, U.S.A.
- Chaney, K. and R. S. Swift (1986) Studies on aggregates stability. I. Re-formation of soil aggregates. J. of Soil Sci. 37: 329–335
- Churchman, G. J. (2018) Game changer in soil science: Functional role of clay minerals in soil. J. Plant Nutr. Soil Sci.181, 99-103
- Day S.I., J.B. Norton, C.F. Strom, T.J. Kelleners and E.F. Aboukila (2019). Gypsum, langbeinite, sulfur, and compost for reclamation of drastically disturbed calcareous saline–sodic soils. International Journal of Environmental Science and Technology (2019) 16:295–304 https://doi.org/10.1007/s13762-018-1671-5
- Duncan, B. D. (1955) Multiple range and multiple F-test. Bionetrics 11: 1-42
- Egamberdieva, D., S. Wirth; S. D. Bellingrath-Kimura, J. Mishra, and N.K.Arora (2019). Salt-Tolerant Plant Growth Promoting Rhizobacteria for Enhancing Crop Productivity of Saline Soils. Front. Microbiol., 18. https://doi.org/10.3389/fmicb.02791

- Elbasiouny, H.; F. Elbehiry and M. Abo waly (2017) Soil Quality Indices- Special Focus on Salt-Affected Soil: Review and Case Study in Northern Egypt. Env. Biodiv. Soil Security Vol.1, pp.85-100.
- FAO and IIASA (2000). Diagnosis and Improvement of Saline and Alkali soils, USDA Handbook No 60, U.S. Salinity Lab. Staff (1954), Washington.
- Gee,G.W. and J.W. Bauder (1986).Particle-sizeAnalysis.P.383-411. In A.L. Page (ed.).Methods of soil analysis, Part1,physical and mineralogical methods.
- Getinet, A. (2016). A review on impact of compost on soil properties, water use and crop productivity, Agric.Sci.Res.J.4(3):93-104
- Gomez, K.A. and A.A. Gomez (1984) Statistical Procedures for Agric. Res., 2nd edition.
- Hokansson I, and RC. Reeder (1994).Subsoil compaction by vehicles with high axle load-extent persistence and crop response. Soil tillage and Research. 1994; 29:277-304.
- Khuder, A.; A. Arslan and O. Abdul razzak (2017) zeolite effect on two saline alkaline soil and the productivity of some forage crops under Deir El-zzor Governorate conditions. Journal of Agricultural Research Syria. 4 (2): 74-89.
- Klute, A. (1986). Methods of Soil Analysis, Part 1, Physical and Mineralogical properties, Amer., Society, Agronomy, Monograph 9, 2nd ed. Madison, Wisc., USA.
- Ladislav M.,L. Hlisnikovský, L. Pospíšilová and E. Kunzová (2018) The effect of application of organic manures and mineral fertilizers on the state of soil organic matter and nutrients in the long-term field experiment. J. of Soils and Sediments 18:2813–2822
- Madeleine I, Peter S, Tim T and V. Tom (2005). Agrodok no. 8: The preparation and use of compost. Agromisa Foundation, Wagenningen.
- Mahdy A. M. (2011). Comparative effects of different soil amendments on amelioration of saline-sodic soils. Soil & Water Res., 6(4), 205-216.
- Makoi, J. H.J.R. and H. Verplancke (2010). Effect of gypsum placement on the physical and chemical properties of a saline sandy loam soil. AJCS4(7): 556-563.
- Massoud, A.M. (2006). Effect of soil amendments and inoculation with rhizobium on the productivity of pea grown in heavy clay soil. Egypt J. of Appl. Sci., 21(7): 371-391.
- Mohamed, N.N. (2016) Management of salt-affected soils in the Nile Delta.In:Negm, A. (Ed.), The Nile Delta. Handb. Environ. Chem, vol. 55.Springer, Cham
- Morsy, M.A., Abdallah, A.R. and, M.A. Kisshk (1982). Effect of soil amendments on the improvement of the newly reclaimed sandy calcareous soils of Minia Governorate. 1st National Conference on the Problems of Land Degradation in Egypt, 2-3 Feb., Minia Univ. Egypt.
- Munns, R. (2002). Comparative physiology of salt and water stress. Plant Cell Environ.,25:239-250.

- Munns, R. and, M. Tester (2008) Mechanisms of salinity tolerance. Annu Rev Plant Biol 59:651–81. doi:10.1146/annurev.arplant.59.032607.092911
- Page, A. L.; R. H. Miller and D. R. Keeny (1982) Methods of Soil Analysis. 2nd Edition part 2 :Chemical and Microbiological Properties. American Society of Agronomy, Madisons, Wisconsin, USA
- Richards, L. A. (1954) "Diagnosis and Improving of Saline and Alkaline Soils". U. S., Salinity Laboratory Staff. Agric. Handbook, No.60.
- Sarkar, B., M. Singh; S. Mandal; G.J. Churchman and N.S. Bolan (2018) Chapter 3 - Clay Minerals-Organic Matter Interactions in Relation to Carbon Stabilization in Soils, (Ed.): Carlos Garcia, Paolo Nannipieri, Teresa Hernandez, The Future of Soil Carbon, Academic Press, pp. 71-86
- Sarwar G., H. Schmeisky, N. Hussain, S. Muhammad, M. Ibrahim and E. H. Sansafder (2008).Improvement of soil physical and chemical properties with compost application in Rice- wheat cropping system. Pak. J. Bot., (1): 275-282.
- Sharma, B.R. and P.S. Minhas (2005) Strategies for managing saline/alkali waters for sustainable agricultural production in South Asia. Agric Water Manage 78:136–151
- Tejada M., Garcia C., Gonzalez J. L. and M. T. Hernandez (2006) Use of organic amendment as a strategy for saline soil remediation: influence on the physical, chemical and biological properties of soil. Soil Biology and Biochemistry, 38(6), 1413-1421.
- Tester, M. and R. Davenport (2003). Na⁺ tolerance and Na⁺ transport in higher plants. Ann Bot 91(5):503–27.
- Versa E.C., Chang S.K., Abolaji J.Q., Farquhar D.A. and F.J. Olsen (1997).Effect of deep tillage on soil physics characteristics and corn (Zea mays L.) root growth and production. Soil and Tillage Res.;43: 219-228.
- Wailare, A. T. and A. Kesarwani (2017) Effect of integrated nutrient management on growth and yield parameters of maize (Zea mays L.) as well as soil physicochemical properties Biomedical Journal of Scientific & Technical Research, vol. 1, issue 2, 294-299
- Wallace, P. and C. Carter (2007) Effects of compost onyields of winter wheat and barley, sugar beet, onionand swede in the fourth and fifth years of a rotation. Home Growth Cereals Authority Project Report. 422, 31pp.
- Yang R, Su Y.Z, T. Wang and Q. Yang (2016) Effect of chemical and organic fertilization on soil carbon and nitrogen accumulation in a newly cultivated farmland. J Integr. Agric. 15(3):658–666
- Ahmed, H.A., (2009). Effect of different nitrogen and sulphur fertilizer levels on growth, yield and quality of onion (*Allium cepa*, L). Jordan Journal of Agriculture Sciences, 5(2): 155-165.

تأثير أبعاد أنفاق المول وبعض محسنات التربة، والبورون على تحسين بعض خواص التربة وانتاجية بنجر السكر في الاراضي المتأثرة بالأملاح

سحر حسن راشد*

قسم بحوث تحسين وصيانة الأراضي، معهد بحوث الأراضي والمياه والبيئة، مركز البحوث الزراعية

تح الملوحة وسوء الصرف من أهم العوامل التي تحد من ابتاجية المحاصيل، ويتسبب انخفاض انتاجية الأراضي مع الزيدة المضطردة في أعداد السكان في وجود فجوة غذائية، لذا فإن زيادة إنتاجية الأراضى المتثرّة بالأملاح أمر مهم لسد الفجوة الغذائية، أجريت تجربتان حقيرتان في منطقة الرياض بمحافظة كفر الشيخ في مصر خلال موسمين زر اعين منتاليين. كان الهدف من هذه الدراسة هو دراسة أثر أبعاد المول وبعض محسنات الترية مع رش عصر البورون على الخصلتص الفزيئية و الكميائية الترية وخصوبتها وكذلك إنتاجية بنجر السكر. تم تصميم التجربة في قطع منشقة مرتين ، حيث كانت القطع الرئيسية معاملات العول: على ابعاد 3 ، 6 ، 9 متر. وكان القطع الشقية الاولى :إضافة الاحتياجات الجبسية، والسمدالعضوى (5 طن / فذان)،[الاحتياجات الجبسية + السمدالعضوى (5 طن / فذان]. وكانت القطعة الثقية الثانية : الرش الورقي بحصن البوريك بي معاملات العرب به طن / فذان)،[الاحتياجات الجبسية + السمدالعضوى (5 طن / فذان]. وكانت القطعة الشقية الثانية : الرش الورقي بحصن البوريك: ب: بدون رش بالبورون، ب2000 جزء في المليون، ب طن / فذان)،[الاحتياجات الجبسية + السمدالعضوى (5 طن / فذان]. وكانت القطعة الشقية الثلية : الرش الورقي بحصن البوريك: ب: بدون رش بالبورون، ب2001 لارش طن / فذان)،[الاحتياجات الجبسية - السمدالعضوى (5 طن / فذان]. وكانت القطعة الشقية الثلية : الرش الورقي بحصن البورين بورون أوضحت النتائج أن قيم التوصيل الكويدي للترية واصوع) ، وانسمة الطيف، ومعل الرشح بالاصلسي للترية من المليون بورون أوضحت النتائج من الكليه ، وصحال الترية وسطت أعلى القيم بسبب التقاط بين المعاملات المدروسة. أو محتال المساسية الكلية ، ومعدل الرشح مع المساسي للترية من الماصر قد تأثرت بمحسنات الترية وسجلت أعلى القيم بسبب التعاملات المدروسة . أوضحت النتائج أن الجس والتسميد بالبورون مع المساسي الترية من الماض من الخاصرة لإجهاد الملوحة على محصول بنجر السكر. تمت زيادة المحاسلة الملور (3 م) خفا من التأثير المعاملات مع المساسي الترية المول (3 م) خفا من التأثير الموحة على محصول بنجر السكر. تمت زيادة المحسنات نهجًا مناسبًا التحبين خواص الترية وزيادة التاجية التيجية التيات منتيجةالتقاعل بين المعاملات(3 الحراص الحقة ويمكن إعبار إدارة الترية من خلال أنفاق الصرف وإضافة المحسنات نهجًا منسي منتيجية المعامل إلي المطق الماقق الجفة وشبي بيم