# Catalytic Degradation of Phenol Using Different Chelating Agent at Near Neutral pH in Modified-Fenton Process

# F.Z. Yehia, M.H. Helal<sup>\*</sup>, O. Ali<sup>\*</sup>, A.M. Elfadly, A.H. Mady and Asmaa A. Roshdy

Petrochemicals Department, Egyptian Petroleum Research Institute and <sup>\*</sup>Chemistry Department, Faculty of Science, Helwan University, Cairo, Eygpt.

> **F** ENTON'S reagent is a mixture of ferrous iron catalyst and hydrogen peroxide, used for oxidation of organic compounds in acidic medium. As the pH increases, the iron ions precipitate and diminish the oxidative efficiency of Fenton reaction. We selected different chelating agents [glutamic acid (Glu), citric acid (CIT) and sodium citrate (SC)] that form Fe-chelates soluble in neutral pH (Modified-Fenton) for studying its effect on phenol degradation. The results revealed that the rate of degradation by Glu, CIT and SC iron chelates were 73, 60 and 77%, respectively, in short term experiments (3hr). In the long term experiments (24hr), the degradation was increased to 82, 72 and 86%, respectively.

> Keywords: Phenol, Modified Fenton (MF), Hydrogen peroxide, Degradation, Glutamic acid (Glu), Advanced oxidation processes (AOPs), Citric acid (CIT) and Sodium citrate (SC).

Treatment of wastewater containing phenolic compounds has been of great concern all over the world due to their toxicity<sup>(1)</sup>. The high usage/production of phenol in industry and its stability in the environment make it an important target for water treatment. Due to the stability of phenol, its removal with traditional methods is difficult. Various alternative treatment technologies have been developed over the last two decades in order to cost-effectively meet environmental regulatory requirements, some of which are advanced oxidation processes (AOPs).

Advanced oxidation processes (AOPs) have already been used for the treatment of wastewater containing hazardous and recalcitrant organic compounds such as pesticides, surfactants, pharmaceuticals and endocrine disrupting chemicals. They have also been successfully used as pretreatment methods to reduce the concentrations of toxic organic compounds that inhibit biological wastewater treatment processes<sup>(2)</sup>. A great number of methods are classified under the broad definition of AOPs based on the oxidizing agents applied. Most of them use a combination of strong oxidizing agents (*e.g.*  $H_2O_2$ ,  $O_3$ ) with catalysts (*e.g.* transition metal ions) and irradiation

(e.g. ultraviolet, visible). Among these methods, the Fenton process has been one of the most popular technologies for wastewater treatment<sup>(3-8)</sup>. However, the Fenton process produces a large amount of ferric hydroxide sludge at higher pH, which requires additional separation and disposal<sup>(9)</sup>. The disadvantages limit the further application of the Fenton process in treating wastewater. Therefore, a number of ligands as (amino acids and carboxylic acid) can be used to form ferric chelates that are soluble at near neutral pH, were used for mediating the transformation and mineralization of organic contaminants in polluted water under neutral conditions<sup>(10)</sup>. However, active chelators must be active and stable in such strong oxidizing media<sup>(11)</sup>. This adaption of conventional oxidation is known as the modified-Fenton<sup>(12)</sup>. Paciolla *et al*<sup>(13)</sup> confirmed that iron-sorbed humic acid produces OH through the reaction with  $H_2O_2$ . Complexes of Fe<sup>2+</sup> fulvic acid increase the Fenton's reaction rate at pH 5, consuming more  $H_2O_2$ without fulvic acid<sup>(14)</sup>. Among the chelating agents studied, than ethylenediaminetetraacetic acid (EDTA) and nitrilotriacetic acid (NTA) were effectively activating hydrogen peroxide at near neutral pH. However, the hazardous effects of these two chelating agents were highlighted and their applicability for environmental applications has been gradually reduced. Therefore, there is a need for development of environmentally safe and highly effective chelating agents.

Organic acids can be applied as chelating agents because these acids contain a high density of functional groups, which can conjugate metal ions to form ion complexes. The acids can enhance the effectiveness of Fenton's reaction by providing an iron source and by creating proximity between the catalytic iron and organic contaminants for the reaction<sup>(15)</sup>. The focus of this study is to investigate using of different chelating agents (CIT, SC and Glu) to improve the Fenton reagent for making the degradation reaction of phenol at neutral pH.

#### **Materials and Methods**

#### Reagents

Phenol was provided from Aldrich (99.9%), citric acid (CIT), sodium citrate (SC), Hydrogen peroxide (30% W/V) from ADWIC (99%), Glutamic Acid (Glu) from Fluka (99%).

#### Methods

#### Modified-Fenton experiments

Glu, CIT and SC solutions were prepared by dissolving the appropriate amount of the acid in deionized water that was adjusted to pH 11 by adding 0.1M NaOH. Hydrogen peroxide  $(H_2O_2)$  Concentration (30%) was justified iodometrically by titration with 0.1M Na<sub>2</sub>S<sub>2</sub>O<sub>3</sub>, (Na<sub>2</sub>S<sub>2</sub>O<sub>3</sub>.5H<sub>2</sub>O).

#### Analysis

Monitoring of phenol degradation was performed with a high performance liquid chromatography instrument (HPLC) equipped with a pump Waters 515, a

Egypt. J. Chem. 56, No. 3 (2013)

sample injector and an UV/Visible Waters 2489. System was controlled by Milleniumv®32 Chromatography Manager (version 3.20).

XBridge C18 (0.5  $\mu$ m, 6.4m×250 mm) Column was used. The mobile phase was constituted by acetonitrile/water in the volumetric proportion of 30:70 with a flow rate equal to 1ml/min. Detection wavelength for each product was fixed after examination of 3D plot (time, intensity, wavelength). HPLC chromatograms are visualized and integrated on Millenium software (version 3.2).

#### Oxidant quantification

In selected experiments, Hydrogen peroxide  $(H_2O_2)$  concentration (30% w/v) was justified iodometrically by titration with 0.1M Na<sub>2</sub>S<sub>2</sub>O<sub>3</sub> (Na<sub>2</sub>S<sub>2</sub>O<sub>3</sub>.5H<sub>2</sub>O).

#### *pH* control and measurement

Solution pH was recorded using a pH meter (MP120, Mettler-Toledo Gmbh; Schwerzenbach, Switzerland).

#### **Results and Discussion**

#### Fenton reaction

*Effect of*  $Fe^{2+}$ *concentration* 

To inspect the effect of  $\text{Fe}^{2+}$  concentration on phenol (1.06 mM) degradation we conducted the experiments in presence of 1, 2.5 and 5mM of  $\text{Fe}^{2+}$  with 30 mM H<sub>2</sub>O<sub>2</sub>, at room temperature and pH 2.9. The results showed that increasing the  $\text{Fe}^{2+}$  concentration has a negative effect on the rate of phenol degradation, *i.e.* the rate decreases as the  $\text{Fe}^{2+}$  concentration increases (Fig. 1). The results of phenol degradation via Fenton reaction, furthermore, appear to show dependence on reaction conditions.

The reaction between Fe<sup>2+</sup> and H<sub>2</sub>O<sub>2</sub> produces a sufficiently 'OH within a short period (k=63M<sup>-1</sup> s<sup>-1</sup>). The lifetime of the hydroxyl radical is determined by its reactions with phenol (k =  $1.8 \times 10^{10}$ M<sup>-1</sup> s<sup>-1</sup>) and other present 'OH scavengers: Fe<sup>2+</sup> (k =  $4.3 \times 10^{8}$ M<sup>-1</sup> s<sup>-1</sup>) and H<sub>2</sub>O<sub>2</sub> (k =  $2.7 \times 10^{7}$ M<sup>-1</sup> s<sup>-1</sup>)<sup>(16)</sup>. The fraction of OH that reacts with phenol ( $f_{\cdot OH,ph}$ ) can be expressed by Eq. (1), similar to that proposed by Lee and Sedlak <sup>(17)</sup>.

$$f'_{OH,ph} = \frac{k'_{OH,ph}[ph]}{k'_{OH,ph}[ph] + k'_{OH,H2O2}[H_2O_2] + k'_{OH,Fe}[Fe^{2^+}]}$$
(1)

Considering that [ph] is constant, then the major variables are  $[H_2O_2]$  and  $[Fe^{2+}]$  which may control the change in  $f_{\cdot OH,ph}$ . However, despite  $[H_2O_2]$  will change with change in Fe<sup>2+</sup> concentration, yet its lower rate constant of reaction with 'OH than that of Fe<sup>2+</sup> makes the change in  $[Fe^{2+}]$  more effective in  $f_{\cdot OH,ph}$  specially in case of higher Fe content. Therefore, since the available Fe<sup>2+</sup> ions to

act as 'OH scavenger will increase with the increase in  $[Fe^{2+}]_0$  we can expect, according to Eq. (1), the decrease in  $f_{\text{-OH,ph}}$  with the increase in  $[\text{Fe}^{2+}]_{0}$ , and consequently a decrease in phenol degradation rate which explains the trend shown in Fig. 1. Yoon *et al.* <sup>(18)</sup> reported that when the Fenton reaction were initiated by a high concentration of  $Fe^{2+}$  (usually more than 1mM) a sufficiently 'OH was produced with a short time. They indicated that under these conditions, the scavenging of 'OH by  $Fe^{2+}$  becomes important at high  $[Fe^{2+}]_o/[H_2O_2]$  ratio. Furthermore, at higher Fe<sup>2+</sup> concentration, the formed Fe<sup>3+</sup> could be expected to increase so that, due to very low reaction rate constant with  $H_2O_2$  (reaction 3), the recycling of Fenton reaction is greatly slowed down resulting in a slower rate of phenol decomposition upon increasing Fe<sup>2+</sup> concentration. Generally, the latter effect appears of lower significance than the scavenging effect, unless precipitation is clearly detected.

$$H_2O_2 + Fe^{2+} \rightarrow Fe^{3+} + OH^- + OH \ (k=63 M^{-1}S^{-1})$$
 (2)

$$Fe^{3+} + H_2O_2 \rightarrow Fe^{2+} + H^+ + HO_2 \cdot (k=10^{-3} - 10^{-2} M^{-1} S^{-1})$$
(3)  
$$H_2O_2 \rightarrow HOO_2 + H_2O_2 - HOO_2 + H_2O_2 \cdot (k=10^{-3} - 10^{-2} M^{-1} S^{-1})$$
(4)

$$OH + Fe^{2+} \rightarrow Fe^{3+} + OH^{-}$$

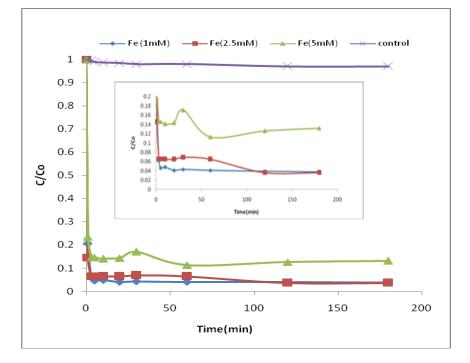


Fig. 1. Effect of iron conc. in acidic medium 2.9, 30 mM H<sub>2</sub>O<sub>2</sub>.

Egypt. J. Chem. 56, No. 3 (2013)

## Effect of pH

The result of phenol degradation, 1.06 mM, by Fenton reagent at different pH values in presence of 30mM of  $H_2O_2$  and 1mM Fe<sup>2+</sup> is shown in Fig. 2. It can be seen that both the degradation rate and efficiency have decreased with the increase in the working pH. Rapid degradation occurs initially because of an abundance of 'OH generated from  $H_2O_2$  decomposition via reaction (2)<sup>(16)</sup>. The formed 'OH radicals from reaction (2) could rapidly degrade phenol through a reaction of rate constant  $1.8 \times 10^{10}$  M<sup>-1</sup> s<sup>-1</sup> (16). Furthermore, the rate of the reaction between  $Fe^{2+}$  and  $H_2O_2$  increases with increasing  $pH^{(19)}$  and the formed  $Fe^{3+}$  in reaction (2) continues the cycle of Fenton reaction through further decomposition of  $H_2O_2$  and regenerating  $Fe^{2+}$  (reaction 3)<sup>(16)</sup>. However, the lower rate constant of reaction (3) than reaction (2) makes the former the rate determining step. The decrease of phenol decomposition at pH value greater than 3 can be attributed to the controlling role of the formed  $Fe^{3+}$ . Furthermore, at pH value above 4 the dissolved fraction of iron species decreases as colloidal ferric species that form insoluble precipitates of amorphous Fe<sup>3+</sup>-oxyhydroxides, which produce very low yields of oxidants from reaction with  $H_2O_2^{(20)}$ . In addition, at neutral pH values, the reaction of  $Fe^{2+}$  with  $H_2O_2$  does not always produce 'OH. The oxidant formed at neutral pH value, the ferryl ion (Fe<sup>4+</sup>) is capable of oxidizing short chain aliphatic alcohols and arsenite, but cannot oxidize aromatic compounds and other recalcitrant contaminants<sup>(17)</sup>.

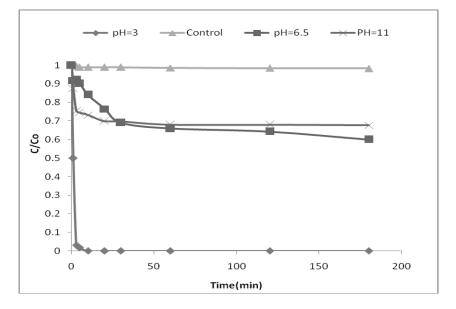


Fig. 2. Effect of pH on phenol degradation, phenol=100ppm, 30mM  $\rm H_2O_2, \ Fe^{2+}$  =1mM.

## Modified Fenton reaction

To circumvent the drawback of working under acidic conditions, a number of ligands as (amino acids and carboxylic acid) can be used to form ferric chelates that are soluble at pH 6, were used for mediating the transformation and mineralization of organic contaminants in polluted water<sup>(10)</sup> under neutral conditions. The ligands (CIT, SC and Glu) were added as such to the reaction solutions with catalytic systems.

## Catalytic degradation on phenol using Fe (II)/ Amino Acid / H<sub>2</sub>O<sub>2</sub> systems

Glutamic acid is used as ligands in the catalytic systems for the degradation of phenol as water pollutants with different concentration (0.5, 1 and 2 mM) as shown in Fig. 3. The result revealed that using 2mM of Glu is capable of more degradation of phenol than 0.5mM and 1mM. 70% degradation was obtained when using 2mM of Glu and this is due to the ability of Glu to form cyclic chelates with iron at neutral pH values or more. In case of iron, the formation of such chelate prevents the precipitation of Fe (III), produced in the course of Fenton's reaction.

The marked increase in the degradation rate in presence of Glu may be explained as follows:  $Fe^{3+}$  ion produced from Fenton reaction (Eq. 2). The  $Fe^{3+}$  ion, when produced in solutions at pH 5-7, precipitates presumably as hydrous oxyhydroxide  $Fe_2O_3.nH_2O^{(20)}$ . However, in presence of glutamic the  $Fe^{3+}$ -amino acid complexes may be formed and then undergo dissociation via ligand to metal charge-transfer excitation<sup>(22, 23)</sup>.

$$L - Fe^{3+} \rightarrow Fe^{2+} + L^{\bullet}$$
 (6)

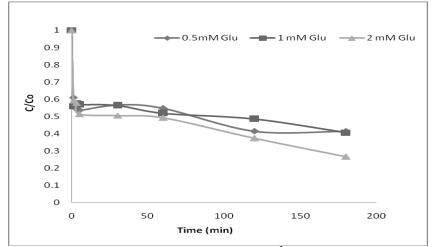
Or the following reaction:

$$L - Fe^{3+} \rightarrow Fe^{2+} + OH$$
 (7)

Thus, this dissociation may generate 'OH directly (Eq.7) or Fe<sup>2+</sup>ion (Eq.6) which in turn reacts with  $H_2O_2$  in the Fenton's reaction (Eq.5). In this concern reactions (Eq. 6, and Eq. 7) are known for a variety of carboxyl and hydroxyl containing ligands <sup>(23)</sup>.

Yehia *et al.* and Elshafei *et al.*<sup>(24, 25)</sup> reported that, the activity observed in case of glutamic acid may be attributed to the amino group (NH<sub>2</sub>) which leads to the ease of formation and stability of its ferryl complexes in comparison with ascorbic acid. Thus, the formation of  $Fe^{3+}$ -amino acid chelates followed by dissociation to  $Fe^{2+}$  and 'OH, may be considered as a rapid pathway for the reduction of  $Fe^{3+}$  to  $Fe^{2+}$ . However, without such ligands,  $Fe^{3+}$  is reduced in very slow step to  $Fe^{2+}$  (Eq. 3) as mentioned before.

Egypt. J. Chem. 56, No. 3 (2013)



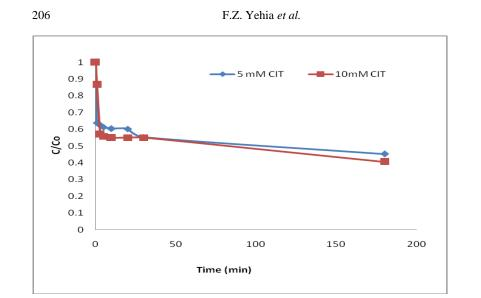
(Conditions: phenol=100PPM, pH= 6-7,  $H_2O_2=30$ mM,  $Fe^{2+}=1$ mM, Glu=0.5,1,2mM).

Fig. 3. Effect of different concentrations of Glu on degradation of phenol.

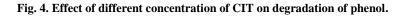
Catalytic degradation on phenol using Fe (II)/Aliphatic Acid /  $H_2O_2$  systems Two ligands were used (CIT and SC) as in the catalytic systems for the degradation of phenol as water pollutants. These ligands can readily form cyclic chelates with iron at neutral pH values<sup>(26)</sup>. (CIT) is biodegradable, when injected to subsurface systems, it could be nutrient for microbes participating in biodegradation of contaminants, as well as an acidifying agent for the chemical oxidation<sup>(27)</sup>. (SC) was selected as a representative natural occurring organic chelating agent for this study mainly because of its environmentally friendly and readily biodegradable characteristics<sup>(26)</sup>. The results of degradation of phenol using two concentration of CIT (5 and 10 mM) are summarized in Fig. 4 and degradation by using SC (25 mM) is summarized in Fig. 5. The result revealed that 10 mM of CIT is capable of more degradation of phenol about 60% than 5mM degradation and SC 25mM of SC is capable of degradation of phenol; about 77% of phenol and that is due to the ability of CIT and SC to chelate metal ions and keep them in solution at neutral value of pH where the metals would otherwise precipitate<sup>(28)</sup>.

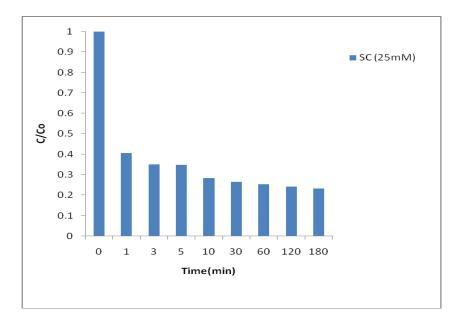
Comparison between modified Fenton process using different chelating agents

Sodium citrate modified Fenton (SC-MF) treatment resulted in the highest phenol removal efficiency compared with CIT and Glu and that is shown in Fig. 6 and the results also are indicated by rate constant of three legends as shown in Fig. 7 and Table 1.



(Conditions: phenol=100PPM, pH= 6-7, H<sub>2</sub>O<sub>2</sub>=30mM, Fe<sup>2+</sup>=1mM, CIT=5,10mM)

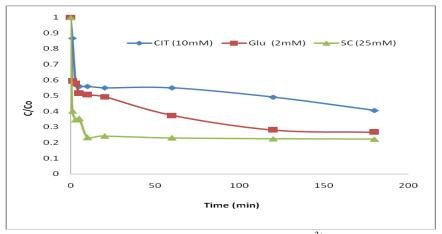




(Conditions: phenol=100PPM, pH= 6-7,  $H_2O_2=30$ mM,  $Fe^{2+}=1$ mM, SC =25mM)

## Fig. 5. Effect of SC on degradation of phenol.

In long term experiment, the SC showed the highest degradation of phenol than Glu and CIT (86, 82, and 72%), respectively, as shown in Fig. 8. This is attributed to the slow  $H_2O_2$  dissociation in case of SC<sup>(29)</sup>. This was presumably due to high reaction rate between this organic acid and 'OH radicals (kSC/ 'OH =  $3.2 \times 10^8 M^{-1} s^{-1}$ ) at pH  $6.6^{(29)}$ . The rate of phenol degradation was increased gradually and continuously in case of SC more than Glu and CIT when the reaction was allowed to proceed to 24 hr which suggested that the application of SC-Fe<sup>3+</sup> chelates is feasible for slow activation of  $H_2O_2$  in removing recalcitrant pollutants such as phenol which needs a prolonged reaction time<sup>(30)</sup>.



(Conditions: phenol=100PPM, pH= 6-7,  $H_2O_2=30mM$ ,  $Fe^{2+}=1mM$ , Glu=2mM, SC=25mM, CIT=10mM).

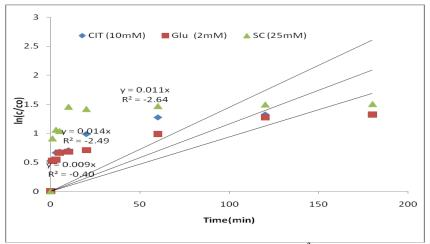
Fig. 6. Effect of different chelating agents on degradation of phenol.

TABLE 1. First order rate constant different chelating agent on degradation of phenol.

| Concentration of<br>Chelating agent  | CIT=10 mM | Glu acid= 2 mM | SC= 25 mM |
|--------------------------------------|-----------|----------------|-----------|
| Rate constant (min <sup>-1</sup> )   | 0.006     | 0.009          | 0.011     |
| Correlation factor (R <sup>2</sup> ) | -2.49     | -0.4           | -2.64     |

(Conditions: phenol=100PPM, pH= 6-7,  $H_2O_2=30mM$ ,  $Fe^{2+}=1mM$ , Glu acid= 2mM, SC=25mM, CIT=10mM).

F.Z. Yehia et al.



(Conditions: phenol=100PPM, pH= 6-7,  $H_2O_2=30mM$ ,  $Fe^{2+}=1mM$ , Glu=2mM, SC=25mM, CIT=10mM).

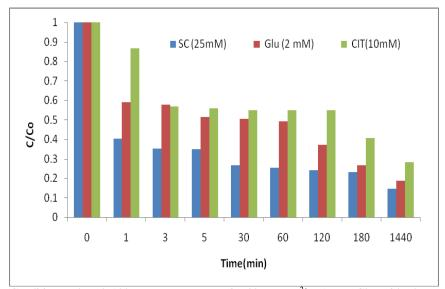


Fig. 7. Plot of Ln C/Co vs. time for phenol degradation by different chelating agents.

(Conditions: phenol=100PPM, pH= 6-7,  $H_2O_2=30mM$ ,  $Fe^{2+}=1mM$ , Glu acid= 2mM, SC=25mM, CIT=10mM).

Fig. 8. Effect of different chelating agents on degradation of phenol in long term experiment.

Egypt. J. Chem. 56, No. 3 (2013)

## Conclusion

In Fenton reaction, different concentrations of ferrous iron catalyst (1, 2.5 and 5 mM) were examined at acidic medium which revealed that 1mM of ferrous iron at 30 mM  $H_2O_2$  gave the highest rate of phenol degradation without any chelating agent. By increasing pH value the rate of degradation was decreased due to the precipitation of Fe ion.

In modified Fenton, the effectiveness of the representative chelating agent Glu, CIT and SC in stabilizing ferrous iron at neutral pH was evaluated. The experiments were performed at 1mM Fe<sup>+2</sup> and 30 mM  $H_2O_2$  in presence of 2 mM Glu, 10 mM CIT and 25mM SC. The results revealed that the rate of degradation of phenol was 73, 60 and 77%, respectively, that is in short term experiments 3hr, but in the long term 24hr more degradation was obtained about (82,72 and 86%), respectively.

#### References

- Masomboon, N., Ratanatamskul, C. and Lu, M.C., Chemical oxidation of 2,6dimethylaniline in the Fenton process. *Environ. Sci. Technol.* 43, 8629–8634 (2009).
- Alnaizy, R. and Akgerman, A., Advanced oxidation of phenolic compounds. Adv. Environ. Res. 4, 233–244 (2000).
- Huling, S.G., Arnold, R.G., Sierka, R.A., Jones, P.K. and Fine, D.D., Contaminant adsorption and oxidation via Fenton reaction. J. Environ. Eng. 126, 595–600 (2000).
- 4. Brillas, E. and Casado, J., Aniline degradation by electron-Fenton and peroxicoagulation processes using a flow reactor for wastewater treatment. *Chemosphere*, **47**, 241–248 (2002).
- Neyens, E. and Baeyens, J., A review of classic Fenton's peroxidation as an advanced oxidation technique. J. Hazard. Mater. 98, 33–50 (2003).
- Huling, S.G., Jones, K.P. and Lee, T., Iron optimization for Fenton-driven oxidation of MTBE-spent granular activated carbon. *Environ. Sci. Technol.* 41, 4090–4096 (2007).
- 7. Anotai, J., Sakulkittimasak, P., Boonrattanakij, N. and Lu, M.C., Kinetics of nitrobenzene oxidation and iron crystallization in fluidized-bed Fenton process. *J. Hazard. Mater.* **165**, 874–880 (2009).
- Wang, S.H., Huling, S.G. and Ko, S., Fenton-like degradation of MTBE: Effects of iron counter anion and radical scavengers. *Chemosphere*, 78, 563–568 (2010).
- Pignatello, J.J., Oliveros, E. and Mackay, A., Advanced oxidation processes for organic contaminant destruction based on the Fenton reaction and related chemistry. *Crit. Rev. Env. Sci. Technol.* 36, 1–84 (2006).

- Adriana, S.V., Ashley, G., Jack, N. L., Zhimin, X. and John, W. F., Evolution of phenolic compounds from color and flavor problems to health benefits. *J. Agric. Food Chem.* 60 (27), 6658–6677 (2012).
- Jinlan, X., Lei, X., Tinglin, H. and Kim, C., Enhanced bioremediation of oil contaminated soil by graded modified Fenton oxidation. *J. Environ. Sci.* 23, 1873-1879 (2011).
- Venny, S. G. and Hoon, K. N., Inorganic chelated modified-Fenton treatment of polycyclic aromatic hydrocarbon PAH-contaminated soils. *Chem. Eng. J.* 180, 1-8 (2012).
- Paciolla, M.D., Davies, G. and Jansen, S.A., Generation of hydroxyl radicals from metal-loaded humic acids. *Environ. Sci. Technol.* 33, 1814–1818 (1999).
- 14. Voelker, B.M. and Sulzberger, B., Effects of fulvic acid on Fe(II) oxidation by hydrogen peroxide. *Environ. Sci. Technol.* **30**, 1106–1114 (1996).
- Lindsey, M.E., Xu, G., Lu, J. and Tarr, M.A., Enhanced Fenton degradation of hydrophobic organics by simultaneous iron and pollutant complexation with cyclodexrins. *Sci. Total. Environ.* 307, 215–229 (2003).
- Buxton, G.V., Greenstock, C.L., Helman, W.P. and Ross, A.B., Critical review of rate constants for reactions of hydrated electrons, hydrogen atoms and hydroxyl radicals (OH'/O<sup>-</sup>) in aqueous solution. J. Phys. Chem. Ref. Data 17 (2), 513–886 (1988).
- Lee, C. and Sedlak, D.L., A novel homogeneous Fenton-like system with Fe(III)– phosphotungstate for oxidation of organic compounds at neutral pH values. J. Mol. Catal. A: Chem. 311, 1–6 (2009).
- Yoon, J., Lee, Y. and Kim, S., Investigation of the reaction pathway of OH radicals produced by Fenton oxidation in the conditions of wastewater treatment. *Water Sci. Technol.* 44,15–21 (2001).
- Zepp, R.G., Fausi, B.C. and Hoigne, J., Hydroxyl radical formation in aqueous reactions (pH 3-8) of iron(II) with hydrogen peroxide: the photo-Fenton reaction. J. Environ. Sci. Technol. 26, 313–319 (1992).
- Seal, Y. and Javandel, I., Citric acid-modified Fenton's reaction for the oxidation of chlorinated ethylenes in soil solution systems. *Chemosphere*, 72, 537–542 (2008).
- Georgi, A., Schierz, A., Trammler, U., Horwitz, C. P., Collins, T. J. and Kopinke, F. D., Humic acid modified fenton reagent for enhancement of the working pH range. *Appl. Catal. B: Environ.* 72, 26-36 (2007).
- 22. Baxendale, J.H. and Magee, J., The photochemical oxidation of benzene in aqueous solution by ferric ion. *Trans. Faraday Soc.* **51** (2), 205-213 (1955).
- 23. Balzani, V. and Carassiti, V., "In Photochemistry of Coordination Compounds" Academic Press: New York, Chapter, 10,167-192 (1970).

Egypt. J. Chem. 56, No. 3 (2013)

- 24. Yehia, F.Z., Kandile, N.G., Badawi, A.M. and Mady, A.H., Glutamic acid modified Fenton system for degradation of BTEX contamination, clean – soil. *Air Water*, 40(7), 692–697 (2012).
- 25. Elshafei, G. M. S., Yehia, F.Z., Dimitry, O. I. H., Badawi, A. M. and Eshaq, G., Degradation of nitrobenzene at near neutral pH using Fe(II) glutamate complex as a homogenous Fenton catalyst. *Appl. Catal. B Environ.* **99**, 242-47 (2010).
- Pera-Titus, M., Garcia-Molina, V., Banos, M.A., Gimenez, J. and Esplugas, S., Degradation of chlorophenols by means of advanced oxidation processes: a general review. *Appl. Catal. B Environ.* 47 (4), 219–256 (2004).
- Vicente, F., Rosas, J. M., Santos, A. and Romero, A., Improvement soil remediation by using stabilizers and chelating agents in a Fenton-like Process. *Chem. Eng. J.* 172, 689-697 (2011).
- Li, Y.C., Bashas, L.G. and Bhattacharyya, D., Kinetics studies of trichlorophenol destruction by chelate-based Fenton reaction. *Environ. Eng. Sci.* 22, 756–771 (2005).
- 29. Xue, X., Hanna, K., Despas, C., Wu, F. and Deng, N., Effect of chelating agent on the oxidation rate of PCP in the magnetite/H<sub>2</sub>O<sub>2</sub> system at neutral pH. *J. Mol. Catal. A: Chem.* **311**, 29–35 (2009).
- Rastogi, A., Al-Abed, S.R. and Dionysiou, D.D., Effect of inorganic, synthetic and naturally occurring chelating agents on Fe(II) mediated advanced oxidation of chlorophenols. *Water Res.* 43, 684–694 (2009).

(Received 22/7/2013; accepted 27/8/2013)

## تحلل حفاز للفينول باستخدام عوامل مخلبية مختلفة عند رقم هيدروجيني قرب التعادل في عملية فنتون معدلة

فاطمة زكريا محمد، ماهر حلمى السيد\*، أمنية ابراهيم محمد على\*، عبدالعزيز الفضالى، عمرو مادى و أسماء أحمد رشدى قسم البتروكيماويات- معهد بحوث البترول المصرى و "قسم الكيمياء - كلية العلوم-جامعة حلوان- القاهرة - مصر.

يستخدم كاشف فنتون الذى هو عبارة عن خليط الحديد كعامل حفاز مع بيروكسيد الهيدروجين لأكسدة المركبات العضوية فى الوسط الحامضى. ولكن بزيادة الرقم الهيدروجيني تترسب أيونات الحديد وتقلل من كفاءة تفاعل فنتون. تم اختيار عوامل مخلبية مختلفة [حمض الجلوتاميك (Glu)، وحامض الستريك (CIT) وسترات الصوديوم (SC)]، والتى تكون مخلبيات الحديد القابلة للذوبان عند رقم هيدروجيني متعادل (فنتون المعدل) لدراسة تأثيرها على تحلل الفينول. أظهرت النتائج أن معدل التحلل باستخدام مخلبيات الحديد مع (Glu) وSC) كان حوالي 73، 60 و 77٪ على التوالي وذلك فى تجارب المدى القصير (3 ساعات)، ولكن على المدى الطويل (24 ساعة) كان التحلل أكبر وكان حوالي 82 و 72 و38٪ على التوالي.

212