# Journal of Soil Sciences and Agricultural Engineering

Journal homepage: <u>www.jssae.mans.edu.eg</u> Available online at: <u>www.jssae.journals.ekb.eg</u>

# Cucumber Hydrocooling Treatment and its Relationship to Quality Properties during Cold Storage Elsisi, S. F.<sup>\*</sup>; A.T. Taha and M. N. Omar

Agricultural and Biosystem Engineering Department, Faculty of Agriculture, Menoufia University, 32511 Shebin EL-Kom, Egypt.

## ABSTRACT



In the most countries, losses of fruits and vegetables during post-harvest process are of a wonderful concern to fruit-traders, farmers and consumers. The aim of this work is to study the effect of cucumber hydrocooling treatment 'HY' before putting cold room on its qualities and properties. 'HY' system conformed by putting cucumbers in cold water at "4 °C" with ratio of three units of water mass to one unit mass of ice and to one unit of cucumber mass (3:1:1). The cucumber "HY" treatment and non-hydrocooled (control, CR) were stored in cooling room under three different temperatures of 5.0; 9.0 and 13.0 °C, relative humidity of "90±5 %" and five times of storage "3.0; 6.0; 9.0; 12 and 15 days". The changes in diameter, length and volume, firmness, mass, color parameters and total soluble solids (TSS) were determined as the most important factors affecting the cucumber quality during cooling. Results showed that, there are high significant differences between all treatments and the averages of all previous determinations such as changing in each of cucumber diameter, length, volume, firmness, mass loss, "TSS" and color parameters (L, a, b and  $\Delta E$ ). On the other hand, un-significant differences are found between the interactions of all treatments and the averages of mass loss and some color parameters of "a" (inner and outer) and b (outer). The "HY" treatment confirms a greatest higher on firmness and TSS. But it is recorded a slower loss of fresh mass, diameter, length and volume at comparing with "CR" method. Seven/eight cooling time "TAT7/8", percentage of mass loss rate, lowest firmness and total color difference "DE" inner/outer" recorded at "HY" methods of" 7.5 m";"0.11% h1"; "10.44N" and "4.56/5.74' respectively, compared with "CR" method of "126 m"; "0.19% h-1"; "7.04N" and "5.04/5.44" at 13°C after 15 days of cold storage. But the highest mean value of "TSS" is found at "HY" system and recorded "3.89 ± 0.0013" at 5°C after 3 days of cold storage.

Keywords: Hydrocooling, cucumber, cooling storage, firmness, mass loss, color.

### INTRODUCTION

Cucumber (Cucumis sativus L.) from family Cucurbitaceae is a local consumption and it is one of most favorite commodity exports for world markets. Also, it is represents one of the most important and economic vegetables in Egypt. For there more, cucumber include approximately 3.6% carbohydrates, 95% water, 0.65% protein and are low in calories (150 kCal kg<sup>-1</sup>) (Thirupathi et al., 2006). Also, it's a good source of nutrients (in mg kg<sup>-1</sup>) such as vitamin C, magnesium, pantothenic acid Lucier and Jerardo, 2007). The consumption of fresh cucumber extended a range of health benefits include that, valuable antioxidant, anti-inflammatory, and anti-cancer benefits (Mukherjee et al., 2013). Cucumber is grown in Egypt in the open field from March to November and under plastic houses from September to May. In Egypt, the cucumber cultivated area was about 28989 ha in 2018 according to the guides of CAPMS (2019).

Temperature control is the most used technique for postharvest maintenance of fruit and vegetables (Kader, 2002). Cooling related with cold storage helps in the maturity of the quality during marketable handling, which allows keep the shelf-life of fresh products (Chiabrando and Giacalone, 2011; Günther *et al.*, 2015). The cooling temperature under storage of fruit and vegetables is described by the acceptance to cold, which is a stress condition that can cause postharvest damage and loss of quality (Choi *et al.*, 2015).

Numerous cooling techniques are available, including vacuum cooling, forced air, cold air (passive) and hydrocooling. Each system varies regarding heat removal efficiency (Kalbasi,

2004). Hydrocooling is a fast, simple and a low-cost cooling method. The fresh product can be contact with water by sprinkling or washing, soaking and the cooling effect is sometimes quicker than conventional methods (Elansari, 2008; Jacomino et al., 2011). Hydrocooling is an interesting technology, allowing high heat-transfer rates, which can result into three times shorter cooling times in comparison with products cooled by forced air, or ten times, when products are placed in conventional or storage room (Teruel et al., 2004). Water encourages larger efficiency for field heat removal, as well as helps in the hygiene of the fruits, per remove dirt and microbial load coming from the field (Liang et al., 2013; Tokarskyy et al., 2015). The efficiency of the hydrocooling procedure depends on each of limitations of each product in order to be commercially applicable, relation temperature and refrigeration duration (Manganaris et al., 2007). Water losses from a fruit or vegetable are driven by the gradient in incomplete pressure of water vapor between the boundary layer over the product surface and its immediate condition. While, the boundary layer of product surface is sometimes assumed to be saturated  $(a_w = 1.0)$  and the partial pressure at the evaporating surface isn't equivalent to the vapor pressure at the product surface temperature if there are broken up substances present as these lower the water activity at the evaporating surface (Eissa, et al., 2017).

Cross

Mark

Choi, *et al.* (2015) observed that firmness decreased and water-soluble pectin increased with increasing water loss and that firmness remained high and water-soluble pectin concentration low if water loss was minimized.

<sup>\*</sup> Corresponding author. E-mail address: said.elsese@agr.menofia.edu.eg DOI: 10.21608/jssae.2020.119598

Fruits and vegetables components that may differentiate their impact on mass loss include fiber content, glycemic load (GL), and biologically active constituents like polyphenols and sugars. Higher fiber intake raises satiety, which in turn may reduce total energy intake and prevent mass gain (Mozaffarian, *et al.*, 2011). Hydrocooling could be an option to maintain the cashew apples quality. The effects of the reduction of cooling time reflected in the maintenance of visual quality, in the conservation of firmness, and in lower PPO and POD activities in fruit (Edinaldo, *et al.*, 2019). After 7 days of cold storage, lemon was lower percentages of firmness loss (26-40%) than stone fruits 55% (apricot, peaches, nectarine and plum), with 70-90% of loss in fruit firmness (Valero and Serrano, 2010).

Akdemir and Balb (2018) studied effect of coldstorage sensitive peaches "cv. Glohaven" in two different cooling systems and determine the quality parameter changes that occur during storage and resulted that variations in color factors values "L, a and b" which indicated that as maturity increased the peach fruits exhibited a more intense and less bright reddish yellow color. However, Valero and Serrano, 2010 indicated that no significant effects by the storage and level differences were observed on brightness. There was an increase in "a" values compared to the initial value (10.4). It is possible that the red color on the fruit skin became more visible. "b" values showed fluctuation. Research on the effects of hydrocooling have been carried out in many species, such as Cherry (Wang and Long, 2015), Blueberry (Carnelossi et al., 2004), lychee (Liang et al., 2013), Peaches, lettuce (França et al., 2015), strawberry (Tokarskyy et al., 2015), orange, plum and carrot (Teruel et al., 2004). However, little records have been found on the use of hydrocooling and its effects on the postharvest quality of Cucumber.

In most countries such as Egypt, cucumber fruits are often preserved and presented on the shelves in market places, resulting in increasing physiological damage associated with change in the nutritive values and quality parameters. It is required to reduce the physiological damage and improve the cucumber product. So, the following work is identified. The aim of this study is to determine the effect of cucumber hydrocooling treatment (HY) before cold storage on its quality and properties. Also, is to compare the physiological specification of cucumber under hydrocooling and non-hydrocooling (control) systems for different temperatures during storage in cooling rom.

### MATERIALS AND METHODS

The cucumber (Cucumis sativus L.) was brought from the Faculty of Agriculture Farm, Menoufia University after harvesting. The samples transported to the laboratory within 2.0 h of harvest. The cucumber were selected by color uniformity, size, appearance and absenteeism of damage with preform format for length of 146 mm, diameter of 29.5 mm and with average mass of 99.73 g. Two experiments were conducted. First, experiment is conducted to test the effect of the selected precooling by hydrocooling treatment on postharvest quality of cucumber. And a second, cucumber is storied in cold room at different cooling temperatures after hydrocooling treatment and non-hydrocooled (control), in the attempt to find the best cooling temperature without damages during cucumber storage.

### Hydrocooling determination

Hydrocooling (HY) was carried out by immersing cucumber fruit in cold water at 4 °C, maintained during cooling by addition of ice. Approximately 3 kg of cucumber were used for each treatment. Cucumber was hydrocooled in 30 L circular plastic water tanks, and it was with sodium hypochlorite (NaOCl; 5.65–6.00% Fisher Scientific) added to water, to yield final concentrations of 200 mgL<sup>-1</sup> (pH adjusted to  $6.5 \pm 0.05$ ). Water temperature was continuously monitored and maintained constant with thermocouples (±0.5 °C) by adding crushed ice when necessary. A volume ratio of 3: 1: 1 of water, ice and cucumber mass, respectively, used as recommended by (Hardenburg *et al.*, 1990; Kitinoja and Gorny, 1999). Cucumber temperatures were monitored with T-type thermocouples (1 mm diameter, precision ± 0.2 °C). Isolated sensors were introduced length-wise in the product pulp, and local temperature history of three different cucumbers within the system was recorded every five seconds per treatment. The pulp temperature before cooling was  $25.5 \pm 4$  °C (initial temperature).

### Cold room storage

The hydrocooling (HY) and un-hydrocooled (control, CR) treatments of cucumbers were stored at three different temperature 5.0, 9.0 and 13 °C with relative humidity of  $90\pm5$  % in cold room per five storage times of 3.0, 6,9,12 and 15 days. The dimensions of cold room are 1.2 m length, 0.7 m in width and 1.2 m height.

It prefabricated from isolated panels with thickness of 80 mm. The both sides of insulation panel covered with precoated fiber glass sheet. Inside foam trays cucumbers were arranged in single layers. Thermocouples were used to monitor the temperature decrease in cucumber fruit pulp.

### Cooling time (cooling rate)

Cooling time is a parameter used to evaluate the efficiency of fast-cooling systems for commercial and/or research purposes. Two terms related to cooling time are considered, namely half cooling time (TAT<sub>1/2</sub>), and seven-eight cooling time (TAT<sub>7/8</sub>). This parameter (time) can be determined by the Dimensionless Temperature Rate (TAT) according to Teruel *et al.* (2004) as shown equations 1 and 2. They were defined as the time required cooling the pulp in 1/2 or 7/8 of the difference between the initial temperature of the product and the temperature of the cooling fluid (Carnelossi *et al.*, 2013).

$$TAT_{1/2} = \frac{T_p - T_a}{T_i - T_a} = 0.5 ---1$$
  
$$TAT_{7/8} = \frac{T_p - T_a}{T_i - T_a} = 0.125 ---2$$

Where:  $T_p$  is the temperature measured in the product during cooling,  $T_i$  is the initial temperature of the cucumber fruit, and  $T_a$  is the temperature in the cooling medium (water at 4°C). The hydrocooling commercial temperature under experiment is 5 °C as recommended by (Moura *et al.*, 2013).

### Evaluation of Cucumber parameters Cucumber dimensions

The axial dimensions of "100 samples" of cucumbers fruits were identified, namely: length and diameter were measured using a digital Vernier caliber with sensitively of 0.01 mm. the cucumber volume recorded relative to cylindrical principle equation.

### Mass loss per unit time

Four cucumber fruit from each cooling time and temperature cold room treatment were weighed using a digital balance (GP4102 Model, Germany). Mass loss per unit time or per unit hour recorded at the beginning of the experiment  $(w_i)$  per every 3 days during storage till the end of the storage period  $(w_f)$ . The results were expressed as the percentage losses of initial mass per unit hour. Cumulative mass losses were expressed as percentage loss of the original fresh mass as the following equation 3.

Mass loss % = 
$$\frac{\text{Initial mass } (w_i) - \text{Final mass } (w_f)}{\text{Initial mass } (w_i)} \times 100 \quad ---3$$

### Firmness

Firmness was measured using a digital penetrometer (model FHT-1122 hardness tester CT3, China), fitted with a 5 mm probe. The maximum force necessary to penetrate 3.5 mm into the pulp was recorded and expressed in Newton (N). Firmness was measured twice in each of cucumber fruit at each cooling time and temperature cold room treatment.

## **Color determination**

Cucumber color was determined with a WR-10 colorimeter. Chroma values were the means of three determinations for each cucumber fruit along the equatorial axis. The lightness considers "L", "a" and "b" values. The L value is a useful indicator of darkening during storage, either resulting from oxidative browning reactions or from increasing pigment concentrations. The enzymatic browning at the cut surfaces of peaches could be monitored by measuring changes in reflectance" L", "a" and "b" values seemed to be unrelated to the extent of browning.

The change in the surface color of the sample was referred to total color difference. Then, the total color difference ( $\Delta E$ ) was determined using the following equation:

$$\Delta \mathbf{E} = \sqrt{(\Delta \mathbf{L})^2 + (\Delta \mathbf{a})^2 + (\Delta \mathbf{b})^2} \quad --4$$

### Total soluble solids

Total soluble solids (TSS) calculated according to the AOAC (1997) which determined using a digital refractometer (model HI 96801, Hanna Instruments, Romania).

# Statistical analyses

The research was carried out in a completely randomized design in factorial scheme with two cooling methods, three cooling temperature (5, 9 and 13 °C) and five storage time evaluations (3, 6,9,12, and 15 day). For the analysis of variance, the variable effects of cooling methods, cooling temperature, storage times and their interactions were analyzed. Data were generated in the program system software (SPSS, version 22) and were presented as means  $\pm$  standard errors.

## **RESULTS AND DISCUSSION**

### **Cooling time**

Referring to mean initial temperature of cucumber of 25.5  $\pm$  4 °C, the relationship between cooling times and temperatures of cucumber during hydrocooling (HY) under cold storage in cold room (CR) indicated that the half cooling (TAT<sub>1/2</sub>) and seven eight cooling times (TAT<sub>7/8</sub>) of cucumber were attained when they reached a temperature of approximately 15.1 °C and 6.75°C for hydrocooling at resting time of 1.08 and 7.5 minute from beginning cooling respectively. On the other hand, the times required for TAT<sub>1/2</sub> and TAT<sub>7/8</sub> in cold room were 32 and 126 min, respectively. As the relationship between cucumber temperatures and cooling time were illustrated at the upper part of (Fig. 1) and the lower part connected the relationship between cooling time and the dimensionless of temperature rate under cucumber hydrocooled at 4 °C and 5°C cooling room.

At cooling rate (TAT7/8), cucumber in cold room required 19.38 times longer than that cucumber hydrocooling to reach 5°C. Under this condition, temperature rapid decreases. It may be due to the high thermal conductivity of the cooling water, the agitation of the ice/water mixture and the uniform contact of the whole surface of the cucumber fruit (Fig. 1). These results were agreement with Liang *et al.*, (2013) and Teruel (2004). Also, the cucumber fruit in cold room recorded total cold time of 126 minutes (TAT<sub>7/8</sub>) achieved at 7.65 °C. While, the cucumber that hydrocooled at 5 °C with

initial temperature of 25.5  $^{\circ}$ C, the cold temperature decreased to 6.75  $^{\circ}$ C for (TAT<sub>7/8</sub>) per time of 6.5 minute.

#### Cucumber Quality and properties pre cold storage

Cucumber quality was determined and analysis of variance and the significant differences were summarized in Table 1. Results illustrated high significant differences among all treatments and each of averages values of deferments and interactions between treatments for all evaluation parameters.

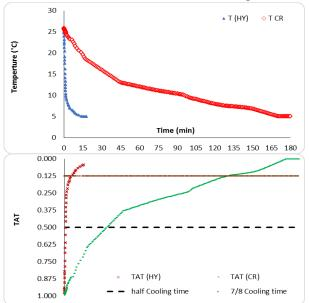


Fig. 1. The combination relationship among cooling time, cucumber temperature and dimensionless of cooling rate

Table 1. Analysis of variance (Mean square and significant) for Time, Cooling system (HY, CR), Temperature, °C and their interactions with treatment

			Time (day)	Cooling system (HY, CR)	Temperature, °C	Interaction	
Diameter change, mmh-1			0.004**	0.011**	0.005**	0.0009**	
Length cha			$0.080^{**}$	0.25**	$0.049^{**}$	$0.00^{**}$	
Volume ch	ange	e, mm <sup>3</sup> h <sup>-1</sup>	0.623**	1.516**	$0.705^{**}$	$0.002^{**}$	
Firmness (			136.4**	356.4**	64.1**	$0.30^{**}$	
Weight loss, %h <sup>-1</sup>			$0.025^{**}$	$0.030^{**}$	$0.007^{**}$	0.0001 ns	
Color		inner	159.3**	9.27**	221.5**	0.36**	
	L	outer	65.0**	$0.78^{**}$	211.5**	$1.87^{**}$	
		inner	10.85**	3.11**	$0.74^{**}$	0.00 <sup>ns</sup>	
	a	outer	17.67**	10.25**	1.33**	0.00 <sup>ns</sup>	
		inner	62.97**	$131.4^{**}$	297.5**	0.34 <sup>ns</sup>	
	b	outer	75.41**	$223.2^{**}$	60.23**	$0.21^{**}$	
		inner	10.93**	$7.90^{**}$	8.13**	$0.01^{**}$	
L	ΔE	outer	5.94**	6.14**	9.48**	$0.04^{**}$	
TSS (%)			4.30**	7.36**	3.78**	$0.00^{**}$	
(**), signifi	cant	at level H	(*), significant at level P≤ 0.05				

(\*\*), significant at level P $\leq$  0.01 (\*), significant at level P $\leq$  0.05 (ns), non-significant

### Change in cucumber diameter rate

Figure 2 shows the effect of different cooling system (HY and CR) and storage temperatures on change in cucumber fruit diameter. The results indicated that the diameter increases with increasing cold storage temperature, meanwhile, the change of diameter was less with cucumber hydrocooling treatment than cucumber cold room at all storage time. Where, it decreased from 0.054 to 0.026 mm h<sup>-1</sup> at 5 °C, from 0.069 to 0.046 mm h<sup>-1</sup> at 9 °C and from 0.085 to 0.066 mm h<sup>-1</sup> at 13 °C

after 15 days from cold storage with non-hydrocooled (control, CR) and hydrocooling treatment (HY) respectively.

On the other hand, loss of diameter increased from 0.0019 to 0.026 mm h<sup>-1</sup> with the storage time increased from 3 to 15 days at 5°C cooling room for hydrocooling treatment (HY). While, it increased in average from 0.02 to 0.054 mm h<sup>-1</sup> under the above conditions for non-hydrocooled (control, CR). The maximum loss of diameter was 0.066 and 0.085 mm h<sup>-1</sup> achieved after 15 days at 13 °C for "HY" and "CR" respectively. Meanwhile, the minimum loss of diameter achieved after 3 days, was 0.002 and 0.02 mm h<sup>-1</sup> at 5 °C with "HY" and "CR" respectively. These results are agreement with (Bahnasawy and Khater, 2014). Finally, the cucumber loss in diameter was 8.6, 17.7 and 15.1% and 22.8, 21.0 and 28% at 5.0, 9.0 and 13 °C after 15 day with "HY" and "CR" respectively.

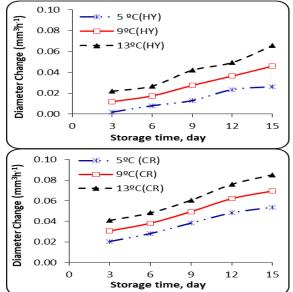


Fig. 2. Effect of cooling system (HY and CR) on cucumber fruit diameter

### Rate of cucumber length change

Figure 3 shows the effect of different storage temperatures on change rate of cucumber length at "HY" and "CR". The results indicated that the length change rate increases with increasing storage temperature. Meanwhile, the change of length was less for "HY treatment than that for "CR" of cucumber at all storage time. Where, it decreased in average from "0.28 to 0.11 mm h<sup>-1</sup>" at 5 °C, from "0.31 to 0.17 mm h<sup>-1</sup>" at 9 °C and from "0.34 to 0.21 mm h-1" at 13 °C after 15 days for (CR) and (HY) respectively. On the other hand, loss of length increased from "0.03 to 0.11 mm h-1" with the storage time increased from 3 to 15 days at 5°C for "HY". While, it increased from "0.05 to 0.28 mm h<sup>-1</sup>" with the storage time increased from 3 to 15 days at 5°C for "CR". The maximum loss of length was "0.21 and 0.34 mm h<sup>-1</sup>" achieved after 15 days at 13 °C for "HY" and "CR" respectively. Also, the minimum loss of length achieved after 3 days, was 0.003 and 0.05mm h<sup>-1</sup> at 5 °C with HY and CR respectively. These results agreed with those obtained by (Bahnasawy and Khater, 2014).

#### Rate of cucumber volume change

Figure 4 shows the effect of different storage temperatures on cucumber fruit volume change at "HY" and "CR" of cucumber. The results indicated that the volume change increases with increasing storage temperature; meanwhile, the change of cucumber volume was less with "HY" than that for "CR" for all storage time. Where, it is decreased in average "from 0.39 to 0.37 mm<sup>3</sup> h<sup>-1</sup>" at temperature of 5 °C; "from 0.87 to 0.63 mm<sup>3</sup> h<sup>-1</sup>" for cooling room temperature of 9.0 °C and "from 1.03 to 0.84 mm<sup>3</sup> h<sup>-1</sup>" at 13 °C after 15 days from cold storage for "CR" and "HY" respectively.

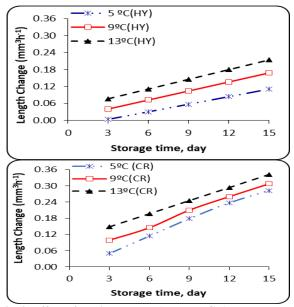


Fig. 3. Effect of cooling system (HY and CR) on cucumber fruit length

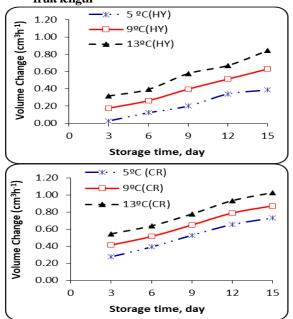


Fig. 4. Effect of cooling system (HY and CR) on cucumber fruit volume

On the other hand, loss of volume increased from 0.03 to 0.39 mm<sup>3</sup> h<sup>-1</sup> with the storage time increased from 3 to 15 days at 5°C for "HY". While, it increased "from 0.54 to 1.03 mm<sup>3</sup> h<sup>-1</sup>" for the storage time increased from 3 to 15 days at 5°C with CR. The highest loss of volume was 0.84 and 1.03 mm<sup>3</sup> h<sup>-1</sup> achieved after 15 days at 13 °C with HY and CR respectively. Also, the minimum loss of volume achieved after 3 days, was 0.03 and 0.27 mm<sup>3</sup> h<sup>-1</sup> at 5 °C for "HY" and" CR" respectively. These results agreed with those obtained by (Tsuchida *et al.*, 2010). **Rate of mass loss (m** % h<sup>-1</sup>)

The rate of mass loss (m, % h<sup>-1</sup>) of cucumber after 15 days was extrapolated based on the mass loss rate every 3 days until end of storage period for cucumber cold storage. There was a significant between "HY", "CR" treatments and storage time

on mass loss. Also, un-significant effect was found between interaction "HY", "CR" treatments, temperature and storage time (Table 2). Figure 5 shows the effect of storage temperatures on cucumber mass loss (%h<sup>-1</sup>) change with HY and CR. The initial mass of cucumber was 99.73 g. The cucumber with HY showed lower weight loss than CR during cold storage. The highest mass loss (0.11% h<sup>-1</sup>) was observed in cucumber fruits treated with HY followed by the control cucumber CR (0.19 % h<sup>-1</sup>) at 13°C after 15 days cold storage. Percentage mass loss of cucumber increased with increasing storage temperature and time. Where, it increased from ''0.09" to ''0.12  $\%~h^{-1}$  '' at ''5 °C", from ''0.1" to after 15 days from cold storage for "CR" and "HY" respectively, as shown figure 6. On the other hand, loss of mass loss increased from 0.02 to 0.09 %  $h^{-1}$  and from 0.03 to 0.12 %  $h^{-1}$  with the storage time increased from 3 to 15 days at 5°C with HY and CR respectively. Meanwhile, decreasing of mass loss increased from 0.03 to 0.11 %  $h^{-1}$  and from 0.06 to 0.19 %  $h^{-1}$  with the storage time increased from 3 to 15 days at 13°C with HY and CR respectively. The percentage of mass loss of cucumber was 6.5 and 8.9%, 7.4 and 11.2%, 7.9% and 13.4% at 5, 9 and 13 °C after 15 day with HY and CR respectively. Loss of mass in fresh fruits and vegetables is mainly due to the loss of water caused by transpiration and respiration processes (Zhu et al., 2008). Where after harvesting, water supply to the plant is chopped off, and transpiration becomes responsible for promoting water loss. In the present study, fresh mass loss may be related to the water flow in the cucumber. Also, cucumber mass loss during postharvest handling is caused by the vapor pressure deficit between the fruit interstitial air space (100% RH) and the surrounding air (<100% RH), and by metabolic processes of respiration during postharvest handling and storage (Joo et al., 2011). Weight fix or decreasing slowly in HY cucumber was mainly due to free water on the fruit surface, although small amounts may have been absorbed through the cucumber stem scar. This is one of the main benefits of HY, the prevention of water loss during the cooling process. Generally, it is found the loss in volume of cucumber had an extreme positive relationship with the loss in mass of its fruits (weight loss caused changing in size of the fruit and, therefore, the volume).

The cucumber firmness is considered the shelf life and quality of cucumber. It is presented in figure7 at different temperature under "HY" and "CR" treatments. There was a high significant interaction between "HY", "CR" treatment, temperature and storage time on firmness (Table 2). The results proved that the "HY" treatment is maintained the low firmness of cucumber, same trend was reported by Edinaldo *et*  *al.*, (2019). Also, it showed the firmness in extreme relationship with the total mass loss of cucumbers. However, the "HY" treatment have lower mass (m %  $h^{-1}$ ) during the storage time. It confirmed a higher firmness value at the end of storage period and storage temperature.

The relationship between firmness of cucumbers and storage period at three storage temperatures for "HY" and "CR" was presented graphically in figure 6. The results of the comparison between the firmness, (N) for "HY" and "CR" versus the storage period and temperature, showed that the firmness of treatment "HY" is higher at the end (after stored 15 days) than that for "CR".

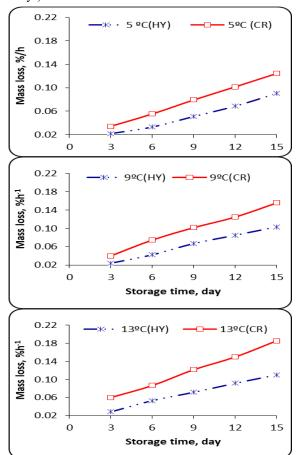


Fig. 5. Effect of storage temperatures on rate of cucumber mass loss (m%h<sup>-1</sup>) change with HY and CR. Firmness

Table 2. Mean and standard error $(\pm)$ of some quality properties for cucumber per t	times, cooling system (HY, CR) and
temperature, °C	

Items	day	TSS, %	Color parameter							
			L		а		b		$\Delta \mathbf{E}$	
			inner	outer	inner	outer	inner	outer	inner	outer
Time	3	3.79±0.002	63.05±0.06	27.98±0.059	-5.4±0.009	-7.0±0.006	24.5±0137	25.9±0.011	2.79±0.008	2.99±0.009
	6	3.08±0.002	60.02±0.06	28.27±0.059	-4.9±0.009	-7.3±0.006	23.3±0.137b	26.5±0.011a	3.54±0.008	3.80±0.009
	9	3.03±0.002	58.88±0.06	29.94±0.059	-4.14±0.009	-7.9±0.006	22.5±0.137c	27.9±0.011	3.95±0.008	3.85±0.009
	12	2.77±0.002	56.7±0.06	31.86±0.05	-3.95±0.009	-8.5±0.006	21.2±0.137d	29.1±0.011	4.39±0.008	3.89±0.009
	15	2.48±0.002	55.35±0.06	32.13±0.05	-3.33±0.009	-9.6±0.006	19.67±0.137d	30.9±0.011	4.81±0.008	4.62±0.009
Cooling	HY	3.3±0.0013	62.1±0.04	28.7±0.037	-4.0 <u>±</u> 0.006	-7.7±0.004	23.4±0.087 a	26.5±0.007	3.6±0.005	3.1±0.005
system	CR	2.7±0.001	56.45±0.04	30.2±0.037	-4.6±0.006	-8.4±0.004	21.0±0.087 b	29.6±0.007	4.2±0.005	4.0±0.005
Storage	5	3.4±0.002	61.8±0.049	27.4±0.046	-4.1±0.007	-7.9±0.005	25.7±0.106	27.0±0.008	3.4±0.006	3.3±0.007
temperature	9	2.96±0.002	58.1±0.049	30.2±0.046	-4.3±0.007	-7.95±0.005	21.2±0.106	27.5±0.008	3.49±0.006	3.8±0.007
°C	13	$2.7\pm0.002$	56.5±0.049	32.7±0.046	-4.4±0.007	-8.3±0.005	19.7±0.106	29.7±0.008	4.4±0.006	4.46±0.007

The lowest firmness (10.44 N) was observed in cucumber fruits treated with "HY" followed by the control cucumber "CR" (7.04 N) at 13°C after 15 days cold storage. Cucumber firmness decreased with increasing storage

temperature and time. Where, it decreased from "13.93" to "10.53 N" at 5 °C, from "11.86 to 8.46 N" at 9 °C and from "10.44 to 7.04 N" at 13 °C after 15 days from cold storage for "HY" and "CR" respectively, as shown figure 6.

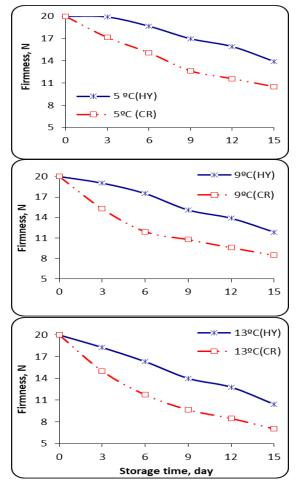


Fig. 6. Effect of storage temperatures on cucumber firmness (N) with HY and CR.

On the other hand, cucumber firmness decreased from "19.92 to 13.93 N" and from "17.16 to 10.53 N" as storage

time increased from "3 to 15" days at" 5°C" for "HY" and "CR" respectively. This suggests that the mass loss is associated with firmness of cucumber during cold storage. These results are agreement with Shiekh *et al.*, (2013); Rab *et al.* (2013) and Makwana *et al.* (2014).

### **Color parameter**

Plate 1 shows the effect of cooling system for "HY", "CR" treatments and storage temperature on appearance and outer color of cucumber after 15 days in cold room. The color changes in inner and outer cucumber as influenced by storage temperature and time for "HY" and "CR" as shown in Table 1. There was high significant change ( $p \ge 0.01$ ) in lightness "L" (inner and outer) values of the cucumber treated by "HY" and "CR" during the period of storage (15 days) at different storage temperatures. Similarly, high significant change ( $p \ge 0.01$ ) in "b" (outer) and  $\Delta E$  (inner and outer) values of the cucumber treated with "HY" and "CR" under above conditions.

However, nun significant differences were observed between the "a" (inner and outer) and "b" (outer) values of the treated "HY" and "CR" cucumber as the storage days progresses at storage temperatures. The evaluation considered the appearance color, the lightness ("L" value), green/red components ("a" value), and blue/yellow components "b" value. The mean value and stander error of color parameters (inner and outer) affected by time, cooling system and temperature illustrated in table 2.

At initial "L" value of 65.08, the mean value for color parameters "L" (inner) ranged from "63.05±0.06" after 3 days to "55.35±0.06" after 15 days. Also, it ranged from "61.8±0.049" to "56.5±0.049" at 5 days and 13 °C respectively. Meanwhile, it ranged from "62.1±0.04" to "58.45±0.04" for "HY" treatment and "CR" respectively. The lowest mean value of "L" (outer) "32.13±0.059" was observed in cucumber fruits treated with CR at 13°C after 15 days cold storage.



 $CR + 5^{\circ}C$ 

**CR + 9 °C** 

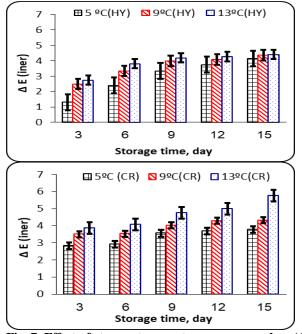
CR+13°C

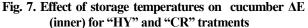
Plate 1. The "HY"; "CR" treatments and storage temperature as affecting appearance and outer color of cucumber after 15 days in cold room

The values of "a" (inner) and (outer) increased with increasing storage time and decreased with increasing temperature for "HY" and "CR". Also. The lowest mean values of "a" (inner and outer) recorded " $4.4\pm0.007$ " and "- $8.3\pm0.005$ " were observed at 13°C. While, there recorded after 15 days "- $3.33\pm0.009$ " and "- $9.6\pm0.006$ ". In addition, mean value of "a" (inner) was '- $4.0\pm0.006$ " and "- $4.6\pm0.006$ " but, mean value of "a" (outer) was "- $7.7\pm0.004$ " and "- $8.4\pm0.004$ " for "HY" and "CR" respectively.

The values of "b" (inner and outer) decreased with increasing storage time and temperature for "HY" and "CR". Mean values of "b" (inner) and (outer) were "23.4±0.087"; "21.0±0.087" and "26.5±0.007"; "29.6±0.007" for "HY" and "CR" respectively.

Variation in color parameters during storage period may be to the burst of ethylene gas and increase generate respiration rate that signals genes to transform chloroplasts. The chlorophyll gradually replaced by the carotenoids. This phenomenon was agreement with Keshek et al. (2018).





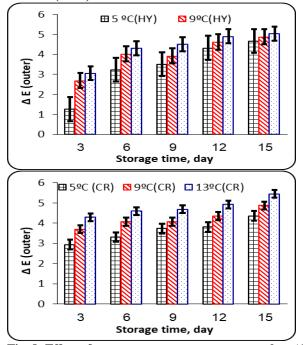


Fig. 8. Effect of storage temperatures on cucumber  $\Delta E$ (outer) with HY and CR.

The color change ( $\Delta E$ ) of cucumber as influenced by storage time and temperature for "HY" and "CR" is shown figures 7 and 8. The total color change ( $\Delta E$  inner) during the storage period for cucumber was in the range from "1.26 to 4.14" and from "2.38 to 4.17" occurred after 15 days of cold storage at 5 °C for "HR" and "CR" respectively. While  $\Delta E$ (outer) ranged from "1.31 to 4.67" and from "2.95 to 4.36" under above conditions respectively. The maximum value of  $\Delta E$  inner and outer were "4.56 and 5.74" and "5.04 and 5.44" after 15 days at 13 °C for "HR" and "CR" respectively. This indicates that, the HY treatment of fresh cucumber before cold room resulted in reducing of texture quality degradation over the sample storage period.

#### Total soluble solid (TSS)

The mean value and stander error of TSS affected by time, cooling system and temperature are in table 2. The initial of "TSS" was "4.25". The value of "TSS" decreases by increasing storage time and temperature for "HY" and "CR". The lowest mean value of TSS was "2.7±0.001" observed for cucumber fruits treated with "CR" at "13°C" after 15 days cold storage. Meanwhile, the highest mean value of "TSS" was "3.89±0.0013" observed for cucumber fruits treated with "HY" at 5°C after 3 days cold storage.

## CONCLUSION

- Cucumber quality plays an important role in determining consumer acceptance. These results suggest that, cucumbers could be hydrocooled using cold water at temperatures of 4°C and the recommended storage temperature at 5°C. Generally, the quality properties of cucumber under hydrocooled (HY) were better than non-hydrocooled (CR) in room storage. Cucumbers in cold room required 19.38 times longer than that hydrocooling to reach  $5^{\circ}$ C.
- Mass losses were "0.11 and 0.19 % h<sup>-1</sup>" for cucumber fruits treated by "HY" and "CR" at 13°C after 15 days cold storage. The lowest firmness "10.44 N" was observed in cucumber fruits treated with "HY" against "7.04 N" for "CR" under the sane above conditions.
- The maximum value of  $\Delta E$  "inner and outer" were recorded "4.56 - 5.74" and "5.04 - 5.44" at 13°C after 15 days cold storage for "HY - CR" respectively.

#### REFERENCES

- Akdemir, S. and E. Balb (2018). Effect of two different cooling environmental cooling systems on quality of cold stored peaches. Journal of Environmental Protection and Ecology 19, No 3, 1237-1248. Clean technologies.
- AOAC (1997). Official method of analysis. 14th, Official method 932.12, ASSOC. Off. Anal. Chem. Washington, D. C.
- Bahnasawy AH, Khater EG (2014) Effect of Wax Coating on the Quality of Cucumber Fruits during Storage. J Food Process Technol 5: 339. doi:10.4172/2157-7110. 1000339.
- CAPMS (2011) Annual year book for general statistics. Egypt: Central Agency for Public Mobilization and Statistics of ARE.
- Carnelossi, M.A.G., Sargent, S.A., Berry, A.D., 2013. Influence of clamshell position on straberry fruit cooling rate using forced-air colling. Proc. Fla. State Hortic. Soc. 126, 196-199.
- Carnelossi, M.A.G., Toledo, W.F.F., Souza, D.C.L., Lira, M., de, L., Silva da Jalai, G.F., Vahideh, R.R., Viégas de A., P.R., 2004. Conservação pós-colheita de mangaba (Hancornia speciosa Gomes). Ciêcia E Agrotecnologia 28 (5), 1119-1125. https://doi. org/10.1590/S1413-70542004000500021.
- Chiabrando, V., Giacalone, G., 2011. Shelf-life extension of highbush blueberry using 1- methylcyclopropene stored under air and controlled atmosphere. Food Chem. 126. https://doi.org/10.1016/j.foodchem.2010.12.032.
- Choi, J.H., Yim, S.H., Cho, K.S., Kim, M.S., Park, Y.S., Jung, S.K., Choi, H.S., 2015. Fruit quality and core breakdown of "Wonhwang" pears in relation to harvest date and cooling. 188. prestorage Sci. Hortic. 1-5https://doi.org/10.1016/j.scienta.2015.03.011.
- Edinaldo, O. A. S., Paulo, S. O. S., Hyrla, G. S. A., Mayra, C. A. B., Patricia, N. Matos., Steven A. S., Luiz, F. G. O. J., Marcelo A. G. C (2019) Postharvest quality of cashew apple after hydrocooling and cold room. Postharvest Biology and Technology 155 65-71.

- Eissa, A. H. A., Gomaa, A. H., Mohamed, A. A., El Saeidy, E. A., El Sisi, S. F (2017) Simplified Heat and Mass Transfer Modeling for Anna Apples Cold Storage. International Journal of Food Engineering and Technology, Volume 3, Issue 2: 15-27.
- Elansari, A.M., 2008. Hydrocooling rates of Barhee dates at the Khalal stage. Postharvest Biol. Technol. 48 (3), 402–407. https://doi.org/10.1016/j.postharvbio. 2007.11.003.
- França, C.F.M., Ribeiro, W.S., Silva, F.C., Costa, L.C., Rêgo, E.R., Finger, F.L., 2015. Comunicação científica. Hortic. Bras. 33, 383–387
- Günther, C.S., Marsh, K.B., Winz, R.A., Harker, R.F., Wohlers, M.W., White, A., Goddard, M.R., 2015. The impact of cold storage and ethylene on volatile ester production and aroma perception in "Hort16A" kiwifruit. Food Chem. 169, 5–12. https://doi.org/10. 1016/j.foodchem. 2014. 07.070.
- Hardenburg, R.E., A.E. Watada, and C.Y Wang. 1990. The commercial storage of fruits, vegetables, and florist and nursery stocks. USDA Agricultural Handbook 66, 130 pp. (A draft version of the new edition that will be published in 2004 is available at the following internet site: http:// www.ba.ars.usda.gov/hb66/index.html)
- Jacomino, A.P., Sargent, S.A., Berry, A.D., Brecht, J.K., 2011. Potential for grading, sanitizing, and hydrocooling fresh strawberries. Proc. Fla. State Hortic. Soc. 124, 221–226.
- Kader, A.A., 2002. Postharvest Technology of Horticultural Crops, third ed. Oakland, California.
- Kalbasi-Ashtari, A., 2004. Effects of post-harvest pre-cooling processes and cyclical heat treatment on the physicochemical properties of "Red Haven Peaches" and "Shahmavch Pears" during cold storage. Agric. Eng. Int. 6, 01–17.
- Keshek, M.H., Omar M. N and El Sisi, S. F (2018) Simulation of Mass Transfer from Peaches during Cool Store and Its Effect on Some Quality Properties, accepted by Misr J. Ag. Eng.
- Kitinoja, L. and J.R. Gorny. 1999. Post-harvest technology for small-scale produce marketers: Economic opportunities, quality and food safety. Davis: University of California, Postharvest Horticulture Series 21.
- Liang, Y.S., Wongmetha, O., Wu, P.S., Ke, L.S., 2013. Influence of hydrocooling on browning and quality of litchi cultivar Feizixiao during storage. Int. J. Refrig. 36 (3), 1173–1179. https://doi.org/10.1016/j. ijrefrig. 2012.11.007.
- Lucier G, Jerardo A (2007) Vegetables and Melons Outlook/VGS-319. Economic Research Service, USDA.
- Makwana, S.A., Polara, N.D., Viradia, R.R., 2014. Effect of precooling on postharvest life of mango (Mangifera indica L.) cv. Kesar. Food Sci. Technol. 2, 6–13. https://doi.org/ 10.13189/fst.2014.020102.

- Manganaris, G.A., Ilias, I.F., Vasilakakis, M., Mignani, I., 2007. The effect of hydrocooling on ripening related quality attributes and cell wall physicochemical properties of sweet cherry fruit (Prunus avium L.). Int. J. Refrig. 30 (8), 1386–1392. https://doi. org/10.1016 /j.ijrefrig. 2007 .04.001.
- Moura, C.F.H., Alves, R.E., Silva, E., de, O., Lopes, M.M., de, A., 2013. Fisiologia e Tecnologia Pós Colheita do Pédúnculo do Cajueiro. Embrapa Agroindústiria Trop. 3, 1–30
- Mozaffarian D, Hao T, Rimm EB, Willett WC, Hu FB (2011). Changes in diet and lifestyle and long-term weight gain in women and men. N Engl J Med.;364: 2392–2404.
- Mukherjee PK, Nema NK, Maity N, Sarkar BK (2013). Phytochemical and therapeutic potential of cucumber. Fitoterapia 84:227-236.
- Rab, A., Rehman, H., Haq, I., Sajid, M., Nawab, K., Ali, K., 2013. Harvest stages and precooling influence the quality and storage life of tomato fruit. J. Anim. Plant Sci. 23, 1347– 1352.
- Shiekh RA, Malik MA, Al-Thabait SA, Shiekh WA (2013). Review, Chitosan as a Novel Edible Coating for Fresh Fruits. Food Sci. Technol. Res. 19(2):139-155.
- Teruel, B., Kieckbusch, T., Cortez, L., 2004. Cooling parameters for fruits and vegetables of different sizes in a hydrocooling system. Sci. Agric. 61 (6), 655–658. https://doi. org/10.1590/S0103-90162004000600014.
- Thirupathi V, Sasikala S, Kennedy ZJ (2006) Preservation of fruits and vegetables by wax coating. Science Tech Enterpreneur.
- Tokarskyy, O., Schneider, K.R., Berry, A., Sargent, S.A., Sreedharan, A., 2015. Sanitizer applicability in a laboratory model strawberry hydrocooling system. Postharvest Biol. Technol. 101, 103–106. https://doi.org/ 10.1016/j.postharvbio.2014.12.004.
- Tsuchida, H., Kozukue, N., Han, G., Choi, S., Levin, C. E., & Friedman, M. (2010). Low temperature storage of cucumbers induces changes in the organic acid content and in citrate synthase activity. Postharvest Biology and Technology, 58, 129–134.
- Valero, D., Serrano, M. (2010). Postharvest Biology and Technology for Preserving Fruit Quality. Boca Raton: CRC press-Taylor and francis.
- Wang, Y., Long, L.E., 2015. Physiological and biochemical changes relating to postharvest splitting of sweet cherries affected by calcium application in hydrocooling water. Food Chem. 181, 241–247. https://doi.org/10.1016/ j.foodchem. z2015.02.100.
- Zhu X, Wang QM, Cao JK, Tainong CV, Jiang WB (2008). Effects of chitosan coating on postharvest quality of mango (*Mangifera indica* L.) fruits. J. Food Process Preserv. 32:770-784.

# المعالجة المائية للخيار وعلاقته بخصائص الجودة أثناء التخزين البارد

سعيد فتحى السيسى \*، أحمد توفيق طه و محمد نبيه عمر

قسم الهندسة الزراعية والنظم الحيوية - كلية الزراعة - جامعة المنوفية

في معظم البلدان ، تعتبر خسلار الفلكهة والخضروات خلال عملية مابعد الحصد مصدر قلق كبير لتجار الفلكهة والمزارعين والمستهلكين. لذا فإن الهدف من هذا العمل هو در اسة تأثير المعالجة المبر دة للخيار "HY" قبل وضعه في غرفة التبريد وتأثير نلك على خواصه. يتوافق نظلم "HY" بوضع الخيل في الماء البارد عند "4 درجات مئوية" بنسبة ثلاث وحدات من كلمة الماء إلى وحدة كلمة واحدة من الجايد ووحدة واحدة من كلمة الخيلر (1: 1). حيث تم تخزين الخيلر المبرد "HY" وغير المبردة بلماء (الكاثرول، CR) في غرفة التبريد تحت درجات حرارة (0.5 0.0 و 0.10 درجة مئوية) و عند الرطوبة النسبية "90±5." وقد ات تخزين "0.0: 0.6 /0.0 و 10.0 و و.0 ويوها الجلير والحجم، الصلابة، الكلمة، معاملات اللون والمواد الصلبة الذائية الكلية (3CT) كاهم العوامل التي تؤثر على جودة الخبار أثناء التربيد. أظهرت النتائج وجود فروق ذات دلالة إحصائية عالية بين جميع المعاملات ومتوسطات جميع اللون والمواد الصلبة الذائية الكلية (3CT) كاهم العوامل التي تؤثر على جودة الخبار أثناء التربيد. أظهرت النتائج وجود فروق ذات دلالة إحصائية عالية بين جميع المعاملات ومتوسطات جميع التون والمواد الصلبة الذائية الكلية (3CT) كاهم العوامل التي تؤثر على جود فراق التراد (0.3 -0.0). من ناحية أخرى، وحد لأنه لا يوجد فروق معوية التحديدات السابقة مثل التغير في كل من قطر الخيار، الطول، الحجم، الصلابة، الفقد في الكلمة، "لكلة، الكلمة العن إلى ين تعاعلات جميع المعاملات ومتوسط الفقد في الكلمة، والفة رحية الالغة، "STT" ومعاملات اللون (1.6 م الو 0.6 من العلي الغى لي حرجات المولي الحديدات الم تنهين التغير في كل من قطر الخيار، الطول، الحجم، الصلابة، الفقد في الكلمة، والخارجية والارجم). حقائق العلم وعرب معاملات ومتوسطات جميع بين تعاعلات جميع المعاملات ومتوسط الفقد في الكلمة وبعض معاملات اللون "له" (الداخية والخارجية) و"ا" (الخارجي). وت الكلمة والقطر والطول والحجم بالمقارنة مع طريقة "ST" وقر قالي الخلي و الخارجية والخارجية) و"ا" (الخارجي). وقوق اللون اللي الي التولي قال على تم تحقية مع ملابة التولي على صلابة وفرق اللون الكلي "كم الحجم، الصلابة والفقد في الكلمة والقطر والطول والحجم بالمقارنة مع طريقة "ST" النسبة المنوية ألم التولي على صلابة وفرق اللون الكلي "ST" ألم من الخلي عي "ST" ألم ملابة التلي الي علي التولي والعول والعول و