Egyptian Journal of Agricultural Research

ORIGINAL ARTICLE

Thermal and photolysis degradation of three profenofos formulations

Ismail, I. Ismail and Nasr Sobhy Khalil

Pesticides Analysis Research Department, Central Agricultural Pesticides Laboratory, Agricultural Research Center, Dokki, Giza, Egypt.

Abstract

Three commercial profenofos emulsifiable concentrate (EC) formulations 720 g/l (72% w/v) currently applied in Egypt from three different companies were studied for the effect of sunlight exposure and storage on the stability of profenofos and its relevant impurity 4-bromo-2-chlorophenol content. Exposure to sunlight and storage for more than 14 days at 54 \pm 2 °C indicated various degradation effects on profenofos content and increase the formation of its impurity 4-bromo-2-chlorophenol. Identification of profenofos content and degradation products were determined using GC–FID and GC-MS. From the obtained results the storage of profenofos at 54 \pm 2 °C at intervals 28, 42, 56 and 70 days showed serious effects on the degradation rate of profenofos and increase the rate of formation of 4-bromo-2-chlorophenol compared to exposure to sunlight for all profenofos formulations under study. The results showed variable rate of degradation of profenofos and the amount of its relevant impurity 4-bromo-2-chlorophenol for all samples sources under investigation. Analysis after storage using GC-MS identified three degradation products: 4-bromo-2-chlorophenol, O-ethyl-O-(2-chloro-4-bromo-phenyl)-phosphate and O-(4-bromophenyl) O-ethyl S-propyl phosphorothioate.

Keywords: Profenofos, 4-bromo-2-chlorophenol, Degradation, Impurities, GC-MS.

INTRODUCTION

Profenofos (*O*-4-bromo-2-chlorophenyl *O*-ethyl *S*-propyl phosphorothioate) an organophosphorus insecticide, its label classification according to the Globally Harmonized System (GHS) is danger product, Harmful if swallowed and in contact with the skin, Class II moderately hazard (WHO, 2009). Profenofos showed highly toxicity to fish and macro-invertebrates (Akerblom, 2004), it inhibits and effect on acetylcholinesterase (Fukuto, 1990), also causing toxicity to humans (Costa *et al.*, 2008). The USA Environmental Protection Agency (USEPA) and research projects reported that profenofos is considered a strong and predictable contaminant in aquatic and terrestrial ecosystems (Jabbar *et al.*, 1993; Safiatou *et al.*, 2007; USEPA, 2006), and its residues have been found in foods and vegetables (Parekh *et al.*, 1994; Radwan *et al.*, 2005). In Egypt, profenofos has been classified as a restricted use pesticide (RUP) sprayed only on cotton crop for the management of cotton bollworm insects, and the use is through the Ministry of Agriculture and in specific required quantities (APC, 2020).

Profenofos degraded rapidly than chlorpyrifos through photodegradation by sunlight and UV-rays (Ali and Lamia, 2018). The degradation of profenofos in cotton crop leads to broken of O-P bond to form 4-bromo-2-chlorophenol, then conjugate with glucose (Capps *et al.*, 1996). The metabolic degradation of profenofos in plants, animals and soils are similar and occur via hydrolysis to give 4-bromo-2-chlorophenol which is then conjugated by many enzymatic reactions (JMPR, 2008). 4-bromo-2-chlorophenol is the main degradation product of profenofos and it can be formed via photolysis (Burkhard and Guth, 1979) and biodegradation (Talwar and Ninnekar, 2015). According to (FAO, 1998) the 4-bromo-2-chlorophenol is the main relevant impurity in profenofos due to its high toxicity compared to profenofos and its maximum limit should not be higher than 1% of profenofos content.

In the current study, three commercial profenofos (EC) formulations 720 g/l were investigated for the effect of sunlight exposure and storage at 54 \pm 2 °C for different intervals 0, 14, 28, 42, 56 and 70 days on the stability of profenofos content and formation of its its degradation product 4-bromo-2-chlorophenol. The choice of these intervals depended on the degradation products produced after the accelerated storage at 54 \pm 2 °C for 14 days according to FAO specifications. The identification and determination of profenofos content and its degradation products were confirmed using gas chromatography equipped with flame ionization detector (GC–FID) using external standard and gas chromatography mass spectrometer (GC-MS).

MATERIALS AND METHODS

Chemicals

Analytical standard of profenofos and 4-bromo-2-chlorophenol were obtained from Sigma Aldrich with 99% purity for both of them. The commercial formulations of profenofos 720 g/l EC were obtained from three different companies in Egypt (source I, II and III). Methanol HPLC Grade (Merck) was used.

Chemical structure of profenofos is shown in Fig. 1.

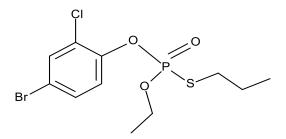


Fig. 1. Chemical structure of profenofos

Accelerated storage procedures (CIPAC MT 46, 1995)

Emulsifiable concentrate formulations of profenofos 720 g/l were placed in bottles (about 50 ml). These bottles were divided into two groups and subjected to different treatments

350 Egypt. J. Agric. Res., (2020), 98 (2), 348-358

as follows: The first group was exposed to storage at 54 ± 2 °C for different intervals 0, 14, 28, 42, 56, and 70 days, while the second group was exposed to sunlight for the same intervals. Samples from the two tested groups were subjected to evaluate the stability of each formulation.

Preparation of samples:

1. Profenofos Standard Preparation

Weight 10 mg of profenofos analytical standard of the known purity into a 25 ml grade (A) measuring flask, dissolve and complete with methanol.

Sample Preparation

A specific weight equivalent 10 mg of profenofos analytical standard was taken from each formulation and transferred into 25 ml grade (A) measuring flask and complete with methanol.

2. 4-bromo-2-chlorophenol Standard Preparation

Ten mg of 4-bromo-2-chlorophenol analytical standard was weighed into a 25 ml grade (A) measuring flask, dissolve and complete to volume with methanol.

Sample Preparation

One gm from the formulation sample of profenofos was weighed into a 25 ml grade (A) measuring flask, dissolve and complete to volume with methanol.

Identification and determination of profenofos and its impurity 4-bromo-2-chlorophenol 1. Gas Chromatography Determination

The procedures were according to CIPAC 461/TC/M/-(1996), using Agilent 7890B gas chromatograph with autosampler 7693. The conditions of GC were as follows: Column capillary column HP-50+ (30 m x 0.53 mm I.D., 1 µm film thickness) held at 120 °C for 1 min, then ramp 20 °C /min to 260 °C and Temperature program kept at that temperature for 2 min. Detector FID at 250 °C Injector 250 °C with splitless mode Carrier Gas Nitrogen 8 ml/min. Flow rate The injection volume $1 \mu l$ **Retention times** 4-bromo-2-chlorophenol: 3.725 min. Profenofos : 9.250 min.

2. GC-MS analysis and determination

The procedures were performed using GC-MS, model Aglient 7890B gas chromatograph equipped with 5977 A MSD, with a fused silica capillary column HP-5MS(30 m x 0.25 mm x 0.25 μ m film thickness). Carrier gas used was helium with 1.0 ml/min pulsed split mode. The injection volume was 1 μ l, temperature program was held at 50 °C for 0.5 min, then ramp 10 °C /min to 190 °C for 1 min. followed by ramp 10 °C /min to 300 and held for 2 min (total run time 28.5 min). The injector temperature was set at 280 °C. The mass spectra were identified using Wiley mass spectral data base Library.

3. Kinetic study

According to (FAO, 1998) the content of profenofos after storage should not be lower than 95% relative to the content of profenofos before storage. Shelf life of profenofos was calculated according to (Moye et al., 1987) and (Anderson and Scott 1991).

 t_{95} for profenofos = 0.0513/K

$$\mathbf{K} = (1/t_x) \operatorname{Ln} (a/b_x)$$

Where, t_{95} = the time required to reach 95% of the initial profenofos concentration.

K = rate of degradation

0.0513 = Ln (0.95)

a = initial concentration

 $t_x = time in days$

 $b_x = concentration at x time$

RESULTS AND DISCUSSION

1. Effect of storage on stability of profenofos 720 g/l EC content and the amount of impurity 4-bromo-2-chlorophenol.

Table 1 and Fig. 2 showed the effect of storage at 54 ± 2 °C for different intervals 0, 14, 28, 42, 56, and 70 days on stability of the three commercial profenofos formulations. The data of the three samples showed that no significant differences in profenofos and its impurity content before and after storage for 14 days at $54^{\circ}C \pm 2^{\circ}C$, suggesting that the formulation is stable at $54^{\circ}C \pm 2^{\circ}C$ for 14 days where percentage of active ingredient were within recommended specifications. Increase period of storage, showed a significant increase in the rate of degradation for all sources and the loss percentages increased to reach 7.24, 9.45 and 10.02%, also shelf-lives were decreased to 46.64, 36.64 and 34.20 days for sources I, II, and III, respectively. Data presented in Table 1 showed the effect of storage on the amount of 4-bromo-2-chlorophenol at $54 \pm 2^{\circ}C$ for the different interval of study. The amount of 4-bromo-2-chlorophenol in profenofos samples is 1% of profenofos content, and the results showed that the amount of 4-bromo-2-chlorophenol in profenofos samples is 1% of profenofos content, and the

and 0.80% for source I, II, and III, respectively, and there was a significant increase in the amount of 4-bromo-2-chlorophenol after storage after 14 days and the amount of 4-bromo-2-chlorophenol increased to 2.97, 3.37 and 4.12 percentage for sources I, II, and III respectively as these values higher than the maximum allowed limits after storage for all sources. Profenofos was less stable after storage at 54 ± 2 °C than exposure to sunlight for the intervals of study. The data in Table 2 and Fig. 3 showed the effect of storage on the chemical stability of three commercial profenofos formulations and the amount of 4-bromo-2-chlorophenol after exposure to sunlight. The results indicated that the loss percentages at 70 days were found to be 5.48, 6.29 and 7.20%, and also the shelf-lives were 64.13, 57 and 46.64 days for source I, II, and III respectively. Also, there was an increase in the amount of 4-bromo-2-chlorophenol after exposure to sunlight for 70 days and the amount of 4-bromo-2-chlorophenol after exposure to sunlight for 70 days and the amount of 4-bromo-2-chlorophenol after exposure to sunlight for 5.48, 6.29 and 3.07 for sources I, II, and III respectively. The obtained results showed that the amount of 4-bromo-2-chlorophenol after exposure to sunlight for 70 days and the amount of 4-bromo-2-chlorophenol increased to reach 1.99, 2.79 and 3.07 for sources I, II, and III respectively. The obtained results showed that the amount of 4-bromo-2-chlorophenol was more than the maximum allowed limits after storage for all sources.

The previously mentioned results clearly showed that the rate of degradation of the three profenofos formulations under investigation and the amount of impurity were influenced by long period of storage at 54 \pm 2 °C as well as exposure to sunlight. There is no significance difference in the rate of degradation for all profenofos formulations and the amount of 4bromo-2-chlorophenol except profenofos from source III, as it was observed that the rate of degradation was faster, and its stability was less than other sources of profenofos and the amount of 4-bromo-2-chlorophenol was greater than other sources, however, these results of being affected by many factors such as manufacturing process, sources of starting materials, adjuvants, chemical structure, exposure to air, light, and elevated temperature, and also hydrolysis. So, all these factors can affect on the degradation of profenofos which leads to increase the amount of 4-bromo-2-chlorophenol. Much interest to note that the storage of profenofos at 54 \pm 2 °C for 70 days showed serious effect on the degradation rate of profenofos and increase the rate of formation of 4-bromo-2-chlorophenol as compared to exposure to sunlight. Our findings are in harmony with (Ali and Lamia, 2018) they reported that profenofos degraded rapidly than chlorpyrifos after exposure to heat and sunlight, also the obtained results compatible with several investigators (Burkhard and Guth, 1979) and (Liu et al., 2019) reported that 4-bromo-2-chlorophenol is the main degradation product of profenofos and it can be formed via photolysis and hydrolysis (Capps et al., 1996).

2. Identification of the degradation products of profenofos by GC-MS

To identify the degradation products of profenofos formulations, samples were analysed before and after storage using GC-MS. Results from GC-MS analysis Table 3 detected the following degradation products i.e, profenofos 374 [M⁺], 4-bromo-2-chlorophenol 208 [M⁺], O-ethyl-O-(2-chloro-4-bromo-phenyl)-phosphate $314[M^+-1]$ and O-ethyl S-propyl phosphorothioate 339 [M⁺].

According to the nature of profenofos chemical structure, it contain O-P bond, this bond easily cleavage leads to the formation of 4-bromo-2-chlorophenol. Profenofos can be easily degraded to 4-bromo-2-chlorophenol m/z 208 by hydrolysis and photolysis and that by cleavage the phosphorothioate ester bond (**Burkhard and Guth, 1979; Capps** *et al.*, **1996;**

Zamy *et al.*, 2004 and Liu *et al.*, 2019), also Profenofos can be degraded after storage via hydrolysis and photolysis to form O-ethyl-O-(2-chloro-4-bromo-phenyl)-phosphate m/z, 314 [M⁺-1] (JMPR, 2008), moreover from analysis of our samples using GC-MS found that the characteristic ion at m/z, 339 was molecular ion of O-(4-bromophenyl) O-ethyl S-propyl phosphorothioate which it can be formed by loss of a chlorine atom from profenofos.

Storage Periods (Days)	Source I			Source II			Source III		
	Profenofos content (w/v) %	Loss %	4-bromo-2- chlorophenol (%of profenofos)	Profenofos content (w/v) %	Loss %	4-bromo-2- chlorophenol (%of profenofos)	Profenofos content (w/v) %	Loss %	4-bromo-2- chlorophenol (%of profenofos)
0	71.91*	0	0.784**	71.84	0	0.768	71.98	0	0.80
14	71.20	0.987	0.838	71.40	0.612	0.859	71.28	0.972	0.894
28	70.40	1.42	1.11	70.24	2.23	1.17	70.20	2.47	1.33
42	68.53	4.70	1.85	68.14	5.15	2.12	68.09	5.40	2.86
56	67.53	6.09	2.44	67.23	6.42	2.85	66.79	7.21	3.40
70	66.70	7.24	2.97	65.05	9.45	3.37	64.77	10.02	4.12
t ₉₅ (days)	46.64***			36.64			34.20		

Table (1): Thermal degradation of three profenofos formulations stored at at 54 ± 2 °C for 70 days.

* Samples before and after storage stability test analyzed together to reduce the analytical error.

** Maximum level of 4-bromo-2-chlorophenol in tested samples = 1% of profenofos content.

***The time required to reach 95% of the initial profenofos content.

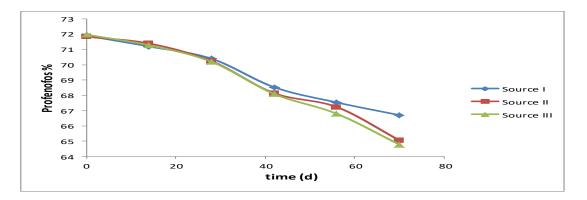


Fig. (2). Effect of storage stability on Profenofos 720 g/l EC (72 % (w/v)) from three different manufactured sources at 54 ± 2 °C.

Storage Periods (Days)	Source I			Source II			Source III		
	Profenofos content (w/v) %	Loss %	4-bromo-2- chlorophenol (%of profenofos)	Profenofo s content (w/v) %	Loss %	4-bromo-2- chlorophenol (%of profenofos)	Profenofo s content (w/v) %	Loss %	4-bromo-2- chlorophenol (%of profenofos)
0	71.91*	0	0.784**	71.84	0	0.768	71.98	0	0.80
14	71.53	0.52 8	0.801	71.15	0.960	0.822	71.18	1.11	0.833
28	70.82	1.52	1.07	70.78	1.48	1.25	70.59	1.93	1.49
42	69.61	3.20	1.35	69.42	3.37	1.61	69.01	4.13	1.99
56	68.89	4.20	1.81	68.61	4.50	1.91	68.34	5.06	2.30
70	67.97	5.48	1.99	67.32	6.29	2.79	66.80	7.20	3.07
t ₉₅ (days)	64.13***			57			46.64		

Table (2): Photolysis of three profenofos formulations (720 g/l EC) exposed to sunlight for 70 days.

* Samples before and after storage stability test analyzed together to reduce the analytical error.

** Maximum level of 4-bromo-2-chlorophenol in tested samples = 1% of profenofos content.

***The time required to reach 95% of the initial profenofos content.

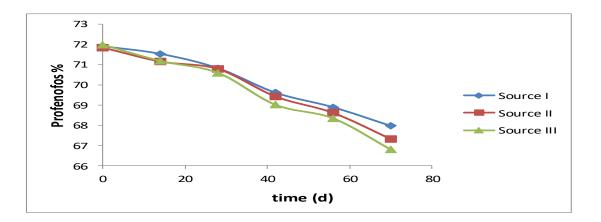
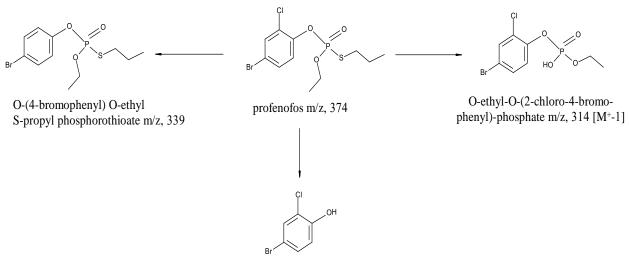


Fig. (3). Effect of storage stability on profenofos 720 g/l EC (72 % (w/v)) from three different manufactured sources in sunlight.

Structure	RT(min)	Characteristic ions (m/z)
Br O S	27.58	[M] ⁺ =374,339,208,139,97 profenofos
CI OH Br	15.43	[M] ⁺ =208,172,156,77 4-bromo-2-chlorophenol
Br HO O	25.27	[M] ⁺ =314[M ⁺ -1], 286, 207,172,93 O-ethyl-O-(2-chloro-4- bromo-phenyl)-phosphate
Br O S	26.15	[M] ⁺ =339,295,266,172,93,77 O-(4-bromophenyl) O-ethyl S-propyl phosphorothioate

Table (3). Identification of the degradation products of profenofos by GC-MS

All the previous reactions can be explained in the Fig. 4 where shows the possible degradation pathways of profenofos.



4-bromo-2-chlorophenol m/z, 208

Fig (4). The possible degradation pathways of profenofos after storage.

CONCLUSIONS

Profenofos was affected by storage at 54 \pm 2 °C for more than 14 days compared to exposure to sunlight which caused an increase in the rate of degradation and the amount of its impurity 4-bromo-2-chlrophenol. Profenofos can be degraded via hydrolysis and photolysis to some degradation products and the main degradation product of profenofos is 4-bromo-2-chlrophenol. There are many factors affected on the quality of profenofos formulation such as the manufacturing process, sources of technical materials, using different types of adjuvants and long period of storage in bad conditions.

REFERENCES

- Akerblom, N.; 2004. Agricultural pesticide toxicity to aquatic organisms: A literature review, Research Report No. 16 of Department of Environmental Assessmen, Swedish University of Agricultural Sciences, Sweden.
- Ali, A.M.; Lamia, R.; 2018. Thermal and Photodecomposition of Chlorpyrifos and Profenofos Insecticides. Curr. Sci. Int., 7(3): 419-422.
- Anderson, G.; Scott, M.; 1991. Determination of product shelf life and activation energy for five drugs of abuse. Clin. Chem.; 37(3): 398-402.
- APC; 2020. Agricultural Pesticide Committee, Ministry of Agriculture and Land Reclamation Egypt.
- Burkhard, N.; Guth, J.A.; 1979. Photolysis of organophosphorus insecticides on soil surfaces. Pestic. Sci., 10: 313–319.

- Capps, T.M.; Barringer, V.M.; Eberle, W.J.; Brown, D.R.; Sanson, D.R.; 1996. Identification of a unique glucosylsulfate conjugate metabolite of profenofos in cotton. J. Agric. Food Chem., 44: 2408–2411.
- **CIPAC MT 46; 1995.** Collaborative International Pesticides Analytical Council (CIPAC); Accelerated Storage Procedure; Vol., F, p. 148-151.
- CIPAC 461/TC/M/-; 1996. Profenofos Technical; Vol., H, p. 222-227.
- Costa, L.G.; Cole, T.B.; Jansen, K.L.; Furlong, C.E.; 2008. Paraoxonase (pon1) and Organophosphate Toxicity (Mackness B, ed.). The Netherlands: Springer Press. 209–220.
- FAO; 1998. Profenofos Specifications and Evaluations.
- **Fukuto, T.R.; 1990.** Mechanism of action of organophosphorus and carbamate insecticides. Environmental Health Perspectives, 87: 245–254.
- Jabbar, A.; Zafar, S.M.; Parveen, Z.; Mubarik, A.; 1993. Pesticide residues in cropland soils and shallow groundwater in Punjab Pakistan. Bulletin of Environmental Contamination and Toxicology, 51(2): 268–273.
- JMPR; 2008. Joint FAO/WHO Meeting on Pesticide Residues. Evaluations, Part I Residues. <u>http://www.fao.org/fileadmin/templates/agphome/documents/Pests_Pesticides/JMPR/2008</u> <u>JMPR_Evaluations.pdf</u>. Profenofos (171), p. 1375-1456.
- Liu, X.; Zhan, Y.; Zhang, Z.; Pan, L.; Hu, L.; Liu, K.; Zhou, X.; Bai, L.; 2019. Photocatalytic Degradation of Profenofos and Triazophos Residues in the Chinese Cabbage, Brassica chinensis, Using Ce-Doped TiO2. Catalysts, 9: 294.
- Moye, H.A.; Malagodi, M.H.; Yoh, J.; Leibee, G.L.; Ku, C.C; Wislocki, P.G.; 1987. Residues of avermectin B1a rotational crops and soils following soil treatment with (C14) avermectin B1a. J. Agric. Food Chem.; 35:859-864.
- Parekh, N.R.; Suett, D.L.; Roberts, S.J.; Welch, S.J.; 1994. Rapid degradation of the triazinone herbicide metamitron by a *Rhodococcus* sp. isolated from treated soil. Journal of Applied Bacteriology, 77(5): 467–475.
- Radwan, M.A.; Abu-Elamayem, M.M.; Shiboob, M.H.; Abdel, A.; 2005. Residual behavior of profenofos on some field-grown vegetables and its removal using various washing solutions and household processing. Food and Chemical Toxicology, 43(4): 553–557.
- Safiatou, B.D.; Jean, M.C.; Donald, E.M.; 2007. Pesticide residues in soil and water from four cotton growing areas of Mali, West Africa. Journal of Agriculture, Food and Environmental Sciences, 1(1).
- **Talwar, M.P.; Ninnekar, H.Z.; 2015.** Biodegradation of pesticide profenofos by the free and immobilized cells of Pseudoxanthomonas suwonensis strain HNM. J. Basic Microb., 55: 1094–1103.
- **USEPA (United States Environmental Protection Agency), 2006.** Memorandum on Finalization of Interim Reregistration Eligibility Decisions (IREDs) and Interim Tolerance Reassessment and Risk Management Decisions (TREDs) for the Organophosphate Pesticides. Washington DC, USA.
- WHO; 2009. The WHO Recommended Classification of Pesticides by Hazard and Guidelines to Classification.<u>https://apps.who.int/iris/bitstream/handle/10665/44271/9789241547963_eng.pdf</u>?
- Zamy, C.; Mazellier, P.; Legube, B.; 2004. Phototransformation of selected organophosphorus pesticides in dilute aqueous solutions. Water Research 38: 2305–2314.

الملخص العربي

الانهيار الحراري والضوئى لثلاثة مستحضرات من مبيد البروفينفوس اسماعيل ابراهيم إسماعيل، ونصر صبحي خليل المعمل المركزى للمبيدات - مركز البحوث الزراعية - الدقى - جيزه – مصر

في هذا العمل تمت الدراسة على ثلاثة مستحضرات تجارية من المبيد الحشرى بروفينفوس 720 جم مادة فعالة/ لتر من المبيد، تم تجميعها من ثلاثة مصادر (شركات مختلفة) فى مصر وذلك لدراسة ثبات مبيد البروفينفوس بالاضافة الى تكوين الشائبة المصاحبة 4-برومو-2-كلوروفينول بعد التخزين عند 54 ± 2 م والتعرض الي الشمس لفترات مختلفة. تم التعرف على محتوي مبيد البروفينوفوس و بعض نواتج التكسير بعد التخزين باستخدام جهازي GC/ TJ – GC وGC/MJ. من النتائج المتحصل عليها كان هناك تأثير خطير للغاية على ثبات البروفينفوس بعد التخزين عند 54 ± 2 م من النتائج المتحصل عليها كان هناك تأثير خطير للغاية على ثبات البروفينفوس بعد التخزين عند 54 ± 2 م الم و عند فترات 28, 42, 56 و 70 يوم من التخزين وذلك بزيادة معدل انهياره وزيادة معدل تكون شائبته المصاحبه 4-برومو-2-كلوروفينول وذلك بالمقارنة بالتعرض الي الشمس لجميع المستحضرات قيد البحث . ووجد ايضا هناك تباين فى معدلات الانهيار وزيادة محتوى الشائبة للثلاثة مستحضرات قيد البحث . ووجد ايضا باستخدام جهاز Miraco على ثلاثة نواتج تكسير

- 4-bromo-2-chlorophenol .
- ب. O-ethyl-O-(2-chloro-4-bromo-phenyl)-phosphate
- ج. O-(4-bromophenyl) O-ethyl S-propyl phosphorothioate