
Provided for non-commercial research and education use.

Not for reproduction, distribution or commercial use.



Egyptian Academic Journal of Biological Sciences is the official English language journal of the Egyptian Society for Biological Sciences, Department of Entomology, Faculty of Sciences Ain Shams University.

C. Physiology & Molecular Biology journal is one of the series issued twice by the Egyptian Academic Journal of Biological Sciences, and is devoted to publication of original papers that elucidate important biological, chemical, or physical mechanisms of broad physiological

significance. www.eajbs.eg.net

Citation: Egypt. Acad. J. Biolog. Sci. (C. Physiology and Molecular biology) Vol. 10(1) pp. 127-138 (2018)

Egypt. Acad. J. Biolog. Sci., 10(1): 127-138 (2018)



Egyptian Academic Journal of Biological Sciences C. Physiology & Molecular Biology ISSN 2090-0767 www.eajbs.eg.net



Association Between Caffeinated Beverages, Body Mass Index, And Academic Stress in Medical Students of Hail University - A Cross-Sectional, Questionnaire-Based Study

Abdullah M. Aljarboa, Majed A. Al Ghassab, Nawaf K. Almuzaini, Adeeb N.Alshammari, Sasikumar Dhanarasu* and Samir Qiblawi

Department of Biochemistry, College of Medicine, University of Hail, Hail, Kingdom

of Saudi Arabia.

E-mail : drdskumar31@yahoo.com

ARTICLE INFO

Article History Received: 2/4/2018 Accepted: 25/4/2018

Keywords:

Caffeinated beverages, body mass index, academic stress and academic performance

ABSTRACT

Background: Medical students are exposed to high academic stress and many of these students consume caffeinated beverages to enhance their performance. Short-term effects of caffeine consumption include enhanced mood and alertness. A lot of research was done on the association between caffeinated beverages consumption and its effect on academic load and stress, but there is no data concerning the students' perception of Hail University, especially medical students. The current study aimed to present cross-sectional data from the different educational level to investigate associations between caffeinated beverages, BMI, academic performance and stress in medical students of Hail University. **Methodology:** This study was conducted with medical students (both male and female) at University of Hail between 2nd March 2018 and 18th March 2018. Data was collected using a self-reported questionnaire

from 258 students. The questions included were about demographics, types. and number of cups per day of caffeine consumption and reasons for consuming. Academic stress and load on a five-point scale and also asked the effects and satisfaction of caffeinated beverages.

Results: The participation rate was 73.26%. The sample included 36 (19%), 32 (16.9%), 27 (14.3%), 54 (28.6%), 19 (10.1%) and 21 (11.1%) of 1st, 2nd, 3rd, 4th, 5th and 6th year students respectively. The subjects were aged between 18 and 29 years [90 (47.6%) male and 99 (52.4%) female]. Comparatively black coffee, Arabian coffee and tea have more than other types of beverages and also these were high in obese students compare with other caffeinated beverages.

Overall most of the students' feel their self-perceived academic load were average (45.5%) or above average (29.1%). Academic stress with drinking more caffeinated beverages were reflected in academic performance. Increased caffeinated beverages drinking showed with increased effects of their anxiety and academic performance.

Conclusion: The prevalence of caffeinated beverage consumption was high with black coffee and Arabian coffee being the most frequently consumed of the beverages. Caffeinated beverages consumption, particularly, increased in academic stress and were used mainly to academic performance.

Citation: Egypt. Acad. J. Biolog. Sci. (C. Physiology and Molecular biology) Vol. 10(1) pp. 127-138 (2018)

INTRODUCTION

The consumption of caffeinated beverages is known to be a coping strategy used by college students in the management of stressful academic situations [Lazarus 1993; Thoits 1995]. Medical students are exposed to high academic stress [Banerjee I et al 2015] and many of these students consume energy drinks to enhance their performance [Attila S and Cakir B 2011]. Energy drinks are carbonated nonalcoholic beverages, which generally consist of caffeine. taurine. carbohydrates, amino acids, vitamins and vegetable extracts [Higgins JP et al 2010]. Caffeine is an alkaloid found in various plant constituents, such as coffee, cocoa beans, and tea leaves. Caffeine intakes from all sources up to 400 mg per day consumed throughout the day do not give rise to safety concerns for healthy adults [EFSA NDA Panel 2015].

Moderate caffeine intake has an awakening effect improving alertness and reducing fatigue by stimulating the nervous system [Griffiths RR et al 2003; Ferre S 2008]. When caffeine is absorbed, it reaches to the bloodstream in 20-45 minutes [Liguori A 1997] and is rapidly excreted with the half-life of 4-6 hours [Denaro CP and Benowitz NL 19911. In the general population. negative effects of caffeine are usually observed in relation to excessive intake. At extremely high doses its consumption can induce a condition known as 'caffeinism'. Symptoms include anxiety, nervousness. restlessness, insomnia, psychomotor agitation, excitement. dysphoria and a rambling flow of thoughts and speech [Gilliland and Andress 1981; Greden, 1974], which have been considered to mimic a clinical picture known as 'mixed mood state' [Lara 2010]. Also it may lead to decreased sleep hours and academic performance [Pattison S 2016]. Recent studies have shown that a chemical name acrylamide is carcinogenic and it is found

in any coffee treated thermally including Arabic coffee and tea also [Mohammad RK *et al* 2017]. On the other hand, there are beneficial effects of caffeine, including increased alertness, stimulating the central nervous system and delaying fatigue [Laura A. Smith 2012].

Energy drinks containing more caffeine than coffee and cola can cause attention problems, headache, anxiety, overexcitement insomnia, and hyperactivity and may even fatal when it is excessively taken or drunk with alcohol [Substance Abuse and Mental Health Services Administration 2013; Rath M 2012]. Energy drinks are offered as enhancers of alertness, physical ability and cognitive enhancement [Babu KM et al 2008]. Most consumers are teenagers and young adults [Attila S and Cakir B 2011; Malinauskas BM 2007]. University medical, sports and art students are more likely to consume these beverages [Attila S and Cakir B 2011; Reid SD et al 2014]. Short-term effects of caffeine consumption include enhanced mood and alertness [Ferré 2008; Kaplan et al 1997; Lorist and Tops 2003], improved performance [Doherty exercise and Smith 2004], increased blood pressure [Riksen et al 2009], improved ability to remain awake and mentally alert after fatigue [Smit and Rogers 2002], faster information processing speed and reaction time and heightened awareness and attention [Cysneiros et al 2007].

A lot of research was done on the association between caffeinated beverages consumption and its effect on academic load and stress [Josué LR *et al* 2013; Alimirzae R *et al* 2014], but there is no data concerning the students of Hail University, especially medical students.

MATERIALS AND METHODS Subject and Study Period:

This study was conducted with medical students (both male and female) at the University of Hail, Saudi Arabia between 2nd March 2018 and 18th March 2018. Data was collected using a self-reported questionnaire from 258 students. Of them, 69 students who either withdrew the consent or fail to complete all questionnaire were excluded from this study and a total of 189 students were included in the analyses. A relatively balanced sex ratio (47.6% male, 52.4% female) and an age range of 18–29 were observed. The study was approved by College of Medicine, University of Hail.

An expert validated questionnaire was developed for this study. The questions included were about demographics (Gender, Height, Weight, Educational level), types and the number of cups per day of caffeine consumption (Type of beverage like Black Coffee, Arabian Coffee, Tea, Hot Chocolate, energy drinks and Soft drinks) and reasons for consuming. In addition to this. participants were then asked to state how frequently they had perceived academic stress and load on a five-point scale (1=Verv Low, 2=Below Average, 3=Average, 4=Above Average, 5=Very High), though no clinical evaluations were made. They were also asked the effects and satisfaction of caffeinated beverages.

Statistical Analysis

Statistical analyses were conducted using IBM SPSS statistical software ver. 23.0 (IBM Co., Armonk, NY, USA). The subjects were divided into 4 groups according to caffeine intake and BMI. Pearson's chi-square test for nominal variables and analysis of variance test and Scheffe's test for continuous variables were used to compare the characteristics of each group. To evaluate the relationship of caffeine intake with BMI, self-perceived academic load and stress level with 95% confidence interval were calculated using logistic regression analysis. A p-value <0.05 was considered to indicate statistical significance.

RESULTS

Overall, 258 students were solicited and 189 of them completed the questionnaire. The participation rate was 73.26%. The sample included 36 (19%) 1st year students, 32 (16.9%) 2nd year students, 27 (14.3%) 3rd year students, 54 (28.6%) 4th year students, 19 (10.1%) 5th year students and 21 (11.1%) 6th year students. The subjects were aged between 18 and 29 years. They included 90 male (47.6%) and 99 female (52.4%) students.

Table 1 shows the BMI with age of caffeinated beverages drinking medical students. There is no significant between the age of students with their BMI. At the same time 13 students (46.4%) at the age between 18-21, 14 students (50%) at the age between 22-25 and 1 student (3.6%) at the age between 25-29 shows obese.

Age		BM	Total	p-value		
	Underweight	Normal Weight	Overweight	Obese	Totai	p-value
18-21	7 _a (53.8%)	59 _a (61.5%)	24 _a (46.2%)	13 _a (46.4%)	103 (54.5%)	
22-25	6 _a (46.2%)	37 _a (38.5%)	28 _a (53.8%)	14 _a (50.0%)	85 (45.0%)	0.145
25-29	$0_{a}(0.0\%)$	$0_{a}(0.0\%)$	$0_{a}(0.0\%)$	$1_{a}(3.6\%)$	1 (0.5%)	

Table 1: Show the BMI with age of caffeinated beverages drinking medical students (n=189)

Each subscript letter denotes a subset of BMI categories whose column proportions do not differ significantly from each other at the 0.05 level; Values are expressed as count (% within BMI).

The effects of caffeinated beverages on BMI with their educational level of both male and female students were shown in figure 1. The male medical students were high in number with overweight and obese. They were mixed with all range of their educational levels.

The number of cups of caffeinated beverages/day and BMI with different caffeinated beverages in medical students were depicted in figure 2. Findings from this cross-sectional studies (figure 2) suggest a positive trend in the relation between the intake of caffeinated beverages and overweight or obesity. Most of the students were drinking 1-2 or 3-4 cups of caffeinated beverages. Comparatively black coffee, Arabian coffee, and tea have more than other types of beverages and also these were high in obese students compare with other caffeinated beverage

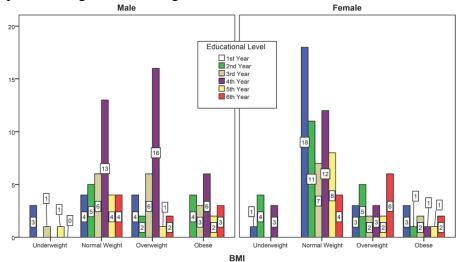


Fig. 1: Shows the effects of caffeinated beverages on BMI with their educational level of both male and female students

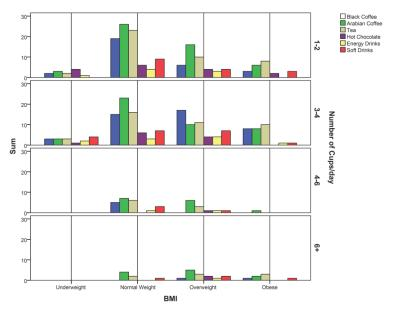


Fig. 2: Indicates the number of cups of caffeinated beverages/day and BMI with different caffeinated beverages for medical students.

The levels of self-perceived academic load compared with BMI showed in table 2. Very high academic load (13.8%) were shown in obese students. There was no significant difference in all the range of BMI in below average students' self-perceived academic load. Overall most of the students' feel their self-perceived academic load were average (45.5%) or above average (29.1%).

Self-perceived			p-			
Academic load	Underweight	Normal Weight	Overweight	Obese	Total	valu e
Very Low	2 _a (15.4%)	3 _b (3.1%)	$2_{a, b} (3.8\%)$	$1_{a, b}(3.6\%)$	8 (4.2%)	
Below Average	$0_{a}(0.0\%)$	9 _a (9.4%)	$3_{a}(5.8\%)$	2 _a (7.1%)	14 (7.4%)	0.47 7
Average	$4_{a}(30.8\%)$	$48_{a}(50.0\%)$	21 _a (40.4%)	13 _a (46.4%)	86 (45.5%)	
Above Average	3 _a (23.1%)	26 _a (27.1%)	$18_{a}(34.6\%)$	8 _a (28.6%)	55 (29.1%)	,
Very High	$4_a(30.8\%)$	10 _b (10.4%)	8 _{a, b} (15.4%)	4 _{a, b} (14.3%)	26 (13.8%)	

Table 2: Shows the levels of students' self-perceived academic load compared with BMI (n=189).

Each subscript letter denotes a subset of BMI categories whose column proportions do not differ significantly from each other at the 0.05 level; Values are expressed as count (% within BMI).

Figure 3 and 4 shows the levels of students' self-perceived academic stress and self-perceived academic performance with caffeinated beverages in medical students. Most of the medical students feel their academic stress were very high which those have drunk more Arabian coffee, tea and black coffee. Soft drinks also showed very high compared with other levels of academic stress. These results indicate that the academic stress stimulates drinks more caffeinated beverages. Academic stress with drinking more caffeinated beverages were reflected academic performance. in Above average stress and very high academic stress showed very good and excellent academic performance respectively.

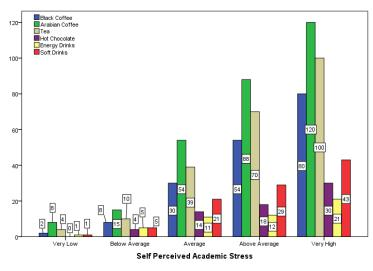


Fig. 3: Shows the levels of self-perceived academic stress with caffeinated beverages in medical students.

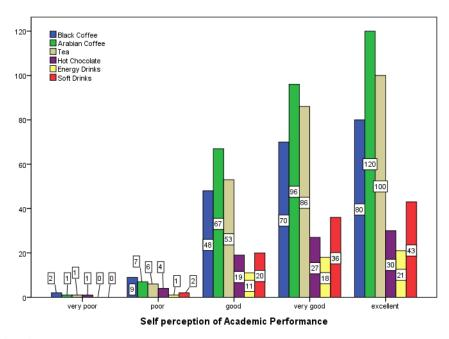


Fig. 4: Shows the levels of self-perceived academic performance with caffeinated beverages in medical students.

The effects of caffeinated beverages in BMI of medical students showed palpitation (10.57%) in normal weight students (Fig. 5). But the obese students showed palpitation (1.89%), anxiety (2.64%), increased alertness (4.53%) and enhance memory and concentration (4.53%). Increased caffeinated beverages drinking showed with increased effects of their anxiety and academic performance.

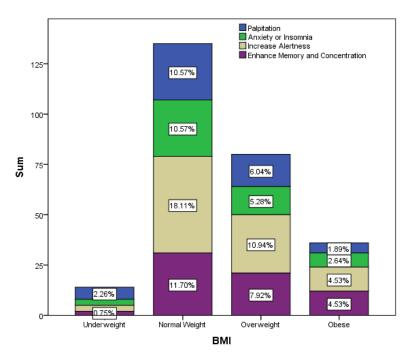


Fig. 5: Showed the effects of caffeinated beverages with their BMI of medical students

DISCUSSION

The results of the present study were able to associative between caffeinated beverages and students selfperceive their academic loads and stress levels. In addition, this study shows that the consumption of caffeinated beverages is a popular practice among this group of students. The most popular caffeinated beverages among students were black coffee and Arabian coffee and their consumption increased in periods of high stress. Similar results were found in a study conducted at two medical schools in Puerto Rico [Arce M et al 2011].

Consumption caffeinated of beverages, mostly black coffee drinks, is common among University students [McIlvain et al 2011; Brenda M Malinauskas et al 2007] and many have little knowledge of the relative caffeine content of caffeinated beverages [Mackus Marlou 2016]. Energy-drink and consumption was significantly associated with gender, in that men reported a higher consumption of energy drinks than women did. In some cases, positive effects of caffeine have been observed. The low doses have been shown to reduce anxiety and elevate mood [Haskell et al 2005; Lieberman et al 1987, 2002; Smith 2009a; Smith et al 1999]. Smith also reported that caffeine consumption was associated with reduced risk of depression compared with non-consumption in a population study [Smith 2009b].

Negative effects of caffeine on stress and mental health have also been observed. Gilliland and Andress [1981] reported higher anxiety levels in moderate and high caffeine consumers compared with abstainers in a student sample. A possible explanation for the consumption of caffeinated beverages by college students is that they are subject to constant and increasing academic loads and consequently to academic stress (figure 3, 4) [Diaz Y 2010] and they take advantage of the effects of stimulating beverages to improve academic performance [Arce M *et al* 2011]. Caffeine is the primary constituent responsible for these energizing effects [Smith HJ *et al* 2004].

Caffeine is the main component of these beverages and it is a xanthine, with effects such as GABA inhibition, phosphodiesterase modulation, ryanodine receptor activation and A2 adenosine receptor antagonism [Childs E et al 2008; Bodenmann S et al 2012] the latter action is most associated with the systemic and effects of caffeine, such local as increased alertness, hypoprosexia, wakefulness despite sleep deprivation, irritability, fatigue, headache, hallucinations, seizures. weakness, nausea, vomiting, muscle stiffness, sleep disturbances, bronchial and mood cholesterol level dilatation, increase, gastric acid release stimulation. intraocular pressure increase, tachyarrhythmia and blood pressure increase [Anitei M et al 2011].

Another common component of beverages are taurine and these glucuronolactone, taurine plays a significant role in the regulation of the intracellular volume. intracellular calcium and the conjugation of bile salts [Ripps H and Shen W 2012]. Taurine is not a neurotransmitter, but it exhibits hyperpolarizing activity through metabotropic receptors [Schaffer SW et al 2010]. Taurine also plays an important role as a neuroprotective factor by reducing glutamate excitotoxicity, which is associated with stress conditions, such as exercise and alcohol intoxication [Wu JY and Prentice Η 20101. Glucuronolactone is a derivative of hepatic glucose metabolism; this component exerts a protective effect on hepatocytes in oxidative stress conditions [Lozano RP et al 2007; , Wolk BJ et al 2012]. It is worth to note that the content of sugar in energy drinks is also a factor that may affect cardiovascular parameters [Grasser EK *et al* 2014; Brown JJ *et al* 2011; Nguyen S *et al* 2009]. Even more, the interaction of sugar with other components of the energy drinks, mainly caffeine may explain some of the cardiovascular effects of these beverages [Miles-Chan JL *et al* 2015].

A further limitation of the current study is that it utilized a cross-sectional design. This means that all effects observed here were correlational and that causation cannot be inferred. Therefore the possibility of reverse-causation or indeed bidirectionality, cannot be disregarded. For instance, high caffeine consumption may be a cause of high academic stress, but suffering from such conditions may also lead towards the high consumption of caffeinated products as a coping strategy. In our study, the amount of caffeine intake had a significant correlation with very low to verv high-stress symptoms and borderline insomnia (figure 5). This result is consistent with previous studies [Gunja N and Brown JA 2012; Carrillo JA and Benitez J 2000; Clark MA et al 2012; Kang SH et al 2012] and causes daytime sleepiness affecting academic achievement. In addition. persistent caffeine overdose can cause depression and lead to chronic depression as a withdrawal symptom even if caffeine intake is stopped [Seifert SM et al 2011; Reissig CJ et al 2009].

The abuse of caffeinated beverages, particularly energy drinks, has been linked many health to consequences. For that reason, healthrelated professionals need to be aware of consequences energy-drink the of consumption and be prepared to provide appropriate community education. Our results also emphasize the need for further studies, particularly longitudinal studies. Future research should identify whether college students recognize the

amounts of caffeine that are present in the wide variety of caffeinated beverages that they are consuming, the amounts of caffeine that they are consuming in various situations and the physical side effects associated with caffeine consumption.

CONCLUSIONS

The prevalence of caffeinated beverage consumption was high with black coffee and Arabian coffee being the most frequently consumed of the beverages. Caffeinated beverages consumption, particularly, increased in academic stress and were used mainly to academic performance. Caffeinated beverages consumption was significantly higher in men, but no significant associations were found between soft drinks consumption and academic stress or load.

ACKNOWLEDGEMENT

We are grateful to Prof (Dr). Awdah Al-Hazimi, Dean, College of Medicine, University of Hail, for his encouragement and providing facilities.

REFERENCES

- Alimirzae R, Forouzi AM, Abazari F, and Haghdoost (2014)А Prevalence of quality of sleeping determinants among and its students of kerman razi school of midwifery. Asian nursing and Journal of Nursing Education and *Research*, 4(1), 76-80.
- Aniței M, Schuhfried G, Chraif M (2011) The influence of energy drinks and caffeine on time reaction and cognitive processes in young Romanian students. *Proc Soc Behav Sci*, 30:662–670.
- Arce M, Brunet K, Jimenez A, Mansilla P, Sheplan P, Vanoni A *et al* (2011) El uso de estimulantes con o sin receta para el aprovechamiento académico entre estudiantes de medicina en Puerto Rico. *Rev Puerto Med Salud Pub*; 26:24-33.
- Arce M, Brunet K, Jimenez A, Mansilla P, Sheplan P, Vanoni A *et al*

(2011) El uso de estimulantes con o sin receta para el aprovechamiento académico entre estudiantes de medicina en Puerto Rico. *Rev Puerto Med Salud Pub*, 26:24-33.

- Attila S and Cakir B (2011) Energy-drink consumption in college students and associated factors. *Nutrition*, 27(3):316–322.
- Attila S and Çakir B (2011) Energy-drink consumption in college students and associated factors. *Nutrition*, 27(3):316–322.
- Babu KM, Church RJ, Lewander W (2008) Energy drinks: the new eyeopener for adolescents. *Clin Pediatr Emerg Med*, 9(1):35–42.
- Banerjee I, Pugazhandhi B, Banerjee I, Sathian B, Nagpal P and Roy B (2015) Is energy drink safe? A cross sectional study on the effects of energy drink on medical students from a medical school of Nepal. *Nepal J Epidemiol* 5(1):444–450.
- Bodenmann S, Hohoff C, Freitag C, Deckert J, Retey JV, Bachmann V and Landolt HP (2012) Polymorphisms of ADORA2A modulate psychomotor vigilance and the effects of caffeine on neurobehavioural performance and sleep EEG after sleep deprivation. *Br J Pharmacol*, 165(6):1904–1913.
- Brenda M Malinauskas, Victor G Aeby, Reginald F Overton, Tracy Carpenter-Aeby and Kimberly Barber-Heidal (2007) A survey of energy drink consumption patterns among college students. *Nutrition Journal*, 6:35.
- Brown JJ, Stamler J, van Horn L, Robertson CE, Chan Q, Dyer AR, Huang CC, Rodriguez BL, Zhao L, Daviglus ML, Ueshima H and Elliott P (2011) International Study of MM, Blood Pressure Research G Sugar-sweetened beverage, sugar intake of individuals, and their blood pressure: international study of macro/micronutrients and blood

pressure. *Hypertension*, 57(4):695–701.

- Carrillo JA and Benitez J (2000) Clinically significant pharmacokinetic interactions between dietary caffeine and medications. *Clin Pharmacokinet*, 39:127-53.
- Childs E, Hohoff C, Deckert J, Xu K, Badner J and de Wit H (2008) Association between ADORA2A and DRD2 polymorphisms and caffeine-induced anxiety. *Neuropsychopharmacology*, 33(12):2791–2800.
- Clark MA, Finkel R, Ray JA and Whalen K (2012) Lippincott's illustrated reviews: pharmacology. 5th ed. Baltimore (MD): Lippincott Williams & Wilkins; 151-60.
- Cysneiros RM, Farkas D, Harmatz JS, *et al* (2007) Pharmacokinetics and pharmacodynamic interactions between zolpidem and caffeine. *Clin Pharmacol Ther*, 82: 54–62.
- Denaro CP, Benowitz NL (1991) Caffeine metabolism. In: Watson RL, editor. Liver pathology and alcohol: drug and alcohol abuse reviews. Totowa (NJ): *Humana Press Inc.* 513-39.
- Diaz Y (2010) Estrés académico y afrontamiento en estudiantes de Medicina. *Rev Hum Med*, 10:1-10.
- Doherty M and Smith PM (2004) Effects of caffeine ingestion on exercise testing: A meta-analysis. *Int J Sport Nutr Exerc Metab*, 14: 626–646.
- EFSA NDA Panel (EFSA Panel on Dietetic Products, Nutrition and Allergies), (2015). Scientific Opinion on the safety of caffeine. *EFSA Journal*, 13(5):4102, 120.
- Ferré S (2008) An update in the mechanisms of the psychostimulant effects of caffeine. *J Neurochem*, 105: 1067–1079.
- Ferre S (2008) An update on the mechanisms of the psychostimulant

effects of caffeine. J Neurochem, 105:1067-79.

- Gilliland K and Andress D (1981) Ad lib caffeine consumption, symptoms of caffeinism, and academic performance. *Am J Psychiatry*, 138: 512–514.
- Gilliland K and Andress D (1981) Ad lib caffeine consumption, symptoms of caffeinism, and academic performance. *Am J Psychiatry*, 138: 512–514.
- Grasser EK, Dulloo A and Montani JP (2014) Cardiovascular responses to the ingestion of sugary drinks using a randomised cross-over study design: does glucose attenuate the blood pressure-elevating effect of fructose? *Br J Nutr*, 112(2):183–192.
- Greden JF (1974) Anxiety or caffeinism: A diagnostic dilemma. Am J Psychiatry, 131: 1089-1092.
- Griffiths RR, Juliano LM, Chausmer AL (2003) Caffeine: pharmacology and clinical effects. In: Graham AW, Scultz TK, Mayo-Smith MF, Ries RK, Wilford BB, editors. Principles of addiction medicine. 3rd ed. Chevy Chase (MD): American Society of Addiction Medicine, 193-224.
- Gunja N and Brown JA (2012) Energy drinks: health risks and toxicity. *Med J Aust*, 196:46-9.
- Haskell CF, Kennedy DO, Wesnes KA, et al (2005) Cognitive and mood improvements of caffeine in habitual consumers and habitual no consumers of caffeine. Psychopharmacology, 179: 813– 825.
- Higgins JP, Tuttle TD, Higgins CL (2010) Energy beverages: content and safety. In: Mayo clinic proceedings, vol 11. *Elsevier*,1033–1041.
- Josué L. Ríos, Jesmari Betancourt, Ideliz Pagán, Carla Fabián, Sonia Y. Cruz, Anaisa M. González, Michael J. González, Winna T. Rivera-Soto and Cristina Palacios

(2013) Caffeinated-beverage consumption and its association with socio-demographic characteristics and self-perceived academic stress in first and second year students at the University of Puerto Rico Medical Sciences Campus (UPR-MSC). *Puerto Rico health sciences journal*, 32(2): 95-100.

- Kang SH, Yoo HN, Chung SH and Kim CY (2012) Eveningness, sleep patterns, daytime sleepiness and fatigue in Korean male adolescents. *Sleep Med Psychophysiol*, 19:89-96.
- Kaplan GB, Greenblatt DJ, Ehrenberg BL, *et al* (1997) Dose-dependent pharmacokinetics and psychomotor effects of caffeine in humans. *J Clin Pharmacol*, 37: 693–703.
- Lara DR (2010) Caffeine, mental health, and psychiatric disorders. J Alzheimers Dis, 20 (Suppl. 1): S239–S248.
- Laura A. Smith (2012) Caffeine consumption in college athletes. Faculty of D'Youville College Division of Academic Affairs, ProQuest *Dissertations Publishing*, 2012.1514018.
- Lazarus RS (1993) Coping theory and research: Past, present, and future. *Psychosom Med* 55:234–247.
- Lieberman HR, Tharion WJ, Shukitt-Hale B, *et al* (2002) Effects of caffeine, sleep loss, and stress on cognitive performance and mood during U.S. Navy SEAL training. *Psychopharmacology* 164: 250–261.
- Lieberman HR, Wurtman RJ, Emde GG, et al (1987) The effects of low doses of caffeine on human performance and mood. Psychopharmacology, 92: 308– 312.
- Liguori A, Hughes JR and Grass JA (1997) Absorption and subjective effects of caffeine from coffee, cola and capsules. *Pharmacol Biochem Behav*, 58:721-6.

- Lorist M and Tops MM (2003) Caffeine, fatigue and cognition. *Brain Cogn*, 53: 82–94.
- Lozano RP, García YA, Tafalla DB and Albaladejo MF (2007) Cafeína: un nutriente, un fármaco, o una droga de abuso. Adicciones: *Revista de Socidrogalcohol*, 19(3):225–238.
- Mackus and Marlou (2016) Consumption of caffeinated beverages and the awareness of their caffeine content among Dutch students. *Appetite*, 103: 353-357.
- Malinauskas BM, Aeby VG, Overton RF, Carpenter-Aeby T and Barber-Heidal K (2007) A survey of energy drink consumption patterns among college students. *Nutr J*, 6(1):35–41.
- McIlvain, Gary E; Noland, Melody P; Bickel, Robert (2011) Caffeine Consumption Patterns and Beliefs of College Freshmen. *American Journal of Health Education*; Reston, 42 (4): 235-244.
- Miles-Chan JL, Charriere N, Grasser EK, Montani JP, Dulloo AG (2015) The blood pressure-elevating effect of Red Bull energy drink is mimicked by caffeine but through different hemodynamic pathways. *Physiol Rep.* doi:10.14814/phy2.12290.
- Mohammad Rizwan Khan. ZeidAbdullahAlothman, Mu Naushad1. Ahmed KhodranAlomary, Sulaiman MohammedAlfadul. Ibrahim HotanAlsohaimi1 and Mohammad SaadAlgamdi (2017) Occurrence of acrylamide carcinogen in Arabic coffee Qahwa, coffee and tea from Saudi Arabian market. Scientific Reports, 7:41995.
- Nguyen S, Choi HK, Lustig RH, Hsu CY (2009) Sugarsweetened beverages, serum uric acid, and blood pressure in adolescents. *J Pediatr*, 154(6):807–813.
- Pattison S (2016) Caffeine Consumption among College Students: Its Effect

on Sleep Hours and Academic Achievement. *Journal of the Academy of Nutrition and Dietetics*, 116 (9): A13-A13.

- Rath M (2012) Energy drinks: what is all the hype?: the dangers of energy drink consumption. J Am Acad Nurse Pract, 24:70-6.
- Reid SD, Ramsarran J, Brathwaite R, Lyman S, Baker A, D'Andra CC, Ganga S, Mohammed Z, Sookdeo AT, Thapelo CK (2014) Energy drink usage among university students in a Caribbean country: patterns of use and adverse effects. *J Epidemiol Global Health*, 5(2):103–116.
- Reissig CJ, Strain EC and Griffiths RR (2009) Caffeinated energy drinks: a growing problem. *Drug Alcohol Depend*, 99:1-10.
- Riksen NP, Rongen GA and Smits P (2009) Acute and long-term cardiovascular effects of coffee: Implications for coronary heart disease. *Pharmacol Ther*, 121: 185–191.
- Ripps H, Shen W (2012) Review: taurine: a "very essential" amino acid. *Mol Vis*, 18:2673.
- Schaffer SW, Jong CJ, Ramila KC and Azuma J (2010) Physiological roles of taurine in heart and muscle. J Biomed Sci, 17(Suppl 1):S2.
- Seifert SM, Schaechter JL, Hershorin ER and Lipshultz SE (2011) Health effects of energy drinks on children, adolescents, and young adults. *Pediatrics*, 127:511-28.
- Smit HJ and Rogers PJ (2002) Effects of energy drinks on mood and mental performance: Critical methodology. *Food Qual Prefer*, 13: 317–326.
- Smith AP (2009a) Effects of caffeine in chewing gum on mood and attention. *Hum Psychopharmacol*, 24: 239–247.
- Smith AP (2009b) Caffeine, cognitive failures and health in a non-

working community sample. *Hum Psychopharmacol*, 24: 29–34.

- Smith AP, Sturgess W and Gallagher J (1999) Effects of a low dose of caffeine given in different drinks on mood and performance. *Hum Psychopharmacol*, 14: 473–482.
- Smith HJ, Cotton JR, Hughes SC, Rogers PJ (2004) Mood and cognitive performance effects of "energy" drink constituents: caffeine, glucose and carbonation. *Nutr Neurosci*, 7:127-139.
- Substance Abuse and Mental Health Services Administration (2013) Update on emergency department visits involving energy drinks: a continuing public health concern

[Internet]. Rockville (MD): Substance Abuse and Mental Health Services Administration; Available from: <u>http://www</u>. samhsa.gov/data/ 2k13/DAWN126/ sr126-energy-drinks-use.pdf.

- Thoits PA (1995) Stress, coping, and social support processes: Where are we? What next? *J Health Soc Behav*, 35: 53–79.
- Wolk BJ, Ganetsky M and Babu KM (2012) Toxicity of energy drinks. *Curr Opin Pediatr*, 24(2):243–251.
- Wu JY and Prentice H (2010) Role of taurine in the central nervous system. J Biomed Sci, 17(Suppl 1):S1.

ARABIC SUMMARY

العلاقة بين المشروبات التي تحتوي على الكافيين، مؤشر كتلة الجسم والإجهاد الأكاديمي لدى طلاب الطب في جامعة حائل – دراسة مستعرضة استبيانيه

عبدالله محمد الجربوع، ماجد أكرم الغصاب، نواف خالد المزيني، أديب نايف المهيلب، ساسيكومار داناراسو* و سامر قبلاوي

قسم الكيمياء الحيوى- كلية الطب – جامعة حائل- حائل- المملكة العربية السعودية

خلفية: طلاب الطب معرضون للإجهاد الأكاديمي العالي وكثير من هؤلاء الطلاب يستهلكون مشروبات تحتوي على الكافيين لتحسين أدائهم. تشمل الأثار قصيرة الأجل لإستهلاك الكافيين على تعزيز المزاج واليقظة. أجريت العديد من الأبحاث حول العلاقة بين إستهلاك المشروبات التي تحتوي على الكافيين وتأثيره على الحمل والإجهاد الأكاديمي، لكن لا توجد بيانات تتعلق بطلاب جامعة حائل، وخاصة طلاب الطب. تهدف الدراسة الحالية إلى تقديم بيانات مستعرضة من مختلف المستويات التعليمية للبحث في العلاقة بين المشروبات التي تحتوي على الكافيين وتأثيره على الكافيين من الأكاديمي، لكن لا الأكاديمي والإجهاد في طلاب الطب في جامعة حائل.

المنهجيةً: أجريت هذه الدراسة على طلّاب الطب (ذكوراً وإناثاً) في جامعة حائل بين ٢-مارس ٢٠١٨ و ١٨ مارس ٢٠١٨. تم جمع البيانات باستخدام إستبيان تقييم ذاتي تم تقديمه لـ ٢٥٨ طالبًا. كانت الأسئلة المتضمنة حول التركيبة السكانية،أنواع المشروبات وعدد الأكواب في اليوم الواحد من إستهلاك الكافيين وأسباب هذا الإستهلاك. أسئلة عن الإجهاد والحمل الأكاديمي على مقياس من خمس درجات، وأيضاً عن تأثيرات المشروبات التي تحتوي على الكافيينوالرضا عنها. النتائج: كان معدل المشاركة ٢٣،٢٦ ٪. شملت العينة ٣٦ (٦٩٪) و ٢٢ (١٦٩٪) و ٢٧ (٢٠,٢١٪) و ٥٤ (٢٨,٢٪) و ١٩ (١٠،١٠) و ٢١ (١٠١٠٪) من طلاب السنة الأولى،الثانية،الثالثة،الرابعة،الخامسة والسادسة على التوالي. تراوحت أعمار الأشخاص ما بين ١٨ و ٢٩ سنة [٩٠ (٢٧،٦٪) ذكور و ٩٩ (٢٠,٤٪) من الإناث]. القهوة السوداء،القهوة العربية والشاي استهلاكها أكثر مقارنة مع أنواع المشروبات الأخرى، وكاري (٩٢.٤٪) من الإناث]. القهوة السوداء،القهوة العربية من السمنة مقارنة مع المشروبات الأخرى التي تحتوي على الكافيين و ٢٥ (٢٠,٠٪) و ٢٠ (٢٠,٠٪) و ٢٥

بشكل عام، معظم الطّلاب يشعرون بأن حملهم الأكاديمي المفترض متوسط (٤٥,٥٪) أو أعلى من المتوسط (٢٩,١٪). الإجهاد الأكاديمي مع شرب المزيد من المشروبات التي تحتوي على الكافيين كانا يعكسان الأداء الأكاديمي. زيادة المشروبات التي تحتوي على الكافيين ظهرت مع زيادة في القلق والأداء الأكاديمي.

الاستنتاج:كان انتشار استهلاك المشروبات التي تحتوي على الكافيين عالياً،مع كون القهوة السوداء والقهوة العربية الأكثر استهلاكًا. استهلاك مشروبات الكافيين، على وجه الخصوص، ازداد مع الإجهاد الأكاديمي وكانتتستخدم بشكل أساسي للأداء الأكاديمي.