USING SPREADABLE TOFU BLENDS IN THE PREPARATION OF CROISSANTS

By

Shafika A. Zaki

Department of Food Science, Faculty of Agriculture, Cairo University, Giza, Egypt.

Hala M. Nagi

Department of Food Science, Faculty of Agriculture, Cairo University, Giza, Egypt.

Abeer F. Zayan

Dairy Research & Technology Department, Food Tech. Res. Inst., Agric. Res. Center, Egypt

Amira S. Abd-Elsalam

Dairy Research & Technology Department, Food Tech. Res. Inst., Agric. Res. Center, Egypt

Research Journal Specific Education

Faculty of Specific Education

Mansoura University

ISSUE NO. 49, JANUARY. 2018

مجلة بحوث التربية النوعية - جامعة المنصورة العدد التاسع والأربعون - يناير ٢٠١٨



Using spreadable tofu blends in the preparation of croissants

Shafika A. Zaki* Hala M. Nagi* Abeer F. Zayan** Amira S. Abd-Elsalam**

Abstract

Soy protein (tofu) is the most inexpensive source of high nutritional quality protein. The biological value of soy protein is higher than that of casein. The study aimed to prepare croissant with spreadable tofu blends to enhance nutritional value and function. Spreadable tofu blends, with different flavors, were added to the croissant as filling materials. Seven samples were prepared. Samples included; control without addition, and with spreadable tofu only, tofu with chopped green olives, tofu with ground black pepper and chopped green peppers, tofu with sugar; tofu with guava pulp, and tofu with peach pulp. The croissant samples were subjected to chemical, physiological, microbiological and sensory assessment. Results indicated slight differences among treatments within the range of moisture. The protein, fat and ash contents in all the croissant samples stuffed with tofu were higher than the control sample. In contrast, control croissant showed higher carbohydrates content compared to the other samples. Water activity was decreased with extending storage time and addition of tofu mixtures. The sensory test of the croissant samples confirmed that the croissant samples with the tofu blends were more acceptable than the control sample and proved the superiority of the green olives sample and the peach sample among the formulated ones. The microbiological assay assured the safety of all samples.

Key words: croissant, spreadable tofu, chemical composition, water activity, sensory evaluation, microbiological examination.

Department of Food Science, Faculty of Agriculture, Cairo University, Giza, Egypt.

Dairy Research & Technology Department, Food Tech. Res. Inst., Agric. Res. Center, Egypt.

Introduction:

The use of soy as food ingredient has grown in food industry as a result of its health benefits, technological and functional properties (**Petrak**, **2008**). Soy protein found to be the most inexpensive source of high nutritional quality protein, which the biological value of soy protein is higher than that of casein (**Farahmandfar et al., 2010**).

Therefore, unless following the advice from a registered dietitian or other health professional, consumers must be skeptical to all those currents and do not eliminate unnecessarily this whole food group because they provide a range of macro- and micronutrients and fiber (Aisbitt et al. 2008).

Dietary fiber, beta-glucan, resistant starch, carotenoids, phenolics, tocotrienols, and tocopherols have been related to disease prevention like cardiovascular diseases and strokes, hypertension, metabolic syndrome, type 2 diabetes mellitus, obesity, as well as different forms of cancer (**Yu et al. 2012**).

Cereal fiber have been repeatedly associated in the epidemiological literature with reduced mortality and risk of chronic disease (Smith and Tucker 2011; Borneo and León 2012).

Croissants, the delectable favorites on a French breakfast table, are prepared from lightly enriched yeast dough interleaved with thin layers of butter as dough is raised not only by yeast but also by the butters moisture, which tums to steam during baking and seperates the layers into light flakes (Rosell and Garzon, 2015).

Materials and Methods

Materials

Soybean seeds (*Glycine Max.*, *L.*, commercial variety) were obtained from Legumes Research Dep., Field Crops Research Institute, Agriculture Research Center, Giza, Egypt.

Wheat floure, margarinen, salt, yeast, sugar, nonfat dry milk from local market

Plate count agar, McConky agar, Malt agar and Trypton soy agar media were obtained from Difco Co (USA).

Methods

• Processing procedure of tofu from soymilk:

- 1. Cooking soymilk in a steam jacketed kettle at 90-95°C for 15-20 min. (Groen, Adover Industries Co., Elk village, USA).
- 2. Weighing 100 kg soymilk in bucket and reheat it at 85°C.
- 3. Adding a warm coagulant powder (0.5 % calcium chloride) to soymilk at 70-80 °C with agitation using a paddle.
- 4. After forming curd allowing it to stand for 15-20min.
- 5. Breaking up the curd evenly and transferring it using a ladle into a forming box lined with moistened cloth, and then covering the box with lid.
- 6. Pressing with a suitable pressure (at 50 psi for 15-20 min).
- 7. Placing the forming box with tofu in a cooling tank, resetting to the tofu for 5 min, unfolding the cloth and removing the tofu.
- 8. Cutting the tofu into pieces (about $3\times4\times5$ cm) (Benassi et al., 2011) and (Agrahar ,2014)

Preparation of Spreadable tofu blends with some materials

The raw materials {soy curd (Tofu), whey proteins, palm oil, skim milk powder, stabilizers {carboxymethylcellolose - Guar gum}, emulsifying salts and water were added consecutively in laboratory processing Kettle (Thermomix TM 31 made in Australia Pty Ltd 2010) as mentioned by **Awad et al., (2014).**

Vegetable and fruits was added to the formula. The mixture was cooked for 10 min at 85-90°C using indirect steam at pressure 2-2.5 kg/cm2. The mixture was hot filled into wide mouth glass jars and capped directly after filling. The formulations of the six spreadable tofu samples are shown in table 1.

Preparation of croissant pastries samples with spreadable tofu blends:

Dough was prepared according to the method described by **Sternhagen and Hoseney** (1994). The ingredients consisted of 1Kg Wheat flour, 100g margarine, 15g salt, 15g yeast, 100g sugar, 40g nonfat dry milk and water to make dough after mixing, then the dough rested for 15 min. before incorporating 0.500 Kg of layering fat by envelop method. The paste was rested for 15 min. more and gauged to thickness by using sheeter. After that the paste was cut into triangular pieces each piece 50g. The pastries were placed into a proofing cabinet and proofed at 85% humidity and 38 C to 60 min

Spreadable tofu enhanced with difference additives (30g) were added to 100 g croissant dough as filling materials, and then the pastries were baked at 205 for 10-15 min. Then, the croissant sample were wrapped with stretch film and stored at room temperature up to 4 days. The seven samples are shown in table 2.

• Chemical analysis:

Moisture, total proteins, fat and ash contents were determined as described in AOAC (2012). Carbohydrate content was calculated by subtraction of the sum of moisture, protein, fat and ash contents AOAC (2005)

• Microbiological examinations:

Total plate count (TPC) was recorded as colony numbers per gram of sample, yeast and mould count (Chikere and Udochukwu, 2014), detection of Coliform group, Staphylococci aureus and Listeria monocytogenes described in (Katase and Tsumura, 2011).

• Sensory evaluation:

The sensory properties of samples were determined by panel of judges who were familiar with the product using the hedonic scale where 1-10 represents dislike extremely to like extremely (**Abou- Dobara**, et al., 2016). Sensory characteristics (taste, odor, texture, crust color, crust appearance,

lamination and volume) of croissant pastries were determined according to the methods described by **Bennion and Bamford** (1983).

Results And Discussion

Chemical composition:

The chemical composition of croissant samples with spreadable tofu products is illustrated in Figures 1- 5. Data showed slight differences among the treatments within the ranges of moisture contents (19.60-19.90).

Protein contents ranged between 8.48 and 10.96%. Fat contents varied from 30.61 to 32.67% and ash fluctuated between 1.64 and 2.06%. Protein, fat and ash contents in all samples with spreadable tofu were higher than control.

Treatment Ct6 (croissant filled with spreadable tofu and peach pulp) showed the highest moisture and ash, while Treatment Ct2 (croissant with spreadable tofu and Chopped green olive) had the highest protein and fat contents. In contrast, control croissant showed highest carbohydrates compared other samples.

These results were in harmony with **Massoud et al.** (2016) and **Zeiny**, et al.(2015) who noted that moisture content of croissant ranged from (17.80 - 22.94%), and protein, fat contents and carbohydrates represented 10.27%, 32.11 % and 43.97%. Total carbohydrates were in the same line with **Nazim et al.** (2013).

As food products containing 1-25% fat was defined as low fat, while 25–45% as medium fat (**Codex**, **2016**). The croissant pastry with spreadable tofu blends could be categorized as medium-fat products.

Water activity:

Data shown in Table (3) illustrated that water activity of croissant pastry samples at zero time ranged from 0.879 to 0.912 and after storage for 3 days ranged 0.837 to 0.880. These results are in the same line with those of **Linda and Stan (2008)** who noted that water activity in yeasted pastries, e.g. Danish, croissant had 0.9 aw.

Microbiological properties:

Obtained data in Table (4) showed that neither yeasts & molds nor bacteria were detected in all the fresh samples at zero time. However, after 3 days total plate counts of Croissant pastry samples (Ct, Ct1, Ct2, Ct3, Ct4, Ct5 and Ct6) were 3.34, 3.32, 3.28, 3.39, 3.1, 3.55and 3.47 log cfu/g, respectively, and yeasts & molds reached 2.7, 2.34, 3.35, 3.6, 3.65, 3.53 and 3.68 log cfu/g.

These findings confirmed those of **Hozova et al.** (2002) who found that the yeast count in croissant is not included in the standard, and maximum limit for the mold count in this type of product is $5 \times 102/g$).

Sensory evaluation:

Data in Figures 6 - 13 showed that the sensory test of croissant pastry samples proved the superiority of green olive sample compared to pepper sample. Meanwhile, peach sample showed higher acceptability score than guava, however, Control spreadable tofu was less acceptable than all the other samples. Taste and odor scores of Ct6 demonstrated the highest values compared to other samples. However, for the other sensory attributes; i. e. texture, shape, crust appearance, layer formation and crumb color showed slight differences among the different samples.

These results confirmed the similar trend found by **EL-Boraey et al.** (2015) who explained that the beany taste and flavor undoubtedly were the principal reasons for the declining of soymilk scores.

As **Agrahar**, (2014) mentioned that taste and flavor are the two very important constituents to like or dislike a product. The presence of beany flavor and off smell of soy products used to be one of the biggest hindrances in its promotion as a healthy food. Food additives are known to reduce the undesirable flavors such as beany to a minimum and maximize total acceptability for tofu, and good color characteristics was found highly acceptable by panelists.

In this respect, **Shalaby and Yasin** (2013) pointed out that the bread and other bakery product like croissant have an important role in human nutrition. Therefore, there have been many investigations to enhance the

nutritive value of these products to produce tasteful croissant-type products filled with various kinds of cream or cheese that are favored especially by children population.

Table (1): Formulation of ingredients in different spreadable tofu blends

Ingredients	Spreadable tofu blends (g)					
	Control	T1	T2	Т3	T4	Т5
Soy curd	454.75	404.75	427.75	434.75	395.18	447.15
Skim milk powder	50	50	50	50	50	50
Whey powder	30	30	30	30	30	30
Palm oil	172.03	170	176.45	174	182.13	189.33
Q3	30	35	38	30	40	45
Emulsifying salts	25	25	25	25	25	25
Chopped green olives		50		1		
0.2% ground black pepper and			27			
2.5% chopped green peppers						
Sugar				20		
Guava pulp					200	
Peach pulp						150
Water	238.22	235.25	225.9	236.35	77.69	63.52
Total	1000	1000	1000	1000	1000	1000

C: control spreadable tofu without any flavor, T1:spreadable tofu with Chopped green olives, T2: spreadable tofu with Mix ground black pepper and chopped green peppers, T3: spreadable tofu with sugar; T4: spreadable tofu with guava pulp, T5: spreadable tofu with peach pulp.

Table 2. Croissant pastry samples

Treatments	Croissant pastry Samples
Ct	Control croissant sample
Ct1	Croissant with spreadable tofu only
Ct2	Croissant with spreadable tofu and Chopped green olives
Ct3	Croissant of spreadable tofu with ground black pepper and chopped green peppers
Ct4	Croissant with spreadable tofu with sugar
Ct5	Croissant of spreadable tofu with guava pulp
Ct6	Croissant of spreadable tofu with peach pulp.

Table 3. Water activity of croissant pastry blends

Croissant pastry blends	Storage period				
Croissant pastry brends	Zero time	1 Day	3 Day		
Ct	0.879	0.873	0.859		
Ct1	0.907	0.883	0.837		
Ct2	0.910	0.880	0.849		
Ct3	0.905	0.877	0.845		
Ct4	0.888	0.883	0.880		
Ct5	0.910	0.879	0.871		
Ct6	0.912	0.885	0.867		

Ct: control croissant sample; Ct1: croissant with spreadable tofu only; Ct2: croissant with spreadable tofu and Chopped green olives, Ct3: croissant of spreadable tofu with ground black pepper and chopped green peppers, Ct4:

croissant with spreadable tofu with sugar; Ct5: croissant of spreadable tofu with guava pulp, Ct6: croissant of spreadable tofu with peach pulp.

Table 4. Microbiological properties of croissant pastry blends (log cfu/g):

croissant pastry samples	Total plat count			Yeast and mould		
	Fresh	1 day	3 day	Fresh	1 day	3 day
Ct	0	1.3	3.4	0	1.1	2.7
Ct1	0	1.5	3.32	0	1.75	2.34
Ct2	0	1.33	3.28	0	1.8	3.35
Ct3	0	1.11	3.39	0	1.91	3.6
Ct4	0	1.24	3.1	0	2.13	3.65
Ct5	0	1.52	3.55	0	2.1	3.53
Ct6	0	1.57	3.47	0	2.15	3.68

Ct: control croissant pastry blends without any flavor, Ct1: croissant with spreadable tofu only, Ct2: croissant of spreadable tofu with Chopped green olives, Ct3: croissant of spreadable tofu with Mix ground black pepper and chopped green peppers, Ct4: croissant of spreadable tofu with sugar; Ct5: croissant of spreadable tofu with guava pulp, Ct6: croissant of spreadable tofu with peach pulp.

Figure 1: Moisture contents of croissant samples

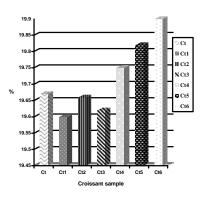


Figure 3: Fat contents of croissant samples

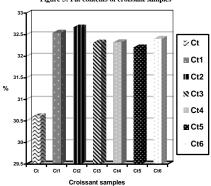


Figure 5: Carbohydrates contents of croissant samples

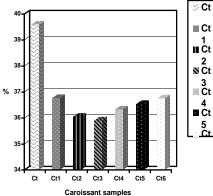


Figure 2: Protein contents of croissant samples

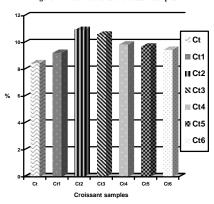
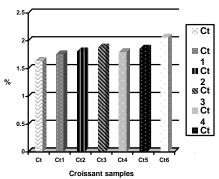
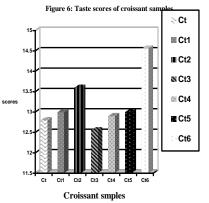


Figure 4: Ash contents of croissant samples





مجلة بحوث التربية النوعية – عدد ٤٩ – يناير ٢٠١٨

Figure 7: Odor scores of croissant samples

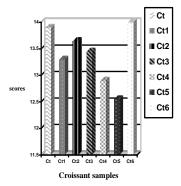


Figure 9: Shape scores of croisant samples

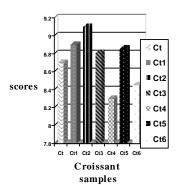


Figure 11: Sensory evaluation of croissant samples




Figure 8: Sensory evaluation of croisant samples

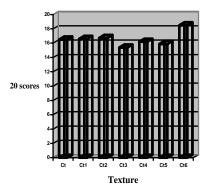


Figure 10: Sensory evaluation of croissant samples

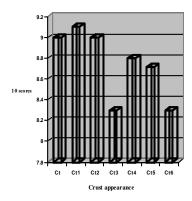


Figure 12: Crumb color of croissant samples

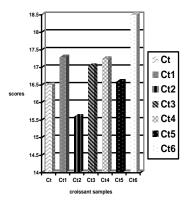



Figure 13: Total acceptability of croissant samples



References

- Abou- Dobara, M. I.; Ismail, M. M. and Refaat, N. M.(2016). Chemical composition, sensory evaluation and starter activity in cow, soy, peanut and rice milk. Journal of Nutritional Health & Food Engineering, 5(3):1-8.
- Aisbitt B., Caswell, H., and Lunn, J. (2008). Cereals current and emerging nutritional issues. J Nutr Bullet 33(3):169–185.
- Agrahar, M. (2014). Effect of sprouting of soybean on the chemical composition and quality of soymilk and tofu. <u>J Food Sci Technol</u>. 51(5): 915–921.
- **A.O.A.C.** (2005). Official Methods of analysis of association of official analytical chemists.19th Ed., The Association of Official Analytical Chemists. Arlington, West Virginia, USA.
- **A.O.A.C.** (2012). Official Methods of analysis of association of official analytical chemists.19th Ed., Vol. (2), The Association of Official Analytical Chemists. Arlington, West Virginia, USA.
- Awad, R. A.; Salama, W. M. and Farahat, A. M. (2014). Effect of lupine as cheese base subtitution on technological and Nutritional properties of processed cheese analogue. Acta Sci. Pol., Technol. Aliment., 13(1): 55-64.

- Benassi, V. T.; Yamashita, F.; and Prudencio, S. H. (2011). A statistical approach to define some tofu processing conditions, Ciênc. Tecnol. Aliment., Campinas, 31(4): 897-904.
- Borneo R, and León AE (2012). Whole grain cereals: functional components and health benefits. Food Funct., 3(2):110–119.
- Bennion, E.b. and Bamford, G.S.T. (1983). The technology of cake making. An Intertext Publisher, Leonard Hill Books.
- Chikere, C.B. and Udochukwu, U. (2014). Effect of growth and incubation time on the culturability of soil bacteria. IOSR Journal of Pharmacy and Biological Science, 9(2): 6-9.
- CODEX (2016). Codex Alimenterius (International Food Standards). General Standard for Food Additive. FAO/WHO. CODEX STAN192-1995. (http://www.codexalimentarius.org/standards/en/).
- EL-Boraey NA, Ismail MM, Hoda FA Elashrey (2015). Chemical composition, sensory evaluation, rheological properties and starter activity of admixtures of buffalo's, cow's and soymilk. American J. Food Science and Nutrition Research, 2(4): 119-127.
- Farahmandfar, R.; Mazaheri T. M.; Razavi, S. M. A. and Habibi N. M. B. (2010). Effect of soy cheese and trisodium citrate on pizza cheese. International Journal of Food Engineering ,6(5): 1-9.
- Hozova, B.; Kukurova, I.; Turicova, R.; and Dodok, L. (2002): Sensory quality of stored croissant-type bakery products. Czech J. Food Sci., 20: 105–112.
- Katase, M and Tsumura, K. (2011). Original Article: Enumeration of microorganisms in processed soy products with an automated most probable number method compared with standard plate method. Letters in Applied Microbiology, Analytical Center for Food Safety, Quality Assurance Department, Fuji Oil Co., Ltd, 1 Sumiyoshi-Cho, Izumisano, Osaka, Japan.

katase.mitsuru@so.fujioil.co.jp.

• Linda, Y. and Stan, C. (2008). Water – a special ingredient in baking. ABF Ingredients, 05: 42-46.

- Massoud, R.; KhosRAvi-DARAni, K.; NAKhsAz, F. and VARgA4, L. (2016). Evaluation of physicochemical, microbiological and sensory properties of croissants fortified with *Arthrospira platensis* (Spirulina). Czech J. Food Sci., 34: 350–355.
- Nazim, M. U., *Mitra, K., Rahman, M. M., Abdullah, A. T. M. and Parveen, S. (2013). Evaluation of the nutritional quality and microbiological analysis of newly developed soya cheese. International Food Research Journal, 20(6): 3373-3380.
- **Petrak L.** (2008.) Ingredients technology: Bean counters perceived health benefits and cost advantages sper new ingredient technologies and a range of soy products. Snack Food and Wholesale Bakery, 30: 33-37.
- Rosell, C.M. and Garzon, R. (2015). Chemical composition of bakery products. Handbook of Food Chemistry, Springer-Verlag Berlin Heidelberg, p. 28.
- Shalaby, S. M. and Yasin, N. M. N. (2013). Quality characteristics of croissant stuffed with imitation processed cheese containing microalgae *chlorella vulgaris* biomass. World Journal of Dairy & Food Sciences, 8(1): 58-66.
- Smith, C.E., and Tucker K.L. (2011). Health benefits of cereal fiber: a review of clinical trials. Nutr. Res. Rev., 24(1):118–131.
- Sternhagen L.G. and Hoseney, R.C. (1994). Firming effects in danish pastry. Cereal Chem. 71(6):560-563.
- Yu, L.L., Tsao, R., and Shahidi, F. (2012). Cereals and pulses: nutraceutical properties and health benefits. Wiley-Blackwell, Ames.
- Zeiny, A. R.; A. O. Shalaby; Fatima M. Zemzemi and Omnia A. Awad (2015). Effect of croissant supplemented with honey and propolis on aspirininduced stomach ulceration in rats. J. Food and Dairy Sci., 6 (3): 177 191.

استخدام خلطات التوفو القابلة للفرد في تحضير الكرواسان

الملخص العربي

يعتبر بروتين الصويا (التوفو) هو مصدرللبروتين عالي الجودة الغذائية، كما ان القيمة البيولوجية لبروتين الصويا أعلى من الكازين الموجود في الحليب. استهدفت الدراسة تحضير الكرواسون مع خلطات التوفو القابلة للفرد لتعزيز القيمة الغذائية والوظيفية. تم إضافة مزيج من التوفو الممزوج مع نكهات مختلفة إلى الكرواسون كمواد للحشو. تم إعداد سبع عينات. وشملت التوفو الممزوج مع نكهات مختلفة إلى الكرواسون كمواد للحشو. تم إعداد سبع عينات. وشملت العينات؛ العينة الضابطة بدون اي إضافات، ومع التوفو القابل للفرد بدون نكهات، التوفو مع السكر. التوفو الأخضر المفروم، التوفو مع السكر. التوفو مع لب الجوافة، والتوفو مع لب الخوخ. وقد تم تقييم عينات الكرواسون كيميائيا وميكروبيولوجيا وحسيا. وقد أشارت النتائج إلى وجود اختلافات طفيفة بين المعاملات في محتوى الرطوبة. كانت محتويات البروتين والدهون والرماد في جميع عينات الكرواسون المحشوة بالتوفو أعلى من العينات الضابطة. أظهرت عينة الكرواسون الضابطة أعلى محتوى من الكربوهيدرات مقارنة مع العينات الأخرى. كما انخفض نشاط المائي باطالة فترة التخزين وإضافة مخاليط التوفو. كذلك أوضح التقييم الحسي للعينات أن عينات الكرواسون مع خلطات التوفو القابلة للفرد كانت أكثر قبولا من التقييم الحسي للعينات أن عينات الكرواسون الأخضر وعينة الخوخ عن العينات جميعها. وأكد الفحص عينة الضابطة وأثبت تفوق عينة الزيتون الأخضر وعينة الخوخ عن العينات جميعها. وأكد الفحص الميكروبيولوجي سلامة جميع العينات.

الكلمات الدالة: الكرواسون، النركيب الكيمائى، التوفو القابل للفرد، التقييم الحسى، الفحص الميكروبيولوجى، النشاط المائى.