# Journal of Soil Sciences and Agricultural Engineering

Journal homepage: <u>www.jssae.mans.edu.eg</u> Available online at: <u>www.jssae.journals.ekb.eg</u>

# Effect of Foliar Application of Humic Acid, Em and Mineral Fertilization on Yield and Quality of Carrot Under Organic Fertilization

## Fouda, K. F. \*

Department of Soil sciences, Faculty of Agriculture, Mansoura University- El-Mansoura-Egypt.

## ABSTRACT



The current experiment was established in the experimental farm of faculty of agricultural, El-Mansoura University, Egypt, to check the growth, yield and quality of carrot (*Daucus carota* L.) cv. Korea against the interaction application of mineral fertilization at different rates from recommended dose (50, 75 and 100%), foliar application of humic acid and addition of effective microorganisms (EM) all under compost town refuse as organic fertilization during season of 2017-2018. Experiment was laid out in complete randomized design with 14 treatments and each treatment was repeated three times. In general, it can be concluded that fertilizing with compost town refuse + 75% NPK +foliar application of humic acid and effective microorganisms gave the highest mean values of root length, diameter, weight and total yield as well as N, P, K%, Fe, Zn, Cu, Cd (mg kg<sup>-1</sup>) as chemical components and total soluble soilds, total carotene, total carbohydrates, total sugar and vitamin A as quality parameters comparing with the control (without fertilization). As for soil availability, it was observed the highest mean values only with town refuse over control.

Keywords: Carrot, humic acid, microorganisms and organic fertilization.

## INTRODUCTION

Carrot is a cool season crop which has a place to Umbeliferae family. It is one of the main remarkable crops cultivated throughout the world for its palatable roots. Carrot is an incredible source of carotene a precursor of vitamin A, which prevents some forms of cancer, infection and improves vision. It additionally contains thiamin B<sub>1</sub>, vitamin C, fibre and riboflavin B<sub>2</sub> in the diet (Fritz, 2013). It additionally contains plentiful amounts of components such as carbohydrates, protein and sodium (Ahmad *et al.*, 2004). Carrot fleshy roots are used as vegetables for soups and salads and also steamed or boiled in other vegetable dishes (Amjad *et al.*, 2005).

The nutrients are either added to the soil by utilizing mineral fertilizers or by incorporating natural organic manures. The use of mineral fertilizers is the fastest way of expending crop production; almost 30 to 70% increment in yields of crops has been achieved through the use of balanced and optimum mineral fertilizers (Kiran et al. 2016). Generally, most carrot growers use inorganic fertilizers to achieve higher yields as unfavorable to the unfertilized fields (Dauda et al., 2008). In the recent past decads, concentrated utilization of substance compost was one of the most appropriate instruments for getting a better return for food security. To get a high return by restricting the utilization of mineral fertilizers and enhancing them with organic based composts is another idea for supportable farming. Now, the cultivators are demonstrating interest in using organic manures principally because of the exorbitant price of imported chemical fertilizers and their freely availability. Organic wastes serve not only as a source of plant nutrients as well as in restoring soil quality, soil fertility and thereby

improving the physical, chemical and biological properties of soil. A significant part of organic production component is providing organic sources of nutrients to promote plant growth as well as sustain soil quality (Dimitri and Greene, 2002). One of the most abundant organic material, locally available in Egypt is organic town refuse, which could easily be used as sources of organic material and nutrients.

Cross Mark

The use of humic acids enlarge the effectiv eness of fertilizer and nutrient uptake by the root system. (Pena-Mendez et al. 2005) This can reduce the required amount of fertilizer by up to 30%, by default reduction of production costs. Lowering the amount of fertilizer is beneficial effect also on the environment. The humic acids can be an excellent foliar fertilizer with action on the development of leaves, roots and fruits (Albayrak and Camas, 2005). He contributes to plant growth by acting on the carbohydrate content of the leaves and stem. These carbohydrates are transported to the roots through the stem once they arrived are released into the soil for use as nutrients for organisms (Kulikova et al. 2005). Foliar application of the humic acid based products promotes photosynthesis and improves plant growth and development. In addition, the humic acids act as natural chelating agent or complexing agent for those substances that contribute to plant nutrition. Its effects may be due to many factors, including the natural source and soil pH, concentration of humic substances, and plant species (Tejada et al. 2006). A benefit of humic acid because of its ability to form aqueous complexes and complex metal ions with micronutrients as well as may form an enzymatically active complex, which can be carried on reactions that are usually assigned to the metabolic activity of living microorganisms. So, the utilize of these organic substances in such soil showed a good means in that concern (Habashy et al. 2008).

#### Fouda, K. F.

Many farmers have become inspired in EM technology as a method of restoring soil productivity. Effective microorganisms (EM) comprise of a combination of live culturesv of microorganisms including predominant populations of lactic acid bacteria, smaller numbers of photosynthetic bacteria, yeasts, actinomycetes and other types of organisms, isolated from naturally fertile soils, that are useful during crop production (Mohan, 2008). All of these play beneficial roles in roots rheizosphere which improve vegetative growth, yield and quality of plants such onion (Abdel Naby *et al.* 2012) and carrot (Abdel Naby *et al.* 2013).

The study was undertaken to determine the influence of town refuse and recommended rates of chemical fertilizers beside humic acid and EM on chemical composition quality, yield and yield contributing traits of carrots.

## MATERIALS AND METHODS

The current experiment was established in the experimental farm of faculty of agricultural, El-Mansoura University, Egypt, to check the growth, yield and quality of carrot (*Daucus carota* L.) cv. Korea against the application of mineral fertilization at different rates from recommended dose, foliar application of humic acid and addition of effective microorganisms (EM) all under compost town refuse as organic fertilizationduring season of 2017.

Experiment was laid out in a complete randomized block design with 14 treatments and each treatment was repeated three times. The treatments included:

- 1. Control (without fertilizer added).
- 2. Compost town refuse (CTR) at 15 m<sup>3</sup>fed<sup>-1</sup>.
- 3. Town refuse + 50% NPK.
- 4. Town refuse + EM + 50% NPK.
- 5. Town refuse + H.A + 50% NPK.
- 6. Town refuse + EM + H.A + 50% NPK.
- 7. Town refuse + 75% NPK.
- 8. Town refuse + EM + 75% NPK.
- 9. Town refuse + H.A + 75% NPK.
- 10. Town refuse + EM + H.A + 75% NPK.
- 11. Town refuse + 100% NPK.
- 12. Town refuse + EM + 100% NPK.
- 13. Town refuse + H.A + 100% NPK.
- 14. Town refuse + EM + H.A + 100% NPK.

The chemical and physical properties of the soil are presented in Table (1). Particle size distribution was determined according to the method of Haluschak, (2006). Available N, P and K were determined according to Reeuwijk, (2002). Fe, Zn, Cu and Cd were extracted and determined as mentioned by Mathieu and Pieltain (2003).

| Table 1. Physical and ch | nemical properties | of the experimental s | oil. |
|--------------------------|--------------------|-----------------------|------|
|                          |                    |                       |      |

| Particle size dist                     | ribution (% ) |       |       | Textural class | EC,dSm <sup>-1</sup> | pН       | CaCO <sub>3</sub> | O.M  | SP   |
|--|---------------|-------|-------|----------------|----------------------|----------|-------------------|------|------|
| C. Sand sasand                         | F. Sand sand  | Silt  | Clay  | Clayloom       | (1:5)                | (1:2.5)  | (%)               | (%)  | (%)  |
| 2.97                                   | 19.33         | 47.16 | 30.54 | - Clay loam -  | 0.87                 | 7.98     | 3.61              | 1.81 | 62.0 |
| Available element, mg kg <sup>-1</sup> |               |       |       |                |                      | DTPA ext | ractable, mg      | kg-1 |      |
| Ν                                      |               | I     | 5     | K Mn           | Fe                   | Zn       |                   | Cu   | Cd   |
| 62.1                                   |               | 6.    | 81    | 178.2          | 3.66                 | 1.97     |                   | 0.29 | 0.02 |

Compost town refuse was taken from Mansoura manufactory for organic manure and mixed with surface soil at rate of 15  $m^3$ fed<sup>-1</sup> then irrigated up to saturation percentages. Then, left for 2 weeks for elucidate the damage

on seedlings and their roots resulted from the heat of decomposition. The chemical analysis of organic manure used in this study is shown in Table 2.

| pН     | EC, dSm <sup>-1</sup> | SP%   |       | %     |      |       |      |      | mg kg <sup>-1</sup> |      |      |
|--------|-----------------------|-------|-------|-------|------|-------|------|------|---------------------|------|------|
| (1:10) | (1:10)                | SP 70 | OM    | OC%   | T.N  | C/N   | T.P  | T.K  | Pb                  | Ni   | Cd   |
| 7.83   | 4.25                  | 95.3  | 21.15 | 12.36 | 0.61 | 20.26 | 0.32 | 0.71 | 7.67                | 2.01 | 0.51 |

Effective Microorganisms (EM) was obtained from Ministry of Agriculture laboratories Cairo, Egypt. EM at rate of 2 ml/L water and humic acid (4 g  $L^{-1}$ ) were sprayed twice, after 6 and 8 weeks from seed sowing.

Ammonium nitrate (33.5% N), Ca-superphosphate (15.5% P<sub>2</sub>O<sub>5</sub>) and K sulphate (48% K<sub>2</sub>O) were the respective sources of N, P and K, respectively. Three treatments of N, P and K fertilizers at rates of 50, 75 and 100 % from the recommended doses for carrot plants, i.e., 60, 40 and 62 kg.fed<sup>1</sup> for N, P and K, respectively were used. Treatments of N, P and K fertilizers were divided into two equal doses and applied after 6 and 10 weeks from planting.

Seeds of Korea cultivar were sown at the end of October in plots (3m long and 70 cm wide). So, the experimental plot was  $2.1 \text{ m}^2/\text{plot}$ .

At harvesting stage; 160 days after sowing, root length , diameter (cm), weight (g) and total roots yield (ton/fed) were determined.

Five roots from each treatment were taken after harvesting to determined carrots chemical and quality ( N, P and K% ) according to the method described by Mertens, (2005a & b) and Agrilasa, (2002) respectively, also, Fe, Zn, Cu, Cd contents were determined according to Kumpulainen *et al.*, (1983) and Khazaei *et al.*, (2017). Chemical content and TSS%, carotene (mg/100g), total carbohydrates%, T.sugar % were determined according to Sadasivam and Manickam, (1996) and V.A (IU) was estimated according to Aremu and Nweze (2017), as quality parameters.

After harvesting, sample of soil was taken to determined available N, P and K according to Reeuwijk, (2002) as well as DTPA extractable Fe, Zn and Cu were determined using atomic absorption spectrometric methods as mentioned by Mathieu and Pieltain (2003).

The obtained data of experiments were subjected to the statistically analysis of variance procedure and means were compared using LSD method at 5% level of significance according to Gomez and Gomez (1984).

## **RESULTS AND DISCUSSION**

#### 1. Yield of carrot:-

Results in Table 3 describe the interaction effect of organic, HA and mineral fertilization on yield of carrot plants after 160 days from sowing date during the studied season.

Root length, diameter (cm), weight (g) and total roots yield (ton/fed) were affected significantly with using all treatments comparing with control. The root length and diameter contribute considerably towards weight and finally yield of carrot. The data indicated that root length and diameter were significantly affected by applying all treatments and the highest significant values from them (16.90 & 4.65 cm) were recorded in plants amended with (Town refuse + EM + H.A + 75% NPK) comparing with the plants from check plots contained the lowest root length and diameter (10.37 & 2.38 cm).

Considerable variations existed in root weight and yield of carrot due to different treatments. The highest root weight (g) and yield (ton/fed) (81. 83 & 13.79, respectively) were recorded with plants amended with (Town refuse + EM + H.A + 75% NPK), which were significantly akin with (Town refuse + EM + H.A + 100% NPK). The lowest root weight and yield (57.63 g & 9.37 ton fed<sup>-1</sup>) were noticed in control pants.

The results suggested that root length, diameter, weight and yield of carrot were significantly enhanced by full dose of organic manure and 75% from chemical fertilizers and foliar application with humic acid and EM.

Table 3. Interaction effect of mineral fertilization, foliar application of humic acid and EM under compost town refuse on yield and its components.

|                                  | Root                | Root              | Root Yield                             |
|----------------------------------|---------------------|-------------------|--|
| Treatments                       | length,             | diameter          | , weight, ton                          |
|                                  | cm                  | cm                | g fed <sup>-1</sup>                    |
| Control                          | 10.37 <sup>k</sup>  | 2.38 <sup>n</sup> | 57.63 <sup>m</sup> 9.37 <sup>n</sup>   |
| Town refuse                      | 10.93 <sup>jk</sup> | 2.55 <sup>m</sup> | 59.67 <sup>1</sup> 9.72 <sup>m</sup>   |
| Town refuse + 50% NPK            | 11.30 <sup>ij</sup> | 2.73 <sup>1</sup> | 61.47 <sup>k</sup> 10.03 <sup>l</sup>  |
| Town refuse $+ EM + 50\%$ NPK    | 12.97 <sup>fg</sup> | 3.26 <sup>i</sup> | 67.30 <sup>h</sup> 11.17 <sup>i</sup>  |
| Town refuse + H.A + 50% NPK      | 13.40 <sup>ef</sup> | 3.43 <sup>h</sup> | 69.43 <sup>g</sup> 11.51 <sup>h</sup>  |
| Town refuse + EM + H.A + 50% NPK | 13.90 <sup>de</sup> | 3.57 <sup>g</sup> | 71.07 <sup>f</sup> 11.83 <sup>g</sup>  |
| Town refuse + 75% NPK            | 11.90 <sup>hi</sup> | 2.88 <sup>k</sup> | 63.47 <sup>j</sup> 10.43 <sup>k</sup>  |
| Town refuse + EM + 75% NPK       | 16.60 <sup>a</sup>  | 4.27 <sup>c</sup> | 79.50 <sup>b</sup> 13.30 <sup>c</sup>  |
| Town refuse + H.A + 75% NPK      | 14.90 <sup>c</sup>  | 3.92 <sup>e</sup> | 75.53 <sup>d</sup> 12.62 <sup>e</sup>  |
| Town refuse + EM + H.A + 75% NPK | 16.90 <sup>a</sup>  | 4.65 <sup>a</sup> | 81.83 <sup>a</sup> 13.79 <sup>a</sup>  |
| Town refuse + 100% NPK           | 12.37 <sup>fg</sup> | 3.06 <sup>j</sup> | 65.47 <sup>i</sup> 10.74 <sup>j</sup>  |
| Town refuse + EM + 100% NPK      | 15.67 <sup>b</sup>  | 4.10 <sup>d</sup> | 77.60° 12.99 <sup>d</sup>              |
| Town refuse + H.A + 100% NPK     | 14.47 <sup>cd</sup> | 3.74 <sup>f</sup> | 73.87 <sup>e</sup> 12.28 <sup>f</sup>  |
| Town refuse $+$ EM $+$ H.A $+$   | 16.67ª              | 4.47 <sup>b</sup> | 80.73 <sup>ab</sup> 13.59 <sup>b</sup> |
| 100% NPK                         | 10.0/"              | 4.47°             | ou./5 <sup>20</sup> 15.59°             |
| LSD at 5%                        | 0.63                | 0.14              | 1.38 0.18                              |
| 2 Chemical content               |                     |                   |  |

#### 2.Chemical content:

## N, P and K concentration:

N, P and K concentration of carrot are presented in Table (4) as affected by the interaction of mineral fertilization at different rates, foliar application of EM and humic acid under organic fertilization with town refuse.

Data presented in Table (4) show high significant increase in N, P and K concentrations of carrot due to the effect of treatments under investigation. Illustrated data found that all treatments significantly affected N, P and K concentration. Treatment of town refuse only was over control. The highest values were (1.78, 0.311 and 2.78%) for N, P and K, respectively, which obtained with Town refuse + EM + H.A + 75% NPK followed by Town refuse + EM + H.A + 100% NPK. On the other hand, the lowest values (0.84, 0.193 and 1.74%) were recorded with the control treatment.

Table 4. Interaction effect of mineral fertilization, foliar<br/>application of humic acid and EM under<br/>compost town refuse on N, P and K<br/>concentration of carrot roots.

| Turture                           | NIO/              | <b>D</b> 0/        | 170/              |
|-----------------------------------|-------------------|--------------------|-------------------|
| Treatments                        | N%                | P%                 | K%                |
| Control                           | 0.84 <sup>m</sup> | 0.193 <sup>n</sup> | 1.74 <sup>m</sup> |
| Town refuse                       | 0.91 <sup>1</sup> | 0.205 <sup>m</sup> | 1.82 <sup>1</sup> |
| Town refuse + 50% NPK             | 0.99 <sup>k</sup> | $0.212^{l}$        | 1.92 <sup>k</sup> |
| Town refuse + EM + 50% NPK        | 1.18 <sup>i</sup> | 0.241 <sup>i</sup> | 2.12 <sup>h</sup> |
| Town refuse + H.A + 50% NPK       | 1.25 <sup>h</sup> | 0.250 <sup>h</sup> | 2.23 <sup>g</sup> |
| Town refuse + EM + H.A + 50% NPK  | 1.32 <sup>g</sup> | 0.258 <sup>g</sup> | 2.28 <sup>g</sup> |
| Town refuse + 75% NPK             | 1.03 <sup>k</sup> | 0.220 <sup>k</sup> | 1.98 <sup>j</sup> |
| Town refuse + EM + 75% NPK        | 1.61 <sup>c</sup> | 0.293 <sup>c</sup> | 2.61 <sup>c</sup> |
| Town refuse + H.A + 75% NPK       | 1.46 <sup>e</sup> | 0.273 <sup>e</sup> | 2.43 <sup>e</sup> |
| Town refuse + EM + H.A + 75% NPK  | 1.78 <sup>a</sup> | 0.311 <sup>a</sup> | 2.78 <sup>a</sup> |
| Town refuse + 100% NPK            | 1.11 <sup>j</sup> | 0.229 <sup>j</sup> | 2.05 <sup>i</sup> |
| Town refuse + EM + 100% NPK       | 1.52 <sup>d</sup> | 0.285 <sup>d</sup> | 2.54 <sup>d</sup> |
| Town refuse + H.A + 100% NPK      | 1.39 <sup>f</sup> | $0.265^{f}$        | 2.36 <sup>f</sup> |
| Town refuse + EM + H.A + 100% NPK | 1.70 <sup>b</sup> | 0.302 <sup>b</sup> | 2.71 <sup>b</sup> |
| LSD at 5%                         | 0.05              | 0.005              | 0.06              |
|                                   |                   |                    |                   |

## Fe, Zn, Cu and Cd:

Concerning the effect of mineral fertilization at different rats, foliar application of humic acid and EM under compost town refuse, data in Table (5) reflect that the nutrients of Fe, Zn, Cu and Cd (mg kg<sup>-1</sup>) of carrots significantly were affected with all treatments under investigation.

Table 5. Interaction effect of mineral fertilization, foliar<br/>application of humic acid and EM under<br/>compost town refuse on Fe, Zn, Cu and Cd (mg<br/>kg<sup>-1</sup>) of carrot roots.

| Treatments                             | Fe                      | Zn                 | Cu                 | Cd                |  |
|--|-------------------------|--------------------|--------------------|-------------------|--|
|  | ( mg kg <sup>-1</sup> ) |                    |                    |                   |  |
| Control                                | 38.57 <sup>m</sup>      | 27.63 <sup>m</sup> | 8.29 <sup>n</sup>  | 1.39 <sup>m</sup> |  |
| Town refuse                            | 40.13 <sup>1</sup>      | 28.83 <sup>1</sup> | $8.64^m$           | 1.49 <sup>1</sup> |  |
| Town refuse + 50% NPK                  | 41.57 <sup>k</sup>      | 30.00 <sup>k</sup> | 8.98 <sup>1</sup>  | 1.62 <sup>k</sup> |  |
| Town refuse + EM + 50% NPK             | 46.53 <sup>h</sup>      | 33.30 <sup>i</sup> | 10.06 <sup>i</sup> | $1.93^{h}$        |  |
| Town refuse + H.A + 50% NPK            | 47.83 <sup>g</sup>      | 34.53 <sup>h</sup> | 10.44 <sup>h</sup> | 2.04 <sup>g</sup> |  |
| Town refuse $+$ EM $+$ H.A $+$ 50% NPK | 49.37 <sup>f</sup>      | 35.90 <sup>g</sup> | 10.79 <sup>g</sup> | $2.15^{\rm f}$    |  |
| Town refuse + 75% NPK                  | 43.30 <sup>j</sup>      | 31.17 <sup>j</sup> | 9.32 <sup>k</sup>  | 1.72 <sup>j</sup> |  |
| Town refuse + EM + 75% NPK             | 53.83°                  | 40.83 <sup>c</sup> | 12.23°             | 2.59 <sup>b</sup> |  |
| Town refuse + H.A + 75% NPK            | 51.17 <sup>e</sup>      | 38.47 <sup>e</sup> | 11.53 <sup>e</sup> | 2.37 <sup>d</sup> |  |
| Town refuse $+$ EM $+$ H.A $+$ 75% NPK | 57.10 <sup>a</sup>      | 43.23 <sup>a</sup> | 13.07 <sup>a</sup> | $2.78^{a}$        |  |
| Town refuse + 100% NPK                 | 44.90 <sup>i</sup>      | 32.60 <sup>i</sup> | 9.68 <sup>j</sup>  | $1.85^{i}$        |  |
| Town refuse + EM + 100% NPK            | 52.53 <sup>d</sup>      | 39.70 <sup>d</sup> | 11.88 <sup>d</sup> | 2.49°             |  |
| Town refuse + H.A + 100% NPK           | 50.60 <sup>e</sup>      | 37.17 <sup>f</sup> | 11.12 <sup>f</sup> | 2.28 <sup>e</sup> |  |
| Town refuse + EM + H.A + 100% NPK      | 55.33 <sup>b</sup>      | 42.07 <sup>b</sup> | 12.52 <sup>b</sup> | 2.71 <sup>a</sup> |  |
| LSD at 5%                              | 1.07                    | 1.09               | 0.21               | 0.08              |  |

As for using compost town refuse alone, significantly increase was observed in Fe, Zn, Cu and Cd of carrot over the control by (4.05, 4.34, 4.22 and 7.19%) for Fe, Zn, Cu and Cd, respectively comparing with control.

The interaction effect among all treatments increased significantly all traits under investigation. The highest mean values were (57.10, 43.23, 13.07 and 2.78 mg kg<sup>-1</sup>) observed with the treatment of town refuse + EM + H.A + 75% NPK comparing with the lowest values with control treatments (38.57, 27.63, 8.29 and 1.39 mg kg<sup>-1</sup>), then followed with nearly mean values of Town refuse + EM + H.A + 100% NPK.

#### **3. Quality of carrots:**

The parameters used for measuring quality in this study are total soluble soilds, total carotene, total carbohydrates, total sugar and vitamin A in the roots of carrot.

Results in Table (6) describe the interaction effect of soil addition of mineral fertilization, himic acid and effective microorganisms by foliar way with compost town refuse after 160 days planting.

Data in the same Table showed that adding compost town refuse alone significantly increased the average values of all quality parameters comparing with the control, but the

highest mean values of total soluble solids, total carotene, total carbohydrates, total sugar and vitamin A in the roots of carrot were indicated with interaction of addition of compost town refuse with 75% from recommended dose and foliar application of humic acid and EM followed by treatment of the same with 100 % from recommended dose comparing with the lowest average values, which recorded with control Table 6. Interaction effect of mineral fertilization, foliar application of humic acid and EM under compost town refuse

on quality parakeets of carrots roots

| The state of the s | TSS                 | Carotene           | T.carbohydraties   | T.sugar           | V.A                  |
|--|---------------------|--------------------|--------------------|-------------------|----------------------|
| Treatments   | (%)                 | (mg/100g)          | (%)                | (%)               | ( <b>IU</b> )        |
| Control  | 7.32 <sup>f</sup>   | 7.29 <sup>n</sup>  | 22.14 <sup>n</sup> | 7.90 <sup>1</sup> | 16610 <sup>i</sup>   |
| Town refuse  | 7.43 <sup>ef</sup>  | 7.48 <sup>m</sup>  | 22.68 <sup>m</sup> | 8.14 <sup>k</sup> | 16550 <sup>i</sup>   |
| Town refuse + 50% NPK  | 7.52 <sup>def</sup> | 7.74 <sup>1</sup>  | 23.14 <sup>1</sup> | 8.21 <sup>k</sup> | 16898 <sup>hi</sup>  |
| Town refuse $+ EM + 50\%$ NPK  | 7.84 <sup>b-f</sup> | 8.33 <sup>i</sup>  | 24.59 <sup>i</sup> | 8.66 <sup>h</sup> | 17312 <sup>fgh</sup> |
| Town refuse + H.A + 50% NPK  | 7.93 <sup>b-f</sup> | 8.52 <sup>h</sup>  | 25.10 <sup>h</sup> | 8.81 <sup>g</sup> | 17523 <sup>efg</sup> |
| Town refuse + EM + H.A + 50% NPK   | 8.02 <sup>b-f</sup> | 8.76 <sup>g</sup>  | 25.64 <sup>g</sup> | 8.97 <sup>f</sup> | 17753def             |
| Town refuse + 75% NPK  | 7.61 <sup>def</sup> | 7.95 <sup>k</sup>  | 23.62 <sup>k</sup> | 8.37 <sup>j</sup> | 16977 <sup>hi</sup>  |
| Town refuse $+ EM + 75\%$ NPK  | 9.43ª               | 9.65°              | 27.55 <sup>c</sup> | 9.57°             | 18576 <sup>ab</sup>  |
| Town refuse + H.A + 75% NPK  | 8.23 <sup>bcd</sup> | 9.24 <sup>e</sup>  | 26.55 <sup>e</sup> | 9.25 <sup>e</sup> | 18222 <sup>bcd</sup> |
| Town refuse + EM + H.A + 75% NPK   | 8.56 <sup>b</sup>   | 10.15 <sup>a</sup> | 28.55 <sup>a</sup> | 9.87 <sup>a</sup> | 18955 <sup>a</sup>   |
| Town refuse + 100% NPK   | 7.71 <sup>c-f</sup> | 8.15 <sup>j</sup>  | 24.08 <sup>j</sup> | 8.52 <sup>i</sup> | 17170 <sup>gh</sup>  |
| Town refuse + EM + 100% NPK  | 8.29 <sup>bcd</sup> | 9.44 <sup>d</sup>  | 27.05 <sup>d</sup> | 9.43 <sup>d</sup> | 18389 <sup>bc</sup>  |
| Town refuse + H.A + 100% NPK   | 8.12 <sup>b-e</sup> | 8.96 <sup>f</sup>  | 26.08 <sup>f</sup> | 9.12 <sup>e</sup> | 17938 <sup>cde</sup> |
| Town refuse + EM + H.A + 100% NPK  | 8.47 <sup>bc</sup>  | 9.91 <sup>b</sup>  | 28.10 <sup>b</sup> | 9.74 <sup>b</sup> | 18749 <sup>ab</sup>  |
| LSD at 5%  | 0.79                | 0.17               | 0.30               | 0.13              | 541.05               |

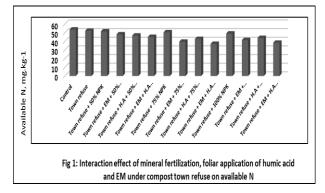
#### 3.Soil nutrients availability:

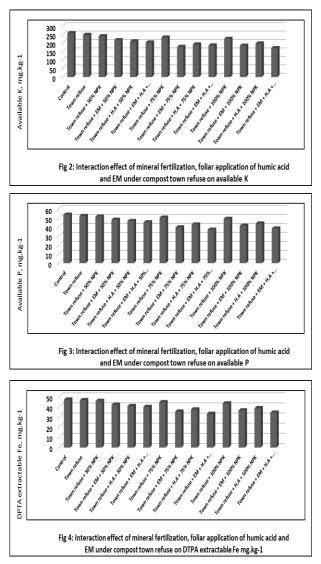
Concentration of available N, P, K as well as DTPAextractable Fe, Zn and Cu mg.kg-1 found in the experimental soil after cropping with carrot as affected with soil addition, are showed in Figures (1 to 6).

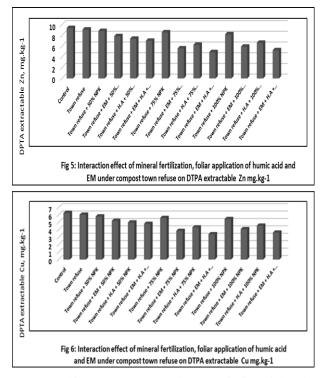
Concentration of N and P in the soil after cropping as indicated in Figures (1, 2 and 3) were generally decreased less than the control as affected by adding treatments. Using CTR as source of organic manure after control recorded the highest values of available N, P and K.

In the following Figures (4, 5 and 6), the interaction effect of different treatments was significantly affected concentration of DTPA-extractable Fe, Zn and Cu mg kg-1 in the soil after harvesting carrot crop. The highest mean values were recorded with control, all treatments under investigation decreased concentration of Fe, Zn and Cu, treatment of town refuse came after control recorded the highest mean values.

These results may be due to the effect of roots activity decreasing of soil pH, consequently increase the on availability of these metals. On the other hand, the content of elements increased with adding the studied organic manure, which already contained moderately amount of these elements, but the average values of nutrients in the soil tended to be over that obtained.







In this respect, Kara *et al.*, (2004) indicated that the addition of CRT to the soil could be enriched soil fertility if it is found applicable and feasible. Moreover, minerals will prefer to be chelated form with organic acids compounds. By this way, extractable elements concentrations will be minimized by using organic material. Similar results were recorded by Awokunmi *et al.*, (2015).

Obtained results can be discussed by clarifying the direct and indirect effects of used treatments on chemical content, quality, yield and its component of carrot roots as follows:

#### Effect of compost fertilization:

Addition of organic manures in form of compost town refuse under this investigation in single form gained less vigor comparing with interaction with other treatments on plant chemical content, quality, yield and its components of carrot as compared to (control). These outcomes could be clarified on the basis of; mineral fertilizers are available forms of soil nutrients, which can be moved much and be more mobilized and readily than organic manure. Organic manure as compost town refuses release nutrients very slowly to the plants. In this way, it is unable for supply excess required amount of nutrients in the critical period of plant growth. This may be due to the probable reason for the higher yield produced by the inorganic fertilizer applied for carrot plant. On a smiler line, the positive effects of compost on chemical, physical and biological properties of soil, where organic matter improves ventilation, soil drainage and increases the soil ability to water retention. It is known that compost is used as a soil amendment which increases availability of elements and improves holding capacity of soils which in turn influences the growth and increases plants production. Due to all these positive effects of compost on yield and its components of carrot, which were significantly improved. Our findings are in agreement with those obtained by Oroka, (2012); Abdel Naby et al., (2013).

#### Effect of bio-fertilizers (effective microorganisms):

EM consists of Lactic acid bacteria, Yeasts, Actinomycetes and Photosynthetic bacteria (Xu 2000). The positive impacts of EM may be due to its components of these microorganisms and its performance on enhancing growth and yield of carrot plants whether directly or indirectly. Siqueira *et al.*, (2012), Abdel Naby *et al.*, (2013).

### Effect of Humic acid:

Using humic acid as growth regulator may have a lot biochemical impacts either at cell wall membrane permeability level or the cytoplasm including increment respiration rates and photosynthesis in plants leading to promoting the nutrients uptake through the stimulation of microbiological activity.

These results matched well with those obtained by Abou El-Nasr and Ibrahim, (2011); Dinu *et al.*, (2012).

#### Effect of NPK:

It can attribute these results, to the indirect and direct influences of NPK nutrients on vegetative growth parameters of carrot which reflected on improvement of yield and quality.

The addition of 75% from used NPK gave the highest values of yield. The obtained results may be due to the positive effects of N, P and K elements on plant growth and translocation of carbohydrates from the leaves to carrot roots which reflected on yield and quality. Our findings are in agreement with those obtained by Ashwini kumar *et al.*, (2007), Abdel Naby *et al.*, (2013).

The interactive effect between compost, bio-fertilizer (EM), humic acid and 75% NPK as well as compost gave the highest values of aforementioned parameters. These results can be attribute to the positive collection effects of organic, bio and mineral fertilization on vegetative growth and yield of carrot plants. These results are in the same line with those obtained by Bruno *et al.* (2007), Abdel Naby *et al.*, (2013).

## CONCLUSION

From the above mentioned results it was noticed that fertilization with compost town refuse plus bio-fertilizer (EM) + humic acid and 75% NPK gave the highest values of yield of carrot roots, also, the economical, environmental and quality parameters point of view, and gave the highest values of carrot quality parameters.

### REFERENCES

- Abdel Naby, H. M. E.; K. K. Dawa; E. E. El-Gamily and N. M. Salem (2012). Effect of mineral, organic fertilization and some foliar application treatments on growth and bulb yield of onion. J. Plant Production, Mans. Univ., 3 (8): 2265-2276.
- Abdel Naby, H. M. E.; K. K. Dawa; E. E. El-Gamily and S. M. Abd El-Hameed (2013). Effect of organic, bio and mineral fertilization on yield and quality of carrot plants. J. Plant Production, Mans. Univ., 4 (2): 335 – 349.
- Abou El Nasr, M. E. and E. A. Ibrahim (2011). Effect of different potassium fertilizer rates and foliar application with some sources of potassium on growth, yield and quality of carrot plants (*Daucus carota* L.). J. Plant Production, Mans. Univ., 2 (4) : 559-569.

- Agrilasa, (2002). Handbook on feeds and plant analyses. AGRILASA, Pretoria. South Africa.
- Ahmad, B.; K. Bakhsh and S. Hassan (2004). Economics of growing carrot, Faculty of Agricultural Economics and R.S., University of Agriculture, Faisalabad. A report submitted to Pakistan Agricultural Research Council (PARC), Islamabad, Pakistan.
- Albayrak, S. and N. Camas (2005). Effects of different levels and application times of humic acid on root and leaf yield and yield components of forage turnip (*Brassica rapa* L.). J. of Agronomy, 4 (2): 130-133.
- Ali, A. M. Y.; A. M. Solaiman, K. C. Saha (2016). Influence of organic nutrient sources and neem (*Azadirachta*) products on growth and yield of carrot. Inter. J. Crop Sci. and Tech., 2 (1): 19-25.
- Amjad, M.; S. Naz and S. Ali (2005). Growth and seed yield of carrot as influenced by different regimes of nitrogen and potassium. J. Res. Sci., 16 (2): 73-78.
- Aremu S. O. and C. C. Nweze (2017). Determination of vitamin A content from selected Nigerian fruits using spectropho-tometric method. Bangladesh J. Sci. Ind. Res. 52(2): 153-158.
- Ashwini, K.; M. K. Rana and K. S. Baswana (2007). Effect of crop residues and farm yard manure on yield and quality of carrot (*Daucus carota* L.) roots. Horti. Soc. of Haryana. 36 (314): 367-369.
- Atta Poku, P.; K. Agyarko, H. K. Dapaah and M. M. Dawuda (2014). Influence of mucuna pruriens green manure, NPK and chicken manure amendments on soil physico-chemical properties and growth and yield of carrot (*Daucus carota* L.). J. Agric. and Sustainability, 5 (1): 26-44.
- Awokunmi, E. E.; S. S. Asaolu, S. O. Adefemi and A. Y. Gbolagade (2015). Contributions of municipal solid waste to heavy metal concentration in soil near oke ese dumpsite, Ilesha, Osun State, Nigeria, Inter. J. of Environmental Protection, 5 (1): 44-51.
- Bruno, R. de LA; J. S. Viana; V. F. Silva; G. B. Bruno and M. F. Moura (2007). Production and quality of seeds and roots of carrot cultivated under organic and mineral fertilization. Hort. Brasileira., 25:2, 170-174.
- Dauda, S. N.; F. A. Ajayi and E. Ndor (2008). Growth and yield of water melon (*Citrullusla natus*) as affected by poultry manure application. J. Agric. Soc. Sci., 4 (4): 121.
- Dimitri, C. and C. Greene (2002). Recent growth patterns in the U.S. Organic foods market (USDAEcon. Res. Serv., Agric. Info. Bul. 777).
- Dinu, M.; R. Soare and M. G. Dumitru (2012). Effect of carrot seed wetting with biostimulating substances on crop production in early field. Biologie Horti. Techno. Ingeria mediului, XVII (LIII): 165-170.
- Fritz, V. A. (2013). Growing carrots and other root vegetables in the garden. Technical Bull. Extension Horticulturist, Department of Horticultural Science. Southern Research and Outreach Center. University of Minnesota, USA.
- Gomez, K. A. and A. A. Gomez (1984). "Statistical Procedures for Agricultural Research". John Wiley and Sons, Inc., New York.pp:680.

- Habashy, N. R.; W.A. Amal and N. Z. Rafat (2008). Effect of organic and bio-fertilizers on phosphorus and some micronutrients availability in a calcareous soil. Res. J. Agric. & Biol. Sci., 4(5): 452-462.
- Habimana, S., C. Mukeshimana, E. Ndayisaba and A. Nduwumuremyi (2015). Effect of Poultry Manure and NPK (17-17-17) on growth and yield of carrot in Rulindo District, Rwanda. Inter. J. Novel Res. in Life Sci., 2 (1): 42-48.
- Haluschak, P. (2006). Laboratory Methods of Soil Analysis. Canada-Manitoba Soil Survey. April
- Kara, E.; U. Pirlak, and H. G. Özdilek, (2004). Evaluation of heavy metals' (Cd, Cu, Ni, Pb, and Zn) distribution in sowing regions of potato fields in the province of nigde, turkey. Water, Air, and Soil Pollution 153: 173–186.
- Kazemi, M. (2014). Effect of Foliar Application of Humic Acid and Calcium Chloride on tomato growth. Bull. Env. Pharmacol. Life Sci., 3 (3) February: 41-46.∖
- Khazaei, H.; R. Podder, C. T. Caron, S. S. Kundu, M. Diapari, A. Vandenberg, and K. E. Bett (2017). Marker–Trait Association Analysis of Iron and Zinc Concentration in Lentil (*Lens culinaris* Medik.) Seeds. The plant genome, 10 (2): 1-8.
- Kiran, M.; M. S. Jilani, K. Waseem and Sarfaraz Khan Marwat (2016). Response of Carrot (*Daucus carota* L.) Growth and Yields to Organic Manure and Inorganic Fertilizers. American-Eurasian J. Agric. & Environ. Sci., 16 (6): 1211-1218.
- Kulikova N. A., Stepanova E.V., Koroleva O.V. (2005). Mitigating activity of humic substances:direct influence on biota, Perminova *et al.* (eds.), Springer. rinted in the Netherlands.Use of Humic Substances to Remediate Polluted Environments: From Theory to Practice, pp. 285 - 309.
- Kumpulainen, I.; A. M. Raittila; I. Lehto, and P. Koiristoinen, (1983). Electro thermal Atomic Absorbtion spectrometric determination of heavy metals in foods and diets. J. Associ. Off. Anal. Chem., 66: 1129-1135.
- Lavanya, L.; T. Geretharanand and K. D. Harris (2013). Effect of Organic Manures and Inorganic Fertilizer on Growth and Yield of Carrot (*Daucus carrota* h.). ASRS, FAS, SEUSL: 1-3.
- Mathieu, C., and F. Pieltain, (2003). Chemical Analysis of Soils. Selected methods, France, pp; 387.
- Mertens, D., (2005a). AOAC official method 922.02. Plants preparation of laboratuary sample. Official methods of analysis, 18<sup>th</sup> edn. North Frederick Avenue, Gaitherburg, Maryland, pp.1-2
- Mertens, D., (2005b). AOAC Official method 975.03. Metal in plants and pet foods. Official methods of analysis, 18th edn. North Frederick Avenue, Gaitherburg, Maryland, pp. 3-4
- Mohan, B. (2008). Evaluation of organic growth parameters on yield of dry land and vegetable crops in India. J. Organic Systems, 3: 23–36.
- Olle, M. and I. H. Williams (2013). Effective microorganisms and their influence on vegetable production – a review. J. Horti. Sci. & Biotech., 88 (4): 380–386.

#### J. of Soil Sciences and Agricultural Engineering, Mansoura Univ., Vol 12 (1), January, 2021

- Oroka, F. O. (2012). Comparative effects of municipal solid waste compost and npk fertilizer on the growth and marketable yield of *celosia argentea* L. New York Sci. J., 5 (10): 34-38.
- Pena-Mendez, E. M., H. Josef and J. Patocka (2005). Humic substances compounds of still unknown structure: applications in agriculture, industry, environment, and Biomedicine. J. Appl. Biomed 3: 13-24
- Przygocka-Cyna K., Grzebisz W., Łukowiak R. (2018). Effect of bio-fertilizer amendment on agrochemical properties of soil cropped with vegetables. J. Elem., 23 (1): 163-177.
- Reeuwijk, L. P. (2002). Procedures For Soil Analysis. Inter. Soil Ref. and Info. Center. Food and Agric. Organization of the United Nations.
- Sadasivam, S., and A. Manickam, (1996). Biochemical Methods, 2<sup>nd</sup> Ed. New age inter. India.
- Sarma, I.; D. B. Phookan and S. Boruah (2015). Influence of manures and biofertilizers on carrot (*Daucus carota* L.) cv. Early Nantes growth, yield and quality. J. Ecofriendly Agric., 10 (1): 25-27.

- Shahein, M. M.; M. M. Afifi and A. M. Algharib (2014). Assessing the Effect of Humic Substances Extracted from Compost and Biogas Manure on Yield and Quality of Lettuce (*Lactuca sativa L.*). American-Eurasian J. Agric. & Environ. Sci., 14 (10): 996-1009.
- Siqueira, M. F. B.; S. Udré, C. P. A. Lmeida, L. H. P. Egorerl, A. P. R. and F. A. Kiba (2012). Influence of Effective Microorganisms on Seed Germination and Plantlet Vigor of Selected Crops. http://futuretechtoday. com/em/EMSeedGermPlantVigor.pdf.
- Tejada, M.; M. T. Hermendez and C. Carcia (2006). Application of two organic amendments on soil restoration: Effects on the soil biological properties J. Environ. Qual., 35: 1010-1017.
- Uriah, L. A. and U. Shehu (2015). Environmental risk assessment of heavy metals content of municipal solid waste used as organic fertilizer in vegetable gardens on the Jos Plateau, Nigeria. American J. Environ. Protection; 3(6-2): 1-13.
- Xu, H. (2000). Effects of a microbial inoculant and organic fertilizers on the growth, photosynthesis and yield of sweet corn. J. Crop Prod., 3:183–214.

# تأثير الرش بالهيوميك أسيد والكتلة الحيوية والتسميد المعدني على المحصول وجوده الجزر تحت التسميد العضوي كريم فكري فوده قسم الأراضي – كليه الزراعة – جامعة المنصورة

تم اجراء التجربة في مزرعة كليه الزراعة جامعه المنصورة خلال ٢٠١٨ للتحقق من نمو ومحصول وجوده نبات الجزر صنف كوريا تحت تأثير معاملات مختلفة من التفاعل المشترك لإضافة التسميد المعدني بمعدلات (٥٠، ٧٥ و ١٠٠% من الموصي به) والرش بحمض الهيوميك والكتلة الحيوية جميعها تحت الإضافة الثابتة من السماد العضوي (سماد قمامه المدن) خلال موسم ٢٠١٧-٢٠١٨. صممت التجربة في قطاعات كامله العشوانية لـ ١٤ معامله مختلفة كررت ٣ مرات. انتهت الدراسة إلى أن إضافة سماد القمامة المدن) خلال موسم ٢٠١٧-٢٠١٨. صممت التجربة في قطاعات كامله العشوانية لـ ١٤ معامله مختلفة كررت ٣ مرات. انتهت الدراسة إلى أن إضافة سماد القمامة مع ٢٥% من التسميد المعدني والرش بحمض الهيوميك والكتلة الحيوية أدى للحصول على اعلى قبم للصفات طول، قطر، وزن الجذر والمحصول الكلى كذلك محتوى الجذر من التسميد المعدني والرش بحمض الهيوميك والكتلة الحيوية أدى للحصول على اعلى قبم الصفات طول، قطر، وزن الذائبة، الكار وتين، الكريو هيدر ات الكنية روجين، الفوسفور، البوتاسيوم، الحديد، الزنك، النحاس، الكادميوم بالإضافة الى صفات المول، ولكاح الكلية الذائبة، الكار وتين، الكريو هيدر ات الكلية مي التربين أ جميعها كمصدر لحلاوة الجزر مقار نه بالكودي أم النسبة لمحتوى التربة بعد الحصاد من الذائبة، الكار وتين، ولي وليدر الك المنكريك الكلية وفيتامين أ جميعها كمصدر لحلاوة الجزر مقار نه بالكود أم البيسبة لمحتوى التربة بعد الحصاد من الذائبة، والفوسفور والحديد والنحاس والزنك كانت اعلى المستويات عند إضافة سماد قمامه المدن كمعامله مدروسة بعد معامله الكونترول التى سجلت اعلى القيم.