EFFECT OF VITAMIN ADDITIVE AND COLONY MAN-AGEMENT ON HONEY BEE PERFORMANCE [28]

Elbassiouny¹, A.M.

ABSTRACT

The effect of both beekeeping processes (compressed bees **Cb** and traditional beekeeping **Tb**) and food diets (vitamins mixed with pollen grains, pollen grains only and plain sugar syrup) on the colony build up were studied during February – April, 2004, at the apiary belonging to Faculty of Agriculture, Ain Shams University. Feeding colonies with supplementary vitamins plus pollen grains resulted after four brood cycles significantly high daily rates of rearing brood (523 and 434 brood cells for Cb and Tb, respectively) and drawing combs (4.31 and 1.61 combs for Cb and Tb, respectively) compared to either unique pollen grains (432 and 338 brood cells and 3.2 and 1.19 combs for Cb and Tb, respectively) or plain sugar syrup (313 and 219 brood cells and 2.1 and 0.79 combs for Cb and Tb, respectively). On the other hand, the worker's longevity recorded vice versa which were 21.2 26.2, 23.8 days for colonies fed on vitamins plus pollen grains, pollen grains, and sugar syrup, their workers were hoarded 236, 220 and 191 mg of sugar syrup / 3 days, respectively.

Keywords: Honey bee, Apis mellifera, Vitamins, Pollen, Drawing combs, Brood, Hoarding - Longevity

INTRODUCTION

The normal development and growth of honey bee colony is often hampered by an insufficient pollen supply. Honey bees use the protein portion of pollen mainly to provide structural elements of muscles, glands and other tissues (**Brouwers, 1983 and Ricciardelli** *et al* **1987**). Therefore, bees tend to collect pollen (**Hellmich & Rothenbuhler, 1986 and Stabentheiner & Kaslberger, 1997**), but the weather conditions (Wille, 1985 and Blaschon et al 1999), floral origin (Diaz et al 1996 and Serra & Escala, 1997), the genetic differentiation between bee races (Hellmich, 1983) and the empty space of cells (Eischen et al 1983) play an important role for foraging bees to collect and hoard pollen.

Pollen grains from different sources vary in their nutritional values, especially vitamins (Imdorf *et al* 1998; Mladenovic *et al* 1999 and Karacaoglu *et al*

(Received September 21, 2005) (Accepted October 8, 2005)

¹⁻ Plant Protection Department, Faculty of Agriculture, Ain Shams University, Shoubra El-Kheima, Cairo, Egypt

2003) and so far their biological effects (Herbert *et al* **1985** and Funari *et al* **2003**). Consequently, the emerging bee is directly influenced by the pollen consumption of the nurse bees (Zhou *et al* **1991**). It is known that the mixture of pollen offered complete diet for the bees. So, either the dearth of pollen or pollen from one source is result insufficient vitamins for the bees. Therefore vitamins must be supplied in the proper balance with other food components, since it was shown that the vitamins requirements are related to the dietary protein level (Dietz, **1975**).

The present study aimed to compare the effect of pollen and certain vitamins on the build-up of honey bee colonies to be ready for the main honey crop (clover) especially after relatively poor spring build-up.

MATERIAL AND METHODS

The present work was conducted in the apiary belonging to Faculty of Agriculture. Ain Shams University during February – April, 2004. Thirty free flying colonies of nearly same strength each was (five combs each) headed with newly open mated Carniolan queen were divided into two sets. Bees in the first set colonies were compressed on two combs only, while those in the second set were received traditional beekeeping. Each colony in both sets was provided with frame of wax foundation and the surplus of foundations were added ad libitum as the time progress as the colony needed. The colonies each set were divided into three groups; each group contained five colonies (replicates). Colonies of each group were offered one of the following food regimes:

A: sugar syrup (1:1) plain.

B: sugar syrup (1:1) plus pollen grains 10%.

C: sugar syrup (1:1) plus pollen grains 10% and fortified with Vitamins.

One liter of 50% sugar syrup was offered to each experimental colony of group A. The available pollen loads, which previously collected by the bees (mostly corn), were crushed in blender then added to the sugar syrup by weight just before offered to the bees in colony of group B.

Medicinal (SUPRAVIT) vitamins capsule, each contains: Vit.A (2000iu), Vit. D₃ (200iu), Vit. H (10mg), Vit. B₁ (15mg), Vit.B₂ (3mg), Vit.B₆ (2mg), Vit.B₁₂ (5ug (micro gram)), Biotin (3ug), Calcium D-pantothenate (3mg), Vit.C (50mg), Folic acid (25ug), Nicotinamide (15mg), Amio benzoic acid (50mg), L-Lysine (20mg), Rutin (10mg), Fe (10mg), k (2mg), Cu (1mg), Zn(1mg), Mg(1mg), Ca(5mg), Pollen extract (16.6mg) were used. Each colony of group C was received one capsule in each feeding time. which prepared by dissolving it in the sugar syrup just before offering to the bees. The different type of food regimes were provided to each colony one time weekly.

The effect of the fore- mentioned nutritional treatments on the colony build up was measured by counting the worker sealed broods and the drawing cells of wax foundation at 13-day interval and calculating their daily rates of both brood rearing and drawing the cells of wax foundation. The percentage of drawing combs was estimated by dividing the area measured on the total area of both sides of wax foundation which represent 1539 cm²/ 5986 cells (3.889 cells / cm²).

The longevity of the emerged workers after feeding the previous diet regimes was obtained as follows: sealed worker brood comb from each replicates of each feeding groups were kept separately in an incubator at 33 °C and 70% R.H. until emerging, 100 workers from each replicate of each feeding regime were kept just after emergence in wooden cage with screen sides (21x12x8 cm) provided from its top with a piece of wax comb to hold the bees on it. Each cage was also provided with a conical glass with muslin cover containing 50% sugar solution and situated upside down to let the bees suck the syrup from it. Daily observation was made to count the died bees in the successive day until all bees were died.

To study hoarding behaviour, 100 workers from those found on honey combs of each replicate from each feeding treatments were taken, anaesthised and placed in cages (previously described). After three days, the amounts of transferred sugar syrup were recorded, thereafter calculating the amount per bee.

RESULTS AND DISCUSSION

Brood rearing activity

As seen in Table (1) and Fig.(1), highly significant variance between the three feeding diet groups after each brood cycle was found in compressed bee colonies. The daily brood rearing after offering plain sugar syrup only averaged 181.2, 219.8, 269.6 and 313.6 brood cells/day after first, second, third and fourth brood cycles, respectively. Additional of pollen grains (10%) to the sugar syrup caused an obvious increase in the daily brood rearing, i.e., 226.6, 285.6, 345.8 and 432.2 brood cells / day after first, second, third and fourth brood cycles, respectively. In case of bees received pollen grains (10%) fortified with supplementary vitamins, the daily brood rearing reached the maximum (249.8, 336.2, 416.2 and 523 brood cells/day after first, second, third and fourth brood cycles, respectively).

In case of traditional beekeeping, Table (2) and Fig. (1), the lowest daily brood rearing were 109.4, 145.8, 187.6 and 219.2 brood cells / day for the first, second, third and fourth brood cycles, respectively for plain sugar syrup; 171.8, 214.2, 264.4 and 318.4 brood cells / day, respectively after adding pollen grains (10%) and 196.2, 273.2, 342.6 and 434.2 brood cells / day, respectively, when bees were received pollen grains (10%) fortified with supplementary vitamins.

The present data coincide with those of **Imdorf** *et al* (1998) and Karacaoglu *et al* (2003) who reported that, the bees' need to complete diet either founded in mixture of pollen or fortify the pollen grains (if from one source) with vitamins to rear brood. Moreover, the beekeeping processes play an important role for regulating conditions inside the hive to obtain high colony build-up.

Drawing the cells of wax foundation

Generally, compressed bees on two combs in the colony encourage the workers to draw more cells of wax foundation to offer suitable space for egg laying by the queen. Data in Table (3) and Fig. (2) show that, in case of compressed bees, workers started to draw cells / day with high numbers, but with significant variation among groups according to feeding diets. In the 1st brood cycle means of 294.7, 419 and 612.4 drawn cell / day

Elbassiouny

Treatments	Rep.	Brood cycles			
		1^{st}	2^{nd}	3^{rd}	4 th
Plain sugar syrup	1	149	198	227	283
	2	197	235	287	312
	3	207	257	311	361
	4	168	201	254	291
	5	185	208	269	315
	Mean	181.2 ^A	219.8 ^A	269.6 ^A	313.6 ^A
	\pm S.D.	± 20.7	± 22.8	± 29.9	± 26.9
	1	221	303	362	438
	2	227	312	391	481
Sugar syrup + Pollen (10%)	3	298	274	318	416
	4	200	278	349	444
	5	187	261	309	392
	Mean	226.6 ^B	285.6 ^B	345.8^{B}	432.2 ^B
	±S.D.	± 38.5	± 23.9	± 29.8	± 26.7
	1	234	332	418	501
C	2	205	294	392	493
Sugar syrup + Pollen (10%) + Vitamins	3	289	375	451	557
	4	295	366	424	542
	5	226	314	396	522
	Mean	249.8 ^B	336.2 ^C	416.2 ^C	523 ^C
	\pm S.D.	± 35.8	± 30.6	± 24.3	± 21.1
F		6.664**	22.547**	33.893**	39.118**
L.S.D.		± 50.2	± 37.9	± 42.1	± 40.1

Table 1. Average daily rates of brood rearing during four brood cycles after feeding
three different food diets in bees compressed on low number of combs

Arab Univ. J. Agric. Sci., 14(1), 2006

Treatments	Rep.	Brood cycles			
		1 st	2^{nd}	3 rd	4 th
Plain sugar syrup	1	135	185	214	261
	2	117	169	204	225
	3	88	105	156	189
	4	114	146	190	215
	5	93	124	174	206
	Mean	109.4 ^A	145.8 ^A	187.6 ^A	219.2 ^A
	±S.D.	± 17.1	± 29.0	± 20.8	± 24.0
	1	198	255	295	410
Sugar syrup + Pollen (10%)	2	181	226	294	278
	3	141	187	215	287
	4	162	201	248	305
	5	177	202	270	312
	Mean	171.8 ^B	214.2 ^B	264.4 ^B	338.4 ^B
	\pm S.D.	± 19.2	± 30.2	± 23.9	± 39.2
	1	209	304	354	463
C	2	171	219	285	370
Sugar syrup + Pollen (10%) + Vitamins	3	218	326	386	482
	4	184	246	335	426
	5	199	271	353	430
	Mean	196.2 ^C	273.2 ^C	342.6 ^C	434.2 ^C
	\pm S.D.	± 16.9	\pm 38.5	\pm 33.1	± 38.3
F		19.39**	14.387**	22.54**	21.639**
L.S.D.		± 21.3	± 46.6	± 43.9	± 58.1

Table 2. Average daily rates of brood rearing during four brood cycles after feeding three different food diets in bees received traditional beekeeping

Elbassiouny

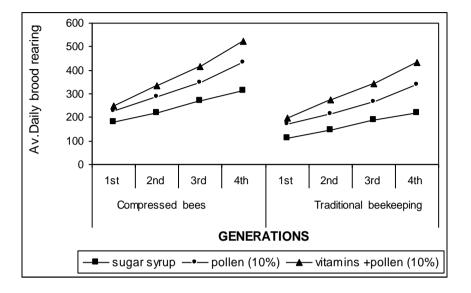


Fig. 1. Comparison between average daily brood rearing rates in compressed bees or those received traditional beekeeping, all were fed with different types of food

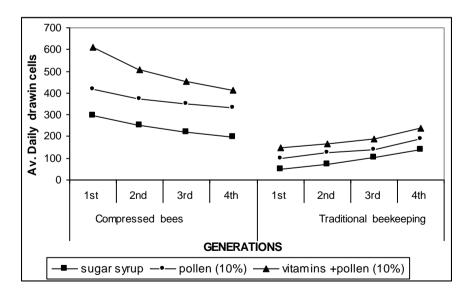


Fig. 2. Comparison between average daily drawing cells in compressed bees or those received traditional beekeeping, all were fed with different types of food.

Arab Univ. J. Agric. Sci., 14(1), 2006

were recorded for plain sugar syrup, pollen (10%) and pollen grains (10%) fortified with vitamins, respectively. As the time progress till the 4th brood cycle, the number of drawn cells / day decreased and reached 198, 331.5 and 414.4 for the three respective mentioned groups. This may be due to the need of colony for combs and increase the number of drawn combs which reached 2.1, 3.2 and 4.31 drawn combs for the three mentioned groups, respectively (Fig. 3).

On the other hands, in the set of colonies which received traditional beekeeping, more space for queens to lay eggs was found. The number of drawn cells / day in the 1^{st} brood cycle was 50.6, 96.7

and 147.3 for plain sugar syrup, pollen (10%) and pollen grains (10%) fortified with vitamins, respectively (Table 4 and Fig. 2). As the time progress till the 4th brood cycle, the number of drawn cells / day increased gradually to reach 138.1, 188.8 and 239.4 for the three mentioned groups, respectively.

The total numbers of drawn combs were still lower than that in case of compressed bees as 0.79, 1.19 and 1.61 drawn combs / day were recorded for the three mentioned groups, respectively (Fig. 3).

The data indicate that bees tend to regulate their effort for colony performance according to its needs.

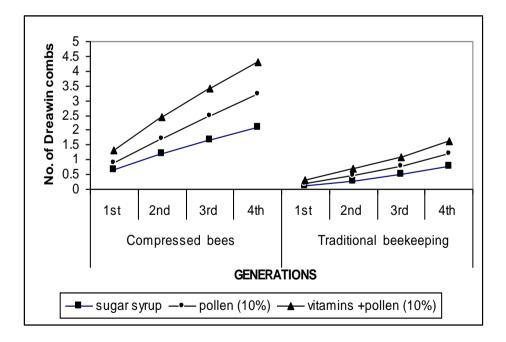


Fig. 3. Comparison between average number of drawing combs in compressed bees or those received traditional beekeeping, all were fed with different types of food

Arab Univ. J. Agric. Sci., 14(1), 2006

Honey bee performance

435

Worker's longevity

The life span of the newly emerged worker bee, showed significant differences among food diets offered to the worker bees (Table 5). The longest longevity was recorded when workers were fed on pollen 10% (26.2 days) followed by those fed on plain sugar syrup (23.8 days). Workers fed on supplementary vitamins significantly came the last in order (21.2 days). The vitamins encourage the bees to fast build up their colony; it decreased their life span (**Dietz, 1975**).

Table 5. Average worker's longivitie (days) after feeding their colonies on three different food diets.

Replicates	Plain sugar syrup	Sugar syrup + Pollen (10%)	Sugar syrup +Pollen (10%) +Vitamins
1	23	23	20
2	26	25	22
3	21	29	23
4	24	28	19
5	25	26	22
Mean±S.D.	$23.8{\pm}1.9^{b}$	26.2±2.1ª	$21.2\pm$ 1.6 $^{\rm c}$
F		6.136**	:
L.S.D.	± 2.031		

Hoarding behaviour

The hoarding behaviour as expressed by the quantity of sugar syrup transferred by caged worker bees in limit time, which use, as an indicator for the tendency of free flying workers to gather nectar is an economically important characteristic behaviour. Data in Table (6) show that the bees whose fed on vitamins plus pollen 10% transferred highest amount of sugar syrup through 3 days (236 mg / bee) followed by those fed on pollen 10% (220 mg / bee) with no significant differences between them. The plain sugar syrup significantly came the last in order (191 mg / bee).

From the fore – mentioned results, it could be concluded that food requirements as a complete diet play an important role for colony build up. The lack of vitamins due to unique pollen source has negative effect; therefore it must be add to the food offered to the colony which encourages the worker bees to be more active either for brood rearing or drawing wax foundation. Moreover, the beekeeping process also very important for colony performance which encourage the bees to thermoregulate their hive and arrange their nest.

Table 6. Average worker's hoarding behaviour (bee / 3 days mg) after feeding their colonies on three different food diets.

Replicates	Plain sugar syrup	Sugar syrup + Pollen (10%)	Sugar syrup +Pollen (10%) +Vitamins
1	182	251	270
2	171	197	222
3	203	205	251
4	209	230	230
5	190	217	207
Mean \pm S.D.	191 ± 13.8 ^b	220 ± 19.1^a	236 ± 24.8^{a}
F		4.629*	
L.S.D.		± 26.8	

REFERANCES

Blaschon, B.; H. Guttenberger; N. Crailsheim Hrassingg; K. (1999). Impact of bad weather on the development of the broodnest and pollen honeybee colony stores in а (Hymenoptera: Apidae). Entomologia-Generalis. 24(1): 49-60.

Brouwers, E.V. (1983) Activation of the hypopharyngeal glands of honeybees in winter *J. Apic. Res. 22(3): 137-141*.

Diaz, L.E; G.E. Fernandez; C.C. Alvarez and O.P. Saa (1996). Contribution to the understanding of the floral origin and chemical composition of bee- collected pollen in Galicia, Spain. Boletin de la Real Sociedad Espanola de Historia Natural, Seccion Biologica. 92: (1): 4,195–202.

Dietz, A. (1975). Nutrition of the adult honey bee. *The Hive and the Honey Bee pp. 137-140*. Dadant and Sons. Hamilton, Illinois, USA.

Eischen, F.A.; W.C. Rothenbuhler; J.M. Kulincevic (1983). Brood rearing associated with a range of worker-larva ratios in the honeybee. J. Apic. Res. 22(3): 163-168.

Funari, S.R.; H.C. Rocha; J.M. Sforcin; H.G. Filho; P.R. Curi; S.M. Dierckx and R.O. Orsi (2003). Bromatological and mineral compositions of collected pollen for Africanized honey bee (*Apis mellifera* L.) in Botucatu, Sao Paulo State. *Archivos Latinoamericanos de Produccion Animal.* 11 (2): 87–93.

Hellmich, R.L. (1983). Genetic and behavior analyses of pollen hoarding in the honey bee *Apis mellifera* L. *Ohio State Univ., Columbus, USA Bibliographic citation: p. 109.*

Hellmich, R.L.; W.C. Rothenbuhler

(1986) Relationship between different amounts of brood and the collection and use of pollen by the honey bee (*Apis mellifera* L.). *Apidologie.*, 17(1): 13-20. Herbert, E.W.; J.T. Vanderslice; D.J. Higgs (1985). Effect of dietary vitamin C levels on the rate of brood production of free-flying and confined colonies of honey bees. *Apidologie.* 16(4): 385-394. Imdorf, A.; M. Rickli; V.

Kichenmann; S. Bogdanov and H. Wille (1998). Nitrogen and mineral constituents of honey bee worker brood during pollen shortage. *Apidologie*, 29(4): 315–325.

Karacaoglu, M.; H.V. Gencer and A.U. Koc (2003). Effects of supplemental feeding on brood production and honey yield of honey bee) *Apis mellifera* L.) colonies in the Aegean Region. *J. Anim. Produc.* 44(2): 47 – 54.

Mladenovic, M.; V. Mladan and V.N. Dugalic (1999). Effect of vitaminmineral preparation on development and productivity of bee colonies. Acta Veterinaria Beogarad. 49(2-2): 177–184. Ricciardelli, D.; G. Albore; B.M. Battaglini; N. Isidoro (1987). Development of the hypopharyngeal glands in honeybees fed on pollens or pollen substitutes. Apicoltura No. 3: 15-36.

Serra, B.J. and J.R. Escola (1997). Nutrient composition and microbiological quality of honey bee collected pollen in Spain. J. Agric. and Food Chemistry. 45(3): 725 -732.

Stabentheiner, A.; G. Kastberger (1997). Seasonal and daily variation of honeybee dancing temperature under constant feeding conditions. *Apidologie*. 28(6): 385-398.

Wille, H. (1985). Further results on the brood rhythm of honeybee colonies. Schweizerische-Bienen-Zeitung. 108(7): 327-343.

Zhou-R; Y. Tang; X. Zhou (1991). Nutritional evaluation of proteins of honeybee larvae. Shipin-Kexue, 138: 5-12.

مجلة اتحاد الجامعات العربية للدراسات والبحوث الزراعية، جامعة عين شمس، القاهرة، ١١٢٤)، ٢٢٧-٤٣٨، ٢٠٠٦

تأثير اضافة الفيتامينات وإدارة الطائفة على أداء نحل العسل [\ \] عادل محمد البسبوني

قسم وقاية النبات - كلية الزراعة - جامعة عين شمس - شبرا الخيمة - القاهرة - مصر

درس تأثير عمليات النحالة (التقليدية – الطوائف التي تغذت على حبوب اللقاح ضغط النحل على أقل عدد من الاقراص) (٤٣٢، ٣٣٨ عـين حضنة و ١,١٩ ٣,٢ وكذلك تآثير التغذية (حبوب اللقاح المدعمة قرص ممطوط على التوالي) أو الطوائف التي بالفيتامينات- حبوب اللقاح وحيدة المصدر – تغذت على محلول سكرى (٣٢٣– ٢١٩ المحلول السكري) على نشاط تربية الحضنة، عين حضنة ٢,١٤ -٧٩، قرص ممطوط). على العكس، فإن عمر الشغالات التي تغذت طوائفها على حبوب اللقاح المدعمه بالفيتامينيات سيحلت أقل معدل للعمر ٢١,٢ يوما مقارنة بكلا من حبوب اللقاح ٢٦,٢

كما اظهرت نتائج سلوك تخزين المحلول السكرى ان الطوائف التي تغذت على حبوب اللقاح المدعمة بالفيتامينات ، حبوب اللقاح وحيدة المصدر، المحلول السكري قد سحبت ۱۹۱، ۲۲۰، ۲۳۱ ملجرام محلول سکری /

مط الاساس الشمعي، عمر الشغالات، سلوك التخزين. في الفترة من فبرابر – ابريل ٢٠٠٤ بمنحل كلية الزراعة- حامعة عين شمس.

أظهرت طوائف نحل العسل التي غذيت على حبوب اللقاح المدعمه بالفيتامينات لمدة بوما، والمحلول السكري فقط ٢٣,٨ يوما. ٤ دورات حضنه فروقا معنوبه واضحة في المعدل اليومي لتربية الحضنة (٥٢٣، ٤٢٤ عبن حضنة للنحل المضغوط والنحالة التقايدية، على التوالي) وكذلك في عدد الاقراص الشمعية الممطوطة (٤,٣١ ، ١,٦١ قرص للنحل المطغوط والنحالة التقليدية، ٣ أيام. علي التوالي) مقارنة بكلا من تحكيم: ا.د أحمد على جمعه ا.د محمد عطية عويس

Arab Univ. J. Agric. Sci., 14(1), 2006