Alteration of certain acaricides toxicity owing to mixing with fertilizers

M. M. Y. El-Shazly

Plant Protection Dept., Fac. of Agric. (Saba Basha), Alexandria Univ., Egypt

ABSTRACT

The lethal effect of five acaricides alone or mixed individually with ten separate fertilizers, on the phytophagus mite *Tetranychus urticae*, was evaluated after 72 hours under laboratory conditions of 30 °C \pm 5 and R. H. 70 % \pm 5. The tested acaricides were fenpyroximate (Ortus[®] 5% EC), ethion (Endo[®] 50% EC), abamectin (Vertimec[®] 1.8% EC), chlorfenapyr (Challenger[®] 36% SC) and hexythiazox (Maccomite[®] 10% WP). Used fertilizers were potassium sulphate, ferrous sulphate hepta hydrate, magnesium sulphate hepta hydrate, zinc sulphate hepta hydrate, ammonium sulphate, ammonium nitrate, calcium nitrate, di ammonium phosphate, phosphoric acid and urea. LC₉₅ values of the previous acaricides singly were 422.8, 2112.9, 6, 0.9 and 363.6 p.p.m., respectively. LC₅₀ values of the previous acaricides were 1.5, 0.8, 72.8, 1007.6 and 0.8 fold of LC₅₀ values of these acaricides, respectively. Potassium sulphate had a synergistic effect on each of Ortus[®] and Vertimec[®], but had an antagonistic effect on Endo[®], Challenger[®] and Maccomite[®]. Each of ferrous sulphate hepta hydrate, zinc sulphate hepta hydrate, ammonium nitrate, calcium nitrate and di ammonium phosphate had an antagonistic effect on all the examined acaricides. Phosphoric acid had a synergistic effect on Ortus[®] only but had an antagonistic effect on the rest tested acaricides, Urea had a synergistic effect on Ortus[®] but had an antagonistic effect on the rest acaricides.

Key words: Tetranychus urticae, acaricides, fertilizers, mixing, toxicity.

INTRODUCTION

The extensive use of synthetic chemicals for pest control is recognized as a major threat to ecosystem integrity. There have been many studies of agrochemical reduction technologies, but little work to date has been done to achieve a combined reduction of chemical pesticides and chemical fertilizers (Wan et al., 2013). Contamination by nitrates and pesticides in rural regions as the main element of agricultural diffuse pollution has been gradually realized by agricultural and environmental scientists (Li and Zhang, 1999). Although Heindel et al. (1994) mentioned that pesticides and fertilizers, as used in modern agriculture, contribute to the overall low-level contamination of groundwater sources, they found that one mixture containing aldicarb, dibromochloropropane, 1.2atrazine, dichloropropane, ethylene dibromide, and simazine plus the fertilizer ammonium nitrate at levels up to 100-fold greater than the median concentrations in groundwater supplies in California or Iowa did not cause any detectable reproductive (mice), general, or developmental toxicity (rats).

Synergistic effect of fertilizers on pesticides was proved by Chahal *et al.* (2012) who found that sprays of fungicides in combination with micronutrients were more effective in preventing canopy defoliation caused by early and late leaf spot disease than single fungicide spray.

The two-spotted spider mite, *T. urticae*, is one of the most destructive pests of various orchard trees and gardens, Kwon *et al.* (2010). It is one of the

economically most important pests in a wide range of outdoor and protected crops worldwide. Its control has become problematic in many areas worldwide and largely based on the use of insecticides and acaricides, Leeuwena *et al.* (2010). Ahmad *et al.* (2009) showed that the total effects of fenpyroximate and abamectin were found harmful to the predatory mites at the highest field recommended concentrations. Hence, the present study displays a comparative toxicity of the five acaricides.

Mixing foliar nutrients with acaricides is a usual practice aiming to reduce effort, time and costs of spraying. Therefore, the present study determines the fertilizers that reduce the acaricides efficiency (incompatibility) to avoid its mixing. On the other hand, it determines the fertilizers that activate the acaricides (compatibility) aiming to reduce the doses of the acaricides that affect useful organisms, human, and environment.

MATERIALS AND METHODS

Residual film bioassay:

The lethal effect of some commercially available acaricides; Ortus[®] 5% EC, Endo[®] 50% EC, Vertimec[®] 1.8% EC, Challenger[®] 36% SC and Maccomite[®] 10% WP singly or in a mixture containing 1:1 (v/v) of one acaricide and a 5000 p.p.m. solution of one of the fertilizers; potassium sulphate, ferrous sulphate hepta hydrate, magnesium sulphate hepta hydrate, zinc sulphate hepta hydrate, ammonium sulphate, ammonium nitrate, calcium nitrate, di ammonium phosphate, phosphoric acid, and urea, on the phytophagous mite *T. urticae*, was

Distilled water was used to prepare different diluted concentrates of each acaricide. Likewise, a 10000 p.p.m. solution of each fertilizer was prepared. Three fresh leaves of water melon plants were dipped in each examined diluted acaricide. Similarly, three leaves were dipped in a mixture that contains 1:1 (v/v)of a diluted acaricide and a 5000 p.p.m. fertilizer solution. The leaves were left for an hour to dry. The petioles of the treated leaves were put in very small bottles filled with distilled water to keep the leaves alive for a long time while, the other terminates were surrounded with a mixture of vaseline and camphor oil to avoid escaping of the examined mites. Ten live adult mites were transferred very gently from fresh leaves of water melon plants to the treated leaves by using a fine camel hair brush. For control, similar steps were done with leaves of water melon plants treated with distilled water. The number of dead mites were counted and recorded after 72 hours of the treatments.

Statistical analysis:

Concentrations of each acaricide or acaricide / fertilizer mixture that caused response percentages between 0 % and 100 %, were considered for creating the regression equations (Y= a + bx). LC₉₅ values (lethal concentration for 95 % of the population), LC₅₀ values (median lethal concentration) and slope were calculated as described by Finney (1971). Toxicity index (TI) and the relative toxicity (RT) of each tested acaricide were also calculated according to Sun (1950). The ratios between the recommended doses of the five acaricides in relation to their LC₅₀ values were calculated. Antigonistic or synergistic effects of the fertilizers were calculated as the following equation:

Antagonistic or synergistic ratio of a fertilizer (S.R.) = [Lc₅₀ value of the acaricide/(Lc₅₀ value of the acaricide / fertilizer mixture)]

RESULTS AND DISCUSSION

1. Toxicity parameters of the five acaricides:

 LC_{95} (p.p.m.), LC_{50} (p.p.m.), T.I., R.T. values and the recommended doses of the five acaricides are shown in Table (1). The ratios between the recommended doses of the five acaricides in relation to their LC_{50} values are shown as well. LC_{50} values of the five acaricides are graphically illustrated in Figure (1).

Also, the relative toxicity (RT) was calculated considering the least toxic acaricide (Endo[®] 50% EC) having a figure of toxicity equal to 1.00. Therefore, the toxicity of the tested acaricides can be arranged in an ascending order as follows: Ortus[®] 5% EC which showed higher toxicity than Endo[®] 50% EC by 5.61 fold, Maccomite[®] 10% WP (RT=7.13 fold), Vertimec[®] 1.8% EC (RT=336.79 fold) and the most toxic acaricide; Challenger[®] 36% SC (RT=4654.26 fold).

Good comparative toxicity of Abamectin agrees with the results of Koch et al. (2009) who found that resistance ratios of T. urticae to Abamectin were low in all populations collected from ten Korean commercial apple orchards. Also, good comparative toxicity of Maccomite agrees with the results of Gough (1990) who found that hexythiazox (Maccomite 10% WP) gave excellent control against the populations of the two-spotted spider mite (Tetranychus urticae Koch), not previously exposed to acaricides, but was completely ineffective, due to resistance, at one site where Clofentezine had been applied repeatedly for 2 years before the trial. Palevsky et al. (2004) found that applying a single treatment with the acaricides Hexythiazox or Abamectin when the first mites were found on the fruit provided seasonal pest control.

2. Effect of the fertilizers on the toxicity of the acaricides.

2.1. Toxicity parameters of the acaricide / fertilizer mixtures.

LC $_{95}$ and LC₅₀ values (p.p.m.) of the evaluated acaricides combined with different fertilizers and tested against the red spider mite *T. urticae* under laboratory conditions (30 °C± 5 AND R. H 70% ± 5) are shown in Table (2). LC₅₀ values are graphically illustrated in Figures (2-6).

2.2. The joint action of the fertilizers and the acaricides.

Antagonistic or synergistic effects of the fertilizers were calculated, displayed in table (3) and graphically illustrated in figures (7-16). Ratios > 1 mean that the fertilizer has a synergistic effect on the acaricide. Ratios < 1 mean that the fertilizer has an antagonistic effect on the acaricide.

Most fertilizers showed an antagonistic effect on the evaluated acaricides despite certain previous studies illustrated that fertilizers singly show lethal effect on mites. Cao *et al.* (2011) found that chemical fertilizer treatments reduced the abundance and diversity of soil mites after a continuous 11-year field experiment. Also, Lu *et al.* (1995) found that Urea (0.6%) + K H2 PO4 (0.4%) + K2 SO4 (0.3%) + the surface-active agent KODK (0.03%) was the best combinations for citrus red mite control, giving better results than the acaricides. In addition, Veverka and Oliberius (1986) showed that an equimolar mixture of ammonium nitrate and urea was toxic to *T. urticae*. When Oliberius and Veverka (1985) studied the insecticidal and acaricidal activity of various nitrogen

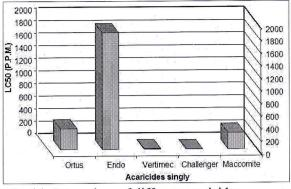


Fig. (1): Lc50 values of different acaricides.

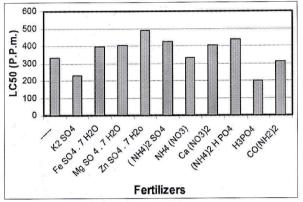


Fig. (2): LC₅₀ values of Ortus mixed with different fertilizers, against *T. urticae*.

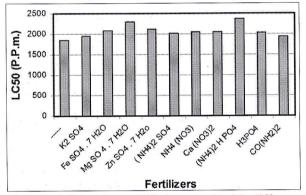


Fig. (3): LC₅₀ values of Endo mixed with different fertilizers, against *T. urticae*.

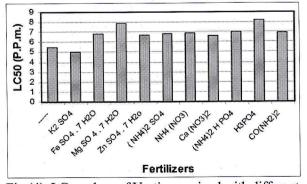
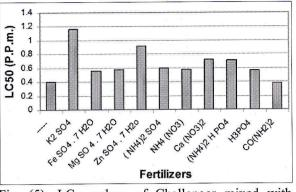
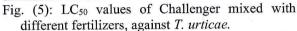


Fig.(4): LC₅₀ values of Vertimec mixed with different fertilizers, against *T. urticae*.





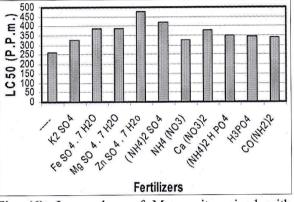


Fig. (6): Lc₅₀ values of Maccomite mixed with different fertilizers, against *T. urticae*.

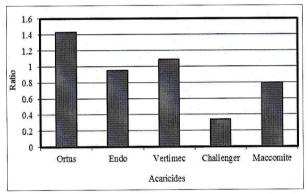


Fig. (7): Joint action of K₂SO₄ with different acaricides against *T. urticae*.

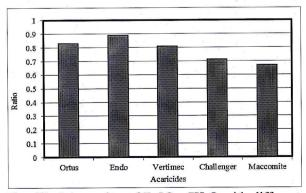


Fig. (8): Joint action of FeSO₄. 7H₂O with different acaricides against *T. urticae*.

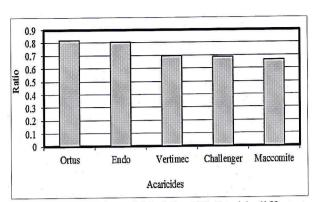


Fig.(9): Joint action of MgSO 4. 7H₂O with different acaricides against *T. articae*.

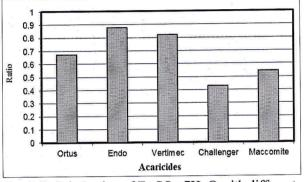


Fig. (10): Joint action of Zn SO₄. 7H₂ O with different acaricides against *T. articae*.

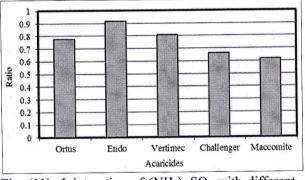


Fig. (11): Joint action of (NH₄)₂ SO₄ with different acaricides against *T. urticae*.

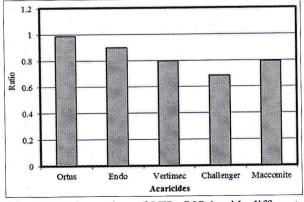


Fig. (12): Joint action of NH₄ (NO₃) with different acaricides against *T. urticae*.

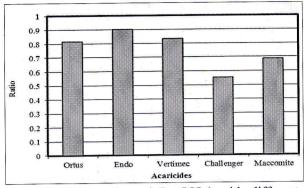


Fig. (13): Joint action of Ca (NO₃) with different acaricides against *T. urticae*.

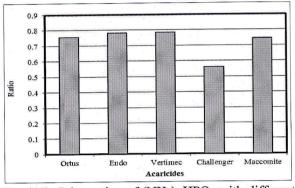


Fig. (14): Joint action of (NH₄)₂ HPO₄ with different acaricides against *T. urticae*.

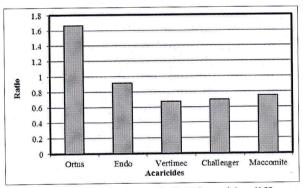
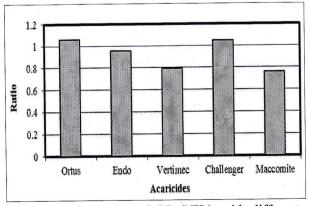
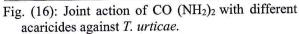


Fig. (15): Joint action of H₃PO₄ with different acaricides against *T. urticae*.





1	Table (1): Toxicity para	meters of t	he tested ac	aricides	agains	st T. urtica	e (72 hours treatment)	
	acaricides	LC95	LC50	rank	T.I.*	R.T.**	Recommended dose (p.p.m.)	Ratio
	Challenger [®] 36% SC	0.887	0.398	1	100	4654.26	400	1007.55
	Vartimas® 1 80/ EC	5 0 9 4	5 106	2	7 24	336 70	400	72 78

acaricides	LC95	LC50	Talik	1.1.	K , I, '''	Xeconniended dose (p.p.m.)	Katio
Challenger [®] 36% SC	0.887	0.398	1	100	4654.26	400	1007.55
Vertimec [®] 1.8% EC	5.984	5.496	2	7.24	336.79	400	72.78
Maccomite [®] 10% WP	363.630	259.590	3	0.15	7.13	200	0.77
Ortus [®] 5% EC	422.800	329.790	4	0.12	5.61	500	1.51
Endo [®] 50% EC	2112.930	1851.000	5	0.02	1.00	1500	0.81

According to the LC50 values, Challenger® 36% SC * T I = Toxicity index ****** R T = relative toxicity was the most toxic acaricide (TI=100) followed by Vertimec[®] 1.8 % EC (TI=7.24), Maccomite[®] 10% WP (TI=0.15), Ortus[®] 5% EC (TI=0.12); while the least toxic was Endo[®] 50% EC (TI=0.02).

Table (2): Toxicity parameters (p.p.m.) of the evaluated acaricides, combined with different fertilizers, against the two spotted spider mite T. urticae

					Acaric	ides					
Fertilizers	Or	Ortus®		Endo®		Vertimec [®]		Challenger®		Maccomite®	
	LC 95	LC50	LC 95	LC50	LC 95	LC50	LC 95	LC50	LC 95	LC50	
	422.87	329.79	2112.93	1851.00	5.98	5.49	0.89	0.39	363.63	259.59	
K ₂ SO ₄	318.26	231.11	2232.67	1949.00	7.73	5.06	0.45	1.16	432.81	327.08	
Fe SO ₄ . 7 H ₂ O	532.61	397.36	2635.72	2079.28	9.38	6.81	0.85	0.56	571.07	387.82	
Mg SO ₄ . 7 H ₂ O	547.53	402.65	2529.93	2298.14	10.07	7.88	0.96	0.58	569.84	390.16	
Zn SO ₄ . 7 H ₂ O	586.01	490.33	2335.09	2110.09	8.30	6.70	1.32	0.92	593.46	476.04	
(NH4)2 SO4	507.66	426.44	2354.82	2020.27	7.79	6.82	0.78	0.60	536.01	421.62	
NH4 (NO3)	416.42	333.85	2357.83	2057.41	8.33	6.89	0.88	0.58	447.03	327.56	
Ca (NO ₃) ₂	512.82	403.88	2300.88	2049.61	8.15	6.59	1.21	0.72	455.01	377.04	
(NH4)2 H PO4	505.51	436.79	2560.39	2370.98	9.22	7.00	0.95	0.71	484.55	348.69	
H ₃ PO ₄	251.57	198.00	2220.75	2025.48	10.58	8.2	1.01	0.57	418.98	347.63	
CO (NH ₂) ₂	398.37	311.02	2282.70	1932.06	9.40	6.94	0.63	0.38	457.41	341.73	
							2		. K .	191	

r synergistic effects of the	

E (11	Values of antagonistic or synergistic ratios								
Fertilizers	Ortus [®]	Endo®	Vertimec®	Challenger [®]	Maccomite®				
K ₂ SO ₄	1.426982822*S	0.9497178	1.08616601S	0.34284483	0.79365904				
Fe SO4 . 7 H ₂ O	0.829952688	0.890212	0.80704846	0.71017857	0.66935692				
Mg SO ₄ . 7 H ₂	0.819048802	0.80543396	0.69746193	0.68568966	0.66534242				
Zn SO ₄ . 7 H ₂ O	0.672587849	0.87721377	0.82029851	0.43228261	0.54531132				
(NH4)2 SO4	0.773356158	0.91621417	0.8058651	0.66283333	0.6156966				
NH4 (NO3)	0.98783885	0.89967483	0.79767779	0.68568966	0.79249603				
Ca (NO ₃) ₂	0.816554422	0.90309864	0.8339909	0.55236111	0.68849459				
(NH4)2 H PO4	0.755031022	0.78068984	0.78514286	0.56014085	0.74447217				
H ₃ PO ₄	1.665606061S	0.91385746	0.6702439	0.6977193	0.74674223				
Co(NH ₂) ₂	1.060349817S	0.9584478	0.79193084	1.04657895S	0.7596348				

*S = synergism.

fertilizers applied in liquid form, they found that toxicity was shown only by a mixture of ammonium nitrate and urea.

Potassium sulphate was found to have a synergistic effect on Ortus[®] and Vertimec[®]; but had an antagonistic effect on Endo, Challenger® and Maccomite. Each of ferrous sulphate hepta hydrate, magnesium sulphate hepta hydrate, zinc sulphate hepta hydrate, ammonium sulphate and calcium nitrate had antagonistic effects on all the evaluated acaricides.

Ammonium sulphate and diammonium phosphate showed antagonistic effect on all examined acaricides. On the contrary, when Solla et al. (2011) evaluated the toxicity of the pyrethroid insecticide tefluthrin, and the fertilizer ammonia against the eggs of the turtle Chelvdra serpentine, they mentioned that although fertilizer treatments at typical field application rates did not affect eggs, mortality was remarkably higher at three times this rate, and 100% at higher rates. They resumed that majority of the toxicity of the mixture was not due to the insecticide; but was due to the ammonia fertilizer. Seniczak et al. (1998) confirmed that ammonium-rich air pollution, produced by a nitrogen fertilizer factory at Wloclawek (Poland), significantly decreased the arboreal and soil mites.

Phosphoric acid showed antagonistic effect on all the evaluated acaricides except Ortus. However, Parfitt et al. (2010) found that the total Oribatid mite numbers in a soil that had not received superphosphate fertilizer for twenty years were higher than those in the fertilized soil. Synergistic effect of phosphoric acid may refer to changing pH of the spraying solution. Al-Mughrabi et al. (1992) studied the chemical stability of cypermethrin at different water pH values; canal water (pH 8.38), distilled water (pH 6.20), phosphoric acid-treated canal water (pH 6.00) and propionic acid-treated canal water (pH 6.00). The highest percentage of hydrolysis of cypermethrin 24 h after treatment was found in canal water. Cypermethrin also degraded in distilled water, but at a slightly slower rate than in the canal water. Only slight losses were found to take place after 1, 4 and 24 hs in the canal water treated with phosphoric acid or propionic acid. Because a pH value > 6.00 was likely to reduce the stability of cypermethrin, they advised farmers using the King Abdallah Canal water to adjust the pH to 6.00 with phosphoric or propionic acid before mixing cypermethrin. Chahal et al. (2012) found that addition of micronutrients (boron or manganese) to the lambda-cyhalothrin) insecticides (fenpropathrin, changed solution pH dramatically. Read (1986) applied the insecticides fensulfothion and carbofuran as single sub-surface pre-planting treatments in field experiments at two locations in Prince Edward Island, one with a soil pH of 6.4 and the other with a soil pH of 5.7. Fensulfothion and carbofuran gave > 90%control of root maggots in rutabagas during wet and dry growing seasons for a period of at least 12 years. Both compounds continued to give excellent results in the more acidic soil. Synergistic effect of phosphoric acid might refer to delaying the acaricide degradation. Suett (1990) found a high significant correlation between soil pH and the development of accelerated degradation of the insecticide. Thus the soils in which mephosfolan was most persistent had a pH > 5.6 and the soils in which it was least persistent had a pH of 6.2 or more.

Urea showed antagonistic effect on all the examined acaricides except $Ortus^{\circledast}$ and $Callenger^{\circledast}$. However, Zhou *et al.* (1986) found that foliar sprays of Urea in water at 1:200 w/w to *Pinus tabulaeformis* decreased the infestation with a mite species of *Oligonychus*. Also, Pillai and Palaniswami (1991) found that sprays of water and urea controlled *T. cinnabarinus* (Boisduval), *T. neocaledonicus* Andre, *Eutetranychus orientalis* (Klein) and Oligonychus biharensis (Hirst) on cassava.

2.3. Comparison between the slope of Ld p line of the acaricide and Ld p line of the mixture of the acaricide and the synergistic fertilizer.

Data shown in table (4) illustrate the changes of Ld p line slope resulting from adding the synergistic fertilizers.

Increasing the slope value of Ld p line, as a result

Table (4) Ld p line slopes of the acaricides alone and of the acaricides mixed with the synergistic fertilizers.

	Slope of Ld p line of				
	Ortus	Vertimec	Challenger		
Alone	15.23 ± 4.23	44.6 ± 50.83	4.58 ± 0.78		
$+ K_2 SO_4$	11.73 ± 2.15	10.21 ± 1.35			
+ H ₃ PO ₄	15.82 ± 4.56	<u> </u>	· · · · · · · · · · · · · · · · · · ·		
+ CO(NH ₂) ₂	15.30 ± 6.02		7.57 ± 1.10		

of mixing the fertilizer with the acaricide is an indication that the examined mite homogeneous individuals showed similar susceptibility compared with the mite individuals subjected to the acaricide alone. Hence, increasing the toxicity may refer to affecting the opponent enzymes that destroys the acaricide.

Parallelism of the acaricides Ld p line and the mixtures (acaricide / fertilizer) Ld p line may be an indication that the mixture doesn't affect the opponent enzymes that destroys the acaricide. Hence, increasing the toxicity may refer to another reason.

On the other hand, decreasing the slope value of Ld p line, as a result of mixing the fertilizer with the acaricide, is an indication that the examined mite individuals showed varied susceptibility compared with the mite individuals subjected to the acaricide alone.

It is favorable that farmers apply those mixtures that showed synergistic effect to enhance the potential toxicity against *T. urticae*, or to reduce the acaricides amount in the spraying solution thereupon, reducing pollution.

On the contrary, farmers have to avoid those mixtures that have proven an antagonistic effect.

REFERENCES

- Ahmad, N.; Karim, K.; Masoud, A. and Fateme, A. 2009. Selectivity of three miticides to spider mite predator, *Phytoseius plumifer* (Acari: Phytoseiidae) under laboratory conditions. Agricultural Sci. in China, 8(3): 326–331.
- Al-Mughrabi, K; Nazer, I. K. and Al-Shuraiqi, Y. T. 1992. Effect of pH of water from the King Abdallah Canal in Jordan on the stability of cypermethrin. Crop Protection, 11(4): 341-344.
- Cao, Z.; Han, X.; Hu, C.; Chen, J.; Zhang, D. and Steinberger, Y. 2011. Changes in the abundance and structure of a soil mite (Acari) community under long-term organic and chemical fertilizer treatments. Veterinary Parasitol., 49: 131-138.
- Chahal, G. S.; Jordan, D. L.; Shew, B. B.; Brandenburg, R. L.; Burton, J. D.; Danehower, D. and York, A. C. 2012. Interactions of

agrochemicals applied to peanut; Part 2: Effects on fungicides. Crop Protection, 41: 143–149.

- Finney, D. J. 1971. Probit Analysis, 3rd Edition, Cambridge University Press, Cambridge, UK. pp 333.
- Gough, N. 1990. Evaluation of miticides for the control of two-spotted mite *Tetranychus urticae* Koch on field roses in southern Queensland. Crop Protection, 9(2): 119–127.
- Heindel, J. J.; <u>Chapin</u>, R. E.; <u>Gulati</u>, D. K.; <u>George</u>,
 J. D.; <u>Price</u>, Ca. J.; Marr, <u>M. C.</u>; <u>Myers</u>, C. B.; <u>Barnes</u>, L. H.; Fail, <u>P. A.</u>; Grizzle, <u>T. B.</u>; <u>Schwetz</u>,
 B. A., and <u>Yang</u>, R. S. H. 1994. Assessment of the reproductive and developmental toxicity of pesticide/fertilizer mixtures based on confirmed pesticide contamination in California and Iowa groundwater. Fund. and Appl. Toxicol., 22(4): 605–621.
- Koh, S.; Ahn, J.; Im, J.; Jung, C.; Lee, S. H. and Lee, J. 2009. Monitoring of acaricide resistance of *Tetranychus urticae* (Acari: Tetranychidae) from Korean apple orchards. Asia-Pacific Entomol., 12(1): 15-21.
- Kwon, D. H.; Seong, G. M.; Kang, T. J. and Lee, S.
 H. 2010. Multiple resistance mechanisms to abamectin in the two-spotted spider mite. Asia-Pacific Entomol., 13(3): 229–232.
- Leeuwena, T. V.; Vontasb, J.; Tsagkarakouc, A.; Dermauwa, W. and Tirry, L. 2010. Acaricide resistance mechanisms in the two-spotted spider mite *Tetranychus urticae* and other important Acari. Insect Biochem. and Mol. Biol., 40(8): 563–572.
- Li, Y. and <u>Zhang</u>, J. 1999. Agricultural diffuse pollution from fertilisers and pesticides in China. Water Sci. Technol., 39(3): 25–32.
- Lu, B. Q.; Huang, X. H.; Xiao, Y.; Xhang, Y. G. and C. B. Li. 1995. Study on the control of *Panonychus citri* by mixed spraying of various chemical fertilizers and surface-active agents. China Citrus, 24(2): 35-37.
- Oliberius, J. and Veverka, K. 1985. Insecticidal and acaricidal toxicity of nitrogen fertilizers applied in liquid form. Sbornik-UVTIZ, Ochrana Rostlin, 21(4): 299-305.
- Palevsky, E.; Ucko, O.; Peles, S.; Yablonski, S. and Gerson, U. 2004. Evaluation of control measures

for *Oligonychus afrasiaticus* infesting date palm cultivars in the Southern Arava Valley of Israel. Crop Protection, 23(5): 387–392.

- Parfitt, <u>R. L.: Yeates</u>, G. W.; <u>Ross</u>, D. J.; <u>Schon</u>, N. L.; <u>Mackay</u>, A. D. and <u>Wardle</u>, D. A. 2010. Effect of fertilizer, herbicide and grazing management of pastures on plant and soil communities. Appl. Soil Ecol., 45(3): 175–186.
- Pillai, K. S. and Palaniswami, M. S. 1991. Integrated approach for the management of spidermite complex on cassava. Root Crops, 17(1): 44-49.
- Read, D. C. 1986. Influence of weather conditions and microorganisms on persistence of insecticides to control root maggots (Diptera: Anthomyiidae) in rutabagas. Agric., Ecosys. Environ., 16(3-4): 165–173.
- Seniczak. S.; Dabrowski, J.; Klimek, A. and Kaczmarek, S. 1998. Effects of air pollution produced by a nitrogen fertilizer factory on the mites (Acari) associated with young Scots pine forests in Poland. Appl. Soil Ecol., 9(1-3): 453– 458.
- Solla, S. R. d.; <u>Martin</u>, P. A. and <u>Mikoda</u>, P. 2011.Toxicity of pesticide and fertilizer mixtures simulating corn production to eggs of snapping turtles (*Chelydra serpentina*). <u>Sci. of Total</u> <u>Environ.</u>, <u>409(20)</u>: 4306-4311.
- Suett, D. L. and Jukes, A. A. 1990. Some factors influencing the accelerated degradation of mephosfolan in soils. Crop Protection, 9(1): 44-51.
- Sun, Y.P. 1950. Toxicity index: an improved method of comparing the relative toxicity of insecticides. J. Econ. Entomol.,43: 45-53.
- Veverka, K and Oliberius, J. 1986. Pesticidal effect of liquid fertilizers. Agrochemia, 26(11): 327-331.
- Wan, N.; Ji, X.; Jiang, J.; Qiao, H. and Huang, K. 2013. A methodological approach to assess the combined reduction of chemical pesticides and chemical fertilizers for low-carbon agriculture. Ecological Indicators, 28: 344–352.
- Zhou, Z. Y.; Su, X. L. and Zhang, Z. S. 1986. Relationship between tree nutrition and insect pests: the effect on resistance to insects after nitrogen fertilizer application to *Pinus tabulaeformis*. Acta Entomologica Sinica, 29(3): 283-290.