Journal of Plant Protection and Pathology

Journal homepage: <u>www.jppp.mans.edu.eg</u> Available online at: <u>www.jppp.journals.ekb.eg</u>

Upgrading the Potential of Biopesticide from Actinobacteria for Controlling Onion Bacterial Rots by Mixing two Identified *Streptomyces* species in Egypt

Huda H .Badr^{1*} and H. H. A. El-Sharkawy²



^bBacterial Diseases Res. Dep., Plant Pathology Res. Inst., Agric. Res. Center, Giza, Egypt. ^bMycology Res. and Plant Disease Survey Dep., Plant Pathology Res. Inst., Agric. Res. Center, Giza, Egypt.

ABSTRACT



Bacterial rots of onion are considered from the most dangerous stored and heaped onion crop diseases that cause huge loss in bulbs. Many bacterial species can induce onion bulb rots, with predominance of Pectobacterium carotovorum and Burkholderia cepacia that were used in this study. This research was conducted as an approach for improving the potential of biopesticide from actinobacteria in controlling onion bacterial rots by mixing Streptomyces coelicolor and Streptomyces lavendulae in one treatment against both P. carotovorum and B. cepacia each separately. The highest decrease in disease incidence was recorded in the mixed treatment of S. coelicolor and S. lavendulae that was recorded as 88.8% and 86.3% in case of P. carotovorum and B. cepacia, respectively, followed by the single treatment of S. lavendulae then the single treatment of S. coelicolor. Application of S. coelicolor and S. lavendulae, singly or in mixture had significantly increased the total phenols in onion bulbs but the highest increase was recorded in the mixed application treatment that recorded as 356.1% and 353.8% in case of P. carotovorum and B. cepacia, respectively. Also, the antioxidant enzymes (POX and PPO) activity was observed to be highest in case of the mixed treatment against both P. carotovorum and B. cepacia. On the otherhand lipid peroxidation was significantly decreased in all treatments but the highest decrease percentage was detected in the mixed treatment which was 53.3% and 57.7% in case of P. carotovorum and B. cepacia, respectively. Based on their efficiency and eco-safety, S. coelicolor and S. lavendulae have been recommended to be mixed in one treatment to increase the potential of biopesticide used for controlling onion bacterial rots.

Keywords: Disease incidence, Onion, bacterial rots, Pectobacterium carotovorum, Burkholderia cepacia, Streptomyces coelicolor and Streptomyces lavendulae.

INTRODUCTION

In Egypt, onion (*Allium cepa* L.) is an important domestic and export crop. Onions are ranked third in export after citrus and potatoes. The annual cultivated area in Egypt is about 195000 feddans, with a total production of 209 million tons, sufficient for local consumption and export, and processed surplus of approximately one million tons is achieved, along with fresh export to abroad (FAO, 2019). Egypt ranks the third in terms of productivity in the world after China and India. Onions have a high nutritional value for humans, as they contain many important salts and nutrients, in addition to the abundance of vitamins as well as antioxidants, which makes it a strong and effective component for human health, as well as, onion decrease the level of sugar in the human blood.

Onion plants are attacked with many diseases; fungal, viral, bacterial and nematodes (Abdalla *et al.* 2019) that cause a huge loss in the productivity, storability and export. Onion bacterial rots are considered from the most dangerous bulbs storage diseases that perhaps classified into at least three different diseases; sour skin (caused by *Burkholderia cepacia*), slippery skin (caused by *Burkholderia gladioli* subsp. *allicola*) and soft rot (commonly caused by *Pectobacterium carotovorum*) (Chaput, 1995; McNab; 2004 and Mansour *et al.* 2011).

* Corresponding author. E-mail address: hudabadr80@gmail.com DOI: 10.21608/jppp.2020.166212 Onion rotting bacteria are soil borne pathogens, but their symptoms appear on onion bulbs in stored and/or transported crop when surrounding by favorable environmental conditions such as high humidity and warm ambient temperature. The symptoms of bacterial rots include watery rot of the bulb fleshy scales which turn brown and the rotten bulbs have a bad odor (Mansour *et al.*, 2011; Badr and El-Sharkay, 2018). Yield losses in onion crop between 5 to 50 % were recorded due to the bacterial rots (Schwartz and Gent, 2004) therefore, it is too extremely important to achieve an effective and safe control measures.

Actinobacteria are gram-positive bacteria, produce a lot of metabolites with biological activity and high commercial values such as vitamins, antibiotics, alkaloids, plant growth promoters, enzymes and enzyme inhibitors, so they are being considered excellent biocontol agents against plant pathogens (Chaursia *et al.*, 2018; Badr and El-Sharkawy, 2018 and El-Sharkawy *et al.*, 2018a). They have different mechanisms, direct effect, including direct parasitism, antimicrobial compounds production, nutrients and space competition (Ara *et al.*, 2012 and Badr and El-Sharkawy 2018) and indirect effect through inducing the plant resistance by improvement the biochemical and physiological responses of the plant and strengthening the cell walls (Shafie *et al.*, 2016; Awla *et al.*, 2017; Badr and

Huda H .Badr and H.H.A. El-Sharkawy

El-Sharkawy 2018 and El-Sharkawy *et al.*, 2018a). Actinobacteria are not only effective in controlling plant pathogens but also act as a good plant growth promoters through helping plants to mobilize and get nutrients (Gopalakrishnan *et al.*, 2014 and El-Sharkawy *et al.*, 2018a).

The aim of this study is; 1) evaluating the idea of mixed application of *S. coelicolor* and *S. lavendulae* in controlling onion bacterial rots under storage conditions, and 2) estimating some defensive parameters in the onion bulbs as a response to the treatment with such biocontrol agents and their mixture.

MATERIALS AND METHODS

The present study was conducted during 2019 growing seasons. Domestic onion (Ahmar bred cultivar) was grown in a private farm located in Aga, Dakahlia Governorate, Egypt.

Plant material:

Domestic onion transplants (L.) cv. Ahmar bred cultivar was kindly gifted by the Horticulture Research Institute, ARC, Egypt.

Bacterial inocula:

In this research two strains (*Pectobacterium carotovorum* and *Burkholderia cepaci*) of onion bacterial rot pathogens were used which were previously isolated and identified by Badr (2011) and stored in frozen glycerol (-20° C) and were recharacterized before use.

Bio-Control Agents (BCAs):

Two isolates of actinobacteria; *Streptomyces coelicolor* (10^6 spore/ ml) and *S. lavendulae* (10^6 spore/ ml) were used in this study, which were previously isolated, identified and tested for antagonistic potentials *in vitro* against *Burkholderia cepacia* and *Pectobacterium carotovorum* in a study by Badr (2011).

S. coelicolor and *S. lavendulae* were tested *in vitro* for the antagonism between each other using perpendicular method (Oskay *et al.*, 2004).

In vivo studies:

A Pot experiment was conducted in Dakahlia governorate, Egypt during 2019, to estimate the impact of using each of S. coelicolor and S. lavendulae in one combination for controlling the bacterial rots of onion. Plastic pots containing clay: sandy soil (2:1) were used to cultivate onion transplants (Ahmar bred cultivar), two transplants/pot, the pots were divided into two sets; the first one for studying the suggested treatments against Pectobacterium carotovorum while the second was for Burkholderia cepaci. The tested treatments were as follow: 1) S. coelicolor, 2) S. lavendulae, 3) S. coelicolor mixed with S. lavendulae and 4) control, all of them were added to the soil before onion transplanting. Six replicates were done for each treatment. One month before harvest, the soil was inoculated by the bacterial pathogens as suspension inoculum (with 106 CFU/ml) each in its set. After 4 months from planting, the onion was harvested then kept two weeks in open air before being stored for 8 months.

Postharvest examinations

Disease assessment:

By the end of storage period, the disease incidence of bacterial rots was determined in onion bulbs for each

treatment according to the method followed by Badr (2011) using the following formula:

DI (%) = (Number of diseased bulbs / total number of stored bulbs) \times 100.

Biochemical determinations

Immediately after yield harvesting, the activities of some defense-related enzymes (polyphenol oxidase and peroxidase) were assessed in onion bulbs. Extraction and determination of polyphenol oxidase (PPO) and peroxidase (POD) enzymes were performed according to Maria *et al.* (1981) and Maxwell and Bateman (1967) respectively. The total phenol content was estimated using folin ciocalteau reagent according to Malik and Singh (1980). On the other hand, lipid peroxidation was estimated in the form of thiobarbituricacid reacting substances (TBARS) by the method of Shao *et al.* (2005) where the malondialdehdyde content (MDA) was estimated and calculated asµmol/gram fresh weight.

Statistical analysis:

Data were statistically analyzed by CoStat system (CoHort Software, U.S.A) version 6.4 (CoStat 2005). The means comparison was done using Duncan's multiple range test (Duncan 1995) at $P \le 0.05$. Different letters indicates significant difference between means.

RESULTS AND DISCUSSION

Evaluating the *in vitr*o antagonism between *S. coelicolor* and *S. lavendulae*

Studying the *in vitro* antagonism between *S. coelicolor* and *S. lavendulae* by the perpendicular method showed that there is no antagonism between them, so they can be used in a mixture for biological control.

Effect of BCAs on the reduction percentage in the diseases incidence of onion bacterial rots

Data presented in Fig. 1 (A & B) indicated that all the tested treatments significantly decreased the incidence of onion bacterial rots disease, but the highest decrease was observed with the application of S. coelicolor and S. lavendulae combination in case of P. carotovorum and B. cepacia that recorded as 88.8.0% and 86.3%, respectively, followed by S. lavendulae treatment (69.5%, 65.7) and then S. coelicolor treatment (66.1, 64.8%). The obtained results are in concord with that of Abdallah et al. (2013), who noticed that the application of S. coelicolor caused significant decrease in onion bacterial rots produced by P. carotovorum and B. cepacia, Badr and El-Sharkawy (2018) who found that the use of S. coelicolor and Arbuscular mycorrhizal fungi (AMF) individually or in mixture resulted in a significant reduction in the disease incidence of onion bacterial rots, and Mansour et al. (2008) who found that the use of Streptomyces sioyaensis caused significant decrease in potato sot rot disease incidence caused by pectobacterium carotovorum.

Actinobacteria have several properties that explain its role in plant health and protection against pathogens from which 1) the capability to colonize plant surface, 2) antibiosis against phytopathogens and 3) degradation of phytotoxins (Doumbou *et al*, 2001). Actinobacteria also play an important role in inducing plant defense against pathogens through different mechanisms; eg: inducing the activity of some enzymes related to the defense in plant, phenolic compounds accumulation in plant which play an important role in plant diseases resistance because of their toxicity nature and their incorporation in the synthesis of lignin and subrin the matter that lead to increasing the thickness of the cell wall so act as physical barrier against pathogen invasion (Abdalla *et al.*, 2011; Li *et al.*, 2017; Farouk *et al.*, 2017 and Badr and El-Sharkawy 2018).

Beside its effective role as BCAs, actinobacteria also act as good plant growth promoters through solubilizing soil

DI in case of P. carotovora 89.3a 90 88.8 80 70 66.1 69.5 Disease Incidence 60 50 40 30 20 10 0 С Sc Α Sc+S Treatments DI (%) Decrease in DI(%)

minerals to be available for plant uptake and use or by supplying the plant with compounds from its own production like phytohormones and siderophores (Doumbou *et al.*, 2001). In particular, *S. coelicolor* was proven to produce the plant hormone indole-3-acetic acid (Manulis *et al.*, 1994) and also was established to produce siderophores that facilitate iron uptake by plant (Lautru *et al.*, 2005 and Badr, 2011).

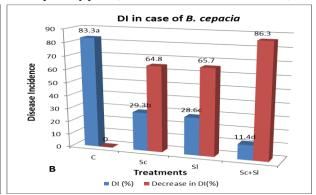


Fig. 1. Effect of BCAs on the decrease percentage of onion bacterial rots incidence. C = control, Sc = S. *coelicolor*, Sl = S. *lavendulae*.

Effect of BCAs on the antioxidant enzymes activities in onion infected with bacterial rot pathogens

Data in Fig. 2 (A & B & C & D) clarified that application of *S. coelicolor and S. lavendulae* singly or in mixture have significantly increased activities of POX and PPO in treated onion. The highest increase was recorded for their mixed application where the increase percentage in POX activity was 80.4% and 87.3 % for *P. carotovorum* and *B. cepacia* treatments respectively, and the increase percentage in PPO activity was 37.1 % and 49.4 % for *P. carotovorum* and *B. cepacia* treatments respectively. The results are in agreement with Yousef *et al.* (2016); Badr and El-Sharkawy (2018) and El-Sharkawy *et al.* (2018 a,b) who reported that the application of *Streptomyces* increase the activity PPO and POX enzymes. POX enzyme stimulates the interaction of Ca^{2+} signals required for inducing defence responses, phenols oxidation to quinine which are toxic to phytopathogens and taking part in cell wall polysaccharide processes like host plant cells lignification, suberization, and through the defence reaction against phytopathogens (Fayzalla *et al.*, 2009; Hilal *et al.*, 2016 and Shafie *et al.*, 2016). PPO enzyme oxidizes phenols to more toxic quinones, likewise the cross linking of quinones with other phenols or protein forms a physical barrier to the pathogens entrance (El-Sharkawy, 2010; Shafie *et al.*, 2016 and Farouk *et al.*, 2017).

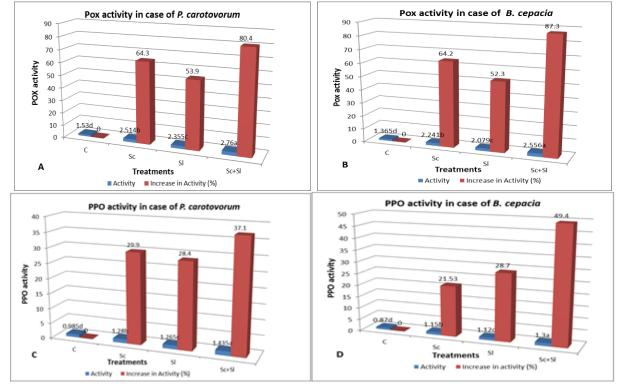


Fig 2. Effect of BCAs on the antioxidant enzymes activities in onion infected with bacterial rot pathogens. C = control, Sc = *S. coelicolor*, Sl = *S. lavendulae*.

Effect of BCAs on the total phenols content in onion infected with bacterial rot pathogens

Data in Fig. 3 (A & B) showed that usage of *S. coelicolor* and *S. lavendulae* singly or in mixture significantly increased the total phenols in onion bulbs. The highest increase was recorded for their mixed application where the increase percentage was 356.1% and 353.8% for *P. carotovorum* and *B. cepacia* respectively. These obtained results are in harmony with those of Shafie *et al.* (2016); El-

Sharkawy *et al.* (2018a) and Badr and El-Sharkawy (2018) who reported phenolics accumulation in plant cells due to *Streptomyces* application which also induce lignin biosynthesis in plant cell walls. Phenolics act as stimulators of plant defense genes, antimicrobial agents, growth inhibitors of invaders, and modulators of pathogenicity. They likewise act as precursors in lignin and suberin structure, participated in the forming of physical barriers for the attack (Farouk *et al.*, 2017; El-Sharkawy *et al.*, 2018a).

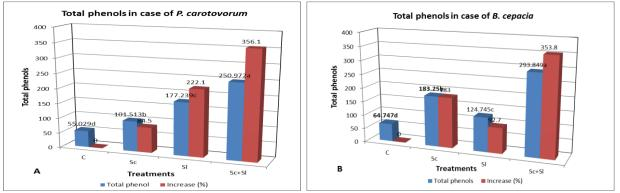


Fig. 3. Effect of BCAs on the total phenols content in onion infected with bacterial rot pathogens. C = control, Sc = S. *coelicolor*, Sl = S. *lavendulae*.

Effect of BCAs on Lipid Peroxidation in onion infected with bacterial rot pathogens:

Results presented in Fig. 4 (A & B) indicated that there are significant decreases in the lipid peroxidation values in onion treated with *S. coelicolor* and *S. lavendulae* singly or in mixture. The highest decrease percentage was obtained by the mixed treatment as 53.3% and 57.7% in case of *P. carotovorum* and *B. cepacia*, respectively. The reactive oxygen species (ROS) accumulated in plant cells due to pathogen infestation which leads to an increase in the cellular lipid peroxidation which can be indicated by measuring the accumulated products of lipid peroxidation in plant cells as thiobarbituric acid reacting substances (TBARS) such as malondialdehyde. Application of BCAs decreased malondialdehyde (MDA) concentration in treated onion as compared withcontrol plants. The recorded results are in concord with that of Badr and El-Sharkawy (2018) who found that application of *S. coelicolor* and AMF decreased MDA concentration in onion bulbs.

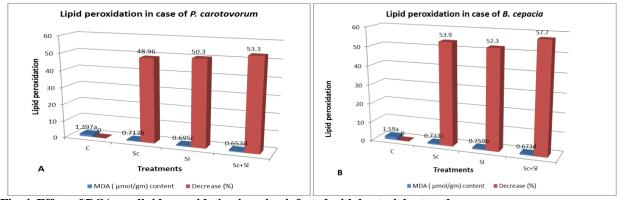


Fig. 4. Effect of BCAs on lipid peroxidation in onion infected with bacterial rot pathogens C = control, Sc = *S. coelicolor*, Sl= *S. lavendulae*.

CONCLUSIONS

Although *S. coelicolor* and *S. lavendulae* singly reduced onion bacterial rot disease incidence as well as increased the activity of PPO, POX and total phenols and decreased lipid peroxidation in onion bulbs, but their mixture was the best in this regard. Based on its eco-safety and efficiency, this mixture can be recommended to be used in controlling onion bacterial rots diseases.

List of abbreviations:

BCAs: biocontol agents; DI: disease incidence; C: control; Sc = S. *coelicolor*; SI: *S. lavendulae*; PO: Peroxidase activity; PPO: Polyphenoloxidase activity.

REFERENCES

Abdalla, M.A.; H.Y. Win; M.T. Islam; A.Tiedemann; A. Schuffler; and H. Laatsch (2011). Khatmiamycin, a motility inhibitor and zoosporicide against the grapevine downy mildew pathogen *Plasmopara viticola* from *Streptomyces* sp. ANK313. J Antibiot 64:655–659.

- Abdallah, M.E.; S.A. Haroun; A.A. Gomah; N.E. El-Naggar and H.H. Badr (2013). Application of actinomycetes as biocontrol agents in the management of onion bacterial rot diseases. Archives of Phytopathology and Plant Protection, 46(15): 1797–1808.
- Ara, I.; N.A. Bukhari; K. Perveen and M.A. Bakir (2012). Antifungal activity of some actinomycetes isolated from Riyadh soil, Saudi Arabia: An evaluation for their ability to control *Alternaria* caused tomato blight in green house pot trial. African Journal of Agricultural Research, 7(13): 2042-2050.
- Awla, H.K.; J. Kadira; R.O. Tavga; S. Rashidad; S. Hamid and M. Wongae (2017). Plant growth-promoting abilities and biocontrol efficacy of Streptomyces sp. UPMRS4 against Pyricularia oryzae. Biol Control 112:55–63.
- Badr, H. and H.H.A. El-Sharkawy (2018). Combined effect of *Streptomyces coelicolor* and Arbuscular Mycorrhizal Fungi on controlling onion bacterial rots. Journal of Plant Protection and Pathology, Mansoura University, 9 (12): 883 – 887.
- Badr, H.H. (2011). Management of bacterial rot diseases of onion. Ph.D. Thesis, Faculty of Science, Mansoura University, Egypt.
- Chaput, J. (1995). Identification of diseases and disorders of onions. Minist. Agric., Food and Rural Affairs Ontario, Canada. http://www.omafra.gov.on.ca/ english/crops/facts/95-063.htm.
- Chaurasia, A., B.R. Meena and A.N. Tripathi AN et al. (2018). Actinomycetes: an unexplored microorganisms for plant growth promotion and biocontrol in vegetable crops. World J Microbiol Biotechnol 34, 132. https://doi.org/10.1007/s11274-018-2517-5.
- CoStat, (2005). Cohort Software, 798 Lighthouse Ave. PMB 320 Monterey, USA.
- Doumbou CL, Salove HMK, Crawford DL, Beaulieu C (2001). Actinomycetes, promising tools to control plant diseases and to promote plant growth. Phytoprotection, 82 (3), 85–102. https://doi.org/ 10.7202/706219ar.
- Duncan, D.B. (1995). Multiple ranges and multiple F test. Biometrics, 11:1–42
- El-Sharkawy, H.H.A. (2010). Control of wilt disease of tomato through application of natural compost and endomycorrhizal fungi. Ph.D. Thesis, Faculty of Agriculture, Mansoura University, Egypt.
- El-Sharkawy, H.H.A. ; Rashad, Y.M. and S.A. Ibrahim (2018b). Biocontrol of stem rust disease of wheat using arbuscular mycorrhizal fungi and *Trichoderma* spp. Physiological and Molecular Plant Pathology, 103: 84-91.
- El-Sharkawy, H.H.A., Tohamey, S. and A.A. Khalil (2014). Combined effects of Streptomyces viridosporus and Trichoderma harzianum on Controlling Wheat Leaf Rust Caused by Puccinia triticina. Plant Pathology Journal 14 (4): 182-188.

- El-Sharkawy, H.H.A.; T.S.A. Abo-El-Wafa; and S.A. Ibrahim (2018a). Biological control agents improve the productivity and induce the resistance against downy mildew of grapevine. Journal of Plant Pathology, 100(1): 33-42.
- FAO (Food and Agricultural Organization of United Nations) (2019) faostat.fao.org.
- Farouk, S.; B.E.A. Belal; and H.H.A. EL-Sharkawy (2017). The role of some elicitors on the management of Roumy Ahmar grapevines downy mildew disease and it's related to inducing growth and yield characters. Sci. Hortic., 225:646–658.
- Fayzalla, E.A.; G.M. Abdel-Fattah; A.S. Ibrahim and H.H.A. El-Sharkawy (2009). Induction of resistance in tomato plants against F. oxysporum f.sp. lycopersici by vesicular arbuscular mycorrhizal (VAM) Fungi. J. Agric. Sci. Mansoura Univ., 34(9): 9787-9799.
- Gopalakrishnan, S.; S. Vadlamudi; P. Bandikinda; A. Satya; R. Vijayabharathi; Rupela, O.; H. Kudapa; K. Katta and R.K. Varshney (2014). Evaluation of *Streptomyces* strains isolated from herbal vermicompost for their plant growth-promotion traits in rice. Microbiological Research, 169(1):40–48.
- Hilal, A.A.; R.M. Shafie and H.H.A. El-Sharkawy (2016). Interaction between bean yellow mosaic virus and *Botrytis fabae* on Faba Bean and the possibility of their control by plant growth promoting rhizobacteria. Egypt. J. Phytopathol., 44(1): 81-97.
- Lautru, S.; R.J. Deeth; L.M. Bailey and G.L. Challis (2005). Discovery of a new peptide natural product by *Streptomyces coelicolor* genome mining. Nat Chem Biol 1: 265–269. https://doi.org/ 10.1038/ nchembio731.
- Li, Y.; F. He; H. Lai and Q. Xue (2017). Mechanism of *in vitro* antagonism of phytopathogenic *Sclerotium rolfsii* by actinomycetes. Eur J Plant Pathol 149:299–311.
- Maliak, C.P. and M.B. Singh (1980). Estimation of total phenols in plant enzymology and histoenzymology. Kalyani Publishers, New Delhi, p 286.
- Mansour, F. A.; A.H. Mohamedin; A.E. Esmaeel and H.H. Badr (2008). Control of potato bacterial soft rot disease caused by *Erwinia carotovora* subsp. *carotovora* with *Streptomyces sioyaensis* and cinnamon oil. Egypt J Microbiol. 43:1–20.
- Mansour, F.A.; M.E. Abdallah; S.A. Haroun; A.A. Gomah and H.H. Badr (2011). Occurrence and prevalence of the bacterial onion bulb rot pathogens in Egypt. J Plant Prot. Path. Mansoura Univ. 2:239–247.
- Manulis S, Shafrir H, Epstein E, Lichter A, Barash I (1994) Biosynthesis of Indole 3-acetic acid via the indole 3acetamide pathway in *Streptomyces* spp. Microbiology 140, 1045-1050. doi: 10.1099/ 13500872-140-5-1045.
- Maria A, Galeazzi M, Valdemo C, Garbieri S, Spiros M (1981) Isolation, purification and physicochemical of polyphenol oxidase (PPO) from a dwarf variety of banana, J. Food Sci. 46:150–155.

Huda H .Badr and H.H.A. El-Sharkawy

- Maxwell DPN, Bateman DF (1967) Changes in the activities of some oxidases in extracts of Rhizoctonia-infected bean hypocotyl in relation to lesion maturation, Phytopathology 57: 132.
- McNab A. (2004). Vegetable Disease Identification. Pennsylvania State Website. Pennsylvania. USA.
- Oskay, M., Tamer, A. U. and Azer, C. (2004). Antibacterial activity of some actinomycetes isolated from farming soils of Turkey, African J. Biotechnol., 3 (9): 441-446.
- Schwartz, H.F. and D.H. Gent (2004). Onion diseases, slippery and sour skin. High Plains IPM guide. Nebraska.
- Shafie, R.M.; A.H. Hamed and H.H.A. El-Sharkawy (2016). Inducing systemic resistance against Cucumber Mosaic Cucumovirus using *Streptomyces* spp. Egyptian Journal of Phytopathology, 44(1): 127-142

- Shao, H.B; Z.S. Liang; M.A. Shao and B.C. Wang (2005). Changes of some physiological and biochemical indices for soil water deficits among 10 wheat genotype at seedlings stage. Colloids and surfaces B. Biointerfaces. 42(2): 107-113.
- Yousef, S.A.M.; H.H.A. El-Sharkawy and H.A. Metwaly (2016). Use of beneficial microorganisms to minimize the recommended rates of macronutrients to control cucumber damping off. Egypt. J. Phytopathol., 44 (2): 17-34.

تحسين كفاءة المبيد الحيوى من الأكتينوبكتيريا لمكافحة أمراض الأعفان البكتيرية في البصل بخلط نوعين من الاستربتوميسس في مصر الاستربتوميسس في مصر

هدى حسين السيد بدر ' و هاتى حسن أحمد الشرقاوى '

القسم بحوثُ الأمراضُ البكتيرية- معهد بحوث أمراضُ النباتات مركز البحوث الزراعية-الجيزه-مصر. اقسم بحوث الفطريات وحصر الأمراض- معهد بحوث أمراض النباتات-مركز البحوث الزراعية-الجيزه-مصر.

أعفان البصل البكتيرية تعتبر من أخطر الأمراض التى تصيب البصل المخزن حيث تتسبب فى فقد كميات كبيرة من المحصول. العديد من الأنواع البكتيرية قد تسبب الأعفان للبصل ولكن أكثر ها شيوعا *Burkholderia cepacia ، Pectobacterium carotovorum و*هما المستخدمان فى هذه الدراسة. تم إجراء هذه الدراسة كمحاولة لتحسين قدرة المبيد الحيوى من الأكتينويكتيريا فى مكافحة أمراض الأعفان البكتيرية فى البصل وذلك بخلط الدراسة. تم إجراء هذه الدراسة كمحاولة لتحسين قدرة المبيد الحيوى من الأكتينويكتيريا فى مكافحة أمراض الأعفان البكتيرية فى البصل وذلك بخلط الأمراض التى في من الأكتينويكتيريا فى مكافحة أمراض الأعفان البكتيرية فى البصل وذلك بخلط الدراسة. تم إجراء هذه الدراسة كمحاولة لتحسين قدرة المبيد الحيوى من الأكتينويكتيريا فى مكافحة أمراض الأعفان البكتيرية فى البصل وذلك بخلط مع معاملة واحدة واختبار ها ضد كلا من الأعفان البكتيرية فى البصل وذلك بخلط محد. قد تم تسجيل أعلى معدل لانخفاض نسبة حدوث المرض في معاملة واحدة واختبار ها ضد كلا من من الأعفان البكتيرية فى البصل وذلك من معاملة واحدة واحدوادها مند كلا من معاملة واحدة واحدواك المرض فى معاملة واحدة واحدة واحدواك من من الأعفان البكتيرية فى البصل وذلك بخلط مع معاملة واحدة واحدوال من معاملة واحدة واحدواك العلي معدل لانخفاض نسبة حدوث المرض في معاملة الخلط بين *Lavendulae ، S. copacia ، P. carotovorum مع* أدى إلى معاملة ولكن أكلى وجد أن استخدام معاملة المختلطة لهما حيث كانت النسبة 1، 10% مى معاملة الخلط بين *Lavendulae ، S. copacia ، P. carotovorum مع* أدى إلى في حالة فى حدة أو خلطهما معا أدى إلى أزدة معنوية فى كمية الفينولات الكلية فى البصل ولكن أعلى زيادة تم تسجيلها فى المعاملة المختلطة لهما حيث كانت النسبة 1، 10% مى معاملة الخلط فى حدائة زيادة معنوية فى كمينولات الكلية فى البصل ولكن أعلى زيادة تم تسجلها فى المعاملة المختلطة لهما حيث كانت النسبة 1، 10% معاملة الخلط فى حدائ وريان من الأعلى وحد أن نشاط إنزيمات الأكسدة في البصل المعامل قد انصبة معنوية فى حدائة وى حالة وي ما الأكسية وي البصل المعامل قد انخفيت بشكل معنوى فى كالمعاملة ولكن أعلى زيادة المعامل قد انخفيت بشكل معاملة ولون أعلى زيادة معاملة الخلو فى حالة معاملية الخلي معاملة الخلط فى حالة ألمعامن وي نيسبة اختزال الدهون في البصل المعامل قد انخفيت