
Provided for non-commercial research and education use. Not for reproduction, distribution or commercial use.



The journal of Toxicology and pest control is one of the series issued twice by the Egyptian Academic Journal of Biological Sciences, and is devoted to publication of original papers related to the interaction between insects and their environment.

The goal of the journal is to advance the scientific understanding of mechanisms of toxicity. Emphasis will be placed on toxic effects observed at relevant exposures, which have direct impact on safety evaluation and risk assessment. The journal therefore welcomes papers on biology ranging from molecular and cell biology, biochemistry and physiology to ecology and environment, also systematics, microbiology, toxicology, hydrobiology, radiobiology and biotechnology.

www.eajbs.eg.net



Toxicological, biological and biochemical impacts of Indoxacarb and Methoxyfenozoid on the larvae of the Cotton leafworm, *Spodoptera littoralis* (Boisd.). (Lepidoptera: Noctuidae)

Amany S. Khaled and Shimaa M. Farag Entomology Department, Faculty of Science, Ain Shams University

ARTICLE INFO

Article History Received:25/3/2015 Accepted: 18/5/2015

Key words: Indoxacarb Methoxyfenozoid *Spodoptera littoralis* Digestive enzymes and GOT & GPT.

ABSTRACT

The insecticidal, biological and biochemical effects of Indoxacarb and Methoxyfenozoid were evaluated on the 4th instar larvae of *Spodoptera littoralis* (Boisd.) (Lepidoptera: Noctuidae). Indoxacarb exhibited high level of toxicity with Lc_{50} (0.3983ppm) followed by Methoxyfenozoid (1.7799ppm). The tested insecticides at all treatments increased larval mortality, larval duration and decreased pupation rate, pupal weight and adult emergence. Female fecundity and fertility were significantly reduced at all treatments compared to control. Furthermore, a significant reduction in the digestive enzymes (amylase, trehalase, invertase) and GOT & GPT were recorded.

INTRODUCTION

The Egyptian cotton leaf worm, *Spodoptera littoralis* (Boisd) is one of the most notorious and destructive polyphagous insect pests in Egypt, not only to cotton, but also to other field crops and vegetables (Kandil *et al.*, 2003). Over the past 25 years, the intensive use of broad-spectrum conventional insecticides against *S. littoralis* has led to the development of resistance to many registered pesticides for its control (Smagghe *et al.* 1999 and Aydin and Gurkan. 2006). In this scenario, using new types of insecticides, originated from natural agents or products that disrupt the physiological processes of the target pest, could be useful as an alternative in the integrated management approach (Dhadialla *et al.* 1998, Thompson *et al.* 2000 and Smagghe *et al.* 2003). More attention should be paid to the use of novel chemical insecticides with new and different mode of action against pests and less harmful to environment (Hassan, 2009). Among these novel insecticides, Indoxacarb (Steward 15% EC), and Methoxyfenozide (Runner 24% SC).

The latest generation of insecticides includes an oxadiazine insecticide (Indoxacarb) which is active against lepidopteran pests (Wing *et al.*, 1998). A previous study has shown that, *in vivo*, this compound is rapidly cleaved to its decarbomethoxyllated (the active component) appears to be a potent blocker of sodium-dependent action potentials in lepidopteran (*Manduca sexta*) larval motor nerve preparation (Wing *et al.*, 1998). This mode of action differs from pyrethroids, which delay closing of sodium channels and result in the prolonged transmission of nerve signals (Soderlund and Knipple 1995).

Citation : Egypt. Acad. J. Biolog. Sci. (F. Toxicology & Pest control) Vol. 7(1) pp25-36 (2015)

Methoxyfenozide, an insect growth regulator (IGR), is the newest and most potent member of the moult-accelerating compounds (MACs) against Lepidoptera (Smagghe et al. 2003). Due to a high specificity its action against of Lepidoptera, it is considered as an environmentally friendly compound (Palli and Retnakaran 2001).

The present study was carried out evaluate the toxicological to and biological effectiveness of two novel insecticides; Indoxacarb and Methoxyfenozide on 4th larval instars of S. littoralis (Boisd.) under laboratory conditions and to asses biochemical impacts of Indoxacarb and Methoxyfenozide on digestive enzymes trehalase. (amylase, invertase) and Glutamate Oxaloacetate Transaminase & Glutamate Pvruvate (GOT) Transaminase (GPT) in haemolymph of the 6th larval instar of *S. littoralis* These data will support (Boisd.). insecticide use recommendations for future insecticide resistance monitoring programs.

MATERIALS AND METHODS Test insects:-

The culture of the cotton leaf littoralis (Boisd) was worm. S. initiated from freshly collected eggs masses supplied from the division of cotton leaf worm of plant protection research Institute, Dokki, Egypt, formed the basis of the culture designed to provide insects used in the present work. All stages of S. littoralis were cultured and tested at $27\pm2^{\circ}$ C and 70 ± 5 % R.H. Larval stages were reared on castor oil leaves which were provided daily. The formed pupae were collected and placed in clean Jars with saw dust placed at the base to provide the pupation site. Adults were provided with 10% sugar solution. Tested insecticides.

DuPont)

2- Methoxyfenozide (Runner 24% SC, Dow Agro sciences)

Bioassay of insecticide

The toxicity of the two tested insecticides was assessed on the 4th instar larvae of S. littoralis using leaf dipping technique. The appropriate concentration range for each compound was based on preliminary experiments. Mortality was assessed 48 hours after treatment. The larvae were scored as "affected" if noticeable paralysis was present and no movement was observed after being prodded with a brush or if they were dead. The corrected mortality of larvae was carried out using Abbott's formula (Abbott, 1925). Data then were subjected to probit analysis (Finney, 1971) for LC50values determining for each insecticide.

Biological evaluation.

Fresh castor-oil leaves were dipped for 30 seconds in each concentration of the tested insecticides (LC₂₅ and LC₅₀). The treated leaves were left to dry for approximately 5 minutes at room temperature before being offered to the tested S. littoralis larvae for 48 hrs. The tested larvae were starved for 8 hrs. before being fed on treated leaves to ensure rapid ingestion of treated leaves. Six hrs post ecdysis, forty larvae were used, for each concentration divided into four replicates (10 larvae/ each replicate). Another group of larvae were fed on untreated leaves and kept as control. These tests were carried out to determine larval duration, percentage pupation, pupal weight, pupal duration, percentage of adult emergence, fecundity (Total number of eggs laid per female), oviposition deterrent index (O.D.I.), fertility (number of hatched eggs) and percentage of sterility.

Biochemical bioassav

Fourth instar larvae were fed on untreated or treated castor-oil leaves for 1- Indoxacarb (Steward 15% EC, 48 hours then the resulting 6th instar larvae were used for haemolymph collection. Castor-oil leaves were treated with LC_{50} of the tested insecticides. The haemolymph was placed in 1.5ml icecold micro centrifuge tubes that contained few crystals of phenylthiourea (PTU) to prevent melanization. The samples were centrifuged at 2500 rpm for 5 minutes under cooling (4°C) to remove the blood cells. After centrifugation, the supernatant fluid was stored at -20° C until analysis.

Activities of the following enzymes were determined:

Activities of metabolic enzymes based on the digestion of trehalose, sucrose and starch by trehalase. invertase and amylase, respectively according to the method described by Ishaava and Swiriski (1976). Activities of both transaminases, Aspartate transferase (AST) [also known as Glutamate Oxaloacetate Transaminase (GOT)] and Alanine transaminase (ALT) [also known as Glutamate Pyruvate Transaminase (GPT)] were determined according to the method of (Reitman and Frankel 1957).

Statistical analysis

Data from all experiments were subjected to the analysis of variance using the software computer program. The oviposition deterrent index (O.D.I) was calculated according to (Lundgren, 1975). The percentage of sterility was estimated according to the formula of (Toppozeda et al., 1966) Percentage of change in enzyme activity was carried (Bailey, out according to 1969). Statistical significant differences between individual means were determined by one way analysis of variance (ANOVA).

RESULTS AND DISCUSSION

The results of dose-response for Indoxacarb bioassays and Methoxyfenozoid using 4th instar larvae of S. littoralis are summarized in (Table1). Indoxacarb exhibited significantly higher toxicity to 4th instar larvae than Methoxyfenozoid evidenced by the LC_{50} values 0.3983 and 1.7799 ppm, respectively.

Insecticides	LC ₂₅ ppm (95%confidence interval)	LC ₅₀ ppm (95%confidence interval)	LC ₉₀ ppm (95%confidence interval)	Slope ± SE	
Indoxacarb	0.125	0.3983	2.2468	1.7058±0.1584	
(Steward 15%EC)	(0.115-0.135)	(0.3370-0.4807)	(1.5886-3.6599)	1./036±0.1364	
Methoxyfenozide	0.5	1.7799	11.2748	1.5986±0.1522	
(Runner 24%SC)	(0.471-0.541)	(1.4891-2.1151)	(8.1890-17.632)		

Table 1: Toxicity data of Indoxacarb and Methoxyfenozide on 4th instar larvae of laboratory S. littoralis

Indoxacarb have been consistently reported to be highly effective against lepidopteran pests especially noctuids (Ahmad et al., 2003; Cook et al., 2004). Moadeli et al., (2014) reported that Indoxacarb was a remarkably potent compound for controlling the beet armyworm, S. exigua. Bruno et al., (2001) reported that Indoxacarb alters the voltage-dependent sodium channels in a manner distinct from the actions of the other compounds which effect sodium channel such as pyrethroids. It might be anticipated that a kdr or super-kdrresistant insect would show low crossresistance to Indoxacarb. The high effectiveness of Methoxyfenozide against Lepidopteran pest has been widely recognized (Moulton *et al.* 2002, Smagghe *et al.* 2003, and Pineda *et al.* 2004).

Biological impacts of Indoxacarb and Methoxyfenozide on 4th instar larvae of *S. littoralis*

In the present study, treatment of the 4^{th} instar larvae of *S. littoralis* with subleathal doses of Indoxacarb and Methoxyfenozoid not only exerted their action as larval death but they also caused an extended effect which was observed as pupal death, failure of emergence and even some adult death or malformations in wings and appendages.

Data in Table 2 show that the treatment of the 4^{th} instar larvae of the *S*. *littoralis* with both tested insecticides

resulted in a significant prolongation in the larval duration. This prolongation was more obvious with Indoxacarb treatments than Methoxyfenozoid and at LC_{50} values than with LC_{25} values.

Table 2: Effect of Indoxacarb & Metho	oxyfenozoid on biology of 4 th instar larvae of S. l	ittoralis

Insecticides	Dose	Larval	Pupation %	Pupal weight	Pupal duration	
		duration (days)		(mg)	(days)	
		(Mean ±SE)		(Mean ±SE)	(Mean ±SE)	
Indoxacarb	Lc ₂₅	12.25±0.48	77.5±2.50	0.30±0.01	10±0.41	
	Lc_{50}	14.50±0.96	45.0±2.89	$0.29{\pm}0.00$	9±0.00	
Methoxyfenozoid	LC ₂₅	10.50±0.65	77.50±2.50	0.3125±0.01	11.00±0.91	
	LC ₅₀	11.75±0.25	55.00±2.89	0.2950 ± 0.00	12.5±0.87	
Control	0.0	10.00 ± 0.41	100±0.00	0.36±0.02	10.5±0.29	

Indoxacarb showed feeding inhibition at all concentrations as it act as antifeedant the same was also as reported by (Hassan, 2009). A symptom of toxicity as a result of treatment with this chemical was evident with tremors of the larval thoracic legs and mouth parts. Onset of tremors has resulted in insects were unable to feed (Wing et al., 2000; Bostanian et al., 2004). Therefore, feeding impairment of treated larvae has lead to prolongation of the larval instars and subsequently reduction in the percentage of pupation and adult emergence. Similar observation was also reported by (Vishal et al., 2005 and Singh and Sohi, 2008) on S. littoralis by Indoxacarb. Prolongation of larval stage after treatment of S. littoralis larvae with sublethal concentrations of Methoxyfenozoid have also reported by (Knight, 2000 and Pineda et al., 2004, 2007). Similar observation in Agrotis ypsilon has also been reported by (Fahmy, 2014).

The percentage of pupation resulted from treatment of 4^{th} instar larvae with LC₅₀ of both tested insecticides was reduced compared to the control insects (Table 2). This reduction has reached about 55% and 45% with Indoxacarb and Methoxyfenozoid, respectively as compared to control insects.

Moreover, Table (2) shows that insecticides both tested caused а reduction of the mean pupal weight of pupae resulted from treated larvae. Again this reduction was more obvious with than LC₂₅ LC_{50} treatments. This reduction has reached 20% less than control insects with both compounds. This reduction in weight was most probably due to the loss of appetite of the larvae 48-hours post treatment with insecticides and due to decrease of food intake by the larvae. These results were promising since adult population suppression of the next generation would be achieved. These adults will not be able to tolerate any adverse environmental conditions due to the reduction in their weight and inhibition of protein, lipid and carbohydrate (Hassan et al, 2014). Wanner et al., (2000) and Al Shannef et al., (2006) also reported that mature larvae either died as prepupae or as an intermediate between larvae and pupae. The reduced number of larvae entering pupation or moth emergence could be a result of accumulation of toxic material in the insect's body.

Results shown in Table 2 indicate that Indoxacarb has decreased the mean pupal duration of the *S. littoralis* pretreated as 4^{th} instar larvae. This reduction has reached 15% as compared to the control. On the other hand,

Methoxyfenozoid has increased the mean pupal duration of the *S. littoralis* pretreated as 4th instar larvae. This prolongation has reached about 25% as compared to control.

These results were in accordance with the finding of (Fahmy, 2014). This can be probably be attributed to the hormone mimic action of Methoxyfenozoid (Dhadialla *et al.*, 1998).

The percentage of adult emergence resulted from pretreated 4th instar larvae has been highly reduced. Emerged adults derived from treated larvae with Indoxacarb and Methoxyfenozoid LC₅₀s were 62.5% and 55% less than control insects, respectively (Table3). This reduction was more obvious with LC₅₀ than LC₂₅ treatments.

These results were in accordance with the findings of (Enriquez *et al.*, 2010) on *S. exigua*. The decrease in adult emergence could be due to the effect of the tested insecticides which block the maturation of imaginal discs which are primordial for many adult integument endopetrygote structures in insect (Charles et al., 2000). The same results were also in accordance with the findings of Reda et.al. (2010) who reported that flufenoxuron increased the larval and duration and decreased pupal the pupation, adult emergence and fertility of the eggs produced by adult progeny of S. littoralis.

A significant reduction in the (fecundity) number of eggs laid per female derived from treated 4^{th} instar larvae has resulted (Table 3). This reduction reached about 65% and 50% with Indoxacarb and Methoxyfenozoid Lc₅₀s, respectively as compared to control insects. The reduction might either be due to the direct interference with the hormonal system or loss of appetite due to insecticidal poisoning, and which in turn affected the hormones and thus directly affected the fecundity of the insect.

adult derived from fredeted + motil fulvae of 5. <i>tittor dits</i>							
			Total	Number of	Egg		
Insecticides	Dose	Adult	Inhibition of	eggs/ Female	hatching %	0.D.I.	Sterility
		emergence %	Adult	Mean ±SE	(Mean± SE)	%	%
		-	Emergence %				
	Lc ₂₅	67.5	32.5	372.75±1.65	22.47±1.66	41.52	90.50
Indoxacarb	Lc_{50}	37.5	62.5	320.75±10.36	5.32±1.04	47.53	98.06
Methoxyfenozoid	Lc ₂₅	72.5	27.5	499.50±3.01	63.37±0.65	28.72	64.11
	Lc ₅₀	45	55	433.67±2.52	46.24±1.55	35.06	77.26
Control	0.0	100.0	0.0	902.00±1.58	97.79±0.26	0.0	0.0

Table 3: Effect of Indoxacarb & Methoxyfenozoid on emergency, fecundity, fertility and sterility of adult derived from treated 4th instar larvae of *S. littoralis*

Table 3 shows that hatchability of eggs laid by females derived from treated larvae was significantly reduced. Hatchability% ranged from 5.32 - 46.24% with Indoxacarb and Methoxyfenozoid LC₅₀s compared to 97.79% for control tests.

The oviposition deterrent index (O.D.I) and sterility% were more obvious with Indoxacarb treatments than Methoxyfenozoid and at LC_{50} values than with LC_{25} values.

Reduction in fecundity noticed in this study was also reported by several

investigators (Pineda *et al.*, 2007; Rastegari and Subrahmanyam, 2008; Pineda *et al.*, 2009; Enriquez *et al.*, 2010; Shahout *et al.*, 2011; and Zarate *et al.*, 2011) on *Spodoptera* species. Acheuk *et al.*, 2012 suggested moreover, that chitin deficiency weakened the exoskeleton and muscle attachment in the embryo, rendered it incapable of withstanding the strong pressure required for successful hatching, thus reduced hatching of eggs laid by treated females.

Activity determination of various enzymes in haemolymph of treated

and untreated 6th instar larvae of S. *littoralis*.

The utilization of main nutrients depended on the digestive enzymes; amylase, trehalase, invertase (carbohydrate enzyme). Generally, insect digestive enzymes could be used as a parameter for determining feeding and growth deterrent activity of certain compounds (Ishaaya *et al.*, 1971). Three digestive enzymes; were determined in haemolymph of treated 6th instar larvae of *S. littoralis* resulted from treated 4th instar larvae with LC₅₀ of the tested

insecticides; Indoxacarb and Methoxyfenozide.

Data in (Fig. 1) showed that treatment with both Indoxacarb and Methoxyfenozide caused considerable reduction compared to the control in amylase; invertase and trehalase activity. The disturbance in carbohydrate was expressed by impairments in the activity of carbohydrate enzymes in treated larvae. Similar observation in *S. littoralis* has also been reported by several investigators (Radwan *et al.* 1984; Eid, 2002; El-Barky *et al.*, 2008; Dahi *et al.*, 2009 and Rashwan, 2013).

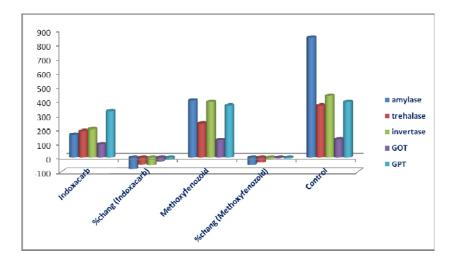


Fig. 1: Activity of digestive enzymes and transaminases (GOT & GPT) in haemolymph of treated and untreated 6th instar larvae of S. littoralis.

In insects, as in other animals, the transaminases (GOT and GPT) are key enzymes in the formation of non-essential amino acids, in metabolism of most nitrogenous products and in glucogenesis (Tanani *et al.*, 2009).

It was cleared from results in (Fig. 1) that treatment of *S. littoralis* larvae with Indoxacarb and Methoxyfenozide caused significant decrease in the transaminases activity than that in untreated larvae. Increased transaminases levels had been correlated with protein anabolism in some instances and with protein catabolism in some others (Chen, 1966). These changes were in agreement with that recorded by (Abd El-Mageed

and Elgohary, 2006 and Hanan, 2014). Abdel Hafez et al., (1993) reported that treatment of S. littoralis larvae with Cyanophos, Methomyl and 2 IGRs and their mixtures caused variable reduction in GOT and an increase in GPT activity compared with control. Also, GOT in field and laboratory strains of S. littoralis treated with six IGRs were inhibited by (-3.69 and -28.14%), respectively, GPT as well was inhibited in both strains and the inhibition ranged between (-13.85 and -42.17%) (Anwar and Abdel-Mageed. 2005). The reduction in GOT and GPT activities due to larval treatment with Indoxacarb and Methoxyfenozoid could be attributed to the hormonal control of protein synthesis and transaminases (Etebari *et al.*, 2005).

Malformations of 4th instar larvae of *S*. *littoralis* due to treatment with Methoxyfenozoid.

Treatment of 4th instar larvae of *S*. littoralis with different concentrations of Methoxyfenozide resulted in different malformations included the formation of larval-pupal intermediates (Fig.3-A), deformed pupae with larval mouth (Fig.3-B), deformed adult moths with short and curled wing (Fig.3-C) as compared to the control (Fig. 2 A, B, and following C). Malformation IGR exposure has been reported by Nomura and Miyata, (2000) who recorded that female adults of S. litura treated with Pyriproxyfen showed wing abnormalities. The disturbance of trehalase activity might hamper the supply of glucose needed for chitin build up (Candy and Kilby, 1962). Also Dhadialla et al. (1998) reported that Methoxyfenozoid mimics the natural insect molting hormone by binding competitively to ecdysteroid receptors in insect cells, thus inducing a premature larval molt.

Finally, it could be concluded that and Indoxacarb Methoxyfenozoid represent an important choice to be used in integrated pest management where S. littoralis is a major pest to minimize effects of the adverse traditional chemical insecticides on the environment as well as beneficial insects. In addition, we demonstrated that Indoxacarb and Methoxyfenozide affected the reproduction of this pest. These effects are important from a practical point of view, because offspring can then be reduced and as a consequence, the insect population density can be maintained below the economic threshold.

REFERENCES

Abbott, W.S. (1925): A method of computing the effectiveness of an

insecticide. J. Econ. Entomol., 18 (2): 256-267.

- Abdel-Hafez, M.M.; Afifi, M.A. and Eid, A.H. (1993): Effect of IGR/insecticide mixture on esterases activity of *Spodoptera littoralis*. J. Product and Dev., 1:178-193.
- Abdel-Mageed, A.M. and Elgohary, L.A. (2006): Impact of spinosad on some enzymatic activities of the cotton leafworm. Pakistan, J. Biol. Sci. 9(4): 713-716.
- Acheuk, F.; Cusson, M.; Doumandj and Mitiche, B. (2012): Effects of a methanolic extract of the plant *Haplophyllum tuberculatum* and of tebflubenzuron on female reproduction in the migratory locust, *Locusta migratoria* (Orthoptera: Oedipodinae). J. Insect Physiol. 58: 335-341.
- Ahmad, M., Arif, M. I. and Ahmad, Z. (2003): Susceptibility of *Helicoverpa armigera* (Lepidoptera: Noctuidae) to New Chemistries in Pakistan. *Crop Protec.*, 22: 539-544.
- Al-Shannaf, H.M.; Desuky, W.M. and Abdel Halim, M.S. (2006): Effect of some compounds on cotton leafworm *Spodoptera littoralis* (Boisd.) and their predators. Egypt J. Appl. Sci., 21 (2B): 646-660.
- Anwar, M.E. and Abd El-Megeed, A. E. M. (2005): Toxicity impacts of certain insect growth regulators on some biochemical activities of the cotton leafworm. Egypt, J. Agric. Res., 83(3): 925-926.
- Aydin, H.M. and Gurkan, O.R. (2006): The efficacy of spinosad on different strains of *Spodoptera littoralis* (Boisd.) (Lepidoptera: Noctuidae). Turkish J. Biol., 30:5-9.
- Bailey, N.T.J. (1969): Statistical methods in Biology. The English Univ. Press Ltd.ST: Paul's House, Warwick Lane EC 4.
- Bostanian, N. J., Vincent, C., Hardman, J. M., and Larocque, N. (2004): Toxicity of Indoxacarb to Two Species of Predacious Mites and a Predasious Mired. *Pest Manage. Sci.*, 60: 483-486.

- Bruno, L. Frncoise, G. and David, B. (2001): Indoxacarb, an oxadiazine insecticide, blocks insect neuronal sodium channels. Br. J. Pharmacol. 132(2): 587–595.
- Candy, D.J. and Kilby, B.A. (1962). Studies on chitin synthesis in desert locust. J. Exp. Biol., 39: 129-140.
- Charles, P. C.; Suh, D. B.; and, John, W. Van Duyn (2000): Effect of Insecticides on Trichogramma exiguum (Trichogrammatidae: Hymenoptera) Preimaginal Development and Adult Survival. J. Econ. Entomol., 93(3): 577–583
- Chen, P.S. (1966): Amino acid and protein metabolism in insect development. In" Advances in Insect physiology". Academic Press, New York. (3): 53-132.
- Cook, D. R., Leonard, B. R. and Gore, J. (2004): Field and Laboratory Performance of Novel Insecticides against Armyworms (Lepidoptera: Noctuidae). *Florida Entomol.*, 87: 433-439.
- Dahi, H.F.; El-Sayed, Y.A.; El-Barkey, N.M. and Abd-El Aziz, M.F. (2009): Toxicological and biochemical studied of Methylamine Avermectin, a new type of bioinsecticide against the cotton leafworm, *Spodoptera littoralis* (Boisd). Egypt. Acad. J. biolog. Sci., (A-Entomology), 2 (1): 103-116.
- Dhadialla, T.S.; Carlson, G.R. and Le, D.P. (1998): New Insecticides with ecdysteroidal and juvenile hormoneactivity. Annu. Rev. Entomol. 43: 545-569.
- Eid, A.M. (2002): Esterases and phosphatases in relation to chlorpyrifosresistance in Spodoptera littoralis (Boisd.), (Lep., Noctuidae). Egypt. J. Appl. Sci., 17(2):275-284.
- El-Barky, N.M.; Dahi, H.F. and El-Sayed, Y.A. (2008): Toxicological evaluation and biochemical impacts for radiant as a new generation of spinosyns on *Spodoptera littoralis* (Boisd.) larvae. Egypt. Acad. J. Biolog. Sci., (A-Entomology), 1(2): 85-97.

- Enriquez, C.R.; Pineda, S.; Figueroa, J.I.;
 Schneider, M. and Martínez, A. (2010): Toxicity and Sublethal Effects of Methoxyfenozide on *Spodoptera exigua* (Lepidoptera: Noctuidae). J. Econ. Entomol. 103(3): 662 - 667.
- Etebari, K.; Mirhodeini, S.Z. and Matindoost, L. (2005): A study on intraspecific biodiversity of eight groups of silkworm (*Bombyx mori*) by biochemical markers. Insect Science, 12: 87-94.
- Fahmy, A. R. (2014): Toxicological, biological and biochemical impact of some chitin synthesis inhibitors on the black cutwom, *Agrotis ipsilon* (Lepidoptera: noctuidae) (Hufn.). Egypt. Acad. J. Biolog. Sci., (A-Entomology),7(2): 119-128.
- Finney, D. J. (1971): Probit Analysis (3rd ed.). Canbridge Univ. Press, 333 p. Cambridge. Finney, D. J. (1971): Probit Analysis (3rd ed.). Canbridge Univ. Press, 333 p. Cambridge.
- Hanan, S. Abdel-EL- Aziz. (2014): Effect of some insecticides on certain enzymes of *Spodoprera littoralis* (Boisd.) Egypt.J. Agric. Res., 92 (2), 501-512.
- Hassan, H. A. (2009): Efficiency of some new insecticides on physiological, histological and molecular level of cotton leafworm.Egypt. Acad. J. biolog. Sci., (A- Entomology), 2 (2): 197- 209.
- Hassan, H, A.; Khaled, A.S.; Hussein, M.
 A. and Farrg, S. M. (2014): Field evaluation and biochemical studies of novel insecticide on the cotton leafworm, *Spodoptera littoralis* (Boisd). Egypt. Acad. J. Biolog. Sci., (A-Entomology), 7(2): 129 141
- Ishaaya, I.; Moore, I. and Joseph, D. (1971): Protease and amylase activity in larvae of the Egyptian cotton leaf worm, *Spodoptera littoralis*. J. Insect. Physiol. 17: 945-953.
- Ishaaya, I. and Swirski, E. (1976): Trehalase, invertase and amylase activities in the black scale *Saissetia oleae*, and their relation to host adaptability. J. Insect Physiol. 22: 1025-1029.

- Kandil, M. A.; Abdel-Aziz N.F. and Sammour E.A. (2003): Comparative toxicity of chlorofluazron and leufenuron against cotton leaf worm, *Spodoptera littoralis* (Boisd). Egyp. J. Agric. Res. NRC, 2 :645-661.
- Knight, L. (2000): Tebufenozide targeted against codling moth (Lepidoptera: Tortricidae) adults eggs and larvae. J. Econ. Entomol. 93: 1760-1767.
- Lundgren, L. (1975): Natural plant chemicals acting as oviposition deterent on cabbage butter flies, *Pieris rapae* (L.) and *P. napi* (L.) Zool., 4: 250-258.
- Moadeli, T.; Hejazi, M. J. and Golmohammadi, Gh. (2014): Lethal Effects of Pyriproxyfen, Spinosad, and Indoxacarb andSublethal Effects of Pyriproxyfen on the 1st Instars Larvae of Beet Armyworm, *Spodoptera exigua* Hübner (Lepidoptera:Noctuidae) in the Laboratory J. Agr. Sci. Tech. (2014) Vol. 16: 1217-1227
- Moulton, J.K.; Pepper, D.A.; Jansson, R.K. and Dennehy, T.J. (2002): Pro-active Management of Beet armyworm (Lepidoptera: Noctuidae) Resistance to Tebufenozide and Methoxyfenozide: Baseline Monitoring, Risk Assessment and Isolation of Resistance. J. Econ. Entomol. 95(2): 414-424.
- Nomura, M. and Miyata, T. (2000): Effects of Pyriproxyfen, Insect Growth Regulator on Reproduction of Common Cutworm, *Spodoptera litura* (Lepidoptera: Noctuidae). Jpn. J. Appl. Entomol. Zool., 44: 81-88. (In Japanese with English Summary)
- Palli, R. and Retnakaran, A. (2001): Ecdysteroid and juvenile hormone receptors: properties and importance in developing novel insecticides action and resistance. Springer, Berlin, Germany. pp. 107-132
- Pineda, S.; Budia, F.; Ines-Schneider, M.; Gobbi, A.; Vinuela, E.; Valle, J. and Estal, P.D. (2004): Effects of two biorational insecticides, spinosad and methoxyfenozide, on *Spodoptera littoralis* (Lepidoptera: Noctuidae) under laboratory conditions. J. Econ. Entomol., 97(6): 1906-1911.

- Pineda, S.; Martínez, A.M.; Figueroa, J. I.; Schneider, M.I.; Estal, P.D.; Viñuela, E.; Gómez, B.; Smagghe, G. and Budia, F.(2009): Influence of azadirachtin and methoxyfenozide on life parameters of *Spodoptera littoralis* (Lepidoptera: Noctuidae). J. Econ. Entomol. 102(4):1490-1496.
- Pineda, S., Schneider, M., Smagghe, G.,Martinez, A., Estal, P. Vinuela, E., Valle, J. and Budia, F. (2007): Lethal and Sublathal Effects of Methoxyfenozide and Spinosad on *Spodoptera litturalis* (Lepidoptera: Noctuidae). *J. Econ. Entomol.*, 100: 773-780.
- Radwan H.S.A., Ammar I.M.A., Eisa A.A., El-Mohymen M.R., Farage A.A. (1984): Some biochemical aspects of carbohydrate hydrolyzing certain enzyme in relation to different insecticidal treatments in the cotton leafworm, Spodoptera littoralis larvae. Bulletin of the Entomological Society of Egypt, Economic Series, 14: 311-319.
- Rashwan, M.H. (2013): Biochemical Impacts of Rynaxypyr (Coragen) and Spinetoram (Radiant) on *Spodoptera littoralis* (Boisd.). Nature and Science, 11(8):40-47.
- Rastegari, N. and Subrahmanyam, B. (2008): Sublethal effects of Flufenoxuron, Fipronil and Methoxyfenozide on *Spodoptera litura*. Pestic. Res. J., 15(2): 168-172.
- Reda, F.A.B.; El-Barky, N.M.; Abd Elaziz, M.F.; Awad, M.H. and Abd El-Halim, (2010): Effect H.M.E. of chitin synthesis inhibitors (flufenoxuron) on some biological and biochemical aspects of the cotton leafworm *Spodoptera* littoralis Boisd. (Lepidoptera: Noctuidae). Egypt. Acad. J. Biolog. Sci., (A-Entomology), 2(2): 43-56.
- Reitman, S. and Frankel, S. (1957): A colorimetric method for determination of serum glutamic oxaloacetic and glutamic pyruvic transaminases. Amer. J. Clin. Path., 28: 56-63.

- Shahout, H.A.; Xu, J.X.; Qiao, J. and Jia, Q.D. (2011): Sublethal effects of methoxyfenozide, in comparison to chlorofluzuron and beta- cypermethrin, on the reproductive characteristics of common cut worm *Spodoptera litura* (Fab.) (Lepidoptera: Noctuidae). J. Entomol. Res. Soc.13: 53-63.
- Singh, I. and Sohi, A.S. (2008): Sublethal influences of insecticides on *Spodoptera litura* (Fabricius).J. Insect. Sci. (Ludhiana) 21(1): 50-55.
- Smagghe, G.; Carton, B.; Wesemael, W.; Ishaaya, I.; and Tirry, L. (1999): Ecdysone agonists-mechanism of action and application on *Spodoptera* species. Pestic. Sci. 55: 343-389.
- Smagghe, G.; Pineda, S.; Carton, B.; Del Estal, P.; Budia, F. and Vin[~] uela, E. (2003): Toxicity and kinetics of Methoxyfenozide in greenhouseselected *Spodoptera exigua* (Lepidoptera: Noctuidae). Pest Manag. Sci. 59: 1203Đ1209.
- Soderlund, D.M. and Knipple, D.C. (1995): Actions of insecticides on sodium channelsmultiple target sites and site-specific resistance. In J. M. Clark [Ed.], Molecular action of insecticides on ion channels. American Chemical Society Symposium Series. American Chem. Society, Washington, DC. 591: 97–108.
- Tanani, M.A.; Ghoneim, K.S. and Basiouny, A.I. (2009): Impact of the wild plant, Fagonia bruguieri, extracts on the transaminase activity activity in some tissues of *Schistocerca gregaria* (Orthoptera: Acaridae). Egypt. Acad. J. biol. Sci., (A-Entomology), 1(1): 45-55.
- Thompson, G. D.; Dutton, R., and Sparks, T. C. (2000): Spinosad-a case study: an

example from a natural products discovery programme. Pest Manag. Sci. 56: 696-702.

- Toppozada, A.; Abd-Allah, S. and EL-Defrawi, M.E. (1966): chemosterilization of larvae and adult of the Egyptian cotton leafworm, *Prodenia litura* by apholate, mete pu and hema. J. Econ. Entomol., 59: 1125-1128.
- Vishal, M.; Rahman, S.M.A.; Kuldeep, S. and Nayak, S.K. (2005): Antifeedant effects of sub- lethal concentrations of some novel insecticides against tobacco caterpillar, *Spodoptera litura* (Fab.). J. Plant Prot. Environ. 2 (2): 118-122.
- Wanner, K.W.; Helson, B.V.and Harris, B. J. (2000): Laboratory and field evaluation of Spinosad against the gypsy moth, *Lymantria dispar*. Pest Manag. Sci., 56: 855-86.
- Wing, K.D.; Sacher, M.; Kagaya, Y.; Tsurubuchi, Y.; Mulderig, L.; Connair, M. and Schnee, M. (2000): Bioactivation and mode of action of the oxadiazine Indoxacarb in insects. Crop Prot. 19 (10): 537-545.
- Wing, K.D.; Schnee, M.E.; Sacher, M. and Connair, M. (1998): A novel oxadiazine insecticide is bioactivated in Lepidopteran larvae. Arch. Insect Bioch. Physiol. 37: 91–103.
- Zarate. N.: Díaz, O.; Martínez. A.M.; Figueroa, J.I.; Schneider, M.I.; Smagghe, G.; Viñuela, E.; Budia, F. and Pineda, S. (2011): Lethal and sublethal effects of Methoxyfenozide on the development, survival and reproduction of the fall armyworm, Spodoptera frugiperda (J. E. Smith) (Lepidoptera: Noctuidae). Neotrop. Entomol.; 40(1):129-137.


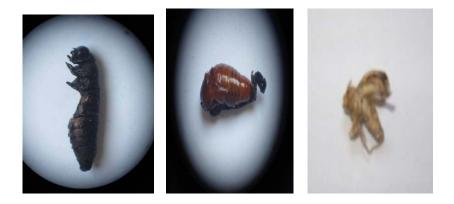


Fig. 2: Normal morphology of *S. littoralis* (larva, pupa and adult). A- Normal 6th instar larva.

- B- Normal pupa.
- C- Normal adult.





A- larval-pupal intermediates.

- B- deformed pupae with larval mouth.
- C- deformed adult moths with short and curled wing.

ARABIC SUMMERY

التأثيرات السمية والبيولوجية والكيموحياتية للاندوكساكارب والميثوكسيفينوزويد على دودة ورق القطن سبودوبتيرا ليتوراليز (حرشفية الأجنحة – نوكتويدي)

أماني سليمان خالد وشيماء محمود فرج جامعة عين شمس – كلية العلوم – قسم علم الحشرات

تم تقييم المبيدات والأثار البيولوجية والبيوكيميائية للاندوكساكارب والميثوكسيفينوزويد علي العمر اليرقي لدودة ورق القطن سبودوبتيرا ليتور اليز (حرشفية الأجنحة – نوكتويدي). أظهر الاندوكساكارب مستوى عالي من السمية اعتمادا على قيم التركيز نصف المميت Lc₅₀ (٣٩٨٣) يليه الميثوكسيفينوزويد (١.٧٧٩). في كل معاملات المبيدين المختبرين ازداد معدل وفاة اليرقات ، عمر اليرقات ، انخفاض نسبة التعذر ، وزن العذارى وخروج الحشرة الكاملة. أنخفضت ايضا خصوبة الاناث ونسبة فقس البيض انخفاضا ملحوظة في كل المعاملات مقارنة بالحشرات غير المعاملة . وعلاوة على ذلك سجلت مستويات مختلفة من تغيرات ملحوظة في الإنزيمات الهاضمة الأميليز ، التريهاليز ، الإنفرتيز و (GOT and GPT)