POPULATION DYNAMICS OF TOMATO PIN WORM, TUTA ABSOLUTA MEYRICK (LEPIDOPTERA: GELECHIDAE) AND SURVEY OF ASSOCIATED NATURAL ENEMIES ON TOMATO IN FAYOUM GOVERNORATE

Abd-El-Gayed, A. A., Abdella, M. M. H. and Salwa S. B. Desoki Plant Protection Department, Faculty of Agriculture, Fayoum University

ABSTRACT

The present work was carried out at Experimental Farm, Fac. of Agric., Fayoum Univ. and aimed to shad some a light on population fluctuations of the tomato pinworm, *T. absoluta* and its associated natural enemies and relation to some weather factors at Fayoum Governorate on tomato crop (*Solanum lycopersicum* L.) cultivated in four successive plantations during 2011/12 and 2012/13 seasons.Natural enemies associated with *T. absoluta* were the predator (*Atheta* sp.) and 3 parasitiod hymenopteran insect species (*Bracon* sp, *Halticoptera* sp and *Apanteles* sp). The entomopatogenous bacteria *Bacillus* sp (Bacillales: Bacillaceae) was also isolated from dead and moribund larvae.

In summer plantations, no larvae were observed on leaves and fruits during all season 2011. However, during the second summer season of 2012, slight infestations were recorded on tomato leaves during the farmer 4 weeks of the season and no infestations were observed on the fruits.

In winter plantation: in 2011/12 the population fluctuated slightly from Nov. 2011until end of Feb 2012, one period activity was recorded from end of Feb until end of April. Fruits infestations began to appear from end of April extended to end of plantation. While in 2012/13, few larvae began to appear at mid Nov 2012, increased gradually during the successive weeks to arrive its highest on leaves at end of Feb 2013 (peak of 681 larvae /20 leaves). Fruit infestation increased slightly during the successive weeks of fruiting to arrive the highest count of larvae during the first week of March 2013 (214 larvae /20 fruits).

Key words: *Tuta absoluta*, population dynamics, natural enemies, tomato **INTRODUCTION**

Tuta absoluta Meyrick (Lepidoptera: Gelechiidae) is well known as a serious pest of tomato crops in Europe and South America **Probst** et al. (1999). T. absoluta is native to South America and detected in Europe for the first time in Spain at the end of 2006. Since then, it has rapidly invaded other European countries and spread throughout the Mediterranean basin, including parts of

149

North Africa and the Middle East where it immediately reached damaging levels (Alberto et al., 2012).

In Egypt, *T. absoluta* noticed for the first time on July 2009 at Nubaria, El-Behera Governorate and invaded in the nearest Governorate to Libya (Marsa Mtrooh) in 2009. By 2010 it reached Giza, and started to be established in all Governorates of Egypt and reached the borders and north part of Sudan on June 2011(**Bekheit and Impiglia, 2010**). Tomato is cultivated in Egypt in all year round overlapping plantations, additional to the moderate climate in most of the year, allowing this pest to access its preferred host and favoring its rapid spread (**Sobhy, 2011**). *T. absoluta* also attacks other crop plants of <u>Solanaceae</u> including <u>potato</u>, <u>eggplant</u>, <u>pepino</u> and tobacco. It was also recorded on many solanaceous weeds such as, *Datura stramonium*, *Lycium chilense*, and *Solanum nigrum*. The pest feeds on leaves, flowers, stems and especially fruits at any developmental stage, from seedlings to mature plants. In the absence of control strategies, fruit damage can reach 100%. The damage leaves is caused when larvae feed on the mesophyll, expanding miners, affecting photosynthetic capacity, thus reduces the yield (**Alberto** *et al.*, **2012**).

In favorable weather conditions, eight to ten generations occur per year. Climatic comparisons are useful tool for evaluating where the species might become established within a new geographical region (Mack et al., 2002).

Therefore, the present study aimed to focus on the following criteria:

- **1-**Survey and population dynamics of *T. absoluta* and associated natural enemies on tomato as related to weather conditions in Fayoum Governorate.
- **2-**Isolation of the pathogenic organisms found on dead and moribund *T. absoluta* larvae.

MATERIALS AND METHODS

1- Survey of *T. absoluta*:

Quantitative and qualitative survey of *T. absoluta* and associated natural enemies were carried out in Fayoum Research Farm at Fayoum Governorate, for four successive plantations for two successive years (from June 2011 to March 2013), an area (1/4 feddan) for each plantation. The variety Super Jakal was used in the summer plantation (from June to October 2011 and June to September 2012) and the variety 765 Hybrid was used in the winter plantation (from November 2011 to May 2012 and from September 2012 to March 2013).

After 10-15 from of transplantation, the tomato pin worm was collected weekly and randomly (20 compound leaves and 20 fruits per sample). Samples were picked up gently, placed in paper bags and transferred to laboratory for counting larvae by using binocular sterio microscope.

POPULATION DYNAMICS OF TOMATO PIN WORM 150

2. Population fluctuation:

Weekly counted larvae in larvae/20 compound leaves and fruits were used for studying the population fluctuation of the pest in relation to some weather factors (average temperatures and relative humidity).

Weather factors data were obtained from the meteorological Station at Fayoum Governorate.

3. Collection and identification of associated natural enemies.

The collected predators and the parasitoids found associated with dead larvae of *T. absoluta* were preserved in alcohol 70% &5% glycerin in sample bottles. Samples were identified to species level by Profs. Dr. Ahmed Raouf, Hazem Abd El- Raouf and Mohamed. K. El- Akad (Plant Protec. Inst., Agric. Res. Center, Cairo).

Associated pathogenic bacteria were also isolated from dead and moribund larvae and identified by the specialists at microbiology Dept., Fac. Agri., Fayoum University.

4. Statistical analyses:

Correlation between the population of the pest and weekly means of the weather factors (average temperature and R.H %) was evaluated by using simple correlation (r), the stepwise regression (R) and SPSS software program. (Senedecor and Cochran, 1967).

5. Isolation of the entomopathogenic bacteria:

Isolation of the associated pathogenic bacteria was carried out as follows.

The specimens were sterilized externally by passing them through the following solutions: Ethanol 70% for 1-2 minutes and then rinsed briefly in sterile distilled water. Such specimens were placed on L.B medium (10 gm Nacl₂, 5gm yeast extract, 10 Treptone, 15gm agar agar and 1000ml distilled water) in sterilized Petri dishes incubated at 30°C for 48hrs. The inoculum of each bacterial colony was used for purification and thereafter, their pathogenicity was evaluated by using Koch's postulates. The promised pathogenic bacteria were conserved in refrigerator at 5°C on solid L.B in sterilized Petri dishes and test tubes (slants) to be used in successive experiments.

RESULTS AND DISCUSSION

1. Qualitative survey:

Natural enemies associated with *T. absoluta* were identified, classified as 4 species, 4genera, belong to 3 families and 2 orders, i.e. one predaceous insect from Order Coleoptera (*Atheta* sp), 3 parasitiod species from Order Hymenoptera (*Bracon* sp, *Halticoptera* sp and *Apanteles* sp) and the entomopatogenous bacteria *Bacillus* sp (Bacillales: Bacillaceae). In this respect (in Brazil), **Melo and Campos** (2000) surveyed the natural enemies associated with *T. absoluta*. They recorded that the hymenopterans

parasitoid, Bracon sp emerged from larvae. Marchiori et al. (2004) reported three groups of parasitoids were collected from T. absoluta on tomato plants; 21 specimens of Bracon sp., one specimen of Earinus sp. and 13 specimens of Conura sp. Moacyr et al (2005) observed that the predators were more abundant than parasitoids. The most abundant predators were Cycloneda sanguinea L. (Coleoptera: Coccinellidae) and Staphylinid adults (Coleoptera). Lucia et al (2012) in Southern Italy recorded 13 genera of 6 families (Ichneumonidae, Braconidae, Eulophidae, Elasmidae, Pteromalidae and Trichogrammatidae) associated with T. absoluta. In particular, of the 10 identified species, Diadegma pulchripes (Kokujev), Bracon osculator (Nees), B.(Habrobracon) nigricans Szepligeti, Necremnus tidius (Walker), N. artynes (Walker), Neochrysocharis formosa (Westwood), Pnigalio soemius. (Walker), P. cristatus (Ratzeburg), P. incompletus (Boucek) and Halticoptera aenea (Walker). Also, Massimo et al. (2012) in Brazil recorded also 13 genera and 6 families (Ichneumonidae, Braconidae, Eulophidae, Elasmidae, Pteromalidae and Trichogrammatidae) emerged from T. absoluta. Three species of Braconidae (Bracon hebetor (Say), B. osculator (Nees), B. nigricans Szepligeti) were among the 16 identified prasitiod species.

2. Quantitive survey:

Total weekly counts of *T. absoluta* larvae in leaves and fruits on tomato plants were used for studying the relationship between such population and some weather factors (average temperatures and R.H %) during two successive years (2011/12 &2012/13).

2.1. Summer plantation (Super Jakal)

Weekly collected samples of tomato leaves and fruits from the summer plantation of 201 1indcated completely absence of infestation, where no larvae were observed on all of the collected samples during all season. However, during the second summer plantation of 2012, which extended from Mid June until end of August (11weeks), slight infestations were recorded on tomato leaves during the 4th week of the season (from Mid June until Mid July). Recorded infestations during this period ranged from 33-158 larvae/20 compound leaves. No infestations were observed on the fruits throughout the season. Therefore, data recorded from winter plantations 2011/12 and 2012/13 were used for studying the relationships between some weather factors (mean of temp. and R.H. %) and *T. absoluta* population (weekly number count of larvae/20 compound leaves and 20 fruits).

In this respect, **Saad** *et al.* (2013) in Egypt stated that *T. absoluta*, causes severe damage to the foliage and fruit on tomato plants in 12 governorates during the flowering stage in summer plantation in 2010 and 2011. The survey showed that the degrees of infestation were 21,48 and 28% in Behara, Dommiett and Aswan Governorates, respectively. Corresponding

Fayoum J. Agric. Res. & Dev., Vol. 28, No.1, January, 2014

Table(1):Simple correlation (r) and stepwise regression(R&b) for the relation between average Temp & R.H. % and population of T. absoluta.

Plantation	Miners	Weather Factors	r	R	b
1 st plantation (Super Jakal) (Summer plantation)	Leaves	Temp average	-	-	
		R.H.% average	-	-	
	Fruits	Temp average	-	-	
		R.H.% average			
2 nd plantation (765 hybrid) (Winter plantation)	Leaves	Temp average	0.69**	71.7%	21.1**
		R.H.% average	-0.36	-	-3.36
	Fruits	Temp average	0.63*	63.2%	5.42*
		R.H.% average	-0.16	-	0.24
3 rd plantation (Super Jakal) (Summer plantation)	Leaves	Temp average	-0.42	53.9%	-20.48
		R.H.% average	-0.44		-4.77
	Fruits	Temp average	-		
		R.H.% average	-		
4 th plantation (765 hybrid)	Leaves	Temp average	- 0.55**	56.6%	- 18.4**
		R.H.% _{average}	0.23		9.18
(Winter plantation)	(inter plantation) Fruits	Temp average	-0.16	38.5%	-4.06*
		R.H.% average	0.023		-1.7

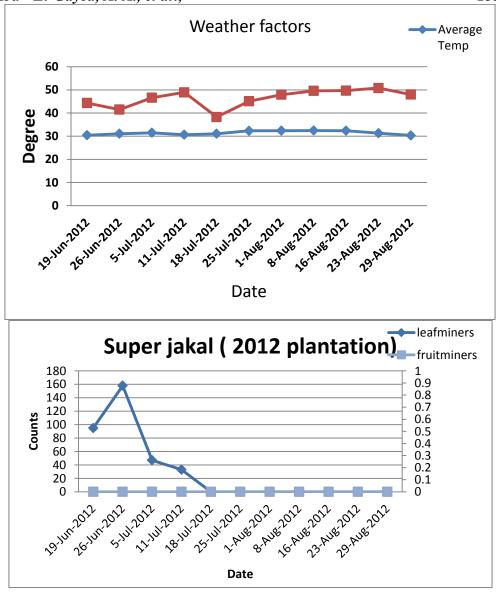


Fig. (1): Weekly counts of larvae/20 leaves and 20 fruits on tomato plants at Fayoum in summer plantation 2012.

2.2.1. Winter plantations (2011/12):

Data illustrated in (Fig. 2) represent the weekly counts of the calculated larvae/20 compound leaves and fruits of tomato plants cultivated in winter season, 2011/12 during the period from November 2011 to May 2012. Fluctuations of such data in relation to some weather factors indicated total counts of 28 larvae at the end of Nov. 2011at 18.78° C and 54.18% R.H.

In subsequent weeks, population fluctuated where the highest count (410 larvae / 20 compound leaves) was in mid-April (Fig. 2) at 21°C and 47.71. % R.H. Thereafter, reductions larvae occurred during the successive two weeks of April, while in May, no larvae were observed.

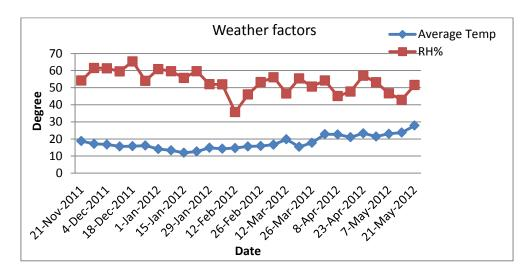
On other hand, fruit infestation appeared at the end of April and extended to the end of plantation, fluctuated between 34-79 larvae / 20 fruits at temperature ranged between 21.4 and 27. 4° C and R.H% ranged from 42.86 to °3.14 % R.H.

Data in Fig (2) indicated that the population of T. absoluta fluctuated slightly during most of the season from 21 Nov. 2011 until end of Feb, and began to increase obviously towards the end of the season to record one activity period from end of Feb. to the end of April, at temp. fluctuated between 15.9-19.8 $^{\circ}$ C and 46.6-56.1 % R.H.

Statistical analyses; simple correlation (r) and regression (b) coefficients, indicated positive and highly significant for temp average for each leaves and fruits larvae coincided with the b values of temp average 21.1** and 5.42*, while, effect of R.H.% was insignificant for count of larvae recorded on leaves and fruits. However, the value of R.H. was 71.7% for leaves larvae and 63.2% for fruits larvae

2.2.2. Winter plantation (2012 /2013):

As shown in Fig (3), this plantation was transplanted during the last week of August 2012 and no larvae were observed on leaves until the first week of Nov. 2012, where temp. fluctuated between 26.76 and 29.61°C with 46.43 and 52.05% R.H. Also for fruits, no infestation was observed until mid of Dec. at 14.33 - 29.54°C with 44.79 and 52% R.H. During the successive weeks, for larvae on leaves, they began at a lowest count (7 larvae/20 compound leaves) in mid of Nov. 2012 at 23.64°C and 47.10 % R.H., increased gradually during the successive winter months to reach the highest peak (618 larvae/20 leaves) at the end of Feb. 2013. One period of activity extended from early Dec 2012 until the end of the season.



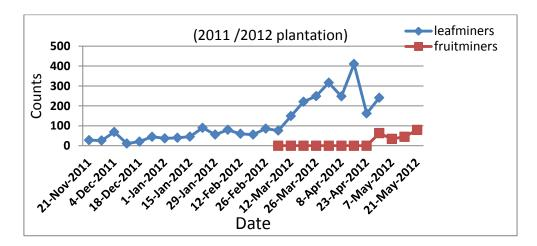


Fig.(2): Weekly counts of larvae/20 compound leaves and fruits on tomato plants in Fayoum Governorate in winter plantation (2011/12).

For fruits infestation, the lowest (4 Larvae/20 compound fruits) was recorded during the last week of Dec.2012 at 13.36 $^{\circ}$ C and 49% R.H, increased to the highest (214 larvae/20 fruits) in the first week of March 2013 at 20.6 $^{\circ}$ C and 45.9 % R.H.

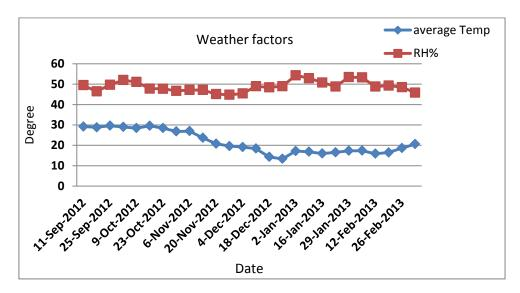
A slight period of activity was observed during the period extended from mid-January until the end of Feb. 2013 (Fig. 3).

Statistical analyses showed negatively and significant relation with pest population on leaves and fruits, while the effect of R.H % was positive and insignificant.

Fayoum J. Agric. Res. & Dev., Vol. 28, No.1, January, 2014

POPULATION DYNAMICS OF TOMATO PIN WORM 156

In this respect, **Nannini** *et al.* (2012) in Southern Sardinia (Italy) observed the highest numbers of moths caught in traps between April and June and in September-October. Similarly, the highest levels of tomato borer infestation were observed in spring and, to a lesser extent, in Autumn, while in spring *T. absoluta* frequently reached maximum densities of 40-100 larvae/plant, during Autumn, its densities did not exceed 25 larvae/plant.



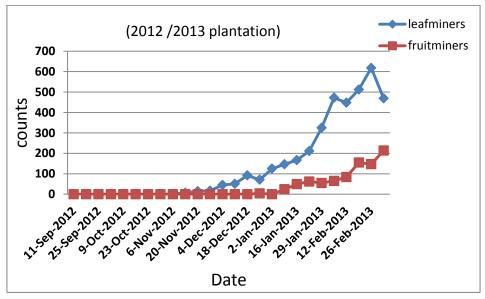


Fig.(3): Weekly counts of larvae / 20 compound leaves and fruits tomato plants at Fayoum Governorate in winter plantation (2012/13).

Fayoum J. Agric. Res. & Dev., Vol. 28, No.1, January, 2014

REFERENCES

- **Alberto, U.; Joel G. C.; Judit, A. and Rosa, G. (2012):** Prospects for the biological control of *Tuta absoluta* in tomatoes of the Mediterranean basin. Pest. Manag. Sci.,68:1215–1222.
- **Bekheit, H. K. M and Impiglia, A., (2011):** *Tuta absoluta* (tomato borer) outbreak and control measures in Egypt. EPPO/IOBC/FAO/NEPPO Joint International Symposium on management of *Tuta absoluta* (tomato borer) Agadir, Morocco, November 16-18,69.
- Lucia, Z.; Umberto, B.; Antonio, B.; Arturo, C.; Salvatore, D.; Gavino, D.; Massimo, G.; Paolo, P.; Carmelo, R.; Giovanna, T. G. and Gaetano, S. (2012): Recruitment of native parasitoids by the exotic pest *Tuta absoluta* in Southern Italy. Bull insectology Filograf Litografia.,65(1):51-61.
- Mack, R.; Barrett, S.; de Fur, P.; MacDonald, W.; Madden, L.; Marshall, D.; McCullough, D.; McEvoy, P.; Nyrop, J.; Reichard, S.; Rice, K. and Tolin, S. (2002): Predicting invasions of nonindigenous plants and plant pests. National Academy of Sciences, Washington, DC
- Marchiori, C. H.; Silva, C. G. And Lobo, A. P. (2004): Parasitoids of *Tuta Absoluta* Meyrick, 1917 (Lepidoptera: Gelechiidae) Collected on Tomato Plants In Lavras, State of Minas Gerais, Brazil. Brazilian. J. Biology.,64(3a):551-552.
- Massimo, G.; Umberto, B. and Paolo, A. P. (2012): The parasitoid complex of *Tuta absoluta* (Meyrick) in Italy. Atti Accademia Nazionale Italiana di Entomologia Anno LX:77-84.
- **Melo, M. and Campos, A. D.** (2000): Occurrence of natural enemies on tomato moth, *Tuta absoluta* Meirick (Lepidoptera: Gelechiidae) in Pelotas, Rio Grande do Sul. Agropecuaria Clima Temperado.,3(2):269-274.
- Moacyr, M. M.; Marcelo, C. P.; José, C. Z.; Leandro, B. and silva, E. M. D. (2005): Impact of integrated pest management on the population of leaf miners, fruit borers, and natural enemies in tomato. Ciência Rural, Santa Maria., 35(1):204-208.
- Probst, K.; Pulschen, L.; Sauerborn, J. and Zebitz, C. P. W. (1999): Influence of several pesticide use regimes on the entomofauna of tomato on highlands in Ecuador. Manejo Integrado de Plagas., (54):53-62.
- Nannini, M.; Atzori, F.; Foddi, F.; Pisci, R. and Sanna, F. (2010): A Survey of *Tuta absoluta* Meyrick (Lepidoptera: Gelechiidae) Outbreaks in Tomato Greenhouses in Southern Sardinia (Italy). Thematic Sessions T10 Integrated Pest Management T10.009.;:214-215.
- Saad, M.; Anil, S.; Fatina, B. and Fathi, E. E. A. (2013): The Status of Tomato Leaf miner; *Tuta absoluta* Meyrick (Lepidoptera: Gelechiidae)

- in Egypt and Potential Effective Pesticides. Academic. J. Entomol.,6(3):110-115.
- **Senedecor, G. W. and Cochran, W. G. (1967):** Statistical methods. The Iowa State, Univ. Press. Ames. Jowa, USA, 6th ed.
- **Sobhy, A. T. (2011):** The status of *Tuta absoluta* in Egypt. EPPO/IOBC/FAO/NEPPO Joint International Symposium on management of *Tuta absoluta* (tomato borer) Agadir, Morocco, November 16-18.,18.

تذبذب تعداد حشرة Tuta absoluta (حرشفية الأجنحة - جيليشيدي) وحصر لاعدائها الطبيعية على الطماطم في محافظة الفيوم عاطف أحمد عبد الجيد - محمد محمد حسين عبد اللا - سلوى سيد باشا بغيض دسوقى قسم وقاية النبات - كلية الزراعة – جامعة الفيوم

أجريت هذه الدراسة في مزرعة تجارب كلية الزراعة – جامعة الفيوم بغرض القاء الضوء على تذ يذب تعداد حشرة Tuta absoluta ،وحصر لاعدائها الطبيعية وارتباط ذلك بالظروف الجوية. اجريت هذة الدراسة على اربعة عروات من الطماطم خلال موسمي ٢٠١١/١٢ و ٢٠١١/١٣ وقد تبين من البحث ان من اهم المفرسات المرتبطة بهذة الافة المفترس الحشرى .Atheta sp التابع لرتبة غمدية الاجتحة ومن اهم الطفليات (.Halticoptera sp ، Apanteles sp ، Bracon sp) كما سجلت البكتريا الممرضة .Bacillus sp مرتبطة بالبرقات الميتة لهذة الحشرة .

في العروة الصيفية

لوحظ غياب تام للإصابة على الأوراق والثمار المجموعة خلال موسم ٢٠١١. أما في الموسم الصيفي الثاني ٢٠١٦ تم تسجيل إصابات طفيفة على الأوراق خلال الأربع أسابيع الأولي فقط من بداية الموسم ولم تظهر أي أصابه على الثمار.

وفي العروة الشتوية

موسم ١٢/٢٠١١ سجل تذبذب خفيف في التعداد خلال الفترة من نهاية نوفمبر إلي نهاية فبراير وتم تسجل فتره نشاط واحدة من نهاية فبراير إلي نهاية ابريل، وأصابه الثمار بدأت في الظهور من نهاية ابريل وامتدت حتى نهاية الموسم. اما موسم ٢٠١٢/ ١٣ بدأت الاصابة بأعداد منخفضة من منتصف نوفمبر ٢٠١٢ مع زيادة تدريجية خلال الاسابيع المتعاقبة لتصل لأعلى تعداد على الأوراق في نهاية شهر فبراير ٢٠١٣ (٢٠١٣ يرقه/ ٢٠ ورقة). إصابة الثمار زادت زيادة طفيفة خلال الأسابيع المتعاقبة من الأثمار لتصل لأعلى أصابه في الأسبوع الأول من مارس ٢٠١٣ (٢١٤ يرقه/ ٢٠ ثمرة).