


# B

# Al-Azhar Bulletin of Science Sector Basic Science Sector

THE OFFICIAL PUBLICATION OF
THE FACULTY OF SCINCE
(MEN, GIRLS & ASSUIT BRANCH)
AL-AZHAR UNIVERSITY
CAIRO, EGYPT

# **ABSB**



*Al-Azhar Bulletin of Science: Section B, Vol. 32, No. 1,(June) 2021, pp. 7-14* http://doi. 10.21608/absb.2021.75188.1115



#### Al-Azhar Bulletin of Science: Section B



# THE BEHAVIOR OF MOMENTS OF INERTIA AND ENERGY STAGGERING IN SUPERDEFORMED NUCLEI.

#### I. M. Aziz<sup>1,3</sup>, M. D. Okasha<sup>2</sup>, G. S. M. Ahmed<sup>1\*</sup>

- <sup>1</sup>Physics Department, Faculty of Science(Boys), Al-Azhar University, Nasr City, Cairo, Egypt.
- <sup>2</sup>Physics Department, Faculty of Science (Girls), Al-Azhar University, Nasr City, Cairo, Egypt.

Received: 16 May 2021; Revised: 28 May 2021; Accepted: 30 May 2021; Published: 27 Sep 2021

#### **ABSTRACT**

Three pairs of signature partners' transition energies of Thallium ( $T\ell$ ) odd mass superdeformed (SD) nuclei's (A ~ 191-195), were fitted with the experimental one using the Bohr-Mottelson four-parameter collective rotational model. We chose the Bohr-Mottelson four-parameter rotational energy formula because it has been reported that it has excellent compatibility with the  $\gamma$ -ray transition energies. The four model parameters were extracted using a suitable search program. Harris's method was used to calculate the superdeformed rotational bands' (SDRBs) bandhead spins. The values of the adopted parameters, which were obtained using a simulated fitting search software, were used to measure the rotational frequency, dynamic  $J^{(2)}$ , and kinematic  $J^{(1)}$  moments of inertia to the transition energies. When compared to the experimental values, there is a great deal of agreement  $J^{(2)}$  and  $J^{(1)}$  have been studied as a function of increasing rotational frequency. The suggested staggering function was used to investigate the  $\Delta I=1$  energy staggering in  $T\ell$  odd mass SD nuclei.

Keywords: Moments of Inertia; Energy Staggering; Signature Partners; SD Bands

#### 1. Introduction

The first discovery of superdeformation (SD) at high angular momenta in the A~190 mass region was found in the <sup>191</sup>Hg nucleus [1], and more than 90 SD bands have since been discovered in this mass region in various nuclei [2]. At high spins, superdeformed rotational bands (SDRBs) are now regarded as one of the most significant principles in nuclear structure. Many nuclei's total energy surfaces should be stable minima in this area, according to meanfield calculations. The magnitude of the quadrupole deformation parameter = 0.5, is due to the existence of wide shell gaps at neutron number N=112 and proton number Z=80 or Z=82. Stretched E2 transitions are normally observed to dominate the decay sequences in SD bands. Several unexpected features were observed in SDRB's. The multiple SD bands in a given nucleus give us information about the orbitals involved at large deformation [3],

which may be quite different from those in normally deformed nuclei. New phenomena in this direction were generated by the observation of identical superdeformed bands (IB's) [4-7]. The γ-ray transition energies of these SD bands with distinct mass numbers are all within 1-2 KeV of each other, implying that their rotational frequencies and dynamic moments of identical. This inertia are fascinating phenomenon of IB's is very rare in nuclear physics and of great interest and recently it is observed in normally deformed nuclei [8]. Many efforts were built to understand the definition and origins of the IB's phenomena by means of conventional investigation within the framework of the semi-phenomenological Strutinski\_method in connection with a rotating Nilsson or Woods-Saxon potential [9] or the pseudo-spin scheme [10]. In addition. theoretical activities were done to understand the IB's phenomenon [11-16].

Available at Egyptian Knowledge Bank (EKP)

Journal Homepage: https://absb.journals.ekb

<sup>&</sup>lt;sup>3</sup>Basic Science Department, Faculty of Engineering, Sinai University, Ismailia, Egypt.

<sup>\*</sup>Corresponding author;gsmoawad@azhar.edu.eg(+201144611460)

The spin assignments for SDRB's represent a difficult and unsolved problem, this is because determining the de-excitation of SD bands into established yrast states is complicated. Several suitable methods for assigning spins based on observed  $\gamma$ -ray transition energies have been proposed. [14, 16-21].

In SD band  $\gamma$ -ray transition energies, the " $\Delta I$ = 4 bifurcation" can be described as two sequences of states with spins differing by 4ħ from level to level and a minor energy difference between them[22-24]. The  $\Delta I$ = 2 stumbling phenomena have been clarified as a 90° rotation around the rotational axis C<sub>4</sub> symmetry or the appearance of hexadecapole Y<sub>44</sub> deformation in the nuclear shape [25]. The  $\Delta I$  = 2 stumbling effect has been studied in a variety of forms [26].  $\Delta I$  = 2 staggering has recently been found in the field bands of normally deformed (ND) nuclei, including Thorium nuclei [27].

The  $\Delta I = 1$  stagger found in signature partner pairs [16, 28-31] is another form of energy stagger found in SD odd-A nuclei. The bandhead moments of inertia of each pair are almost equal, and the bulk of these signature partners have a significant amplitude. The  $\Delta I=1$  staggering phenomenon is studied between the energies of states in the ground and octupole bands in normally deformed nuclei [27].

The key goal of this paper is to use the Harris two-term formula to assign spins to our chosen SD bands. To measure the transition energies, rotational frequencies, and kinematic and dynamic moments of inertia, we use the Bohr-Mottelson four-term model. To look at and study the unusual  $\Delta I = 1$  energy staggered in signature partner pairs of our SD odd-A nuclei.

#### 2. Spin Assignment and Moments of Inertia.

Because of the challenges in calculating the de-excitation of SD bands into established yrast states, spins in SD nuclei are not determined experimentally. Several related procedures for assigning spins to SD states were proposed [16-21]. The most familiar method is to use Harris expansion [32]. The energy of the rotational states of deformed nuclei can be expressed as

powers of angular frequency  $\omega$  using the two-term Harris formula:

$$E = \frac{1}{2}\alpha\omega^2 + \frac{3}{4}\beta\omega^4 \tag{1}$$

with the cranking inertial parameters  $\alpha$  and  $\beta$ . The corresponding expression for the dynamic moment of inertia  $J^{(2)}$  is given by;

$$J^{(2)} = \frac{1}{\omega} \frac{dE}{d\omega} = \alpha + 3\beta \omega^2 \qquad (2)$$

The parameters  $\alpha$  and  $\beta$  are obtained by fitting of  $J^{(2)}$  versus  $\omega^2$ . Integrating equation (2) concerning  $\omega$  leads to an expression for the intermediate nuclear spin,

$$\hbar \hat{I} = \int J^{(2)} d\omega = \alpha \omega + \beta \omega^3$$
 (3)

where the constant of integration is taken to be halffor odd-A nuclei.

The corresponding expression for the kinematic moment of inertia  $J^{(1)}$  is given by;

$$\frac{J^{(1)}}{\hbar^2} = \frac{\hat{I}}{\hbar\omega} = \alpha + \beta\omega^2 \tag{4}$$

The two moments of inertia are related as follows:

$$J^{(2)} = J^{(1)} + \omega \frac{dJ^{(1)}}{d\omega} \tag{5}$$

The only spectroscopic quantity observed in the SD bands is the level transition energies( $\gamma$ -ray). To compare the structure of these SD bands, the level transition energies are usually converted into rotational frequency and the dynamic moment of inertia  $J^{(2)}$  as follows:

$$\hbar\omega(I) = \frac{1}{4} \left[ E_{\gamma}(I+2) + E_{\gamma}(I) \right] (\text{MeV}) (6)$$

$$\frac{J^{(2)}}{\hbar^2} = \frac{4}{\Delta E_{\gamma}} (\hbar^2 \text{MeV}^{-1}) (7)$$

where  $\Delta E_{\gamma}$  is the difference in level transition energies for two consecutive  $\gamma$ -ray transitions in the cascade,

$$\Delta E_{\gamma} = E_{\gamma}(I+2) - E_{\gamma}(I) \qquad (8)$$

The following relation can be used to apply the kinematic moment of inertia for the rotational band to the transition energies  $E_{\nu}(I)$ :

$$J^{(1)} = \frac{2I-1}{E_{\gamma}(I)} \tag{9}$$

We can see that the dynamic moment of inertia is determined by the calculated  $\gamma$ -ray transition energies rather than the spin I proposition, while the kinematic moment of inertia  $J^{(1)}$  is determined by the spin I proposition.

#### 3. Outline of the Model.

The rotational energy spectrum deviates from the I(I+1) rule and one can express the rotational energies under the adiabatic approximation of an axially symmetric nucleus as an expansion in the power of I(I+1), considered by Bohr-Mottelson [33];

$$E(I) = A\hat{I}^{2} + B\hat{I}^{4} + C\hat{I}^{6} + D\hat{I}^{8}$$
 (10)  
with  $\hat{I}^{2} = I(I+1)$ 

The corresponding rotational frequency  $\hbar\omega$ , for the expression E, the kinematic and dynamic moments of inertia are:

$$\hbar\omega = \frac{dE(\hat{I})}{d\hat{I}} = 2A\hat{I} + 4B\hat{I}^3 + 6C\hat{I}^5 + 8D\hat{I}^7(11)$$

$$\frac{J^{(1)}}{\hbar^2} = \left[\frac{1}{\hat{l}} \frac{dE(\hat{l})}{d\hat{l}}\right]^{-1} \\
= \left(\frac{1}{2}\right) \frac{1}{[A + 2B\hat{l}^2 + 3C\hat{l}^4 + 4D\hat{l}^6]}$$

(12)

$$\frac{J^{(2)}}{\hbar^2} = \left[\frac{d^2 E(\hat{I})}{d\hat{I}^2}\right]^{-1} = \frac{1}{2A} \left[1 + \frac{6B}{A}\hat{I}^2 + \frac{15C}{A}\hat{I}^4 + \frac{28D}{A}\hat{I}^6\right]^{-1} \tag{13}$$

For a pair of signature partner I, I+2, I+4 ... and I-1, I+1, I+3 ... yields,

$$E_{v1}(I) = E(I) - E(I-1)$$
 (14)

## 4. Parameterization of $\Delta I = 1$ staggering in SD signature partners.

We will suggest a staggering function  $\Delta^2 E_{\gamma}(I)$  to demonstrate the  $\Delta I = 1$  staggering in signature partner pairs of odd-A SD nuclei (I).

which corresponds to the difference between the average transitions  $I\rightarrow I-2$  and  $I+1\rightarrow I-1$  in one band and the transition  $I+2\rightarrow I$  in the other band;

$$\Delta^{2} E_{\gamma}(I) = \frac{1}{2} [E_{\gamma 2}(I+2) + E_{\gamma 2}(I)] - E_{\gamma 2}(I+1)$$

$$= \frac{1}{2} \left[ E_{\gamma 2} (I+2) - 2E_{\gamma 2} (I+1) + E_{\gamma 2} (I) \right]$$
(15)

#### 5. Results and discussion

Spin assignments to SD bands were established by fitting experimental values of dynamical moments of inertia  $J^{(2)}$  as a function of rotational frequency with Harris parametrization.

After extracting spins of the levels, the Bohr-Mottelson parameters can be adjusted in order to get the measured transformation energies and obtain the smallest root mean square deviation  $E_{\gamma}^{cal}(I)$  from the measured  $E_{\gamma}^{exp}(I)$  using;

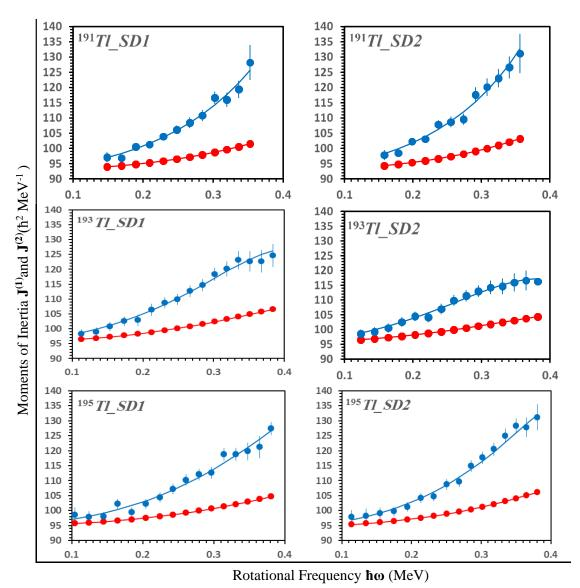
$$\chi = \sqrt{\frac{1}{N} \sum_{i} \left( \frac{E_{\gamma}^{exp}(I_{i}) - E_{\gamma}^{cal}(I_{i})}{\delta E_{\gamma}^{exp}(I_{i})} \right)^{2}}$$

The number of data points entering the fitting procedure is N, and the experimental errors in  $E_{\gamma}(I)$  are  $\delta E_{\gamma}^{exp}(I)$ . Table (1) shows, the adopted Harris parameters  $(\alpha, \beta)$ , the estimated bandhead spin  $(I_0)$ , the Bohr-Mottelson model parameter (A, B, C, D), and the root mean square deviation  $(\gamma)$ .

Fig. 1 presents the variation of  $J^{(1)}$  and  $J^{(2)}$  against  $\hbar\omega$  for all bands of the studied signature partners and comparison to that of the experimental ones. A smooth rise in  $J^{(1)}$  and  $J^{(2)}$  with increasing  $\hbar\omega$  is shown as seen in most SD bands of A  $\Sigma$  190 region of superdeformation which is due to the gradual alignment of a pair of  $j_{15/2}$  (N=7) neutrons and a pair of  $i_{13/2}$  (N=6) protons [34-36]. The dynamic moment of inertia  $J^{(2)}$  is significantly larger than the kinematic moment of inertia  $J^{(1)}$  for all values of the rotational frequency  $\hbar\omega$ .

The major finding of this study is the discovery of an I=1 energy staggering effect in the tested signature partners:  $^{191}T\ell(SD1, SD2)$ ,  $^{193}T\ell(SD1, SD2)$ , and  $^{195}T\ell(SD1, SD2)$  in odd-A  $T\ell$  nuclei. We investigate this effect by calculating the staggering function  $\Delta^2E_{\gamma}(I)$  equations (15).

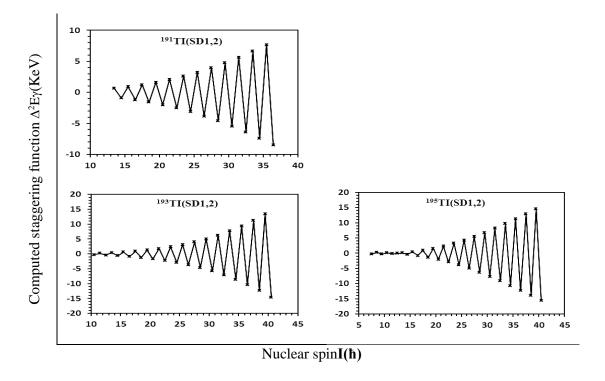
Fig.2. shows the measured values versus spin I. The signature partners of all three pairs are seen to have a zigzag pattern. It's important to note that each signature partner SD band's bandhead moment of inertia is almost similar.



**Fig. 1.** The theoretical and experimental kinematic  $J^{(1)}$  and dynamic  $J^{(2)}$  moments of inertia for the three signature partner SD bands of Tl nuclei as a function of rotational frequency. Calculated and experimental  $J^{(2)}$  are defined by solid curves and closed circles with error bars, respectively. Solid curves and closed circles denote calculated and experimental  $J^{(1)}$  respectively.

**Table 1:** The fitting procedure yielded the measured best Harris parameters  $(\alpha, \beta)$ , the approximate bandhead spin  $(I_0)$ , and the adopted Bohr-Mottelson parameters (A, B, C, D) for the tested signature partners in Tl odd-mass SD nuclei. For each SD band, the experimental lowest transition energy  $E(I_0+2\rightarrow I_0)$  is also given (Ref [2]).

SD band	$\begin{array}{c} \mathbf{E}_{\gamma}\left(\mathbf{KeV}\right) \\ (\mathbf{I}_{0}+2 \rightarrow \mathbf{I}_{0}) \end{array}$	<b>I</b> <sub>0</sub> (ħ)	α ħ²MeV	β ħ <sup>4</sup> MeV <sup>-</sup>	A (KeV)	<b>B</b> (KeV)	C (KeV)	<b>D</b> (KeV)	χ
<sup>191</sup> Tℓ(SD1)	276.5	11.5	92.7557	59.9493	5.390	-2.024E <sup>-04</sup>	6.531E <sup>-09</sup>	-3.416E <sup>-24</sup>	3.51E <sup>-2</sup>
(SD2)	296.3	12.5	92.8177	66.9172	5.386	-2.254E <sup>-04</sup>	8.309E <sup>-09</sup>	-2.386E <sup>-24</sup>	3.97E <sup>-2</sup>
<sup>193</sup> Tℓ(SD1)	206.6	08.5	95.6809	73.6030	5.225	-2.197E <sup>-04</sup>	2.248E <sup>-08</sup>	-3.555E <sup>-25</sup>	3.86E <sup>-2</sup>
(SD2)	227.3	09.5	95.6956	66.5935	5.224	-1.986E <sup>-04</sup>	2.464E <sup>-08</sup>	-4.388E <sup>-25</sup>	3.11E <sup>-2</sup>
195Tl(SD1)	146.2	05.5	95.1275	60.6993	5.256	-1.853E <sup>-04</sup>	1.236E <sup>-08</sup>	-2.767E <sup>-25</sup>	4.10E <sup>-2</sup>
(SD2)	167.5	06.5	94.8298	76.0716	5.272	-2.351E <sup>-04</sup>	1.903E <sup>-08</sup>	-1.269E <sup>-24</sup>	6.06E <sup>-2</sup>



**Fig. 2.** For the signature partners  $^{191}$ T $\ell$ (SD1, SD2),  $^{193}$ T $\ell$ (SD1, SD2) and  $^{195}$ T $\ell$ (SD1, SD2) in T $\ell$  odd-A nuclei, the computed ΔI=1 staggering function as a function of nuclear spin I.Δ<sup>2</sup>E $\gamma$ (I)

#### 6. Conclusions

Thallium odd-A <sup>191-195</sup>Tℓ nuclei's SD signature partners were studied in this study. The two-parameter Harris formula was used to determine the spin of the levels. It has been that the Bohr-Mottelson reported parameter rotational energy formula has excellent compatibility with the  $\gamma$ -ray transition energies. The four model parameters were extracted using a suitable search program. The variation of  $J^{(1)}$ ,  $J^{(2)}$  with  $\hbar\omega$  has been determined, and the rotational frequency, the moments of inertia kinematic J<sup>(1)</sup>, and dynamic J<sup>(2)</sup> have been determined. The presence of  $\Delta I=1$  staggering in the studied signature partner pairs is investigated using a staggering function. Many of the signature partners tested have a zigzag pattern.

#### References

- [1] Moore EF, Janssens RV, Chasman RR, Ahmad I I, Khoo TL, Wolfs FL, et al. Observation of superdeformation in 191Hg. Phys Rev Lett. 1989;63(4):360–3. https://doi.org/10.1103/PhysRevLett.63.360
- [2] National Nuclear Data Center, Brookheven National Laboratory, [Internet]. Bnl.gov. Available from: https://www.nndc.bnl.gov/chart/
- [3] Johansson JK, Andrews HR, Bengtsson T, Djaafri A, Drake TE, Flibotte S, et al. Multiple superdeformed bands in 153Dy. Phys Rev Lett. 1989;63(20):2200–3. https://doi.org/10.1103/PhysRevLett.63.2200
- [4] Byrski T, Beck FA, Curien D, Schuck C, Fallon P, Alderson A, et al. Observation of identical superdeformed bands in N=86 nuclei. Phys Rev Lett.1990;64(14):1650–3. <a href="https://doi.org/10.1103/PhysRevLett.64.1650">https://doi.org/10.1103/PhysRevLett.64.1650</a>
- [5] Stephens FS, Deleplanque MA, Draper JE, Diamond RM, Beausang CW, Korten W, et al. Spin alignment in superdeformed Hg nuclei. Phys Rev Lett. 1990;64(22):2623–6. <a href="https://doi.org/10.1103/PhysRevLett.64.2623">https://doi.org/10.1103/PhysRevLett.64.2623</a>
- [6] Chen YJ, Chen YS, Shen CW, Gao ZC, Zhu SJ, Tu Y. Theoretical simulation for identical bands. Eur Phys J A. 2005;24(2):185–91. https://doi.org/10.1140/epja/i2005-10007-5
- [7] Baktash C, Haas B, Nazarewicz W. Identical bands in deformed and superdeformed nuclei.

- Annu Rev Nucl Part Sci. 1995;45(1):485–541. https://doi.org/10.1146/annurev.ns.45.120195.002413.
- [8] Khalaf AM, Okasha MD, Ahmed GSM, Abdelsalam A. Identical bands in doubly even nuclei in framework of variable moment of inertia (VMI) and interacting boson models. Nucl Phys A. 2020;997:121719. <a href="https://doi.org/10.1016/j.nuclphysa.2020.12171">https://doi.org/10.1016/j.nuclphysa.2020.12171</a>
- [9] RagnarssonI. Transition energies in superdeformed bands. Nucl Phys A. 1990;520:c67–74.<u>https://doi.org/10.1016/0375-9474(90)91134-D</u>
- [10] Nazarewicz W, Twin PJ, Fallon P, Garrett JD. Natural-parity states in superdeformed bands and pseudo SU(3) symmetry at extreme conditions. Phys Rev Lett. 1990;64(14):1654–7. <a href="https://doi.org/10.1103/PhysRevLett.64.1654">https://doi.org/10.1103/PhysRevLett.64.1654</a>
- [11] Chen B, Heenen P, Bonche P, Weiss MS, Flocard H. Observation of identical bands in superdeformed nuclei with the cranked Hartree-Fock method. Phys Rev C Nucl Phys. 1992;46(5):R1582–6. https://doi.org/10.1103/PhysRevC.46.R1582
- [12] Ring P. Relativistic mean field theory in finite nuclei. Prog Part Nucl Phys. 1996;37:193–263. <u>https://doi.org/10.1016/0146-6410(96)00054-3</u>.
- [13] Gonzalez-Llarena T, Egido JL, Lalazissis GA, Ring P. Relativistic Hartree-Bogoliubov calculations with finite range pairing forces. Phys Lett B. 1996;379(1–4):13–9. 1016/03https://doi.org/1070-2693(96)00461-3
- [14]Khalaf A, Sirag M, Taha M. Spin assignment and behavior of superdeformed bands in A~150 mass region. Turk J Phys. 2013;37(1):49–62. https://doi:10.3906/fiz-1201-6
- [15] Khalaf A, Abdelmageed K, Sirag MM. Description of the yrastsuperdeformed bands in even-even nuclei in A = 190 region using the nuclear softness model. Turk J Phys.2015;39:178–86. https://doi.org/10.3906/fiz-1412-3
- [16] Khalaf AM, Sirag MM, Abdelmageed KE. Properties of superdeformed bands in A ~ 190 region within the framework of three parameters nuclear softness model. Chin J Phys. 2016;54(3):329–37. https://doi.org/10.1016/j.cjph.2016.03.018
- [17] Becker JA, Roy N, Henry EA, Yates SW, Kuhnert A, Draper JE, et al. Level spin and moments of inertia in superdeformed nuclei

- near A = 194. Nucl Phys A. 1990;520:c187–94. https://doi.org/10.1016/0375-9474(90)91146-I
- [18] Moodera JS, Meservey R. Superconducting phases of Bi and Ga induced by deposition on a Ni sublayer. Phys Rev B Condens Matter. 1990;42(1):179–83. https://doi.org/10.1103/PhysRevB.42.179
- [19]Wu CS, Zeng JY, Xing Z, Chen XQ, Meng J. Spin determination and calculation of nuclear superdeformed bands in A~190 region. Phys Rev C Nucl Phys. 1992;45(1):261–74. https://doi.org/10.1103/PhysRevC.45.261
- [20] Fan H-Y, Jing S-C. Even and odd binomial states. CommunTheor Phys. 1995;24(1):125–8. https://doi.org/10.1088/0253-6102/24/1/125
- [21] He XT, Liu SX, Yu SY, Zeng JY, Zhao EG. The i13/2 proton intruder orbital and the identical superdeformed bands in 193, 194, 195Tl. Eur Phys J A. 2005;23(2):217–22. https://doi.org/10.1140/epja/i2004-10092-x
- [22] Flibotte S, Andrews HR, Ball GC, Beausang CW, Beck FA, Belier G, et al. Delta I=4 bifurcation in a superdeformed band: Evidence for a C4 symmetry. Phys Rev Lett. 1993;71(26):4299–302. https://doi.org/10.1103/PhysRevLett.71.4299
- [23] Cederwall B, Janssens RV, Brinkman MJ, Lee IY, Ahmad I I, Becker JA, et al. New features of superdeformed bands in 194Hg. Phys Rev Lett. 1994;72(20):3150–3. https://doi.org/10.1103/PhysRevLett.72.3150
- [24] Reviol W, Jin H-Q, Riedinger LL. Transition energy staggering and band interaction in rare-earth nuclei. Phys Lett B. 1996;371(1–2):19–24 https://doi.org/10.1016/0370-2693(95)01597-3
- [25] Hamamoto I, Mottelson B. Superdeformed rotational bands in the presence of Y44 deformation. Phys Lett B. 1994;333(3–4):294–8. https://doi.org/10.1016/0370-2693(94)90144-9
- [26] Haslip DS, Flibotte S, de France G, Devlin M, Galindo-Uribarri A, Gervais G, et al.  $\Delta I$ =4Bifurcation in Identical Superdeformed Bands. Phys Rev Lett. 1997;78(18):3447–50.https://doi.org/10.1103/PhysRevLett.78.34
- [27] Khalaf AM, Ahmed GSM, Abdelsalam A, Allam MRM. Investigation of energy staggering effects in Thorium isotopes in framework of interacting vector Boson model.

- Nucl Phys A. 2019;988:1–8. https://doi.org/10.1016/j.nuclphysa.2019.05.007
- [28] Carpenter MP, Janssens RV, Cederwall B, Crowell B, Ahmad I I, Becker JA, et al. Identification of the unfavored N=7 superdeformed band in 191Hg. Phys Rev C Nucl Phys.1995;51(5):2400–5. https://doi.org/10.1103/PhysRevC.51.2400
- [29] Hibbert IM, Wadsworth R, Hauschild K, Hübel H, Korten W, van Severen UJ, et al. Superdeformed structures in 197,198Pb. Phys Rev C Nucl Phys. 1996;54(5):2253–8. https://doi.org/10.1103/PhysRevC.54.2253
- [30] Bouneau S, Wilson AN, Azaiez F, Sharpey-Schafer JF, Korichi A, Deloncle I, Porquet MG, Timar J, Astier A, Bergstrom M, Bourgeois C. The i 13 2 proton intruder orbital in the superdeformedtl 193 nucleus: Effective magnetic moment and blocking of proton pairing. Physical Review C. 1996 Jan 1;53(1):R9.https://doi.org/10.1103/PhysRevC.53.R9
- [31] Khalaf AM, Kotb M, Awwad TM. Nature of cross-talk transitions and ΔI = 1 energy staggering in signature partners of odd mass superdeformed nuclei. Int J Mod Phys E. 2017;26(04):1750011. https://doi.org/10.1142/S0218301317500112
- [32] Harris SM. Higher order corrections to the cranking model. Phys Rev. 1965;138(3B):B509–
  13.https://doi.org/10.1103/PhysRev.138.B509
- [33] Bohr A and Mottelson B, Nuclear Structure Vol.2, Benjamin, New York, 1975.
- [34] Ye D, Janssens RV, Carpenter MP, Moore EF, Chasman RR, Ahmad I I, et al. Superdeformed band in 192Hg. Phys Rev C Nucl Phys. 1990;41(1):R13–6. https://doi.org/10.1103/PhysRevC.41.R13
- [35] Riley MA, Cullen DM, Alderson A, Ali I, Fallon P, Forsyth PD, et al. Multiple superdeformed bands in 194Hg and their dynamical moments of inertia. Nucl Phys A. 1990;512(1):178–88. https://doi.org/10.1016/0375-9474(90) 90010-J
- [36] Drigert MW, Carpenter MP, Janssens RVF, Moore EF, Ahmad I, Fernandez PB, et al. Superdeformed bands in 189,190Hg. Nucl Phys A.1991;530(2):452–74. https://doi.org/10.1016/0375-9474(91) 90813-L

### سلوك عزوم القصور الذاتية وطاقة التعرج في الأنوية فائقة التشوه.

#### ابراهیم عزیز $^{1,3}$ – مدیحة عکاشة $^2$ – جمال صابر $^{1*}$

- 1. قسم الفيزياء، كلية العلوم (بنين)، جامعة الأزهر
- 2. قسم الفيزياء، كلية العلوم (بنات)، جامعة الأزهر
- 3. قسم العلوم الاساسية، كلية الهندسة، جامعة سيناء

#### الملخص العربي

استخدام نموذج بور- موتلسون الجماعي الدوراني ذو الأربعة بارامترات في توفيق الطاقات الانتقالية التجريبية مع تلك النظرية لثلاثة أزواج من شركاء الدلائل لأنوية الثاليوم فردية رقم الكتلة. تم حساب عزوم رؤوس الحزم الدورانية فائقة التشوه باستخدام صيغة هارس. استخلصت بارامترات النموذج باستخدام برنامج مضاهاة باحث للطاقات الانتقالية ومن ثم استخدمت القيم المثلى للبارامترات في حساب قيم كلا من التردد الدوراني وعزوم القصور الذاتية الكيناماتيكية والديناماتيكية والتي توافقت جيدا مع نظريتها التجريبية. تم أيضا دراسة تغير كلا من عزوم القصور الذاتية الكيناماتيكية والديناماتيكية مع تغير التردد الدوراني. وأخيرا تم فحص ظاهرة التعرج في الطاقات الانتقالية بين شركاء الدلائل عن طريق اقتراح دالة التعرج.