ALGAL GROWTH AND NUTRIENTS REMOVAL AS AFFECTED BY NITROGEN SOURCE

[3]

El-Kassas, H. I.⁽¹⁾; El-Sayed, A .B.⁽²⁾; Mostafa, Maryam, M.⁽³⁾ and Reda, Marwa, M.

 Institute of Environmental Studies and Research, Ain Shams Univ.
Algal Biotechnology Unit, Fertilization Technology Dep.; National Research Centre. 3) Central Lab. for Environmental Quality Monitoring, National Water Research Center

ABSTRACT

The current work was performed aiming at the determine growth line of two different algae species under two different nitrogen sources which in turn affect some nutrients removing from growth medium as an earliest experiment for future use of algae in agricultural drainage water treatment. Two different algae species were tested in the current study to determine their growth potential as they grown with their original growth media and under replacement of original nitrogen source. The first alga was *Chlorella vulgaris* belonging to *Chlorophyta*, while the second is *Spirulina platensis* belonging to *Cyanophyta*. BG-II growth medium was used for the first one and Zarrouk growth medium was implemented to the second. The original nitrogen source of both media was substituted by low price form as urea by the same equivalent. Daily determination of biomass was performed beside nutrients removal.

The results showed that nitrate stimulated growth of both *Chlorella* and *Spirulina* algae and urea seems to be the proper in *Chlorella* growth rather than *Spirulina*. Maximum nutrient removal or absorption was observed during the early growth period (48 hours). *Chlorella vulgaris* was found to be more bio-removal agent rather than *Spirulina platensis*.

Keywords: algae; nitrogen source; dry weight; Nutrients Removal.

Vol. 39, No.2, Spt., 2017

INTRODUCTION

Among the most critical variables in algal production, water and nutrients were considered. Algae can be grown in both fresh water and seawater depending on species and natural habitat, but nutrient costs can be substantial. The main nutritional requirements for algal growth are nitrogen, phosphorous, potassium and a number of micronutrients. Algae consume nutrients along with CO_2 and produce biomass via photosynthesis. Various combinations of fertilizers may be used including common field crop NPK fertilizer, but the associated costs can sometimes exceed the value of the final algae products (El-Sayed *et al.*, 2001 and Dalrymple *et al.*, 2013).

Microalgae are expensive in production cost especially in small units due to carbon and electric power (El-Sayed, 2007). Thus, use of commercial fertilizers (El-Sayed *et al.*, 2001) as well as food industrial wastes (El-Sayed *et al.*, 2012) markedly downed the mineral nutrition cost of mass produced algae mainly carbon. Carbon dioxide is a key of photosynthetic processes required mainly light and algal growth might be limited under condition of carbon and light deficiency.

Mineral nutrition of mass algal culture in term of carbon represented the main figure in concern production costs, where algal skeleton composed of more than 50% carbon and algae fix carbon dioxide by about 40 folds than higher plants. On the other hand, only 15% of the fed carbon dioxide to algae grown in laboratory closed system was utilized by algae and the remainder was return again to the outer space (El-Sayed *et al.*, 2015). Using of organic carbon allowing the fully utilization of the given carbon which in turn safe

Vol. 39, No.2, Spt., 2017

El-Kassas, et al

environment and minimizing production cost (El-Sayed *et al.*, 2011 and Battah *et al.*, 2013). Particularly among various nutritional factors, nitrogen is considered one of the most critical nutrients for algal growth, since it is a constituent in all structural and functional proteins such as peptides, enzymes, chlorophylls, energy transfer molecules and genetic materials (Cai *et al.*, 2013). Concentration of nitrogen in culture medium consider ably affects both cell growth rate and biochemical compositions of microalgae (Wang *et al.*, 2013).

The major source of organic waste is animal manure, but there are considerable amounts of organic waste originating from the food industry such as dairy, olive-oil mill, and winery. There are various biological, physicochemical, and mechanical methods to treat all of these wastes and wastewater (Imbeah, 1998; Burton and Turner, 2003; Burton, 2007; and Bernet and Beline, 2009). Moreover, *Chlorella vulgaris* was grown successfully in corn steam liquor effluent in completely free nutrients growth medium (Battah *et al.*, 2013 and El-Sayed *et al.*, 2015).

The highest Spirulina cell density was obtained in the medium that contained 16.3% waste leachate and 83.7% Zarrouk medium. However, the authors judged that a medium that contained 33.3% of waste leachate and 66.7% Zarrouk medium had the greatest practical benefit. Higher output rates were obtained by the addition of NaHCO₃, nitrate and phosphate. The addition of 2.0 g.l⁻¹ NaHCO₃ gave three times output higher than that obtained without NaHCO₃ and the addition of nitrate and phosphate gave around 100% and 50% higher output rates, respectively. In outdoor experiments, in which the only nutrients added to the leachate were NaNO₃

Vol. 39, No.2, Spt., 2017

and NaHCO₃, the highest production rate amounted to14 $g.m^{-2}.d^{-1}$ (Mitchell and Richmond, 1988).

Further study by Blier *et al.* (1995) showed that *Phormidium bohneri* its maximum biomass concentration and growth rate in the more diluted effluent (30 mg.l⁻¹. d⁻¹ N-NH₃) rather than those of grown at 40 and 50 mg N NH₃.l⁻¹. Biomass concentration amounted to 565 mg.l⁻¹ after 16 days of cultivation. Ammonia removal (2.9 - 3.1 mg N-NH₃.l⁻¹.d⁻¹) was almost the same for all dilutions, but the highest removal of phosphorus (4.9 mg.l⁻¹.d⁻¹ PO₄⁻³) was achieved in the least diluted effluent.

MATERIALS AND METHODS

Algae and Growth Condition: Two different algal species were used in the current study to meet the investigation concept in concern drastic bio-removal of saline nutrients by algae to re-use it in agricultural purposes. The first was the green alga *Chlorella vulgaris* Beijerinck (NRC) belongs to *Chlorophyta*, that grow well in most Egyptian habitat with low salt concentration, while the second was the blue-green alga *Spirulina platensis* (Gomont) Geitler belonging to *Cyanophyta* which found in relatively high saline water. Both algae are widely varied in their salt margin mainly sodium concentration. Both of them were massively produced in Algal Biotechnology Unit, National Research Centre, Cairo, Egypt.

Nutrients Solution: Two different types of macronutrient solutions were used due to the behavior of algal growth in concern chemical composition as well as nutrients content. For *Chlorella* growth, BG-II medium (Stainer *et al.*, 1971) was used, while Zarrouk medium (Zarrouk, 1966) was used in 54 Vol. 39, No.2, Spt., 2017 El-Kassas, et al

Spirulina case. The main variation of both growth media is the high sodium content of Zarrouk medium that reaches 18.6 g.l⁻¹ in bicarbonate form. As for micronutrients, A5 micronutrients mixture was used at 1ml.l⁻¹ for both algae. For all of these, stock solutions were made at the first time and fresh preparation was performed by in time dilution with bi-distilled water.

Indoor Growth Unit: For algal lab scale experiments, fully light transparent Plexi-glass columns (100 cm length x 7 cm diameter x 5 mm-in thickness) containing 2.5L of algal growth medium were used (El-Sayed, 1999). Continuous illumination was provided from white florescent lamps reflexing from one side to give $120\mu.e$ of light intensity. Aeration and turbulence were carried out by free oil compressed air from the lower hold throughout 6mm polyethylene hose. Experiments were performed at room temperature.

Experiment:

Effect of Nitrogen Sources On Algal Growth: The experiment was performed aiming to determine the effect of nitrogen source on growth dry weight and nutrients removal by the grown algae. Nitrogen source of the original growth medium (NaNO₃) was substituted by the same equivalent nitrogen content on urea form (17.6 mM N). Accordingly, 0.53 and 0.88 g.1⁻¹ of urea were used with modified BG-II and Zarrouk-medium; respectively.

Growth Parameter: During the whole cultivation period, periodically measuring of algal dry weight was performed (48 hours). For dry weight determination, 5 ml from each replicate were separately filtered over a pre-weighted Whatman sterile membrane filters (pore size 0.45µm, 0.47 mm in diameter and white grade). After filtration, filters were left to dry for 30 minutes at 105°C circulated oven, kept over anhydrous calcium chloride till

Vol. 39, No.2, Spt., 2017

room temperature and then re-weighted. The difference between weights monitored the net dry weight of the grown alga within a defined sampling time. Dry weight was calculated as g.l⁻¹ expressing the net accumulated algal biomass within sampling period.

Nutrients Removing By Grown Algae: Nutrient removal was also determined following each experiment. Nutrients removal in concern N, P, K, Na and Ca by the grown algae was determined during the completely experimental duration. It was done by filtering 25 ml of algal broth over membrane filter (0.45μ m), The precipitated biomass over membrane filter was washed by 0.1N HCl to remove all outer nutrients of algal cells. The received volume was then completed to 50 ml. Nutrients concentration was then determined by the adopted methods of (Chapman and Pratt, 1974).

RESULTS AND DISCUSSION

Effect of Nitrogen Sources on Alga Dry Weight Accumulation: When algae were grown under different nitrogen sources, two comparison ways could be considered in this action. The first is nitrogen source, while the second is the examined algae. As shown in Fig. 1; dry weight of *Chlorella vulgaris* was markedly increased under urea nitrogen and the net obtained biomass were 0.791 and 1.105 g.l⁻¹ for nitrate and urea nitrogen grown alga, respectively.

Vol. 39, No.2, Spt., 2017

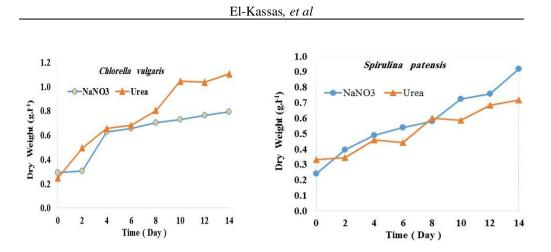


Fig. 1. Growth dry weight (g.l⁻¹) of *Chlorella vulgaris* Beijerinck (NRC) and *Spirulina platensis* (Gomont) Geitler as affected by nitrogen source.

In the case of *Spirulina platensis* growth dry weight inhibition under urea grown was markedly observed compared with those of nitrate cultures and the net biomass were recorded as 0.918 and 0.717 g.l⁻¹ for nitrate and urea grown alga, respectively. Dry weight decline was more progresses in urea grown cultures as compared with nitrate. This observation could attribute to the lack of sodium ions in urea grown cultures and the acidic profile of urea grown cultures. Furthermore, the original *Spirulina platensis* growth medium tended to be alkaline reaction.

It was early reported that urea surpasses nitrate nitrogen for *Chlorella vulgaris* growth, where urea supported *Chlorella* growth media by both nitrogen and carbon sources. These results indicate that the preference for nitrogen source and the ability of nitrogen utilization are different from species to species. Thus, the growth enhancement of *Chlorella vulgaris* under urea nitrogen makes it a promising bio-reminder tool in in future use by

Vol. 39, No.2, Spt., 2017

consuming the maximum content of sodium ions that present the main salinity causes. The same results were found by (El-Sayed, 1999) who found that urea metabolism decreases the alkalinity effect of algal growth, which in turn affected *Spirulina platensis* growth that required alkaline growth media reaction. In addition, nitrate metabolism shifted algal growth medium to alkaline margin due to the liberated sodium ions.

Kalla and Khan (2016) reported that the growth was significantly affected; maximum algal density was observed in control culture (1.5 g.l⁻¹ NaNO₃). The growth showed decrease as NaNO₃ in medium was reduced from 0.75, 0.375 and 0.0 g.l⁻¹ NaNO₃ and NaNO₃ replaced by NaCl. An increasing trend was observed from zero days to 21^{st} day after which a stationary phase was attained on 28^{th} day.

Dziosa and Makowska (2016) reported that the process of new cell formation of *Chlorella* SP. was increasingly associated with old cell death and autolysis. After 22 days of algae culture, the depletion in the content of phosphorous was observed. It caused an inhibition of nitrogen assimilation within the cells and decrease in optical density.

Effect of Nitrogen Sources on Media Reaction (Ph):

Media reaction (pH) at the early growth period severely acute growth potential, however the next growth period could be serve as a growth profile. In natural, *Chlorella vulgaris* medium seems to be neutral (pH=7). On the other hand, *Spirulina platensis* is alkaline growth medium (pH= 9 -11).

Vol. 39, No.2, Spt., 2017

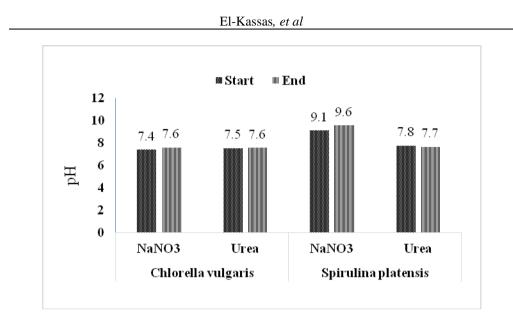


Fig. 2. Media reaction (pH) of *Chlorella vulgaris* Beijerinck (NRC) and *Spirulina platensis* (Gomont) Geitler as affected by nitrogen source.

As shown in Fig. 2, when urea replaced nitrate as a nitrogen source, slight differences in media reaction were observed with *Chlorella vulgaris* and the main observation in this reaction is to be almost neutral or neighbor to acidic reaction due to the normal algal growth pattern. A slightly same manner was observed with *Spirulina platensis*, where media reaction was shifted to be slightly alkaline. This result explained the growth failure of *Spirulina* under such replacement; however urea markedly reduced media reaction to acidic reaction. Nitrate nitrogen represented the same pattern of urea nitrogen with *Chlorella* algal growth, while *Spirulina* growth represented the completely alkaline reaction. In this connection (Wang *et al.*,

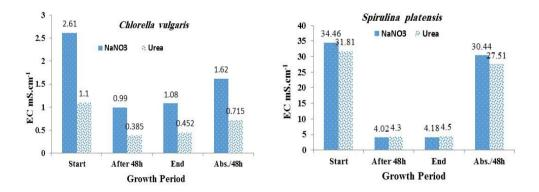
Vol. 39, No.2, Spt., 2017

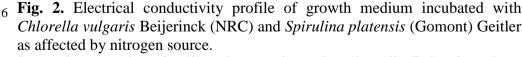
2010) found that urea buffers media reaction in neutral side due to the liberated carbon dioxide as algal growth was preceded.

Effect of Nitrogen Sources on Salinity Margin:

In this action, two growth media were used (BG-II and Zarrouk) with great gape between themselves on final nutrients concentration or their electric conductivity profile. The variation of such values at zero and end of incubation time monitored the degree of desalination or the rate of nutrients removed due to algal growth.

As shown in Fig.3, the nutrients initial concentration of BG-II for *Chlorella* was 1670.4 mg.l⁻¹ resulted in 2.61 mS.cm⁻¹ of EC value. When nitrate nitrogen was substituted by urea nitrogen, the initial nutrients concentration was lowered to be 704 mg.l⁻¹ equal to 1.1 mS.cm⁻¹ of EC value. At the first growth period, (48 hrs.) values of EC were drastically downed in both nitrogen source cultures, where the initial EC by such time was recorded as 1.0 and 0.4 mS.cm⁻¹ with nitrate and urea nitrogen grown *Chlorella* cultures, respectively.





Start= value at zero time; after 48h= value at maximum absorption (48h); End= value at the

As growth was proceeded (14 days), both cultures (nitrate and urea) tended to possess a slight increase in E.C values (1.1 and 0.5 mS.cm⁻¹ with nitrate and urea nitrogen grown alga, respectively).

Data showed that the absorption rate seems to be more efficient with urea grown cultures (65.0 %) verses to nitrate (62.07%). This result not only goes back to nitrate effect, but at first and as mentioned before return to the high initial concentration of nitrate media (1677.4 mg.l⁻¹) as compared with urea media (704 mg.l⁻¹). Data represented the maximum removing was performed within the early growth period (48hrs) and the slight increase observed at the late growth period.

In the case of *Spirulina platensis* the initial nutrients is very higher (10 fold approximately than BG-II), EC values of nitrate and urea cultures were found to be 34.5 and 31.81 mS.cm⁻¹, respectively. After the define growth period (48hrs); nitrate grown cultures were superior urea grown cultures with a rate of consumption (88.33 and 86.48%, respectively). At the end of incubation period consumption rate exhibited slight differences as compared with the early growth period or/and *Chlorella* case. This result could be attributed to death of algal cells, diffusion of cell sap during cell division or/and cell excretion as a biological function for nutrients absorption (El-Sayed, 1999).

Effect of Nitrogen Sources on Nutrient Removal:

Nitrogen Removal:

In the case of *Chlorella vulgaris* and as shown in Tables 1 and 2, the maximum absorption rate were observed after 48 hour with urea nitrogen grown cultures (93.29%) with absorption rate of 4.8 mg.l⁻¹ N.h⁻¹ while , in

nitrate nitrogen grown cultures (91.17%) with absorption rate of 4.69 mg.l⁻¹ N.h⁻¹ were observed. During the whole growth period (14 days); a slight decrease was observed in urea grown cultures that reached 92.91%, while nitrate grown cultures at the same period had no difference effect.

As for *Spirulina platensis*, nitrogen content of growth medium (Zarrouk) was folded than those of used for *Chlorella vulgaris* (BG-II) and *Spirulina* seems to be more efficient than *Chlorella* regarding nitrogen removal with nitrate nitrogen grown cultures that reached 92.16 % with absorption rate of 7.91 mg.l⁻¹ N.h⁻¹ after 48 hour, while decreased to 91.29% with urea nitrogen grown cultures and represented absorption rate 7.83 mg.l⁻¹ N.h⁻¹.

During the whole growth period (14 days); no obvious differences were observed with *Spirulina* consumption rate. This result indicated that nitrogen consumption rate was source dependent, but its quantity varied due to initial or given concentration and grown algal species. The results revealed that beside the important physiological role of nitrogen in algae nutrition is also return to nitrogen source corresponding to algal strain and media concentration.

In this connection, Solomon and Gilbert (2008) reported that urea nitrogen source: is relatively cheaper than other nitrogen sources: and can also be easily utilized after being degraded to ammonium and bicarbonate via urease in most microalgae. Beuckels *et al.* (2015) showed the positive effect of nitrogen availability on the accumulation of phosphorus in microalgae cells.

Vol. 39, No.2, Spt., 2017

Phosphorous Removal:

As shown in Tables 1 and 2, urea *Chlorella vulgaris* grown cultures were superior nitrate grown cultures. Consumption percentages after the define growth period (48hrs); were found to be 85.14 and 59.71% and the rate of absorption was 0.12 and 0.09 mg.l⁻¹ P.h⁻¹, for urea and nitrate grown alga, respectively. At the end of the incubation period (14 days); the average of phosphorus consumption in urea grown cultures downed to 71.86%, while there was no difference between early and late growth period in nitrate grown cultures. Urea nitrogen is expected to enhance phosphorous absorption by the green alga *Chlorella vulgaris* due to its effect on photosynthesis as an extra carbon source fed algal cells by its carbon skeleton (Norström *et al.*, 2004). Dziosa and Makowska (2016) found that the increase in optical density of *Chlorella* sp. until the 8th day of the culture was relatively low, but the microalgae assimilated the highest amount of phosphorous (about 74.8% of the initial phosphorus content in the culture medium). Its value increased three-fold (from 0.11 to 0.34).

In *Spirulina platensis* case, phosphorous absorption at the early growth phase (48hrs.) was higher than in nitrate grown cultures compared with urea which were 81.11 and 77.75 % with the absorption rate of 1.5 and 1.44 mg.l⁻¹ P.h⁻¹, respectively. At the end of the incubation period (14 days), no differences in nitrate and urea grown cultures were observed. In this connection (El-Sayed *et al.*, 2008) reported that comparing of both algae in concern phosphorous accumulation resulted in the high potential of *Spirulina platensis* to absorb phosphorus rather than *Chlorella*, however, *Chlorella* able to accumulate elevated amount of phosphorous. Dziosa and Makowska

Vol. 39, No.2, Spt., 2017

(2016) found that the influence of phosphorus on the growth of algae biomass certainly depends on the species, culture conditions, and other environmental parameters.

Potasium Removal:

As shown in Tables 1 and 2, potassium absorption at the early growth phase (48hrs.) by *Chlorella vulgaris* in urea nitrogen grown cultures was higher than in nitrate grown cultures which were 81.45 and 63.8 % with the absorption rate of 0.3 and 0.24 mg.l⁻¹ K.h⁻¹, respectively. At the end of the incubation period (14 days), downed in the rate of consumption in both urea and nitrate occurred, which reached 60.89 and 55.36 %, respectively. This meaning that urea stimulates potassium consumption by enhancing algal growth through urea nitrogen nutrition at the early growth period, where K is required for carbohydrate metabolism.

In the case of *Spirulina platensis* urea consumption percentage of potassium at the early growth phase (48hrs.) was better than nitrate, which was found to be 96.72 and 94.49 % with the absorption rate of 13.54 and 13.22 mg.l⁻¹ K.h⁻¹, respectively. No differences in nitrate and urea grown culture were observed at the end of the incubation. This result is due to the reduction of sodium ions in urea culture, which led to absorption of potassium as an alternative to sodium by *Spirulina platensis* (Castro *et al.*, 2015).

In contrast, sodium could replaces potassium in algal nutrition and a wide range of algal categories able to grow and complete their life cycle within a hyper saline water poor in potassium parallel with high sodium ions including sea and lakes. In this action, urea might able to engage alga to accumulate Na

Vol. 39, No.2, Spt., 2017

ions. Moreover, potassium nutrition is closely related with nitrogen and phosphorous both in algae and higher plant nutrition. Increasing of potassium absorption by urea nitrogen might be explaining the low absorption rate of sodium under the same conditions, where algae and other plants prefer potassium.

Sodium Removal: Carbon, sodium and nitrogen represented the most important nutrients concerning algal growth media especially with brackish and marine algae. Even in the case of *Chlorella* that recommended to grow with BG-II growth medium; sodium as well as nitrogen were considered as essential growth elements.

In the case of *Chlorella vulgaris* sodium ions absorbed with nitrate was observed during the early growth phase (48 hrs.) as 61.05 % resulted in 5.27 mg.l⁻¹ Na.h⁻¹; while the absorption during the whole incubation period was 60.2 % resulting in 0.743 mg.l⁻¹ Na.h⁻¹(Tables 1 and 2).

When urea replaced nitrate, a completely opposite manner was observed and the absorption rate was found to be very heights. Here, maximum absorption by the early period (48 hrs.) was found 89.51% resulting in 7.73 mg.l⁻¹ Na.h⁻¹. ; while the absorption during the whole incubation period was 87.70 % resulting in 1.082 mg.l⁻¹ Na.h⁻¹. This result indicated that sodium is required as regulator element in response to osmosis since sodium not included in cell structure beside the main function as potassium replacement in translocation and co-factor for certain enzymes

In the case of nitrate grown *Spirulina platensis*, a huge increase of sodium ion was given by its Zarrouk growth medium that serves as 5998.2 mg.l⁻¹ Na comparing with 414.6 mg.l⁻¹ Na of original BG-II for *Chlorella*

Vol. 39, No.2, Spt., 2017

vulgaris. So, maximum absorption by the early growth period (48 hrs.) was found as 96.2 % resulting in 120.21 mg.l⁻¹ Na.h⁻¹; while 96.97 % resulting in 17.31 mg.l⁻¹ Na.h⁻¹ was absorbed during the whole incubation period. When *Spirulina platensis* was incubated with urea nitrogen, decline in the rate of absorption by the early growth period (48 hrs.) was found as 84.01 % resulting in 104.98 mg.l⁻¹ Na.h⁻¹; while the absorption during the whole incubation period was 83.85 % resulting in 14.96 mg.l⁻¹ Na.h⁻¹. Data indicated that Sodium ions which considered as the main salinity reason was found to be the most removable rate by *Spirulina platensis* in both growth medium (nitrate or urea-nitrogen).

Data revealed the enhancing effect of urea due to its effect on acceleration of some ions consumption like sodium. Furthermore, it could be noted that removing rate of nutrients was found to be functional and concentration dependent.

Calcium Removal: Beside calcium function in some cell enzymatic system, calcium was early considered as cell wall cement that illustrates the ability of most algal categories to grow well under classified habitats. Some algal cell able to accumulate a huge amount of calcium ions and defined as calcareous algae. Calcium concentration in most algal growth media was found to be more than other elements like phosphorous, sodium and potassium and calcium become more desired at the early growth phase, which represented the acceleration of algal cell division (Hepler, 2005).

As shown in Tables 1 and 2 under nitrate nitrogen, absorption percentage of calcium ions at early growth phase by *Chlorella* was 38.32% revealing that

Vol. 39, No.2, Spt., 2017

El-Kassas, et al

absorption rate by such time was $0.104 \text{ mg.l}^{-1} \text{ Ca}^{+2}.\text{h}^{-1}$. While, at the end of the incubation absorption percentage was downed to 30.61% resulting in 0.012 mg.l⁻¹ Ca.h⁻¹. When urea nitrogen was used, an extra stimulatory effect on calcium absorption was observed comparing with nitrate nitrogen grown *Chlorella vulgaris* both at early (48 hrs.) and later-growth period (14 days). Thus, 73.01% Ca was absorbed equal to 0.2 mg.l⁻¹ Ca.h⁻¹, while at the end of the incubation absorption percentage was downed to 55.28 % resulting in 0.021 mg.l⁻¹ Ca.h⁻¹.

Spirulina platensis growth medium found to be rich in nutrients rather than *Chlorella* growth medium except calcium which represented the neighbor concentration ($12.972 - 14.42 \text{ mg.l}^{-1} \text{ Ca}^{+2}$). Nitrate grown *Spirulina platensis* possesses a higher Ca absorption percentage 37.59% equal to 0.113 mg.l⁻¹ Ca.h⁻¹, compared with those grown under urea nitrogen 23.72% equal to 0.07 mg.l⁻¹ Ca.h⁻¹. In both nitrogen sources, the net absorption rate during the whole cultivation period was ranged from 0.007 mg.l⁻¹ Ca.h⁻¹in urea nitrogen to 0.015 mg.l⁻¹ Ca.h⁻¹ with nitrate nitrogen. In conclusion and regardless nitrogen source, the percentage of calcium absorption by both algae was greatly varied.

Vol. 39, No.2, Spt., 2017

J. Environ. Sci.
Institute of Environmental Studies and Research - Ain Shams University

Abs. Abs. Ele. Abs. Abs. Nu. Alga Init. Rate Rate% Conc. Rate Rate% 14d h1/48h End h2/14d 48h Ch. 247 4.69 91.17 21.00 0.673 91.50 Ν Sp. 411.8 7.91 92.16 34.50 1.12 91.62 7.00 0.09 59.71 0.012 57.00 Ch. 3.01 Р 88.9 1.50 81.11 18.02 0.211 79.73 Sp. 17.9 0.24 7.99 0.029 Ch. 63.80 55.36 K 671.7 13.22 94.49 22.48 1.932 96.65 Sp. 414.6 5.27 61.05 165.0 0.743 60.20 Ch. Na 5998.2 120.2 96.20 181.5 17.31 96.97 Sp. 0.104 9.00 0.012 12.97 38.32 30.61 Ch. Ca 37.59 9.50 14.42 0.113 0.015 34.12 Sp.

Table 1. Initial, maximum absorption and rate of nutrients absorption (mg.l⁻¹)by nitrate grown *Chlorella vulgaris* and *Spirulina platensis*

Init. Ele. Conc. = initial element concentration at zero time, Abs. Rate $_{h1/48h}$ = Rate of absorption per hour during $_{48}$ hours of incubation, Nu. Conc. $_{14 \text{ days}}$ = initial element concentration at the end of incubation, Abs. Rate $_{h2/14d}$ = Rate of absorption per hour during the whole incubation period, Abs. % = Rate of absorption percentage, Ch.= *Chlorella vulgaris* Beijerinck (NRC) ,Sp.= *Spirulina platensis* (Gomont) Geitler

Vol. 39, No.2, Spt., 2017

El-Kassas, et al

Nu.	Alga	Init.	Abs. Rate h1/48h	Abs. Rate% ^{48h}	Ele. Conc. End	Abs. Rate h2/14d	Abs. Rate% _{14d}
Ν	Ch.	247	4.80	93.29	19.30	0.678	92.19
	Sp.	411.8	7.83	91.29	38.29	1.112	90.70
Р	Ch.	7.00	0.12	85.14	1.97	0.015	71.86
	Sp.	88.9	1.44	77.75	20.45	0.204	77.00
К	Ch.	17.9	0.30	81.45	7.00	0.032	60.89
	Sp.	671.7	13.54	96.72	26.00	1.922	96.13
No	Ch.	414.6	7.73	89.51	51.00	1.082	87.70
Na	Sp.	5998.2	104.9	84.01	969.0	14.97	83.85
Ca	Ch.	12.97	0.20	73.01	5.80	0.021	55.28
	Sp.	14.42	0.07	23.72	12.00	0.007	16.78

Table 2. Initial, maximum absorption and rate of nutrients absorption $(mg.l^{-1})$

minunai,	11102/111110/1	ueseipu	on and n		i dell'i chies	uosoiption	(
by ure	ea grown	Chlorella	vulgaris	and Sp	pirulina	platensis	

Init. Ele. Conc. = initial element concentration at zero time, Abs. Rate $h_{1/48h}$ = Rate of absorption per hour during 48 hours of incubation, Nu. Conc. 14 days = initial element concentration at the end of incubation, Abs. Rate h2/14d = Rate of absorption per hour during the whole incubation period, Abs. % = Rate of absorption percentage, Ch.= Chlorella vulgaris Beijerinck (NRC), Sp.= Spirulina platensis (Gomont) Geitler

CONCLUSION

Most algae species prefer nitrate nitrogen, which increases most of growth parameters. Ammonical nitrogen of urea addition seems to be more preferred in algal mass production due to its low price and its initial carbon content. In addition, urea stimulates nutrients removal due to its acidic reaction effect of growth medium.

ACKNOWLEDGMENT

This research work has been carried out as a part of activities of Algal Biotechnology Unit, National Research Centre, Dokki, Cairo, Egypt, (Prof.

Vol. 39, No.2, Spt., 2017

Dr. Abo El-Khair B. El-Sayed). The authors express thanks to all other stuff members.

REFERENCES

- Battah, M. G.; El-Sayed, A.B. and El-Sayed, E.W. (2013). Growth of the green alga *Chlorella vulgaris* as affected by different carbon sources. Life Science Journal; 10(1):2075-2081.
- Bernet, N and Beline, F. (2009) Challenges and innovations on biological treatment of livestock effluents. Biores Tech 100:5431-5436
- Beuckels A., Smolders E., Muylaert K.(2015). Nitrogen avalability influences phosphorus removalin microalgae-based wastewater treatment. Water research, 77, 98–106
- Blier, R., Laliberte, G. and De la Nou"e, J., (1995). Tertiary treatment of cheese factory anaerobic effluent with *Phormidium bohneri* and *Micractinium pusillum*. Bioresour. Technol.; 52, 151–155.
- Burton, C. H. (2007). The potential contribution of separation technologies to the management of livestock manure. Livestock Science, 112(3), 208-216.
- Burton C. H. and Turner C. (2003). Manure Management: Treatment Strategies for Sustainable Agriculture. Silsoe Research Institute. 2nd ed. Wrest Park, Silsoe, Bedford, UK.
- Cai, T., Park, S. Y. & Li, Y. (2013). Nutrient recovery from wastewater Streams by microalgae: status and prospects. Renew. Sustain. Energy Rev. 19:360-369.
- Castro, G.P.F.S.; Rizzd, R.F. and Passds, T.S. (2015). Biomass production by *Arthrospira platensis* under different culture conditions. Food Science and Technology. 35(1): 18-24.
- Chpman, H.D. and Pratt, P.F. (1974). Methods for Soils, Plants and Waters. Agricultural Division Sciences, California Univ., Berkeley, USA.

Vol. 39, No.2, Spt., 2017

- Dalrymple, O. K.; Halfhide, T.; Udom I.; Gilles, B.; Wolan, J., Zhang, Q, and Ergas S. (2013). Generation of Renewable Resources: a Review and Preliminary Results. Aquatic Biosystems, 9(2).
- Dziosa, K., Makowska, M. (2016). Monitoring of chlorella sp. growth based on the optical density measurement. Institute for Sustainable Technologies – National Research Institute, Radom, 2, 197-206.
- El-Sayed, A. B.; Abdel-Maguid, A. A. and Hoballah, E.M. (2011). Growth response of *Chlorella vulgaris* to acetate carbon and nitrogen forms. Nature and Science, 9(9): 53-58.
- El-Sayed, A.B. (2007). Economizing of intensive outdoor mass production of the green alga *Scenedesmus* sp. Egyptian J. of Phycology, 8, 85-96.
- El-Sayed, A.B. (1999). Some physiological studies on green algae. Ph.D. Thesis, Faculty of Agric., Department of Agriculture Botany, Cairo University.
- El-Sayed, A.B.; Abdalla, F. E. and Abdel-Maguid, A. A. (2001). Use of Some Commercial Fertilizer Compounds for Scenedesmus Cultivation. Egyptian J. Phycology, 2, 9-16.
- El-Sayed, A.B.; Battah M. G. and El-Sayed, E.W. (2015). Utilization efficiency of artificial carbon dioxide and corn steam liquor by *Chlorella vulgaris*. Biolife, 3(2):391-403.
- El-Sayed, A.B.; Hoballah, E.M. and Khalafallah, M.A. (2012) Utilization of Citrate Wastes by *Scenedesmus* sp. I- Enhancement of Vegetative Growth. Journal of Applied Sciences Research, 8(2): 739-745.
- El-Sayed, A.B; El-Fouly, M.M. and El-Sayed, A.A. (2008). Utilization efficiency of elevated nitrogen, phosphorous and potassium concentrations by the green alga *Scenedesmus* sp. The 17th International Symposium of CIEC "Plant Nutrient Managment under Stress Conditions". NRC, Cairo, 2008. El-Sayed, 1999.
- Hepler, P.K. (2005). Calcium: A Central Regulator of Plant Growth and Development. The Plant Cell, 17, 2142–2155.
- Imbeah, M. (1998). Composting piggery waste: a review. Bioresour. Technol. 63, 197–203.

Vol. 39, No.2, Spt., 2017

- Kalla, N. and Khan, S. (2016). Effect of nitrogen, phosphorus concentrations, pH and salinity ranges on growth, biomass and lipid accumulation of *Chlorella vulgaris*. Int. J. of Pharm. Sci. and Res.7 (1): 397-405.
- Mitchell, S. and Richmond, A. (1988). Optimisation of a growth medium for *Spirulina* based on cattle waste. Biol. Waste, 25, 41–50.
- Norström, A., Larsdotter, K., Gumaelius, L., la Cour Jansen, J. and Dalhammar, G. (2004). A small scale hydroponics wastewater treatment system under Swedish conditions. Wat. Sci. Technol. 48(11-12): 161-167.
- Solomon, C. M. and Glibert, P. M. (2008). Urease activity in five phytoplankton species. Aquat. Microb. Ecol. 52:149-157.
- Stainer. R.Y.; Kunisawa, R.; Mandel, M. and Cohin-Bazire, G. (1971). Purification and properties of unicellular blue-green algae (order Chrococcales). Bacteriol Rev.35:171-205.
- Wang, L., Min, M., Li, Y., Chen, P., Chen, Y., Liu, Y., Wang, Y., Ruan, R., (2010). Cultivation of green algae Chlorella sp. in different wastewaters from municipal wastewater treatment plant. Applied Biochemistry and Biotechnology 162 (4), 1174–1186.
- Wang, J., Sommerfeld, M. R., Lu, C. & Hu, Q. (2013). Combined effect of initial biomass density and nitrogen concentration on growth and astaxanthin production of *Haema tococcus pluvialis* (Chlorophyta) in outdoor cultivation. Algae 28:193-202.
- Zarrouk, C. (1966). Contribution à l'étude d'une cyanophycée. Influence de divers facteurs physiques et chimiques sur la croissance et photosynthese de *Spirulina maxima* Geitler Ph.D. Thesis, University of Paris.

Vol. 39, No.2, Spt., 2017

تأثير مصادر النيتروجين على النمو الطحلبي وامتصاص العناصر [1]

هشام إبراهيم القصاص^(۱) - أبو الخير بدوى^(۲)- مريم مصطفى^(۳)- مروة رضا^(۳) ١) معهد الدراسات والبحوث البيئية، جامعة عين شمس ٢) قسم تكنولوجيا التسميد، وحدة بيوتكنولوجي الطحالب، المركز القومي للبحوث ٣) المعامل المركزية للرصد البيئي، المركز القومي لبحوث المياه

المستخلص

تم تنفيذ العمل الحالي بهدف تحديد خط نمو نوعين مختلفين من الطحالب تحت مصدرين من مصادر النيتروجين المختلفة والتي بدورها تؤثر على إزالة بعض المغذيات من وسط النمو وذلك كتجربة معملية لدراسة تأثير استخدام الطحالب في معالجة مياه الصرف الزراعي مستقبلا. تم اختبار نوعين مختلفين من الطحالب في الدراسة الحالية لتحديد إمكانية نموها في بيئة نموها الأصلية ومع استبدال مصدر النيتروجين الأصلي. الطحلب الأول) كلوريللا فلجارس) الذي ينتمي إلى طائفة الطحالب الخضراء والثاني هو طحلب) اسبيرولينا بلاتنسيس) تابع لطائفة الطحالب الخضراء المزرقة. وقد استخدمت بيئة النمو 11-BB للطحلب الأول وبيئة النمو زاروك للطحلب الثاني مع استبدال مصدر النيتروجين الأصلي (نترات الصوديوم) لكل من بيئتي النمو باليوريا بنفس المعدل. تم إجراء تقدير يومي للكتلة الحيوية ومعدل إستهلاك المغذيات.

وقد أوضحت نتائج الدراسة أن النترات محفزة لنمو كل من طحلب الكلوريللا والاسبيرولينا مع تفوق اليوريا فى حالة الكلوريللا عن الاسبيرولينا. ووجد ان الحد الأقصى من إزالة أو امتصاص المغذيات كان خلال فترة النمو المبكر (٤٨ ساعة). كما وجد ان الكلوريللا فلجارس أكثر قدرة من الاسبيرولينا بلاتنسيس فى الامتصاص الحيوى للعناصر.

الكلمات المفتاحية: الطحالب؛ مصدر النيتروجين. الوزن الجاف؛ إزالة المغذيات.