Investigation of Noise Pollution Levels in Some Beet Sugar Factories in Egypt

Essam A. A. El Nagreedy¹, Mohamed A. Mohamed², Ragab. E. Rabeiy²

¹ Dakahlia Sugar and Refining Company ² Mining and Metallurgy Engineering Department, Faculty of Engineering. Assiut University, Egypt.

Abstract

There are twelfth sources noise pollutants that have been resulting from sugar beet factories such as an including beet lab reception, beet washing and slicers, vacuum pump area, centrifugal mixer station, power station boiler house boiler water treatment boiler house (soot blower).cooling tower pump station, pulp dryer station, lime kiln area, air compressor area . The evaluation depends on measuring of sound pressure level released from these sources. Data of sound pressure level are collected through seasons 2017 and 2018. This study research aims to evaluate the noise pollution problems resulting from sugar beet industry. Also, to establish noise pollution control methods. Sound Pressure Levels (SPL) of the sources are measured according to ISO recommendation, while noise exposure levels are carried out using equivalent noise level. The results proved that sound pressure level exceeded the national limits assigned by Egyptian Environmental Law No 4/94. The maximum SPL and the minimum values of SPL at boiler soot blower and cooling tower pump station 110 dBA and 78 dBA respectively. In the old Belgase sugar factory, it has been found that the maximum SPL reached to 112 dBA at boiler soot blower and the minimum value was 83 dBA in the air composer. In the Nile sugar factory, the maximum and minimum values of SPL at power station, processing levels and products storage 86 dBA and 60.1dBA respectively. In the Alexandria sugar factory, the maximum and minimum values of SPL at air compressors and lime kiln area 88.7and 74.2dBA respectively. Noise exposure also is assessed to protect the employees in the old and new Sugar plants. As the working shift is 12 hours in our investigated plant, a model is used to estimate the equivalent noise dose according to 8 hours exposure. The results presented that the workers in the old Sugar plant are suffering from the high emitted noise



levels. Control measures are essential to reduce the noise especially from the old sugar plant.

Keywords: Sugar Industry, Exposure Limits, Noise Sources, Noise Exposure.

1. Introduction

Noise is an unwanted sound that we constantly exposed to it. It is a mixture of sounds that spread in environmental work in a long run causes progressive hearing loss or may be full *deafness*¹⁶. Noise causes a lot of diseases for workers as difficulty of communication, narrow and nervous, lack of ability to perform mental and muscular work, imbalances causing dizziness, nausea, and imbalance and vomiting. The noise control act of 1972 spells out federal plans to keep noise at *tolerable levels*^{7,8}. The federal laws are directed to emissions, but provide technical assistance to states establishing performance laws. The situation is also complicated by an overlapping of authority of the environmental protection agency and the occupational safety and health administration. This study has been applied on Belgase sugar factories and Nile sugar factory; Also Alexandria sugar factory. The first factory of Belgase sugar has been holding in 1992 and the second factory Belgase sugar has been holding in 2011 but the Nile sugar company has been hold in 2011 and Alexandria Sugar Company has been hold in 2014^{25} .

As battle development over the acceptability of 85 or 90 dBA (decibel is a unit of sound pressure level based on practical scale of 0-140 dBA) as the safe sound level for worker, it became evident that the U.S. Occupational Safety and Health Agency (**OSHA**) has direct responsibility for worker safety while environment protection agency (EPA) must protect the worker as a plant employee and also as a citizen. Madbuli el *2003* concluded that the problem of industrial noise had been aggravated by the use of high speed, high production machines in textile mills and other industries. The causal relationship between work place noise and hearing loss has been observed for centuries (*Franks, 1988*). Lately, there have been many trials for assessing the magnitude of the problem of noise

exposure in manufacturing industries. The U.S. Occupational Safety and Health Agency (OSHA), in 1981, estimated that more than 6 million workers (active and retired) had noise exposure levels greater than 85 dBA in U.S.A (OSHA, 1981). However, Frank (1988) used data of two OSHA conducted U.S. industry-wide noise surveys estimated that some 4.7 million workers were exposed in 1985 to average daily noise levels of 85 dBA or greater. Meanwhile, a National Occupational Hazard (NIOSH) Survey revealed that the top seven industries with the greatest percentage of workers exposed to 85 dBA or greater were lumber and wood, textiles, petroleum, utilities, metals, printing, and paper production industries (NIOSH-NOHS 1974, 1977 and 1978). Similar findings were reported by the two OSHA contracted noise surveys (Bolt, et. 1976; Booz et., 1983). In U.K., noise pollution was reported in 1985 as the biggest hazard in factories, since 700 000 workers were being still exposed to noise levels exceeding the government's Recommended limit of 85 dBA (Pearce, 1985). This study aims to evaluate the noise pollution problems which results from sugar beet industry. Also, to establish noise pollution control methods.

2. Materials and Methods

2.1. Site description

This study has been applied on plants of both Dakhlia Sugar Company and the Nile sugar company, also Alexandria Sugar Company. The sites of the factories are shown in Fig (1) & Fig (2). the dakhlia sugar plants are carried out in Belkas, AbuMady area while the Nile Sugar plant in the km 45 in the road of Alexandria. Cairo desert and the Alexandria sugar plant in the km 54 in the road



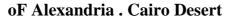
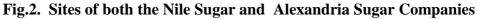




Fig.1. Site of Dakhlia Sugar Manufacturing & Refining plants





2.2. Noise Measurement and Analysis

For each sugar plant (Old and new), noise measurements were carried out at strategic locations depending on the type, number and layout of machineries. The noise measurements included Maximum and Minimum SPLs at the individual octave bands. Other relevant data such as the operation, type and number of machinery, construction materials for roofs, floors, walls and ceilings etc. were also recorded. Noise was measured at each location using the Sound Level Meter SL – 4010 as shown in fig. (3) were statistically analyses using Excel. For each factory, frequency Tables for Max and Min SPL levels were constructed.



Fig.3. The sound level meter instrument

3. Results and Discussion

The dBA is the unit used to measure the intensity of sound. Both Max (SPL) and Min (SPL) of the surveyed factories are given in Table (1&2&3) and graphically shown in figures (4&5),(6&7). The results proved that sound pressure level exceeded the national limits assigned by Egyptian Environmental Law No (4/94) in several sites. The maximum SPL was (110) dBA at boiler soot blower and the minimum value of SPL was (78) dBA in the cooling tower of pump station at the old sugar plant. In the new Belqase sugar factory, it has been found that the maximum SPL reached to (112) dBA at boiler soot blower and the minimum value was (83) dBA in the air composer. In the Nile sugar factory, the maximum and minimum values of SPL at power station, processing levels and



products storage 86 dBA and 60.1dBA respectively. In the Alexandria sugar factory, the maximum and minimum values of SPL at air compressors and lime kiln area 88.7and 74.2dBA respectively.

Noise exposure also is assessed to protect the employees in the old and new Sugar plants. As the working shift is (12 hours) in Dakahlia Sugar plants ,but in the Nile Sugar and Alexandria Sugar plants working shift (8) as a model used to estimate the equivalent noise dose according to (8 hours) *exposure*^{10, 14}. The results presented that the workers in the old Sugar plant are suffering from the high emitted noise levels.

Control measures are essential to reduce the noise especially from the old sugar plant. The results proved that sound pressure level In the Nile sugar plant and Alex. Sugar are not exceeded the national limits assigned by Egyptian Environmental Law No (4/94) in several sites. Table (1). Production season 2017 for Dakhlia sugar and refining old and new plants.

Station	Max. SPL (dBA)Old	Max. SPL (dBA)New	Average. SPL (dBA)Old	Average. SPL (dBA)New	Min. SPL (dBA)Old	Min. SPL (dBA)New
Beat Lab reception	87	85	81	80	75	75
Beet washing and Slicers <u>Slicers</u>	96	92	87.5	84.5	85	7
Vacuum Pump area	88	82	88	82	88	82
Centrifugal mixer	88	86	87.5	85.5	87	85
Power station	92	91	80	80	68	69
Boiler water treatment	84	87	17	77.5	70	68
Boilers house	92	95	79.5	81.5	67	89
Boiler house (soot	110	112	103.5	105.5	67	66
Cooling tower pump	78	85	78	85	78	85
Pulp dryer station	95	86	85	84	75	70
Lime kiln area	83	85	77.5	77.5	72	70
Air compressor area	87	83	87	83	87	83

 \sim



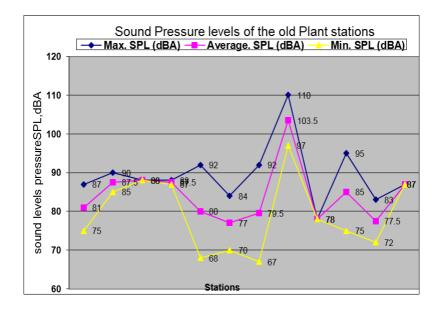


Fig. 4. Measured noise level in Dakhlia Sugar and Refining old plant

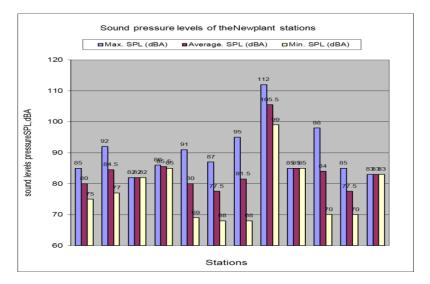


Fig. 5. Measured noise levels in Dakhlia Sugar and Refining new plant

Station	Max. SPL (dBA)	Average. SPL (dBA)	Min. SPL (dBA)
Beat Lab reception	74	73	72
Processing operations (level 0)	84	82	80
Processing operations (level5.25) 5025)	83	81	79
Processing operations (level 10.25)	86	84	82
Processing operations (level 17.25) (9(111111111110110.25)	86	85	84
Power station	86	83	80
waste water treatment plant	83.5	80	76.5
Boilers house	85	82	79
pallets	76.8	73.15	69.5
Pulp pressing	76.4	75.1	73.8
Pulp dryer station	88	80.5	73
Lime kiln area	80	77	74
Sugar raw storage	75.2	73.2	71.2
The workshop cars	78.3	76.45	74.6
The mechanical workshop	78.6	77.25	75.9
Products storage	66.9	63.5	60.1

Table (2). Production season 2018 for the Nile sugar plant

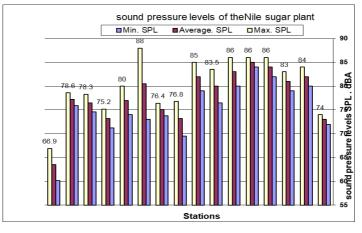


Fig. 6. Production season 2018 for the Nile sugar plant.

 \sim



Station	Max. SPL (dBA)	Average. SPL (dBA)	Min. SPL (dBA)
Beat Lab reception	82.5	81.5	81.3
Beet washing	<u>84.9</u>	84	83.1
Processing building	86.4	85.5	84.7
pallets	87.1	85	82.9
Weighting bridges	77.4	76.7	76.1
Power station	86	83	80
waste water treatment plant	85.1	83.2	81.3
Boilers house	85.8	84.4	83.1
Raw water treatment	85.9	84.5	83.1
Pulp pressing	82.2	81.8	81.4
Pulp dryer station	88.3	85.6	82.9
Lime kiln area	77.8	76	74.2
Sugar storage	80.1	77.9	75.8
workshop	85.1	84.3	83.5
Air compressors	88.7	85.4	82.1
Firefighting pump	84.1	83.5	82.9

Table (3).Production season 2018 for the Alexandria sugar plant

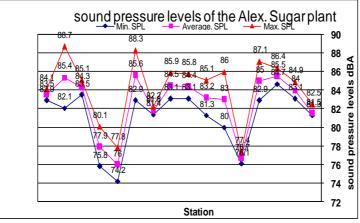


Fig.7. Production season 2018 for the Alexandria sugar plant

Table (4). Workers noise diseases in Dakhlia sugar and refining company

Dakhlia Sugar and refining company	Operation Date	Worker Exposure /12 hrs.	Workers Noise Diseases
Old plant	1995	323	6
New plant	2011	323	0

Table (5). Workers noise diseases in Nile sugar and Alexandria sugar plants

Company	Operation Date	Worker Exposure /8 hrs.	Workers Noise Diseases
The Nile plant	2011	650	0
The Nile plant	2014	700	0

From Tables (4) & (5) as the working shift is (12 hrs.) in our investigated plant, a model is used to estimate the equivalent noise dose according to (8 hrs) Exposure as Unified Labor Law (*No. 12 of 2003*). It is found that the length of exposure time of the workers to the noise gives higher levels of noise than allowed in Egyptians labor law and environment. It is found that 6 workers have been got noise diseases in old plant as a result of long periods of noise pollution. This is due to not following the safety and occupation health instructions in the factory and the poor overall maintenance of the equipment and machinery. The results presented that the workers in the old Sugar plant are suffering from the high emitted noise levels.

4. Conclusion and Recommendations

The results of this study indicated that the workers at the two factories of Dakhlia Sugar &Refining Company were exposed to higher noise levels than the worker of Nile Sugar and Alexandria Sugar companies .this due to many reasons, including the exposure period to 12 hours per shift compared to 8 hours for other two companies. The sound pressure level measured in the old plant is higher than the new plant; due to the old machines and the poor

 \sim



maintenance. In Dakhlia Sugar &Refining Company, it was designed steel cover in boiler soot blower which absorbs the sound pressure levels but it has not been implemented yet.

Several control measures are suggested to decrease the noise levels such as designing, fabricating and using quieter machines to replace the noisy ones. Also, proper lubrication, better maintenance of machines, installing sound proof chambers in noisy machines, guarding the parts with sound-absorbing materials are also effective methods of noise control. Reducing the noise produced from a vibrating machine can be achieved by vibration damping i.e. making a layer of damping material (rubber). Using silencers is also effective methods to control noise from automobiles, ducts, exhausts etc. and convey systems with ends opening into the atmosphere and using glass wool or mineral wool covered with a sheet of perforated metal for the purpose of mechanical protection.

References

- ACGIH: 2000, 'Threshold Limit Values for Chemical Substances and Physical Agents and Biological.
- Exposure Indices', American Conference of Governmental Industrial Hygienists, Cincinnati, Ohio, U.S.A.
- Al-Idrisi, M., Jamil, A. T. M., Al-Jifry, M. S., Jifri, M. A. and Erturk, F.: 1990, 'Evaluation of noise stresses in Jeddah industrial estate', J. Environ. Sci. Health A 25(8) 873–896.
- **B&K: 1978,** Application Manual for Acoustic Noise Equipment, Bruel and Kjaer, Naermark, Denmark.
- **B&K: 1982,** *Noise Control: Principles and Practice*, Bruel and Kjaer, Naerum, Denmark.
- Bies, D. A. and Hansen, C. H.: 1985, *Engineering Noise Control*, Chapman and Hall, London.
- Van deer poel, H.Schiweek, T.Schwartz "Sugar technology beet and cane sugar manufacture ", 4thed. Verlag Dr.Albert.b.k.c, Berlin 1998.

- C.H.I version. Revised by D.L.Stewart, "beet Sugar technology", The Environment –noise ,pp. 673- PP 676", 3rd,Ed,USA,**1982.**
- A.M. Eslam, "Pollution problem of the times ", Series world of knowledge, Kuwait, 1990.
- Egyptian Environmental Law No 4; 1994.
- European Environment Agency, Noise Inventory; Guidebook, 2005.
- **El Nagreedy Essam, 2011**," Air control pollution from beet sugar factories", Master Degree, Thesis presented to Sugar Technology Research Institute, Assiut University.
- **Unified Labor Law No.12 of 2003** fifth book Occupational health and safety and secure work environment.
- Environment Protection Agency, "Noise pollution ", 2013.
- WHO, world health organization, "Noise pollution ".2013.
- International Labor Organization (ILO), Reports on Occupational Safety and Health, **2001**.
- Noweir, M. H., Moslehi, M., Hussein, M. and Nofal, L: 1985b, 'Noise exposure as related to no auditory health conditions among Egyptian textile workers', Bull, H. Inst. Publ. Health 15, 53–76(Suppl.)
- OSHA (1981): 1986, 'Final Regulatory Analysis for the Hearing Conservation Amendment. Reported in Noise Induced Loss of Hearing', Morbidity and Mortality Weekly Report, 28 March, Vol. 35, No. 12, PHS, U.S. Department of Health and Human Services.
- Egyptian standard specifications No 358 / 2005 and European standard specifications for white sugar production.
- **World Bank, 1995**."Industerial pollution prevention and Abatement ;sugar Manufacturing "Draft Technical Back Document. Environment Department ,Washington ,D.C.



- Assessment and Control of Noise Pollution in Mining Industry, Proceedings of National Seminar held by Institution of Engineers at Madras, **1989**.
- Environmental Noise Pollution and its Control, Proceedings of Specialist Course, Institution of Engineers, Roorkee, India 1992.
- Industrial Safety and Pollution Control Handbook, Associate (Data) Publishers Pvt., Secunderabad, **1991ed**.
- Sugar world magazine, sugar integrated industry company Egyptian, SIIC, **2016**.
- **El Nagreedy Essam, 2018**'' Noise pollution: Assing and control in beet sugar industries", the 9th Int. Conf. Develop. and the Env. in the Arab world, Assiut university. Egypt.



الملخص العربي

التحكم في التلوث الضوضائي الناتج من مصانع سكر البنجر وكيفية الحد منه

عصام عبد الفتاح أبو زيد النجريدي 1 محمد أبو القاسم محمد 2 رجب السيد ربيعي 2

¹ مصانع شركة الدقهلية لصناعة وتكرير السكر. 2 كلية الهندسة .قسم الفلزات والتعدين. جامعة أسيوط.

يهدف هذا البحث الى التحكم فى التلوث الضوضائى الناتج عن صناعة بنجر السكر واستحداث طرق للحد منه و كذلك عمل حماية للعاملين فى مصانع سكر البنجر حيث تم اجراء قياسات ميدانية لأربعة مصانع هى مصنعى شركة الدقهلية لصناعة وتكرير السكر ومصنع شركة النيل للسكر ومصنع شركة الإسكندرية للسكر. أجريت الدراسة خلال موسم 2017 وموسم 2018م. حيث تم قياس مستويات ضغط الصوت (SPL) للمصادرة مستوى الضوضاء المكافئ و فقًا لتوصبة ISO.

وأظهرت النتائج أن مستوى الضغط الصوتى تجاوز الحدود الوطنية المنصوص عليها في قانون البيئة المصري رقم 94/4. كان الحد الأقصى ل SPL110 ديسيبل عند منفاخ سوائل المرجل وكانت القيمة الدنيا ل SPL78 ديسيبل. فى مصنع السكر القديم فى بلقاس ، وجد أن الحد الأقصى ل SPL يصل إلى 112 ديسيبل عند منفاخ السخام ،وكان الحد الأدنى للقيمة 38 ديسيبل فى الملحن الهوائى. بينما فى مصانع الاسكندرية للسكر والنيل للسكر تكون القياسات فى الحدود المسموح بها ويرجع ذلك لتطبيق تلك المصانع لساعات العمل 8 ساعات بلقاس وهو ما يفسر عدم وجود حالات ضعف السمع فى شركتى الاسكندرية والنيل للسكر بينما تبلغ بينما تبلغ 30 حالات فى مصنع سكر من الضوضاء المادرة واما الدقهلية للسكر فتبلغ ساعات العمل 2 ساعات بلقاس وهو ما يفسر عدم وجود حالات ضعف السمع فى شركتى الاسكندرية والنيل للسكر بينما تبلغ بينما تبلغ 6 حالات فى مصنع سكر بلقاس القديم. من الضوضاء الصادرة ولابد من وجود تدابير ضرورية للحد من الضوضاء من الضوضاء الصادرة ولابد من وجود تدابير ضرورية للحد من الضوضاء