RESPONSE OF SPEARMINT (Mentha viridis L.) AND GERANIUM (Pelargonium graveolens l herit, ait) PLANTS TO DIFFERENT WEED CONTROL PRACTICES

(Received: 28.11.2017)

By

A.M. Fadlallah , S.M.M. Salem * and I.E. Soliman

Weed Research central laboratory, and * Horticulture Research Institute, Agriculture Research Center, Giza, Egypt

ABSTRACT

Four field experiments were conducted at the experimental farm of Medicinal and Aromatic Plants Research Department, El-kanater El-khairia Qalubia Governorate and Horticulture Res. Institute, Agric., Res., Center, Giza, Egypt, during two successive seasons (2014-2015 and 2015-2016) including two studies on controlling weeds in spearmint and geranium plants. The objective of this work was to determine the efficacy of some weed control treatments (herbicides and physical methods) on weed control and yield productivity and quality of spearmint (*Mentha viridis* L.) and geranium (*Pelargonium graveolens* L. *Herit Ait*.) plants. The first study aimed to determine the effect of six weed control treatments (Anmex, 2.5 L/fed. stomp, 1.7 L/Fed. Roal, 750 cm³/Fed. ,Select super, 0.5 L/Fed., hand hoeing and control treatment (untrested) on weeds and spearmint yield's components (herb fresh and oil).

The results showed that the density of broad weeds in the standard treatment was estimated as 0.97 & 0.45 Ton/Fed. while the annual density of weeds was 0.43 & 0.24 Ton/Fed. in the two seasons of 2014 & 2015 respectively, the best treatments for weed control were under the conditions of the experiment, the Stomp extra with a rate of 1.7 L/Fed. where the least dry weight was given to broad grass and narrow leaves, all with an increase in vegetative growth (plant high - number of branchesfresh weight and the oil yield of spearmint plant), also the treatment resulted from a Roal of 750 cm³/Fed. gave the highest percentage in the compound Carvone in spearmint oil . In the second study six weed control treatments were conducted in the Geranium yield : Stomp extra with a rate 1.7 L/Fed. , Roal at 750 cm³/Fed. and Select super at 0.5 L/Fed. coverage with black plastic, three times hand hoeing and control treatment (untreated treatment) to study their effected on weeds and vegetative growth (plant height – number of branches – fresh weight and percentage of volatile oil components) .The results indicted that the density of broad weeds in the standard treatment was estimated at 0.75 & 0.70 Ton/Fed., while the annual density of weeds was 0.43 & 0.3 Ton/Fed. for the two seasons 2014/2015 and 2015/2016 respectively and the addition of Stomp extra by 1.7 L/Fed. casued reduction in the dry weight of the annual grass and the highest values in the vegetative growth and oil yield, while the treatment with a Roal of 750 cm3/Fed. was the highest percentage in the compound Geraniol the main compound of the oil of Geranium. By analyzing the Spearmint and Geranium plants there was no residual effect of herbicides under the two studies . The economic analysis indicated that the economic feasibility of these treatments in terms of expected returns and farmers revenue by the Egyptian pounds.From the results it could be concluded that by using Stomp extra at 1.7 L/Fed. in controlling the annual weeds in Spearmint and Geranium plants, it gave the highest value in oil yield and vegetative growth and no residues were detected in fresh herbs of Spearmint and Geranium and also mulching with black plastic sheets as a natural substitutes for weed control instead of the herbicides.

Key words: Controlling weeds, (Spearmint & Geranium) plants, herbicides, residual.

1. INTRODUCTION

Spearmint and geranium are considered as two of the most important medicinal and aromatic plants grown in Egypt for local consumption processing and exportation. In 2015, the cultivated area of spearmint and geranium reached 6448 and 4880 faddans producing an average of 20.63 and 21.37 ton of herbs/faddan, respectively (Egyptian Ministry of

Agric, 2015). The demand and production for medicinal plants as natural products and recombinant proteins for medicinal purpose have substantially increased in the world market over the last decades. (Anonymous, 2012). These herbal plants are very weak competitors to weeds and there is a need to control these weeds by physical or mechanical methods to be free of herbicides residues. Among selective herbicides that can be used in these two crops are oxyfluorfen as pre-emergence (pre-em) herbicide. It gives very good weed control and when followed later in the season by sethoxydim or fluazifop-butyl also gives excellent weed control up to harvest. Meanwhile oxyfluorfen when applied as emergence, it causes phytotoxicty and becomes more so when applied as post-em. In spearmint, oxyfluorfen at 1 lb *a.i.*/acre, applied during the dormant period, was well tolerated during the growing seasons (Romanowski et al., 1980). Pendimethalin at 4.0 1/ha, metolachlor at 1.0 1/ha and oxadiargyl at 0.5 kg/ha effectively controlled the weeds with no adverse effect on the raspberry plants (Rankova and Koumanov, 2004). The use of natural method by soil mulching as application of paddy straw mulch increased the herb and essential oil yields in geranium by 23% and 27% respectively, over the unmulched control at planted crops harvest (Muni and Roy,2003). Unrestricted weed growth significantly reduced geranium oil yield, by 61.6 and 70.6% in 1999 respectively. 2000. Pre-emergence and application of pendimethalin (0.75-1.00 kg/ha) or oxyfluorfen (0.25 kg/ha), successive handweeding, hoeing, and mulching and three handweeding were highly effective in reducing weed density and dry weight and gave oil yield comparable to the weed-free check. Application of oxyfluorfen (0.15 or 0.20 kg/ha) and pendimethalin (0.50 kg/ha) were less effective in controlling the weed species in geranium (Kothari et al., 2002). Mulch removal in May and July led to a significant increase of summer annual weeds, especially Cyperus sp. and lindernia sp (Mineta et al., 1997). Successful control of weeds with terbacil when used as a pre-emergence herbicide in Japanese mint. Wallia et al., (1980) and Katoch et al., 1982 observed that terbacil at 1.5 kg product/ha preemergence, effectively controlled both the dicot

and monocot weeds in the first harvest, but thereafter weeding at 40 days intervals was most effective for yield and herb oil. Bernsier and Gallotte, (1989) reported that terbacil and bentazon are registered for pre-emergent and post-emergent use, respectively, on both Peppermint and spearmint in the USA.(El-Masry et al., (1989) reported no change in oil composition after the post-emergence application of bentazon and graminol. On the other hand, literature on weed control in medicinal plants is found very scarcely. Currently, there are no recommended herbicides nor alternative physical methods to overcome the common weeds associated with spearmint and geranium. Thus the aim of the present study was to evaluate some promising herbicides and physical methods for controling weeds and to increase the quality and quantity of these medicinal and aromatic plants.

2. MATERIALS AND METHODS

Four field experiments were carried out in clay soil at the experimental farm of Medicinal and Aromatic Plants Research Department, Horticulture Research Institute, Agriculture Research Center, El-Kanater El-Khiria, Qalubia Governorate, Egypt during the period from 2014 to 2016 seasons. The objective of the study was to evaluate weed control treatments on the productivity and quality of spearmint (1st and 2nd experiments) and geranium (3rd and 4th experiments).

The main experiment and the chemical properties of the tested soil were determined according to Jackson (1967) and Piper (1950) and presented in Table (1).

Each experiment of spearmint consisted of six weed control treatments as follows:

- Oxyfluorfen (2-chloro -1- (3- ethoxy -4nitrophenooxy) 4- (trifluoromethyl) benzene known commercially as Roal 24% EC, was applied at 750cm³ liter/fed. as pretransplanting.
- 2- Clethodim (≠) -2- [1-(ethoxyimino) butyl] 5- [2-(ethylthio) propyl] -3-hydroxy -2-cyclohexen -1- one (i)e, known commercially as Select super 12.5% EC, was applied at 500 cm3 liter/fed. after one month from transplanting.

	Particle size distribution										
Sand %Silt %Clay %Soil TextureOrganic matter %											
2	9.2	16	5.5	543 Clay		2.1					
	Soluble ions (mmolc L ⁻¹)										
SO4 ²⁻	CI	HCO ³⁻	CO ₃ ²⁻	\mathbf{K}^+	Na^+	Mg^{2+}	Ca ²⁺	Ec; ds/m	pH (1:2.5)	CaCO ₃	
43.2	7.25	0.55	0.00	3.00	8.2	14.1	25.7	4.8	8.01	3.56	

 Table (1): Physical and chemical analyses of the soil of spearmint and geranium experiments at (0-30 cm.) depth in 2014 season.

- 3-Pendimethalin (N-(1-ethylpropyl)-3,4 dimethyl-2,6-dinitrobenzenamin) known commercially as Stomp extra 45.5% CS was applied at rate 1.7 liter/fed. as pretransplanting.
- 4-Butralin(4-(1,1-dimethylethyl)-N-(1-

methylpropyl) -2,6-dinitrobenzenamin) known commercially as Amex 48% EC was applied at rate 2.5 liter/fed. as pretransplanting for first and second experiments (spearmint).

- 5- Hand hoeing three times with 15 days intervals, which begins after one month from transplanting.
- 6- Unweeded check (control)

In the first season (2014-2015), spearmint cuttings were planted on March 24^{th} and spaced at 25cm. The plants were harvested on July 7^{th} and October 15^{th} for the first and second cuts, respectively.

In the second season (2015-2016), spearmint was planted on March 30th and the plants were harvested on July 7th and October 8th for the first and second cuts, respectively.

2.1. geranium experiments

Each experiment of geranium consisted of six weed control treatments as follows:

- 1- Oxyfluorfen, commercially known as Roal 24% EC, was applied at 750 cm³ liter/fed. as pre-transplanting.
- 2- Clethodim, commercially known as Select super 12.5% EC, was applied at 500 cm³ liter/fed. after one month from transplanting.
- 3- Pendimethalin, commercially known as Stomp extra 45.5% CS applied at rate 1.7 liter/fed. as pre-transplanting.
- 4- Mulching with one layer of black plastic sheets 80 U diameter.
- 5- Hand hoeing three times with 15 days intervals, beginning 1 month after transplanting.
- 6- Unweeded check (control).

In the first season (2014-2015), terminal cuttings of geranium were planted on November 11th and spaced at 25cm. The plants were harvested on May 16th and October 4th for the first and second cuts, respectively.

In the second season, geranium cuttings were transplanted on November 10^{th} . The plants were harvested on May 20^{th} and October 4^{th} for the first and second cuts, respectively.

The treatments of spearmint and geranium experiments were arranged in a randomized complete block design with four replicate according to Gomez and Gomez (1984). The plot area was 10.5 m^2 (3.5m length \times 3m width). The agriculture practices *i.e.*, fertilization; irrigations; pest and diseases control were managed in accordance with the local recommendation for both crops. The soil texture of the experiment sites was clay in these two field experiments. The collected data on the two crops were recorded as follows:

2.1.1.Weed characters

Weeds were hand pulled at random from one square meter from of all the plots of spearmint and geranium at 15 days from last treatment, classified into three categories (grassy, broad-leaved and total weeds) and dried in an oven at 70 °C until constant weight then the dried weeds were weighed. Weeds control was evaluated in the form of percentage reduction (R%) in the dry weight of each individual species of weeds as well as the total weeds. Percentage reduction (R%) was calculated according to Topps and Wain (1957) formula as R% = (A-B) / A*100

Where: A= the dry weight of weeds in the control.

B = the dry weight of weeds in the treated plot.

2.1.2.Growth characters and yield components

At the harvest time, samples of spearmint and geranium plants were randomly collected from each plot to study the following characters:

1- Plant height (cm).

2- Number of branches/plant.

A.M. Fadlallah et al.,....

3- Herb fresh weight (g/plant) of aerial parts.

4- Yield of fresh herb/fed. was calculated according to plant fresh weight for plant \times 25000 (No. of plants/fed).

5- Volatile oil percentage was determined in fresh herb according to the British Pharmacopoeia (1963).

6- Volatile oil yield (ml/plant) = herb fresh weight per plant \times oil % in fresh herb.

7- Oil yield/ fed. was calculated by multiplying oil yield g/plant \times 25000 (No. of plants/fed.).

2.1.3 Oil constituents of spearmint and geranium

Oil samples of the two corps used in this investigation were obtained using steam distillation in the second cut of the second season (Guenther 1961) and analyzed using Gas liquid Chromatography(GLC), to determine their constituents according the methods described by Bunzen *et al.* (1969) and Hoftman (1967).

2.1.4. Herbicides residues

The herbicides residues of Amex, Stomp, Roal and Select super in fresh herb were analyzed by GLC according to Nguyen *et.al.* (2008).

2.1.5. Economic feasibility of weed control in both crops (spearmint and geranium)

Economic evaluation due to weed control treatments was calculated according to Heady and Dillon (1961) as follows :

Gross income = yield of oil/fed(kg) \times price of kg oil.

Gross margin = gross income - total cost.

Benefit / cost ratio = gross income / total cost.

2.1.6.Statistical analysis:

Mean values of each experiment were subject to the analysis of variance to test the significance as described by Gomez and Gomez (1984). Duncan means separation test and correlation were detected by using Mstat C ver.4 software.

3. RESULTS AND DISCUSSIONS

3.1. Effect of weed control treatments on weeds and spearmint yield and its components.

3.1.1. On weeds

The existed weed flora species in the experimental field during 2014 and 2015 seasons were Amaranthus viridis, Partulaca olracea, Bidens bipinnata, Ammi majus, Capsella bursa-pastoris, Euphorbia geniculate and Rumex dentatus as annual broad leaf weeds with infestation rates 0.97 and 0.45 ton dry weight ./fed in the first and the second seasons, respectively and Seratia viridis, Digitatria sanguinalis. Echinochloa colonum and Phalris minor as annual grassy weeds with infestations rates 0.43 and 0.24 ton dry weight ./fed. in both seasons, respectively.

Results in Table (2) showed significant decreases in the dry weight of the two categories of annual weeds as mentioned above by all weed control treatments in both seasons. The effectiveness of the weed control treatments on reducing the dry weight of the broadleaf weed, grassy weeds and their total could be arranged in a descending order as follows: Stomp at 1.7 l/fed by 93.9, 89.9 and 92.7%, respectively; Amex at 2, .5 l/fed by 93.9, 89.5 92.6%, respectively; Roal at 750 cm³/fed by 93.4, 89.2 and 92.1%,

Table (2); Effect of weed control treatments on dry weight of grassy, broad leaf and their total g/m² during 2014 and 2015 seasons.

Seasons			2014	4			2015					
	The	dry weig	ght of the	annual	weeds (g	/ m)	The dry weight of the annual weeds (g/m)					
Weed control treatments Rate/fed	Grassy weeds	Reduction %	Broad leaf weeds	Reduction %	Total Weeds	Reduction %	Grassy weeds	Reduction %	Broad leaf weeds	Reduction %	Total Weeds	Reduction %
Roal at 750 cm ³	11.0b	89.2	15.3b	93.4	26.3c	92.1	5.3bc	90.8	8.7b	91.8	14.0e	91.4
Select at 500 cm ³	5.7c	94.4	225.3a	0.03	231.0b	30.7	4.7c	91.9	99.0a	0.07	103.7b	36.8
Stomp at 1.7 1	10.3b	89.9	14.0b	93.9	24.3c	92.7	4.7c	91.9	8.7b	91.8	13.4c	91.9
Amex at 2.5 1	10.7b	89.5	14.0b	93.9	24.7c	92.6	5.3bc	90.8	8.3b	92.2	13.6c	91.7
Hoeing three times	11.3b	88.9	16.0b	93.1	27.3c	91.8	5.7b	90.2	9.7b	90.9	15.4c	90.7
Control	102.0a	-	231.3a	-	333.3a	-	57.7a	-	106.3a	-	164.0a	-

respectively; hand hoeing at three times by 93.1, 88.9 and 91, 3.7%, respectively, and Select at $500 \text{ cm}^3/\text{fed}$ by 0.03, 94.4 and 30.7%, respectively, compared to the untreated check in the first season. Similar results were obtained in the second season. Where the dry weight of broadleaf weeds, grasses and their total reached 91.8, 91.9 and 91.9%, respectively, by Stomp extra at 1.7 l/fed.; 92.2, 90.8 and 91.7% respectively by Amex at 2.5 l/fed.; 91.8, 90.8 and 91.4 respectively, by Roal at 750 cm³/fed.; 90.9, 90.2 and 90.7%, respectively, by hand hoeing at three times and 0.07, 91.9 and 36.8%, respectively, by Select super at 500 cm³/fed. Compared to the untreated control. Romanowski et al. (1980) found that Pendimethalin at 4.0 l/ha effectively controlled weeds without adverse effect on the raspberry plants.

3.1.2.Growth characters and yield of spearmint.

The growth of spearmint plants positively responded to weed control treatments. Thus, the values of plants height (cm), branches No. and fresh weight (gm/plant) increased due to weed control treatments (Table 3). The highest increase in this respect was noticed in the case of Stomp at 1.7 l/fed. where the values were 58.3, 50.0cm, 20.0, 18.3 branches/plant, 193.6, 172.6gm/plant, 4.84 and 4.32 ton/fed. for plant height, branches No., fresh weight gm/plant and herb yield ton/fed in the 1^{st} and 2^{nd} cut for the first season respectively, the highest response of spearmint growth after Stomp application was followed by Roal at 750 cm³/fed. On the other hand, the least growth was in the case of the control plants (untreated with any weed control method).

The same trend was evident in the 2^{nd} season as indicated in (Table) 3. The application of Stomp at 1.7 l/fed gave the best result for spearmint growth. In the 1^{st} and the 2^{nd} cut in the second season. This treatment induced the highest growth in terms of plant height, branches No., fresh weight gm/plant and yield of fresh herb/fed.

The values were 86.3, 67cm, 19.7, 18.7 branches/plant, 294, 271 gm/plant, 7.35 and 6.80 ton/fed for the 1^{st} and the 2^{nd} cut respectively. Also, the annual herb yield recorded the highest values in this respect 9.16 and 14.15 ton/fed in the 1^{st} and the 2^{nd} season respectively.

As indicated previously in the 1st season, Roal also gave high response followed the Stomp treatment with regard the spearmint growth. The recorded values were 84, 63.3cm, 17.7, 16.3 branches/plant, 272, 256 gm/plant, 6.80 and 6.40 ton/fed. In the 1^{st} and the 2^{nd} cut respectively, Also, the control (untreated plants) gave the least growth as tabulated in (Table 3).

3.2.3. Essential oil of spearmint

It was noticed that spearmint essential oil production was enhanced by weed control treatments (Table) 4. This enhancement hold true in the two seasons. Stomp application was found to be the effective treatment in this respect. So, the values of the essential oil content (%), yield (ml/plant), and yield oil l/fed. recorded a significant increase due to Stomp application, in comparison with the untreated plants (control). The recorded values of Stomp treatment in the 1^{st} and the 2^{nd} cut in the first season were0.45,0.33%,0.87,0.56ml/plant, 21.75 and 14 l/fed.

The results of the 1st season were confirmed in the 2nd season. Accordingly, Stomp treatment gave the best results in the 1st and the 2nd cut as shown in Table (4). The highest essential oil content, oil yield ml/plant and yield per fed. were recorded in case of Stomp treatment. The values were 0.37, 0.29%, 1.1, 0.79 ml/plant, 27.50 and 19.75 l/fed. The annual yield of essential oil of spearmint plants showed the same trend *i.e.* Stomp treatment producted the highest oil yield in the two seasons 35.75 and 47.25 L/fed., respectively.

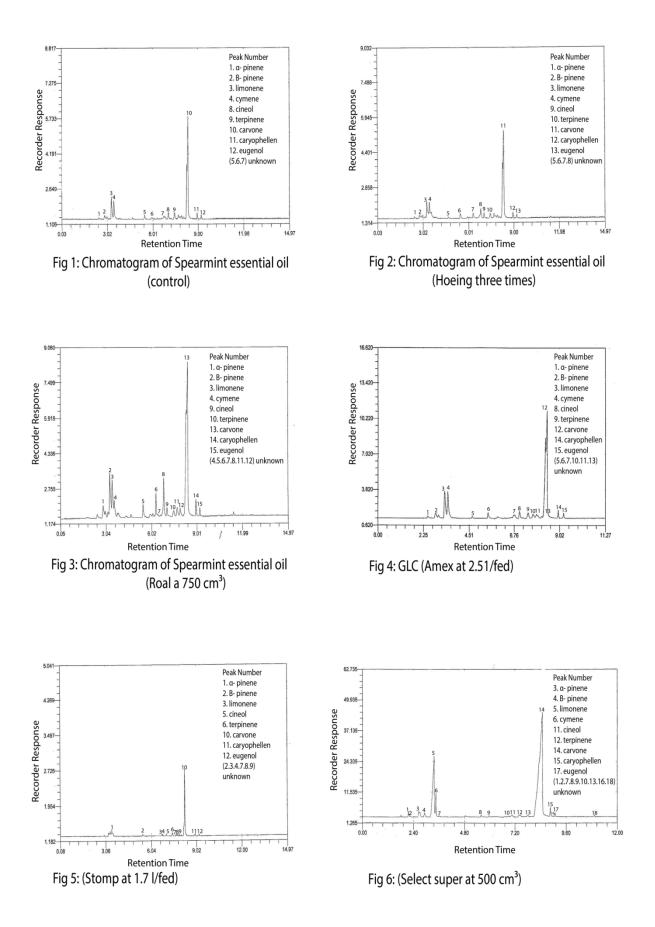
The least record was obtained in the case of the control plants.

3.1.4. Chemical composition of spearmint essential oil

Volatile oil samples were taken from the oil obtained in the 2^{nd} cut of the second season and analyzed using gas liquid chromatography (GLC), to determine the oil components *i.e.* α , β pinene, Limonene, Cymene, Cineol, Terpinene, Carvone, β -caryophyllene an Eugenol, as shown in Table (5) and Figs (1-6). Actually, Carvone was the main component of spearmint essential oil, its presence in the oil is Limonene dependent, so the obtained results showed that the application of Roal at 750 $\text{cm}^3/\text{fed.}$ gave the highest percentage of Carvone (71.22 %) while Limonene was absent. On the other hand the lowest percentage of Carvone(49.08 %) was obtained in case of Amex at 2.5 l/fed, whereas, the Limonene content attained(10.52 %) due to this treatment.

3.1.5. Residues analysis

From Figs (7-14) and Table (6) the Gas Liquid Chromatography showed no signal to the



Characteristics					2014-20	15 Season					
Weed Control	Plant l (ci	height m)	No. branche		Herb fr	esh yield g	m/plant	Herbage yield fed. (ton/fed)			
Treatments rate/fed	1 st cut	2 nd cut	1 st cut	2 nd cut	1 st cut	2 nd cut	Total	1 st cut	2 nd cut	Total	
Roal at 750 cm^3	52.0b	48.0d	17.7b	16.7c	173.7b	155.5b	329.2b	4.34b	3.89a	8.19b	
Select super at 500 cm ³	43.7c	36.7e	17.3c	14.0d	56.0e	53.7d	109.7e	1.40e	1.34c	2.74e	
Stomp at 1.7 1	58.3a	50.0a	20.0a	18.3a	193.6a	172.6a	366.2a	4.84a	4.32a	9.16a	
Amex at 2.5 l	50.7b	46.0b	18.7b	17.0b	117.6d	114.4c	232.0c	2.94d	2.86b	5.80d	
Hoeing three times	50.0b	43.0c	16.7c	15.7c	125.7c	117.3c	243.0d	3.14c	2.93b	6.07c	
Control	35.0d	33.0f	13.0d	12.7e	33.0f	30.1e	63.1f	0.83f	0.75d	1.64f	
					2015-20	16 season					
Roal at 750 cm^3	84.0b	63.3b	17.7bc	16.3b	272.0b	256.1b	528.1b	6.80b	6.40b	13.2b	
Select super at 500 cm ³	72.0d	56.3d	18.0b	13.3d	239.1e	196.8e	435.9e	5.98e	4.92e	10.9e	
Stomp at 1.71	86.3a	67.0a	19.7a	18.7a	294.1a	271.9a	566.0a	7.35a	6.80a	14.15a	
Amex at 2.5 l	83.3b	61.3c	18.0b	14.0c	247.0d	238.6c	485.6c	6.18d	5.97c	12.15c	
Hoenig three times	78.0c	58.0d	17.0c	13.3d	262.5c	200.9d	463.4d	6.56c	5.02d	11.58d	
Control	50.7d	40.3e	10.3d	10.0e	45.5f	43.7f	89.2f	1.11f	1.05f	2.16f	

 Table (3): Effect of weed control treatments on growth characters and yield of spearmint during 2014-2015 and 2015-2016.

Table (4): Effect of weed control treatments on essential oil of spearmint during 2014 and 2015 seasons.

Characteristics				2014-2	2015 Season	0			
Weed Control	Volatile	e oil %	Volatile	e oil yield (ml/plant)	yield oil (l/fed)			
Treatments rate/fed	1 st cut	2 nd cut	1 st cut	2 nd cut	Total	1 st cut	2 nd cut	Total	
Roal at 750 cm ³	0.33b	0.3a	0.57b	0.47b	1.04b	14.25b	10.0b	26.0b	
Select super at 500 cm ³	0.33b	0.3b	0.18d	0.17d	0.35d	4.58d	4.25d	8.75d	
Stomp at 1.71	0.45a	0.33a	0.87a	0.56a	1.43a	21.75a	14.0a	35.75a	
Amex at 2.5 l	0.32bc	0.27c	0.38c	0.31b	0.69c	9.5c	7.75c	17.25c	
Hoeing three times	0.31c	0.25c	0.39c	0.29c	0.68c	9.75c	7.25c	17.0c	
Control	0.29d	0.25c	0.09e	0.07d	016e	2.25e	1.75e	4.0e	
				2015-2	2016 season				
Roal at 750 cm ³	0.35a	0.29a	0.96b	0.75a	1.71b	24.00b	18.75a	42.75b	
Select super at 500 cm ³	0.33b	0.24b	0.79d	0.49c	1.28d	19.75d	12.25c	32.00e	
Stomp at 1.71	0.37a	0.29a	1.1a	0.79a	1.89a	27.50a	19.75a	47.25a	
Amex at 2.5 1	0.37a	0.29a	0.9bc	0.68b	1.58c	22.50c	17.00b	39.50c	
Hoenig three times	0.33b	0.25b	0.88c	0.50c	1.38d	22.00c	12.50c	34.50d	
Control	0.29c	0.21c	0.10e	0.08d	0.18e	2.5e	2.00d	4.5f	

four herbicides used (not detected). These four herbicides (Butralin, Pendimethalin, Oxyfluorfen and Clethodim) were degraded in the spearmint plants and the GLC coul not read any values. The residues level of the four herbicides depended on the nature of plant. Moreover, some herbicides were rapidly degraded in the open field by sunlight and its stability in the soil having many species of microorganisms and different levels of acidity and alkalinity in addition the hoeing of the soil.

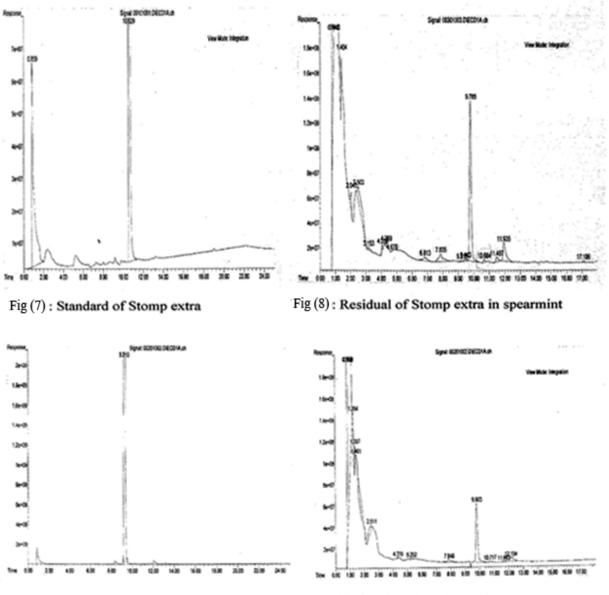


Fig (9): Standard of Amex

Fig (10): Residual of Amex in spearmint

Weed Control Treatments rate/fed	α-pinene	β-pinene	Limonene	Cymene	Cineol	Terpinene	Carvone	β- caryophyllene	Eugenol
Roal at 750 cm ³	-	-	-	0.49	4.73	4.78	71.22	2.63	2.54
Select super at 500 cm ³	1.78	0.92	18.35	3.48	0.66	0.81	69.52	1.39	0.64
Stomp at 1.7 l	0.95	3.52	10.32	11.11	2.71	2.43	55.7	1.61	1.27
Amex at 2.5 1	-	4.38	10.52	6.7	1.48	1.55	49.08	2.28	1.14
Hoeing three times	0.95	3.47	7.85	14.04	5.97	2.59	52.33	2.3	2.45
Control	0.85	3.48	9.49	9.68	3.16	9	53.57	2.29	2.02

Table (5): Chemical composition of oil in spearmint as affected by weed control treatments.

Herbicides name	Residual (ppm)	Max. Residue Level [mg/kg]
Pendimethalin	ND	0.005
Butralin	ND	0.02
Oxyflorfen	ND	0.3
Clethodim	ND	0.02

Table (6): Calibration of butralin, pendimethalin, and Oxyfluorfen and Clethodim parameters:

ND = Not detected

3.1.6. Determination of economics for weed control in the spearmint plants

Data in Table (7) show that the total cost of the weeded check was3.59 and 3.70 thS L.E. in 2014 and 2015 seasons, respectively, which is considered the fixed cost (land preparation, transplantation fertilization irrigation, insect control, harvesting and transportation), in addition; to the cost of the treatments on the others. In both seasons, Stomp at 1.7 l/fed. gave the highest values of gross income, net benefit

It is notable from the data in Table (8) that the infestation rate for the whole season recorded (0.43 and 0.75 ton/fed.) and (0.3 and 0.7 ton/fed.) of the dry weight for grasses, broad leaf weeds. respectively. in both seasons approximately. Table (8) shows the means of dry weight of grassy, broadleaved and total annual weeds as affected by different herbicides and hand hoeing compared with the untreated treatment in both seasons. All herbicidal treatments and hand hoeing gave high significant reduction percentage on the dry weight of presented weeds in both seasons. Stomp extra at rate of 1.7 l/fed. reduced broad leaf, grassy and their total by 95.0 & 94.5 and 92.7%, respectively. The following treatments in the highest increasing percentage the previous respective characteristics were Roal at 750 by 92.2 & 91.9 and 92.1%, $cm^3/fed.$ respectively; Black plastic sheet by 90.4 & 88.7 and 89.8%, respectively; hand hoeing at three times by 89.1 & 87.7 and 88.6%, respectively, and Select super at 500 cm³ 26.1& 93.9 and 50.9%, respectively, compared to the untreated control in the first season. Similar results were obtained in the second season. The reduction in the dry wt. of broadleaf weeds, grasses and their

Seasons		2014-2	2015		2015-2016				
Weed control Treatments Rate/fed	Total cost Ths. L.E.	Gross income Ths L.E.	Net Benefit Ths L.E.	B/C	Total cost Ths. L.E.	Gross income Ths L.E.	Net Benefit Ths L.E.	B/C	
Roal at 750 cm^3	3.69	13.1	9.41	3.58	3.8	21.38	17.58	5.62	
Select super at 500 cm ³	3.72	4.38	0.66	1.18	3.83	16.0	12.17	4.18	
Stomp at 1.7 1	3.85	17.88	14.03	4.69	3.96	23.63	19.67	5.97	
Amex at 2.5 1	4.02	8.63	4.61	2.15	4.13	19.15	15.62	4.66	
Hoeing three times	4.19	8.5	4.31	2.03	4.3	17.25	12.95	4.01	
Control	3.59	2.00	-1.59	0.58	3.7	2.25	-1.45	0.61	

 Table (7): Determination of economics for weed control in the spearmint plants:

and the percentage of benefit/cost by 17.88 & 14.03 thS LE and 4.69% and 23.63 & 19.67 thS LE and 5.97% respectively, in the first and second seasons Roal at 750 cm³/fed. was the following treatment which increasing the respective previous economic values by 13.1 & 9.41 thS and 3.58% and 21.38 & 17.58 thS LE and 5.62%, respectively, in both seasons. Whilst, the rest treatments *i.e*, Amex at 2.5 l/fed. hand hoeing three times and Select super at 500 cm³/fed. were still superior of the previous economic value compared to unweeded check. **3.2. Effect of weed control treatments on**

weeds and geranium yield and its components 3.2.1. On weeds total reached 94.6, 90.6 and 93.4%, respectively, by Stomp extra at 1.71/fed.; 94.4 & 90.6 and 93.3%, respectively by Roal at 750 cm³/fed.; 90.5 & 90.0 and 90.4, respectively, by black plastic sheet, 90.9 & 85 and 89.1%, respectively, by hand hoeing at three times and 12.9, 89.6 and 35.8%, respectively, by Select super at 500 cm³/fed. compared to the untreated control. These results agree with (Kothari *et al.*, 2002) who found that pre emergence application of pendimethalin (0.75-1.00 kg/ha) or oxyfluorfen (0.25 kg/ha), successive hand-weeding, hoeing, and mulching and three hand-weeding were highly effective in reducing weed density and dry weight and pendimethalin (0.50 kg/ha) were

Seasons			201	4			2015						
	The o	lry wei	ight of the	annual	weeds (g/n	n)	The dry weight of the annual weeds (g/m)						
Weed control treatments Rate/fed	Grassy weeds	Reduction %	Broad leaf weeds	Reduction %	Total Weeds	Reduction %	Grassy weeds	Reduction %	Broad leaf weeds	Reduction %	Total Weeds	Reduction %	
Roal at 750 cm ³	8.3CD	91.9	14.0C	s92.2	22.3DE	92.1	6.7C	90.6	9.3C	94.4	16.0D	93.3	
Select at 500 cm ³	6.3D	93.9	132.7B	26.1	139.0B	50.9	7.3C	89.6	146.0B	12.9	153.3B	35.8	
Stomp at 1.7 1	5.7D	94.5	9.0C	95.0	14.7E	94.8	6.7C	90.6	9.0C	94.6	15.7D	93.4	
Amex at 2.5 1	11.7BC	88.7	17.3C	90.4	29.0CD	89.8	7.0C	90.0	16.0C	90.5	23.0C	90.4	
Hoeing three times	12.7B	87.7	19.7C	89.1	32.4C	88.6	10.7B	85.0	15.3C	90.9	26.0C	89.1	
Control	103.3A	-	179.7A	-	283.0A	-	71.0 A	-	167.7A	-	238.7A	-	

Table (8)., Effect of weed control treatments in dry weight of grassy, broad leaf and total weed g/m² during 2014 and 2015 seasons.

less effective in controlling the weed species in geranium. Mineta *et al.* (1997) reported that mulch removal in May and July led to a significant increase of summer annual weeds, especially Cyperus sp.

3.2.2. Growth characters and yield of geranium

The growth of geranium plants positively responded to weed control treatments. thus, the values of plant height (cm), branches No. and fresh weight (gm/plant) increased due to weed control treatments. The highest increase in this respect was noticed in case of Stomp at 1.7 l/fed. Table (9). The values were 105, 79.7 cm, 12,14.3 branches/plant, 393.7, 365 gm/plant, 9.85 and 9.12 ton/fed. for plant height, branches No., fresh weight gm/plant and herb yield ton/fed. in the 1^{st} and the 2^{nd} cut for the first season respectively. The highest response of geranium growth after Stomp application was followed by Roal at 750 cm³/fed., on the other hand, the least growth was in the case of control plants (untreated with any weed control method).

The same trend was shown in the 2^{nd} season as emphasized in Table (9). The application of Stomp at 1.7 l/fed. gave the best results for geranium growth, in the 1^{st} and the 2^{nd} cut in the second season.

This treatment induced the highest growth in term of plant height, branches No., fresh weight gm/plant and yield of fresh herb/fed.

The values were 99.3, 93.7 cm, 10, 9.7, branches/plant, 651, 533 gm/plant, 16.28 and 13.33 ton/fed. for the 1^{st} and the 2^{nd} cut respectively.

As indicated previously in the first season, Roal gave also high response followed the Stomp treatment with regard the geranium growth and yield. The recorded values were 93.7, 92 cm, 9, 8.7 branches/plant, 540, 475 gm/plant, 13.5 and 11.88 ton/fed. in the 1^{st} and 2^{nd} cut respectively.

The highest annual fresh herb yield was obtained from stomp treatments with values of 18.97 and 29.61 ton/fed in the 1^{st} and the 2^{nd} season respectively.

Also, the control (untreated plants) gave the lowest growth as Table (9).

3.3. Essential oil of geranium plants

It is noticed that, geranium essential oil production was enhanced by weed control treatments. This enhancement holds true in the two seasons. Stomp application was found to be the effective treatment in this respect. So, the values of essential oil content, yield (ml/plant) and yield oil l/fed. recorded a significant increase due to Stomp application in comparison with the untreated plants (control).

The recorded values of Stomp treatments in the 1^{st} and the 2^{nd} cut in the first season were 0.18, 0.19%, 0.73, 0.71 ml/plant, 18.25 and 17.75 l/fed.

The results of the first season were confirmed in the second season. Accordingly, Stomp treatments gave the best results in the 1^{st} and the 2^{nd} cut as shown in Table (10).

The highest essential oil content, oil yield ml/plant and yield per fed. were recorded in case of Stomp treatments. The values were 0.17, 0.17%, 0.97, 0.71 ml/plant, 24.25 and 17.75 l/fed. the least record was obtained in the case of control plants. Also, the highest annual yield per.

Characteristics					2014/201	5 season				
Weed Control	Plant he	ight (cm)		. of es/plant	Herb fro	esh yield g	gm/plant	Herbage yield fed. (ton/fed)		
Treatments rate/fed	1 st cut	2 nd cut	1 st cut	2 nd cut	1 st cut	2 nd cut	Total	1 st cut	2 nd cut	Total
Roal at 750 cm ³	97.7b	73.7b	10.7ab	13.7ab	288.3b	265.6b	553.9b	7.21b	6.64b	13.85b
Select super at 500 cm ³	75.7d	61.7d	4.7c	11.0d	190.7e	167.7e	358.3e	4.77e	4.19e	8.96e
Stomp at 1.7 1	105.0a	79.7a	12.0a	14.3a	393.7a	365.0a	758.7a	9.85a	9.12a	18.97a
Black plastic sheet	79.0c	69.3c	9.0b	13.0b	265.3c	246.0c	511.3c	6.63c	6.15c	12.78c
Hoeing three times	77.3cd	62.3d	5.3c	12.0c	225.3d	196.3d	421.6d	5.63d	4.91d	10.54d
Control	75.3d	60.0e	8.0c	9.3e	150.0f	139.3f	289.3f	3.75f	3.48f	7.23f
					2015/201	6 season				
Roal at 750 cm ³	93.7b	92.0ab	9.0b	8.7b	540.0b	475.0b	1015.0b	13.5b	11.88b	25.38b
Select super at 500 cm ³	87.3c	83.0c	7.3c	3.7d	246.3e	197.3e	443.6e	6.16e	4.93e	11.09e
Stomp at 1.7 1	99.3a	93.7a	10.0a	9.7a	651.0a	533.3a	1184.3a	16.28a	13.33a	29.61a
Black plastic sheet	91.3b	90.3b	9.0b	8.3b	443.0c	397.0c	840.0c	11.08c	9.93c	21.01c
Hoeing three times	88.3c	84.3c	8.3b	7.0c	392.3d	323.0d	715.3d	9.81d	8.08d	17.89d
Control	55.0d	54.7d	4.7d	2.3e	158.0f	142.0f	300.0f	3.95f	3.55f	7.5f

 Table (9): Effect of weed control treatments on growth characters and yield of geranium during 2014/2015 and 2015/2016 seasons.

Table (10): Effect of weed control treatments on essential oil of geranium during 2014 and 2015 seasons.

Characteristics				season 2	2014/2015			
Weed Control Treatments	Volatil	e oil %	Volatile	oil yield (ml/plant)	yield oil (l/fed)		
rate/fed	1 st cut	2 nd cut	1 st cut	2 nd cut	Total	1 st cut	2 nd cut	Total
Roal at 750 cm^3	0.17ab	0.23ab	0.49a	0.61b	1.07b	15.00b	12.00b	27.00b
Select super at 500 cm ³	0.15b	0.17d	0.29bc	0.3c	0.59d	7.25c	7.50c	14.75c
Stomp at 1.7 1	0.18a	0.19c	0.73a	0.71a	1.44a	18.25a	17.75a	36.00a
Black plastic sheet	0.17a	0.23ab	0.57a	0.46b	1.03bc	14.25b	11.50b	25.75b
Hoeing three times	0.15b	0.27a	0.52ab	0.35c	0.87c	13.08b	8.75d	21.75b
Control	0.13c	0.13e	0.18c	0.2d	0.38e	4.5c	5.00e	9.5d
				season 2	2015/2016			
Roal at 750 cm^3	0.17a	0.17ab	0.93a	0.81a	1.74a	23.25a	20.25a	43.5a
Select super at 500 cm ³	0.15a	0.13c	0.37c	0.26c	0.63c	9.25c	6.5c	15.75c
Stomp at 1.7 l	0.17a	0.17ab	0.97a	0.71a	1.68a	24.25a	17.75a	42.00a
Black plastic sheet	0.15a	0.15b	0.67b	0.61b	1.28b	16.75b	15.25b	32.00b
Hoeing three times	0.17a	0.17a	0.67b	0.56b	1.23b	16.75b	14.00b	30.75b
Control	0.15a	0.13c	0.2d	0.15d	0.35d	5.00c	3.75d	8.75d

Weed Control Treatments rate/fed	a-pinene	p-cmene	Limonene	Linalool	Citronellol	Geranoil	Citroellyl gormate	Eugenol	β-caryphellen
Roal at 750 cm ³	3.36	3.05	5.74	6.3	21.89	38.27	10.66	2.38	1.48
Select super at 500 cm ³	3.42	4.4	5.26	7.47	21.23	34.6	10.09	2.75	2.66
Stomp at 1.71	3.47	3.11	5.8	6.08	22.95	35.92	10.92	2.66	2.15
Black plastic sheet	3.87	3.2	6.15	6.58	23.48	34.19	10.58	2.43	1.72
Hoeing three times	-	4.32	3.97	5.66	23.51	35.08	10.46	2.56	1.79
Control	2.39	2.51	5.76	5.98	22.19	35.2	11.38	3.08	2.46

Table (11): Chemical composition of geranium oil as affected by weed control treatments.

fed. was 36.0 l/fed in the 1^{st} season and 42 l/fed. in the 2^{nd} one, Table (10). However, Roal gave the highest oil yield in the 2^{nd} season only 43.5 l/fed.

3.3.1. Chemical composition of geranium essential oil

Volatile oil samples were taken from the oil obtained in the second cut of the second season and analyzed using gas liquid chromatography (GLC), to determine the oil components *i.e.* α -Pinene. β-Pinene, Limonene, Linalool. Citronellol. Geraniol. Citroellyl formate, β -caryophyllene, as shown in Eugenol and Table (11) and Figs (15-20). Geraniol was the main component of geranium essential oil. The obtained results showed that the application of Roal at 750 cm^3 /fed. gave the highest percentage of geraniol (38.27%). On the other hand, the lowest percentage of geraniol (34.19%) was using the black plastic sheet.

As citronellol was the second main component, hand hoeing three times (23.51%) gave the highest percentage. While the lowest percentage of citronellol (21.23%) was obtained in the case of Select super at 500 cm³/fed.

3.4. Residues analysis

The stability of the three herbicides under the current study were applied pre-emergence (Pendimethalin and Oxyfluorfen) and postemergence at 30 days after planting (DAP) (Clethodim). These herbicides (Butralin, Pendimethalin Oxyfluorfen and Clethodim) degraded into the spearmint plants and the GLC could not read any values. The results in Table (12) and Figs (21-26) exhibit the residue analyses of Pendimethalin Oxyfluorfen and Clethodim herbicides. The residues level of Pendimethalin Oxyfluorfen and Clethodim herbicides in geranium plants in all the treatments were lower than maximum residue levels (MRL) which were 0.05, 0.3 and ppm, respectively. The results are in the agreement obtained by European Food Safety Authority (EFSA), (2012).

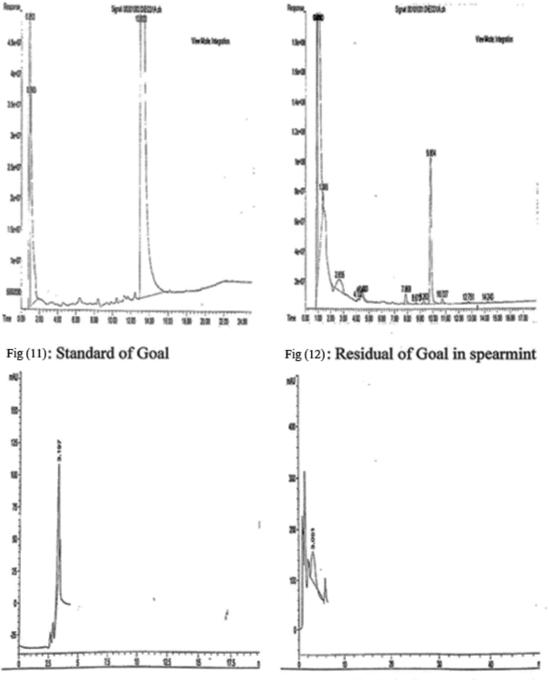
Table(12): Calibration of Pendimenthalin, Oxyfluorfen amd Clethodim geranium.

Herbicides name	Residual (ppm)	Max. Residual Levels [mg/kg]
Pendimethalin	N D	0.05
Oxyfluorfen	N D	0.3
Clethodim	N D	0.02

3.5. Determination of economics for weed control in the geranium plants.

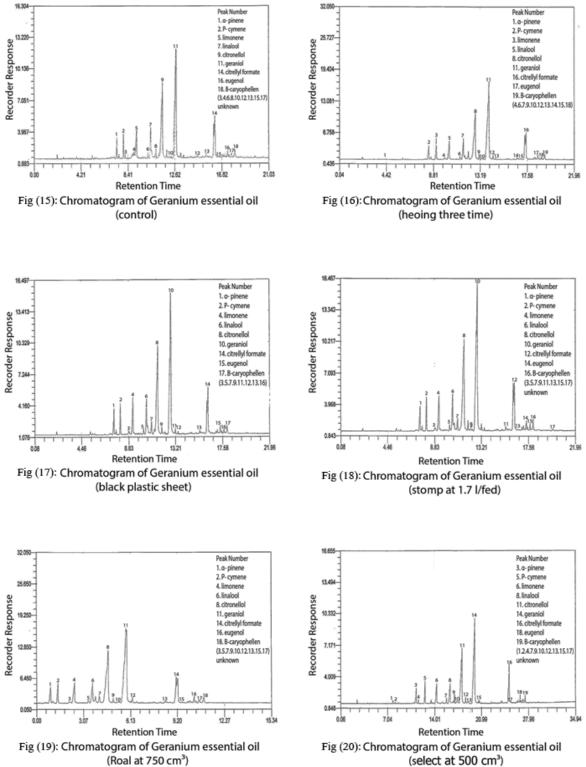
The total cost of the weeded check was 11.96 and 12.46 LE in 2014 and 2015 seasons, respectively, considered the fixed cost (land preparation, transplantation fertilization irrigation, insect control, harvesting and transportation) in addition; to the cost of the treatments on the others as shown (Table 13).

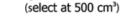
In both seasons, Stomp at 1.7 l/fed. gave the highest values of gross income net benefits and the percentage of benefit/cost by 46.8 & 34.64











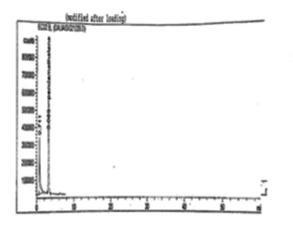


Fig (21): Standard of Stomp extra




Fig (23): Standard of Clethodim




Fig (25): Standard of Oxyfluorfen




Fig (22): Residual of Stomp extra in geranium.

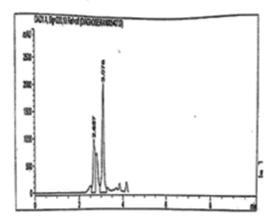


Fig (24): Residua of Clethodim in geranium

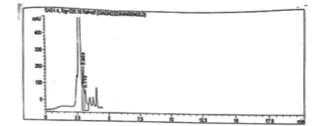


Fig (26): Residual of Oxyfluorfen in geranium.

Seasons	2014-2015 season				2015-2016 seasion			
Weed control Treatments Rate/fed	Total cost Ths. L.E.	Gross income Ths L.E.	Net Benefit Ths L.E.	B/C	Total cost Ths. L.E.	Gross income Ths L.E.	Net Benefit Ths L.E.	B/C
Roal at 750 cm ³	12.06	35.1	33.04	2.91	12.56	65.25	52.69	5.19
Select super at 500 cm ³	12.09	19.18	7.09	1.59	12.59	20.48	7.89	1.36
Stomp at 1.7 l	12.16	46.8	34.64	3.85	12.61	54.6	41.99	4.33
Black plastic sheet	13.47	33.48	20.01	2.49	13.96	41.6	27.64	2.98
Hoeing three times	12.56	28.28	15.72	2.25	13.36	39.98	26.62	2.991
Control	11.96	12.35	0.39	1.03	12.46	13.0	0.54	1.04

Table (13): Determination of economics for weed control in geranium plants.

thS LE and 3.85% and 54.6 & 41.99 thS LE and 4.33%, respectively, in the first and the second seasons. Roal at 750 cm³/fed. was the following treatment which increased the respective previous economic values by 35.1 & 33.04 Ths. LE and 2.91% and 65.25 & 52.69 Ths. LE and

5.19%., respectively, in both seasons. Whilst, the rest treatments *i.e* Black plastic sheet., hand hoeing three times and Select super at 500 cm³/fed. were still superior of the previous economic value compared to the unweeded check (Table 13).

Conclusion

It could be recommended to treat spearmint and geranium with Stomp at 1.7 l/fed. because it was the best control treatment, as the vegetative growth, herb yield and essential oil production increased while the broad leave and grassy weeds showed inhibition effect due to this treatment. Also, mulching with black plastic sheets could be as a good substitutes for weed control instead of the herbicides and can be recommended for controlling annual weeds especially in organic agriculture.

4.REFERENCES

- Anonymous (2012). Advanced Course "Medical from plants" Meditrreanean Agronomic Institue of Zaragoza Spain,16-21 jan.,2012
- Bernsier J.P. and Gallotte P. (1989). Chemical weed control in peppermint post-planting. Herb Galica 1:33-37.
- British Pharmacopoeia (1963). Determination of volatile oil in drug. The pharma Guetical Press London, UK.

- Bunzen J.N, Guchard J. Labbe O. Sperinnet P.J. and Trenchant J. (1969). Practical manual of GAS chromatography. J. (Ed) Trechant Ed., El-Seiver Publ. Comp., Amesterdam, London, U.K.
- Egyptian Ministry of Agriculture (2015). Bulletin of Agriculture Statisitcs -part (1)winter crops, 2015.
- El-Masry M.H., Zaied A.A. and El-Deeb S. (1989). Effect of certain herbicides on weed control, quality and quantity of geranium grown at south Al-Tahrir. Minufia J. Agric. Res. 14:(20): 935-944.
- European Food Safety Authority (EFSA) Parma Italy (2012). Reasoned opinion on the review of the exsiting maximum residue levels (MRLs) for pendimethalin according to Article 12 of Regulation (EC) No 396/2005. EFSA. 10 (4): 2683.
- Gomez K.A. and Gomez A.A. (1984). Statistical Procedure for Agriculture Research .John Wiley & Sons, Inc. New York, USA.
- Guenther E. (1961). The essential oils. Vol. IV. 4th Ed.p20-63.D, van Nostrand Company, Lnc., New york, U.S.A.
- Heady E. O. and Dillon J.L.(1961). Agriculture production functions. Library of congress catalog card number: 60-11128, lowa State University Press, U.S.A.
- Hoftman E. (1967). Chromatography. Reinhold Pub. Corp., 2nd Ed.pp.208-515.
- Jackson M.L.(1967). Soil Chemical Analysis. Prentic-Hall. of India Private Limited, New Delhi. India.
- Katoch P. C., Bhardwaj S.D. Kaushal A.N and Gupta R. (1982). Effect on herbage yield and oil content by different methods of

weed control in *Mentha pipertia* Linn.Indian J. agric.Res., 16(3):169-172.

- Kothari S.K., Singh C.P. and Singh K. (2002). Weed control in rose-scented geranium (Pelargonium spp). Pest Manag.Sci. 58(12): 1254-1258.
- Mineta T., Hidaka K., Enomoto T. and Oki, Y.(1997). Changes in weed communities in direct-seeded paddy fields under *Astragalus sinicus* L. livig mulch and notillage cultivation during three years. [Japanese]. Weed Sci. Tech. 42(2):88-96.
- Muni R. R. and Roy D. S.K.(2003). Influence of an organic mulching on fertilizer nitrogen use efficiency, and herb and essential oil yields in geranium (*Pelargonium* graveolens). Biores. Tech. 87(3):273-278.23.
- Nguyen T.D., Han E.M., Seo M.S., Kim S.R. Yun M.Y., Lee D.M. and Lee, G.H. (2008). A multi-residue method for the determination of 204 pesticides in rice paddies using gas chromatography/mass spectrometry. Analy. Chem. Acta, 619: 67-74.

- Piper C.S. (1950). Soil and plant Analysis. Int. Sci. Publ. INC., New York, U.S.A.
- Rankova Z. and Koumanov K. (2004). Efficiency on some soil herbicides in a rasberry plantation under drip irrigation. Jugoslovensko Vacarstvo, 38(3/4): 163-169.
- Romanowski R., Liedle R., Lindsay B., Persing T., Ross T.E. E.A. Green R. and Reed G. (1980) Results of field experiments on weed control in vegetable crops. Horticulture Crops Pesticide Studies Results, Departments of Entomology, Horticulture and Botany and Plant Pathology, Purdue University. (CES Paper 78) PP: 5-46.
- Topps J.H. and Wain R.L. (1957). Investigation of fungitoxicity of 3 and 5-alkyl saliclanilids and Parachloro aniline. Ann. Appli. Biol., 45 (3): 506-511.
- Wallia U.S. Sandhu K.S. Sainai S.S. and Samra J.S. (1980). Studies on chemical weed control in Japanese mint. (*Mentha* arvensis L.). India J. weed Sci., 13(2): 181-185.

إستجابة نباتات النعناع (Mentha viridis L.) والعتر (Pelargonium graveolens I. Herit, ait) والعتر (Pelargonium graveolens I. Herit, ait) والمعتر

أشرف محمد فضل الله - سعاد محمد محمود سالم * -إبراهيم السيد سليمان

المعمل المركزي لبحوث الحشائش و* معهد بحوث البساتين – مركز البحوث الزراعية – الجيزة. مصر.

ملخص

أقيمت أربع تجارب حقلية بمزرعة النباتات الطبية والعطرية بالقناطر الخيرية بمحافظة القليوبية - معهد بحوث البساتين - مركز البحوث الزراعية خلال موسمي 2015/2014 و2016/2015 شملت دراستان عن مكافحة الحشائش في محصولي النعناع والعتر. إستهدفت الدراسة الاولى معرفة تأثير ستة معاملات لمكافحة الحشائش تحت ظروف الكثافة الطبيعية للحشائش بأرض التجربة . على الحشائش ومحصول النعناع ومكوناته (العشب الطازج – الزيت) وهي معاملات أميكس بمعدل 2.5 لتر/ف وستومب أكسترا بمعدل 1.7 لتر/ف ورول بمعدل 750سم³/ف كمبيدات أرضية تضاف قبل الشتل وسلكت سوبر بمعدل 0.5 لتر/فدان يضاف بعد شهر من الشتل والعزيق ثلاث مرات تبدأ بعد شهر من الشتل بالأضافة للكنترول. أوضحت النتائج أن كثافة الحشائش العريضة في المعاملة القياسية قدرت بحوالي 0.97 & 0.45 طن/فدان بينما كثافة الحشائش الحولية الضيقة كانت 0.43 & 0.24 طن/فدان في موسمي 2014 و 2015 ، على التوالي وكان افضل المعاملات لمكافحة الحشائش تحت ظروف التجربة هو ستومب اكسترا بمعدل 1.7 لتر/ف، حيث اعطت أقل وزن جاف للحشائش العريضة وضيقة الاوراق ومجموعهما مع زيادة في صفات النمو الخضري (ارتفاع النبات – عدد الافرع – الوزن الطازج – ومحصول الزيت لنبات النعناع) . أدت المعاملة بمبيد رول بمعدل 750سم (أددان اعلى نسبة مئوية في مركب carvone المركب الرئيسي لزيت النعناع تم في الدراسة الثانية اختبار ستة معاملات لمكافحة الحشائش في محصول العتر وهي ستومب أكسترا بمعدل 1.7 لتر/ف. ورول بمعدل 750 سم³/فدان. وسلكت سوبر بمعدل 0.5 لتر/فدان والتغطية بالبلاستيك الاسود والعزيق ثلاث مرات بالاضافة الى الكنترول لدراسة تأثيرها على الحشائش والنمو الخضري (ارتفاع النبات – عدد الافرع – الوزن الطازج – والنسبة المئوية لمكونات الزيت الطيار). أشارت النتائج أن كثافة الحُشائش العريضة في المعاملة القياسية قدرت بحوالي 0.75 & 0.70 طن/فدان بينما كثافة الحشائش الحوليةالصيقة كانت 0.4 & 0.3 طن/فدان موسمي 2015/2014 & 2016/2015 ، على التوالي وأن اضافة مبيد ستومب أكسترا بمعدل 1.7 لتر/ف أعطت أعلى انخفاض في الوزن الجاف للحشائش الحولية وكذلك أعلى قيم في النمو الخضري. ومحصول الزيت. بينما أدت المعاملة بمبيد رول بمعدل 750سم³/فدان اعلى نسبة مئوية في مركب Geraniol المركب الرئيسي لزيت العتر. بتحليل نباتات النعناع والعتر تبين عدم وجود اي أثر متبقى لمبيدات تحت الدراستين. أشار التحليل الأقتصادي الى الجدوى الأقتصادية لهذة المعاملات من حيث العوائد المتوقعة ودخل المزارعين بالجنية المصري توصى الدراستين أستخدام مبيد ستومب اكسترا بمعدل 1.7 لتر/فدان في مكافحة الحشائش الحولية في محصولي النعناع والعتر حيث اعطى أعلى قيمة في محصول الزيت والنمو الخضري وعدم وجود أثر متبقى لهذا المبيد في العشب الطازج للمحصولين. كما أمكن استخدام معاملة التغطية بالبلاستيك كبديل طبيعي لاستخدام المبيدات.

المجلة العلمية لكلية الزراعة – جامعة القاهرة – المجلد (68) العدد الثالث(يوليو 2017) 268-261 .