Egyptian Journal of Aquatic Biology & Fisheries Zoology Department, Faculty of Science, Ain Shams University, Cairo, Egypt. ISSN 1110 - 6131 Vol.26 (1):45 –62 (2022) www.ejabf.journals.ekb.eg



Some biological aspects of 9 fish species from the Mediterranean coast, North Sinai, Egypt, with special reference to Grey mullet, *Mugil cephalus* (Linnaeus, 1758)

Attia O. El-Aiatt, Kariman A. Sh. Shalloof and Tamer A. El-Betar^{*}

National Institute of Oceanography and Fisheries (NIOF), Egypt *Corresponding author: tamer4egypt@gmail.com

ARTICLE INFO	ABSTRACT
Article History:	Evaluating the recent status of 9 fish species; with a detailed review of Grey
Received: Dec. 10, 2021	mullet; from the Mediterranean coast of North Sinai and exploring the impact of
Accepted: Dec. 29, 2021	fishing practices on them, is the main objective of the present study. Fish
Online: Jan. 11, 2022	Samples were collected by four major fishing gears in the study area.
	Concerning length-weight relationship, Euthynnus affine, Diplodus sargus,
Keywords: Mediterranean Sinai coast <i>M. cephalus</i> biological aspects	and <i>Dicentrarchuslabrax</i> shows an isometric growth pattern, where the values of dependence length upon weight (b) were equal or closed to 3. The other six species exhibit an allometric growth pattern (either positive or negative), where (b) values ranged between 2.3 and 3.5. Fully studied species were found to be in good conditions, where the values of condition factor (K) were noticed to be around "1" and ranged from 0.8 to 1.23. Length at first capture (L_c) values according to length at first maturity (L_m), confirmed the occurrence of overfishing for many species, where they have been caught at a size less than or approximately equal to the size at first maturation. Concerning <i>Mugil cephalus</i> , Sex ratio was 1:1.77 for males and females respectively. Gonado-Somatic Index (GSI) values revealed that <i>M. cephalus</i> has a long spawning season extending from August to December with one peak in September and October for males and females respectively. The current status suggests a future decline in production and fish stocks. Immediate adjustments to fishing laws and strict enforcement, with a suitable minimum catch size of each species, is a goal to be achieved.
ΙΝΤΟΛΟΙΙΟΤΙ	ON

INTRODUCTION

The Mediterranean coast of Egypt extends for about 950 km, of which north Sinai's share about 200 km (Bride, 2010). The Mediterranean coast facing Sinai Peninsula is a distinguished area for the Egyptian fisheries sector, due to its distance from dense urban and pollution sources, as well as considering this border area of special nature in terms of strict control on fishing vessels and the work regulating laws, which gave opportunity for the availability of high quality and valuable fishes in this region. The main issue in the Egyptian fisheries sector was the absence of monitoring the discard fractions of catches. Recently, the Egyptian government has established a modern fishing fleet for the Mediterranean, consisting of 100 modern vessels called "Watanya", 34 of which already operating in the North Sinai region. There are planned amendments to be implemented in

ELSEVIER DOA

IUCAT

Indexed in Scopus



the Egyptian fishing law, which will set a minimum size for the caught species. Species composition of this area was studied and found to be greatly varied according to domestic consumer demand and economic value (**EL-Aiatt, 2004**).

On the other hand, biological studies are the backbone of managing any aquatic ecosystem; this is for sure, where good biological indicators of aquatic species are the greatest evidence of the ecosystem balancing, as well as its suitability for life and growth.

To preserving fish stocks from depletion, as well as taking the appropriate decision to set the minimum size of the caught species, maturation studies were carried out in addition to many biological aspects related to growth performance; length weight relationship and condition factor; (Shabana *et al.*, 2013; Omar, 2018; Sayf Al-Din, 2018 and Shalloof and El-Aiatt, 2019).

On this context, *Mugil cephalus* (Linnaeus, 1758) is a species of Mugilidae found in freshwater, brackish, hypo saline lagoons, and coastal marine areas with a depth of less than 20 meters (FAO, 1990). Mullets are successful teleost fishes which make up an important and probably the most widely distributed commercial fishes in the coastal waters of tropical and subtropical regions of the world (Wijeyaratne and Costa 1968; Koutrakis and Sinis, 1994 and Morey *et al.*, 2003). With a production exceed 180,000 tonnes/ year; Egypt is the world's first producer of mullet (FAO, 2017). Mullet is the second; Nile Tilapia is the first; popular species for the Egyptian consumer and is considered the main species for the local population in the North Sinai region, due to its good price and also the lack of tilapia species in this region.

Evaluating the current biological status of 9 fish species in the Mediterranean coast of North Sinai, will provide databases for decision makers in developing and protecting this vital sector of Egyptian fisheries, which is the main objective of the present study.

MATERIALS AND METHODS

Sampling and study area

Monthly random samples of 9 fish species {grey mullet (*Mugil cephalus*), cattle fish (*Sepia officinalis*), grouper (*Epinephelus marginatus*), Spanish mackerel (*Scomberomorus commerson*), kawakawa (*Euthynnus affinis*), white seabream (*Diplodus sargus*), Atlantic mackerel (*Scomber scombrus*), European seabass (*Dicentrarchus labrax*) and meager (*Argyrosomus regius*)} were collected from El-Arish port, North Sinai coast (Fig. 1) from January to December 2017. Samples were collected by the major four fishing gears (Trammel net, purse seine, trawl net and long lines) in the study area.

Biological measurements

The total number of fish individuals was 2927 from the previous species. For each individual, total length was measured to the nearest 0.1 cm and weighed to the nearest 0.1 g. The condition factor (K) was determined using the equation: $K = 100 * W/L^3$ (Ricker, 1975)

Where: W= weight of fish in (g) and L= standard length of fish (cm).

Length-weight relationship was obtained according to the allometric equation:

 $W = a L^{b}$ (Sparre *et al.*, 1989)

Where: W= total body weight (g), L= total length (cm), a= constant and b= exponent value.

Gonado-Somatic Index (GSI) was calculated for each specimen by the following equation:

GSI (%) = GW/W * 100 (Render *et al.*, 1995)

Where: GW= gonad weight (g) and W= weight of specimen (g).

The length at first capture (L_c) was estimated by **Pauly** (**1984**) and the length at first maturity (L_m) was determined by having the point on x-axis corresponding to 50% on y-axis according to **Pitt** (**1970**).

Statistical Analysis

The descriptive statistics, one-way ANOVA (for GSI and K values) and Chi-square test were applied by using SPSS program version 16.0, with a significant level of 0.05.

Ethical Statements

No live fish were used in an experimental form. Samples were collected from commercial catches of non-living fish. Authors have not violated the directives of the NIOF Committee for Ethical Care of Marine Organisms and Experimental Animals, Egypt (NIOF - IACUC) in any way.



Fig. (1): Map of the Mediterranean coast of Sinai-Egypt

RESULTS

Catch production in the study area:

From the obtained field data, it was found that the descending order of the Catch production of different fish species from El-Arish Port during fishing season 2017 was as follow; Crabs, *Sardinella*, and *Sigans* production were 364.4, 336.8 and 241.1 tons, respectively followed by shrimp, scad, grey mullet, shrimp, cattle fish and Spanish mackerel (99.2, 72.3, 68.8, 66.7 and 46.7 tons, respectively) and European seabass, Kawakawa, groper, Atlantic mackerel, meager and white seabream, which constituting about 15.7, 15.3, 10.3, 8.5, 8.5 and 1.3 tons, respectively (Fig. 2).

Length-weight relationship:

Length-weight relationships of 9 studied fish species were shown in Table (1). It's clear that, *E. affinis*, *D. sargus* and *D. labrax* showed an isometric growth pattern, where (b) values of dependence length upon weight were 3.057; 2.9996 and 2.954 for the previous species, respectively. The growth of *Scomber scombrus* has taken a positive allometric pattern, where (b) value found to be 3.50. The other five species exhibit a negative allometric growth pattern, where (b) value found to be 3.50. The other five species exhibit a negative allometric growth pattern, where (b) value ranged between 2.13 and 2.76. Concerning *M. cephalus*, 371 individuals were collected during the period of study from the Mediterranean coast of Sinai; ranged from 20.8 to 49.4 cm for total length and 86.5 to 915.1 g for total weight; where the length – weight relationship was described by the equation: $W = 0.0233 L^{2.7397} (R^2 = 0.949)$, $W = 0.0289 L^{2.6749} (R^2 = 0.960)$ and $W = 0.0273 L^{2.6921} (R^2 = 0.960)$ for males, females and combined sexes respectively and shows a negative allometric growth pattern (Fig. 3).

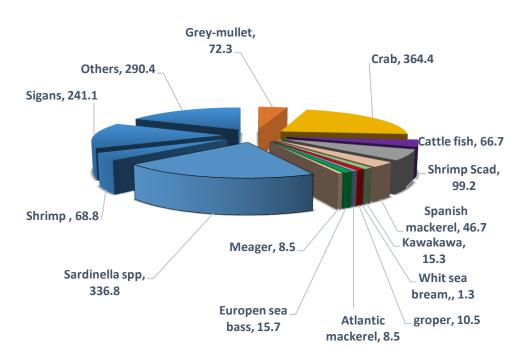


Fig. (2): Total production (tons) of different fish species from El-Arish Port during 2017

(AFO, 2018)

Table (1): Length -weight relationship (L-W), Length and weight profile and the mean Values of condition factor (K) of fish species from the Mediterranean coast of Sinai.

Species	L-W	Total length (cm)			Total weight (g)			к
		L(min)	L(max)	Ľ	W(min)	W(max)	W	N
Grey-mullet	0.0273L	20.8	49.4	31	86.5	915.1	301.9	0.93
Cattle fish	2.7655 0.2203L	6.1	20.3	13.8	35.2	870	353.8	-
Spanish mackerel	0.0151L	12.3	137	34.1	30.4	14880	410.9	0.8
Kawa kawa	0.0090L 3.057	21.5	105	41.5	90	13600	1328	1.12
White seabream,	2.9996 0.0178L	10.6	40.7	19.5	23.5	1115	156.8	1.18
Grouper	0.0415L	16	44	28.1	60.5	988	321.3	1.23
Atlantic mackerel	3.1174 0.0064L	8	28.5	19.4	6	226.2	79.1	0.93
European seabass	0.0100L 2.9540	25.6	58.3	37	146.4	1658	587.5	0.90
Meager	0.2712 L	24.5	80	38.2	257	4391	635.2	1.20

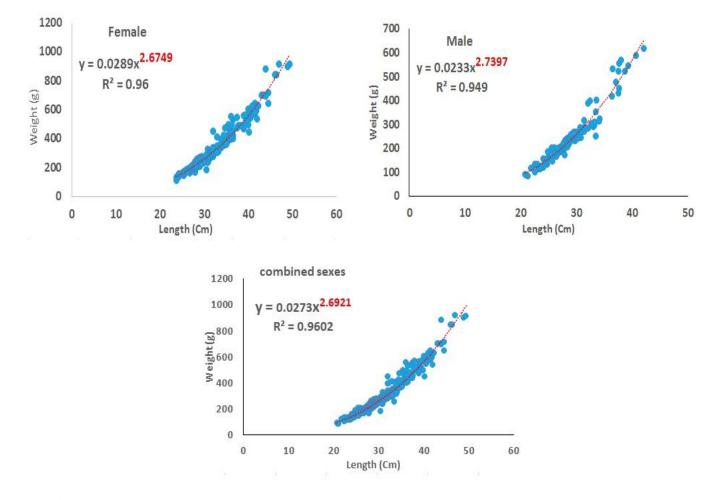


Fig. (3): Length weight relationship of males, females and combined sexes of *Mugil cephalus* from the Mediterranean coast of Sinai

Condition factor (K):

The data obtained in Table (1) indicated that, values of condition factor of the studied fish species were varied significantly (ANOVA, P<0.05), where (K) ranged from 0.8 for Spanish mackerel to 1.23 for Grouper. Concerning *M. cephalus*, monthly mean condition factor for males, females and combined sexes were nearly similar in the trend line for both sexes and were generally low in March, September, and December. The highest values of (K) were recorded in January, February, October and November (ranged from 0.99 to 1.07) (Fig. 4). A decline in (K) was observed during July for females accompanied by a slight increase for males in the same month. Also, the overall mean values of males, females and combined sexes according to size groups of *M. cephalus* were nearly equal (Table, 2).

Length groups	Combined sex Female			nale	Male		
(cm)	No.	k	No.	k	No.	k	
20-20.9	1	1.0			1	1.0	
21-21.9	3	1.0			3	1.0	
22-22.9	2	1.0			2	1.0	
23-23.9	7	1.0	2	0.9	5	1.0	
24-24.9	14	1.0	5	1.0	10	1.0	
25-25.9	11	1.0	4	1.0	7	1.0	
26-26.9	27	1.0	14	1.0	13	1.0	
27-27.9	31	1.0	16	1.0	15	1.0	
28-28.9	50	1.0	32	1.0	18	1.0	
29-29.9	49	1.0	32	1.0	17	1.0	
30-30.9	30	0.9	20	0.9	10	0.9	
31-31.9	26	0.9	19	0.9	7	0.9	
32-32.9	19	1.0	13	1.0	6	1.0	
33-33.9	22	0.9	16	0.9	6	0.9	
34-34.9	8	0.9	6	1.0	2	0.8	
35-35.9	7	0.9	7	0.9	0		
36-36.9	17	0.9	15	0.9	2	1.0	
37-37.9	8	0.9	3	0.9	5	0.9	
38-38.9	3	0.9	1	0.9	2	1.0	
39-39.9	7	0.9	6	0.9	1	0.9	
40-40.9	8	0.8	7	0.8	1	0.9	
41-41.9	5	0.8	5	0.8			
42-42.9	4	0.8	3	0.8	1	0.8	
43-43.9	3	0.9	3	0.9			
44-44.9	4	0.8	4	0.8			
46-46.9	2	0.9	2	0.9			
47-47.9	1	0.9	1	0.9			
48-48.9	1	0.8	1	0.8			
49-49.9	1	0.8	1	0.8			
Mean (K)	0.	.92	0.	.91	0.	91	

Table (2): Variation in condition factor (K) according to length groups of combined sexes (F&M), females (F) and males (M) of *M. cephalus*

Length at first sexual maturity (L_m):

The data of length at first sexual maturity of the studied species were shown in Table (3). Concerning *M. cephalus*, the results showed that mullet in the Mediterranean coast facing Sinai attained the first sexual maturity at length 29.8 and 30 cm for males and females respectively, as well as all males in the population become sexually mature at 44 cm compared to 48 cm in females (Fig.5).

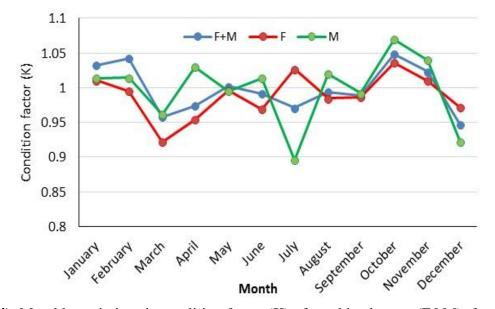


Fig. (4): Monthly variations in condition factor (K) of combined sexes (F&M), females (F) and males (M) of *M. cephalus* during 2017

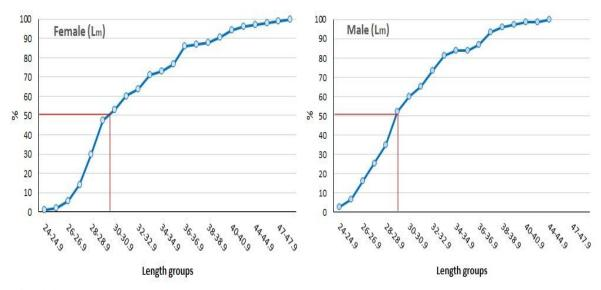


Fig. (5): Length at first sexual maturity of *M. cephalus* in the Mediterranean coast of Sinai

Length at first capture (L_c):

The length at first capture (L_c); the length at which 50 % of the population at that size are vulnerable to capture. In the present study, length at first capture for 9 studied fish species were estimated and reported in Table (3), where the minimum (L_c) was 14 cm for Cattle fish (*Sepia officinalis*) and the maximum was 35.5 cm for Kawa kawa, in

addition to 29.7 cm for *M. cephalus* (Fig. 6). Length at first capture (L_c) compared to the length at first sexual maturity (L_m) was shown in Fig. (7).

Table (3): Length at first sexual maturity (L_m) of different species (collected from published papers for each studied species in the same area or different areas) and Length at first capture (Lc) (Estimated during the present study)

English name	Scientific name	L _c (cm)	L _m (cm)	References of (L _m)
Grey-mullet	Mugil cephalus	29.7	31.1	Omar (2013)
Cattle fish	Sepia officinalis	14	13	Manmeet <i>et al.</i> (2005)
Spanish mackerel	Scomberomorus commerson	30.3	43	Mehdi et al. (2007)
Kawa kawa	Euthynnus affinis	35.5	43	Sallehudin (2016)
White seabream,	Diplodus sargus	19.5	23	Al-Beak et al. (2015)
Grouper	Epinephelus marginatus	28.8	47.1	Rafail et al. (1969)
Atlantic mackerel	Scomber scombrus	20	18	Omar (2018)
European seabass	Dicentrarchus labrax	32	31	Salem (2004)
Meager	Argyrosomus regius	35.4	46	Shabana <i>et al.</i> (2013)

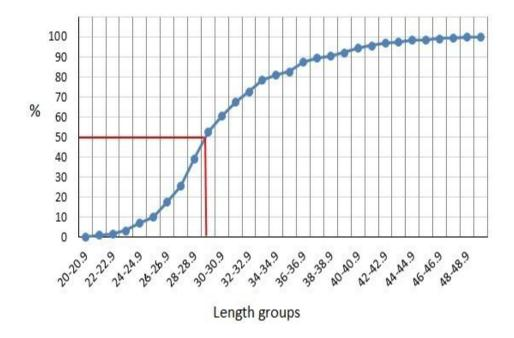
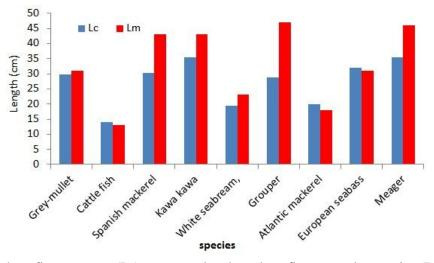
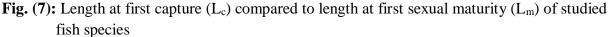


Fig. (6): Length at first capture of *M. cephalus* in the Mediterranean coast of Sinai during 2017





Sex ratio of M. cephalus:

According to months, grey mullet showed an inconsistent pattern in the monthly distribution of sex ratio. Although the dominant feature in most months was the numerical predominance of females, except in February, July and December, where the ratio of males to females was equal (Fig. 8). The overall ratio of males to females was 1:1.8, which provided a significant variation from the expected ratio 1:1 (X^2 , P < 0.05).

Gonado- Somatic Index (GSI) of M. cephalus:

Figure (9) presents the monthly values of (GSI) and showed that, *M. cephalus* has a long spawning season extends from August to December with one peak in September (2.81) and October (3.67) for males and females respectively. A sharp decrease in GSI values were detected during the period from January to July expressing the rest period, where the minimum values were detected in May (0.20) and June (0.33) for males and females respectively.

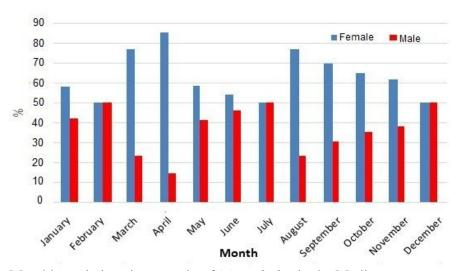


Fig. (8): Monthly variations in sex ratio of *M. cephalus* in the Mediterranean coast of Sinai

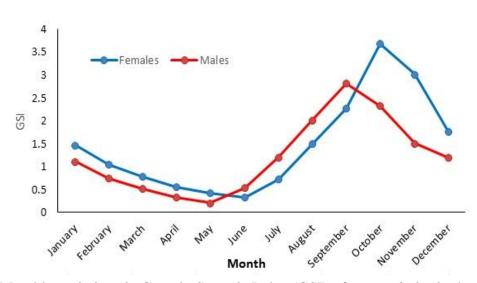


Fig. (9): Monthly variations in Gonado Somatic Index (GSI) of. *M. cephalus* in the Mediterranean coast of Sinai

DISCUSSION

The main objective of fishery management is to maximize the yield taken from a fishery without compromising future catches (**Kar and Matsuda, 2006**). The present field study in Mediterranean coast in north Sinai of Egypt indicated that (except Sardines) 9 fish species; Grey-mullet, Cattle fish, Spanish mackerel, Kawa kawa, White seabream, grouper, Atlantic mackerel, European seabass and Meager; represented the majority of the total production from different fish species . These fish species were greatly varied according to their economic value. The previous results were consistent with **El-Aiatt** (**2004**) who found that the catch of Mediterranean coast of Sinai fishery during the period from 1989 to 2001 was composed of Sardines (86.51%), Shrimp scad (1.81%), Cattle fish (1.33%), Spanish mackerel (0.68%), Groupers (0.66%), Crabs (0.28%), White seabream (0.19%), Meager (0.11%), Kawa kawa (0.21%) and others (8.22%).

Length-weight relationship is used for converting weight data to length and viceversa. Length-weight relationship is very important for fisheries biologists, where the differences in length-weight relationship might be interpreted as being due to differences in growth and morphometry between regions (**Barnabè**, **1976**). In the present study, *E. affine; D. sargus*; and *D. labrax* shows an isometric growth pattern, where (b) value of dependence length upon weight = 3.057, 2.9996 and 2.954 for the previous species respectively. The other six species exhibit an allometric growth pattern (either positive or negative), where (b) value ranged between 2.3 and 3.5. **Bagenal and Tesch (1978)** reported that growth is isometric when the length exponent is equal to 3 and allometric when length exponent is greater or less than 3. Concerning *M. cephalus* in the present study, the length – weight relationship of male, female and combined sexes shows a negative allometric growth pattern. The (b) value in present study may be greater or lower than other studies in the same lagoon or other regions as shown in Table (4), where a positive allometric and isometric growth patterns were reported. Variation in growth pattern may be attributed to fish size and maturation, where the present study obtained large sizes of *M. cephalus* compared to some other studies. Fishes can change its growth pattern during the life time, this could sign-out the beginning of the reproduction engagement (Fontoura *et al.*, 2010).

Generally, the difference in" b" values can be due to the combination of various factors such as number of specimens, habitat, stomach fullness, gonadal maturity, sex, and the overall fish condition (Abowei *et al.*, 2009).

References	Regions	Values of (b)
Durairaja, et al. (2020)	pulicat lake, Tiruvallur	2.77
Reis and Ateş (2019)	Köyceğiz Lagoon in Turkey	2.95
Ogunola and Onada (2017)	Okrika Gulfs	2.86
EL Aiatt and Salem (2017)	Bardawil lagoon	2.96
Espino-Barr et al. (2015)	Mexican Central Pacific	2.95
Ezekiel and Abowei (2014)	Nigeria	2.73
Huseyn Khayyami et al. (2014)	Qeshm Island	2.90
Omar (2013)	Bardawil lagoon	2.67
Kurma and Ramesh (2013)	India	2.74
Sahoo <i>et al.</i> (2012)	Chilika lagoon India	2.98
Emmanuel et al. (2010)	Lagos lagoon, Nigeria	2.99
Dulcic and Glamuzina (2006)	Croatia	3.23
El Ganainy et al. (2002)	Bardawil lagoon	2.86
Wokoma <i>et al.</i> (2001)	Nigeria	2.88
Bebars (1986)	Bardawil lagoon	2.81
EI Maghraby et al. (1973)	Borullus, Egypt	2.81
Rangaswamy (1973)	Pulicat lake India	2.91
The present study	Mediterranean coast of Sinai	2.69

Table (4): Values of (b) of *M. cephalus* in different regions

Condition factor is a simplified relationship between length and weight, which widely used to infer to what extend the environmental conditions are appropriate for fish species to live and achieve a balance growth rate (**Bagenal and Tesch 1978**). In the present study, the condition factor was studied for 9 fish species, and it was found that there were significant differences in (K) values as they differ in their biological response towards ecological variables.

Concerning *M. cephalus*, males and females were nearly similar in the trend line for both sexes. A decline in the value of condition factor (K) was observed during July in

female, which accompanied by slight increase in males. This may attributed to gonadal development and consequently a decline in condition factors in female was occurred. Fish size and condition are key parameters to properly assess fecundity at the population level (**Murua** *et al.*, 2003). Vazzoler (1996) confirmed that, lowest (K) values during the more developed gonadal stages might mean resource transfer to the gonads during the reproductive period. **Braga** (1986) showed that, values of the condition factor vary according to seasons and are influenced by environmental conditions.

It's clear that, there was a sharp variation in length at first sexual maturity (L_m) according to species, where the maximum value (47.1) for Grouper compared to 13 cm for Cattle fish. Variation in size and age during attaining the first sexual maturity according to fish species is a certain fact, which is controlled by factors specific to species itself and other ecological factors, as well as the effect of each of them on other **(Fontoura et al., 2010).**

M. cephalus attained the length at first sexual maturity (L_m) at 29.8 and 30.0 cm for males and females respectively. The present results are nearly similar to the finding of **Ibáñez and Gallardo-Cabello (2004)**, where (L_m) was 28.0 cm for males and 29.9 cm for females in the Gulf of Mexico. On the contrary, 23.6 and 25 cm for males and females respectively in east Florida USA were reported by **Oren (1981)**. The discrepancy in (L_m) may be due to the difference in location according to longitude and latitude in addition to size and characteristics of the water body (**Nikolsky, 1963**).

The length at first capture was estimated to identifying the effect of different fishing activities on the general shape of the fish communities and even for one species. In the present study, values of (L_c) were compared to the length at first sexual maturity (L_m) . It was found that, Grey mullet, Spanish mackerel, Kawa kawa, White Seabream and Meager were caught before reaching the first sexual maturity. The lower value of (L_m) than (L_c) , confirmed the occurrence of overfishing and the negative impact on fish stock. There were 3 species; Cattle fish, Atlantic mackerel and European seabass; in which the values of (L_m) and (L_c) were nearly equal, therefore approximately 50 percent of these species were be caught under maturation size, which makes the stock of these species threatened. The fishing effort must be reduce to preserve these species and give them the opportunity to reproduce and preserve their fish stocks.

The gonadosomatic index (GSI) is the basic indicator for gonadal conditions. For more accurate tracking of reproductive activities, GSI was investigated separately for both sexes because of GSI values were vary significantly between sexes as a result of highly variations in the weight of ovaries and testes during different maturity stages (**El-Betar, 2016**). The recorded values of GSI ranged from 0.33 to 3.67 and from 0.22 to 2.81 for females and males respectively. The highest values were recorded in September and October for males and females respectively. The pattern of GSI in *M. cephalus* indicated that, this species has a long spawning season with one peak for both sexes, as well as males preceded females at the beginning of their entry into the reproductive

season and gonadal development. **El-Betar (2009)** and **El-Boray (1993)** found the same observation and reported that, the highest GSI of females delayed one month than that of male.

Bekova and Raikova-Petrova (2017) reported that the maximum values for the ovarian GSI of *M. cephalus* from the Bulgarian Black Sea coast established in August while for the testes in July. Its values increase with the fish weight and ranged from 1.19 to 5.37 for males and females. The values of GSI may be varied according to several factors, some of which may be overlapping together to increasing or decreasing the variation.

CONCLUSION AND RECOMMENDATIONS

The present study investigate some biological characteristics of 9 fish species; especially mullet; in the Mediterranean coast of North Sinai. The study showed the good condition of fish species and the ecological suitability to achieve balanced growth performance (length weight relationship and condition factor). Length at first capture according to length at first sexual maturity confirmed the occurrence of overfishing for many species, where they have been caught at size less than or approximately equal to the size at first maturation. The current status suggests a future decline in production and a negative impact on fish stocks.

Immediate adjustments to fishing laws and strict enforcement, with suitable minimum catch size of each species, is a goal to be achieved.

REFERENCES

- Abowei, J.F.N.; Daviesand, O.A. and Eli, A.A. (2009). Study of the length –weight relationship and condition factor of five fish species from Nkoro River, Niger Delta, Nigeria. Curr. Res. J. Bio. Sci., 1(3): 94-98.
- **AFO** (2018). Al-Arish Fisheries office, General Authority for Fishery Resources Development, unpublished report, Ministry of Agriculture, Egypt.
- Al-Beak, A.M.; Ghoneim, S.I.; El-Dakar, A.Y. and Salem, M. (2015). Population Dynamic and Stock Assessment of White Seabream *Diplodus sargus* (Linnaeus, 1758) in the Coast of North Siani. Fish Aquac. J., 6:152. doi:10.4172.
- Bagenal, T.B. and Tesch, A.T. (1978). Age and Growth in Methods for Assessment of Fish Production in Fresh Waters. IBP Handbook NO.3.T.Bagenal (Ed.).Blackwell Scientific Publications, Oxford:pp. 101-136.
- **Barnabè, L. (1976).** Contribution a la connaissance de la biologie du loup *Dicentrarchus labrax*(L) de la region sete. These univ. Sc. Tech. Languedoe Montpellier. 426pp multicop

- **Bebars, M.I. (1986).** Second scientific report on the stock assessment management of the Bardwell lake fisheries submitted to the Academy of Scientific Research and Technol., *December* 1986.
- Bekova, R. and Raikova-Petrova, G. (2017). Maturity, sex ratio and spawning time of *Mugil cephalus* Linnaeus, 1978 (Mugilidae) from the Bulgarian Black Sea coast. J. BioSci. Biotechnol., 6(1): 17-21
- **Bird, E. (2010).** Encyclopedia of The World's coastal Landforms. Springer Science & Business Media, Netherlands.
- **Braga, F.M.S.** (1986). Estudo entre o fator de condicao e relação peso/comprimento para alguns peixes marinhos. Rev. Brasil. Biol., 46(2): 339-346.
- Dulcic, J. and Glamuzina, B. (2006). Length-weight relationships for selected fish species from three eastern Adriatic estuarine systems (Croatia). J. Appl. Ichthyol., 22:254-256
- **Durairaja, R.; Jayakumar, N.; Jawahar, P.** and **Ahilan, B. (2020).** Length-weight relationship and condition factor of grey mullet, *Mugil cephalus* Linnaeus, 1758 from Pulicat lake, Tiruvallur (dt), Tamil Nadu. Journal of Entomology and Zoology Studies, **8**(6): 228-234.
- **EL-Aiatt, A. (2004).** Study on fish production of the Mediterranean coast of Sinai. Ph.D Thesis, Faculty of Environmental Agricultural Sciences, Suez Canal University.
- El-Aiatt, A. and Salem, M. (2017). Estimating of some biological parameters and yield per recruit for fishery management of grey mullet, *Mugil cephalus* in Bardwill lagoon. Abbassa Int. J. Aqua., 10 (1) 178-19.
- **El-Betar, T.A. (2009).** Studies on reproductive biology and histological characters of gonad in *Oreochromis niloticus* in Burullus Lake. M.sc. Thesis. Faculty of Agri., Al-Azhar Univ. 184p.
- El-Betar, T.A. (2016). Growth and reproductive studies on *Bagrus bajad* in Lake Burullus-Egypt. Ph.D. Thesis. Dep. Anim. Fish prod., Fac. Agric, Alex. Uni.
- **El-Boray, K. F. (1993).** Reproductive biology and physiology character of *Mugil seheli*. M. Sc. Thesis, faculty of Sci., Tanta Univ.
- EL-Ganainy, A.A.; Mostafa, E.T. and Omran, M.A.A. (2002). Fisheries status of the striped Mullet (pisces: Mugilidae) from Bardwell Lagoon. Egypt. J. Aquat. Biol. & Fish., 6 (1): 47-65.
- El-Maghraby, A.M.; Hashem, M.T. and El-Sedafy, H.M. (1973). Some biological characters of *Mugil capito* (Cuv.) in Lake Borollus. Bull. Inst. Oceanog. Fish. ARE, 3: 55-82.
- Emmanuel, O. L; Abayomi A. A. and Jimoh, E. (2010). Aspects of the biology of grey mullet, *Mugil cephalus*, in Lagos lagoon, Nigeri. Aquaculture Aquarium conservation legislation International Journal of the Bioflux Society (AACL Bioflux), 3(3): 181-194.

- Espino-Barr, E.; Gallardo-Cabello, M.; Cabral-Sol, E. G.; Garcia-Boa1, A. and Puente-Gomez, M. (2015). Analysis of the otoliths sagitta, asteristus and lapillus of Yellowfin Mojarra *Gerres cinereus* (Perciformes: Gerreidae) in the coast of Colima and Jalisco, Mexico. Open Journal Of Ocean And Coastal Sciences, 2(1): 18-32.
- **Ezekie, E.N.** and **Abowei, J.N.** (2014). The length-weight relationship and condition factor of Flathead Mullet, *Mugil cephalus* (Linnaeus, 1758) from Amassoma flood plains. Niger Delta, Nigeria Annals of Biological Sciences, 2 (2):18-26.
- **FAO** (1990). Food and Agricultural Organization. Field Guide to the Commercial Marine.
- FAO (2017). The state of world fisheries and aquaculture, Food Agric. Org. U. N., Rome, 2017.
- Fontoura, N.F.; Jesus, A.S.; Larre, G.G. and Porto, J.R. (2010). Can length/ weight relationship predict size at first maturity? Acase study with two species of Characidae. Neotropical Ichthyology, 8: 835-840.
- Huseyn Khayyami; Abdolali Movahedinia; Hossein Zolgharnein and Negin Salamat (2014). Length-weight relationship of *Mugil cephalus* (Linnaeus, 1758) from Bandar Abbas Port and Qeshm Island in northeastern Persian Gulf. Pelagia Research Library, 5(5):19-23.
- Ibáñez, A.I. and Gallardo-Cabello, M. (2004). Reproduction of *Mugil cephalus* and *M. curema* (Pisces: Mugilidae) from a coastal lagoon in the Gulf of Mexico. Bull of Mari Sci., 75: 37-49.
- Kar, T.K. and Matsuda, H. (2006). An Overview of Bioeconomic Analysis and Management in Fisheries. Journal of Fisheries and Aquatic Science, 1: 218-234.
- Koutrakis, E.T. and Sinis, A.I. (1994). Growth analysis of grey mullets (Pisces, Mugilidae) as related to age and site, Israel Journal of Zoology, 40:37–53.
- Kurma, R. and Ramesh, B. K. (2013). Studies on length-weight relationship of *Mugil cephalus* (Linnaeus, 1758), east coast of Andhra Pradesh, India Advances in Applied Science Research, 2013, 4(3):172-176.
- Manmeet, K.N.; Rajeev, K.; Jaiswar, A.K. and Swamy, R. P. (2005). Morphometry, length-weight relationship and biology of *Sepia aculeata* (d' orbigny, 1848) from Mumbai coast, India J. Indian Fish. Assoc., **32**: 19-27.
- Mehdi, G.S.; Seyyed, A.T.; Jafar, S.; Behrooz, A. and Reza, D. (2007). Age, Growth and Mortality Rate of the Narrow-Barred Spanish Mackerel (*Scomberomerus commerson* Lacepède, 1800) in Coastal Waters of Iran 147 from Length Frequency Data. Turkish Journal of Fisheries and Aquatic Sciences, 7: 115-121.
- Morey, G.; Moranta, J.; Massuti, E.; Grau, A.; Linde, M. and Riera, F. (2003). Weight-length relationships of littoral to lower slope fishes from the Western Mediterranean Fisheries Resources; 62: 89-96.
- Murua, H.G.; Kraus, F.; Saborido-Rey, P.R.; Witthames, A.T. and Junquera, S. (2003). Procedures to estimate fecundity of marine fish species in relation to their reproductive strategy J. Northwest Atlantic Fish. Sci., 33: 33-54.

- Nikolsky, C.R. (1963). The Ecology of Fishes. Acad. Press, London and New York, 147-187.
- **Ogunola, O.S.** and **Onada, O.A.** (2017). Preliminary investigation of length-weight relationships and condition factors of two commercially important fish species (Mullet, *Mugil cephalus* (Linnaeus 1758) and Sardine, *Sardinella maderensis* (Lowe 1838)) in Okrika creeks (Niger-Delta) of Nigeria, Marine Science, 13: 54-58.
- **Omar M.A.A. (2013).** Biological studies on family Mugilidae in Bardwell lagoon. M.Sc. Thesis, Fish resources and Aquaculture Development.Fa.Env.Agr.SC. EL Arish Suez Canal University.
- **Omar, A.A.O. (2018).** Biological and Dynamical studies on the Atlantic mackerel fish *Scomber scombrus* of Eastern Mediterranean (North Sinai Coast). M.Sc. Th., Fish wealth and aquatic organisms Department, Faculty of Environmental Agricultural Sciences, Arish University.
- **Oren, O.H.** (1981). Aquaculture of Grey Mullets. International Biol Prog: 26, Cambridge Univ Press, Cambridge p: 507.
- **Pauly, D. (1984).** Length –converted catch curves. A powerful tool for fisheries research in the tropics (111: conclusion). ICLARM Fishbyte, **2**(3): 9-10.
- Pitt, T.K. (1970). Distribution, abundance and spawning of yellow tail flounder the new found land area of the North West Atlantic.J.Fish.Res.Bd.Can., 12: 2261-2271.
- Rafail, S.Z.; Daoud, W.L. and Hilal, M.M. (1969). Long line Mediterranean fisheries studies west of Alexandria. Stud. Rev. gen. Fish. Counc. Mediterr, 42: 3-16.
- Rangaswamy, C.P. (1973). Studies on the age and growth and food habits of the grey mullet *Mugil cephalus* Linnaeus of the Lake Pulicat. J. Inland Fish. Soc. India., 5: 9-22
- Reis, I. and Ateş, C. (2019). Length-weight, length-length relationships and condition factor of grey mullet species from Köyceğiz Lagoon in Turkey. Acta Aquatica Turcica E., 15(4): 411-417.
- **Render, J.H.; Thompson, B.A.** and **Allen, R.L. (1995).** Reproductive development of striped mullet in Louisiana estuarine waters with notes on the applicability of reproductive assessment methods for isochronal species. Trans Am Fish Soc., **124**: 26-36.
- Ricker, W.E. (1975). Computation and interpretation of biological statistics of fish populations. Bull. Fish. Res. Board Canada, 191: 382.
- Sahoo, D.K.; Karana S.K. and Panda S. (2012). Length weight relationship (LWR) and growth estimation of *Mugil cephalus* (Linnaeus, 1758) in the Chilika a lagoon, Orissa, India. Asian J.Exp.Biol., **3**(4): 700-7005.
- Salem, M. (2004). Biological studies for the fishery regulations and management of the Bardawil lagoon Ph. D. Thesis, Fac. Envi. Agri. Sci., Suez Canal Univ, EL-Arish, Egypt.
- **Sallehudin, J.** (2016). Fishery, biology and population characteristics of Kawakawa in Perlis the West Coast of Peninsular Malaysia. IOTC-2016WPNT06-15.

- Sayf Al-Din, M.S.J. (2018). Studies on traditional characters the fishing eastern Mediterranean (north Sinai coast) M.Sc. from Fish wealth and aquatic organisms Department. Faculty of Environmental Agricultural Sciences .Arish University.
- Shabana, N.M.; Abd El Rahman, S.H.; Al Absawy, M.A. and Assem, S.S. (2013). Reproductive biology of *Argyrosomus regius* (Asso, 1801) inhabiting the south eastern Mediterranean Sea, Egypt. Egyptian Journal of Aquatic Research, 38: 147– 156.
- Shalloof, K.A.Sh. and El-Aiatt, A.A.O. (2019). Reproductive biology of European sea bass, *Dicentrarchus labrax* (f. Moronidae) from Bardawil lagoon, north Sinai, Egypt. Abbassa Int. J. Aqua., 12 (1): 53- 64.
- Sparre, P.; Ursin, E. and Venema, S. C. (1989). Introduction to tropical fish stock assessment. Part 1- manual. FAO Fish Tech. Paper, No. 306, 337.
- Vazzoler, A.E.A. (1996). Biologia da reprodução de peixes Teleósteos: teoria e prática. EDUEM, SBI, Maringá.
- Wijeyaratne, M.J.S. and Costa, H.H. (1986). The biology of grey mullets in a tropical lagoon in Sri Lanka I. Age and growth. Bulletin of the National Institute of Oceanography and Fisheries; 20: 163-170
- Wokoma, F.S.; John, C.T. and Enyindah, C.E. (2001). Gestational diabetes mellitus in a Nigerian antenatal population. Tropical Journal of Obstetrics and Gynaecology, 18(2): 56-60.