THERMAL REQUIRMENTS, BIOLOGICAL AND LIFE TABLE PARAMETERS OF *Exochomus nigromaculatus* (GOEZE) (Coleoptera: Coccinellidae) REARED ON THREE APHID SPECIES.

Abdel - Salam, A. H.¹; A. A. Ghanim¹; Hala A. K. El – Serafi ¹; A. H. El-Heneidy ² and Mervat K. El-Sherbeni ²

¹Economic Entomology Department, Faculty of Agriculture, Mansoura University, Mansoura 35516, EGYPT

²Plant Protection Research Institute, Agricultural Research Center, Ministry of Agriculture, Giza, Egypt.

E-mail: adhabdelus@yahoo.com

ABSTRACT

Developmental time and rate of immature stages, growth index, survival percentage, longevity, fecundity, and life table parameters of *Exochomus nigromaculatus* (Goeze) when reared on *Aphis gossypii, Aphis craccivora,* and *Myzus persicae* were studied at three constant temperatures (20, 24, and 28°C). The relationship between developmental rate of each stage and tested temperatures was also regressed.

There were significant variations in total developmental time of immature stages of the predator (male and female) among the three tested temperatures when the predators reared on the three studied preys. Meanwhile, there were no significant variations among the three aphid species at the same temperature. Growth index and developmental rate of E. nigromaculatus male were higher at 28°C than 20 and 24°C when reared on the tested aphid species. Survival percentage of immature stages when reared at 24 and 28°C was higher (100%) on M. persicae than on A. gossypii and A. crccivora (90%). Exochomus nigromaculatus male and female required 263.16 DD to complete their development from egg to adult male when reared on when it was reared on A. gossypii, A. craccivora, and M. persicae. There were no significant differences in pre-ovipositional period among the three tested temperatures. In addition, there were significant variations between inter-oviposition, oviposition, and total longevity when the predator was reared at the three tested temperatures. Male longevity was significantly shorter at 28°C than at 20°C and 24°C which fed on the same prey. Fecundity rate was significantly higher at 28°C than at 20°C and 24°C, when fed on the same prey. The mean generation time (T) and doubling time (DT) were shorter at 28°C than at 20°C and 24°C when fed on the same prey at 28°C. Generally, the value of gross reproductive rate (GRR), the net reproduction rate (R_o), the intrinsic rate of increase (r_m), the finite rate of increase (λ) were higher at 28°C than at 20°C and 24°C.

Keywords: Exochomus nigromaculatus, thermal requirements, biological characteristic, life table, Aphis gossypii, Aphis craccivora, Myzus persicae.

INTRODUCTION

Family Coccinellidae is potentially an important predatory insect group found throughout the world on many economic crops. Some species may have a significant role in biological control of aphid species, whiteflies, and other soft-bodied insects. *Exochomus nigromaculatus* (Goeze) is considered an useful biological control candidate for limiting the abundance of aphids, insect eggs, coccids, and other soft bodied insects in cultivated

Abdel - Salam, A. H. et al.

crops in Egyptian agroecosystem (EI-Serafi, 2006 and Mohamed *et al.*, 2008). Several studies drew attention to the importance of this coccinellid species as a predator. This coccinellid predator could make a good candidate for mass rearing and release in pest hot spot infestations in open fields and greenhouses, because it has a good search activity and a high consumption rate (Atlihan and Kaydan, 2002; Atlihan and Özgökçe, 2002; EI-Serafi, 2006 and Mohamed *et al.*, 2008). In order to use this predator in biological control programs, it is necessary to understand biological and life table attributes for it prior to mass production and release. Knowledge of biological parameters is essential for assessing the potential rate of increase for a population.

Life table parameters are essential to know the general biology of an insect and provide a valuable picture for the fecundity and growth potential of *E. nigromaculatus* under prevailing environmental conditions. Population growth rate is a basic ecological characteristic. It is usually expressed as the intrinsic rate of natural increase (r_m) which is regarded as the best available single description of the population growth of a species under given conditions (Southwood and Henderson, 2000). The intrinsic rate of natural increase (r_m) can be used for predator's selection. Morever, r_m is a suitable for evaluation of the mass rearing quality of biological control agents. It can be determined by its developmental time and reproduction rate. It has been used to compare a species under different environmental conditions and as an index of population rate response to selected preys (Birch, 1948; Hulting *et al.*, 1990.; Roy *et al.*, 2003 and Lanzoni *et al.*, 2004)

However, scanty attention has been paid to the developmental time and rate, growth index, longevity, fecundity and life table parameters of this predator to measure these parameters for mass rearing and release. Therefore, the present study was designed to study certain themal requirements, biological characters and life table parameters of *E. nigromaculatus* at three constant temperatures on three preys.

MATERIALS AND METHODS

I. Rearing of immature stages:

Adults of *E. nigromaculatus* were collected from the fields at the Experimental Research Station, Faculty of Agriculture, Mansoura University and reared on *Aphis gossypii* Glover. The eggs laid by females were collected daily, and monitored until hatching. To avoid cannibalism, hatched larvae were reared individually in petri dishes (9 cm in diameter) in the incubators at 20 ± 0.5 , 24 ± 0.5 and $28\pm0.5^{\circ}$ C. The relative humidity was $60.0\pm5.0\%$ and the photoperiod was 14:10 (L: D) with each temperature. A piece of filter paper was placed on the bottom of each dish to provide a walking surface for the larvae. Twenty larvae from the predator were reared on three aphid species namely, *A. gossypii, Aphis craccivora* Koch., and *Myzus persicae* (Sulzer). Each reared larva was considered a replicate. The developmental time and rate (1/developmental time) (Omakar and James, 2004) of immature stages, survival from eggs to adult eclosion, and sex ratio were recorded. The ability of the larvae to moult and metamorphose on the tested preys was determined as (a) percentage of individuals transforming

into adults, and (b) average period required. The ratio of (a) to (b) then represented the insect's "growth index" (Saxena, 1969).

Developmental times for eggs, larval instars, total larval stage, pupal stage as well as total immature stages were used to calculate development rates, which were regressed against temperature. The regression parameters and slopes were used to estimate the lower temperature threshold for developmental (to) and the thermal constant K, as described by Campbell *et al.* (1974).

II. Rearing of adult stage:

After eclosion, 10 males and 10 females from this predator were also fed on the three tested aphid species until development was completed. The longevity of females was divided to three periods according to Phoofolo and Obrycki (1995) and Lanzoni *et al.* (2004). The pre-oviposition period was measured as the number of days between female eclosion and initiation of egg laying, while inter-oviposition one as the number of days between two successive ovipositions, and finally the oviposition period was the number of days during which oviposition occurred. The fecundity of female, fecundity rate (number of progeny produced per female per day) and the longevity of males were recorded.

Life table parameters were calculated using a BASIC computer program (Abou-Setta *et al.* 1986) for females reared on the three tested aphid species. This computer program is based on Birch's method (1948) for the calculation of an animal's life table. Constructing a life table, using rates of age-specific (Lx), and fecundity (Mx) for each age interval (x) was assessed. The following population growth parameters were determined: the mean generation time (*T*), gross reproductive rate (GRR) (= Σ Mx), the net reproductive increase (*R*₀), the intrinsic rate of increase (*r*_m), and the finite rate of increase (λ). The doubling time (*DT*) was calculated according to Mackauer's method (Mackauer, 1983). The life tables were prepared from data recorded daily on developmental time (egg to first egg laid), sex ratio, the number of deposited eggs, the fraction of eggs reaching maturity, and the survival of females. Interval of one day was chosen as the age classes for constructing the life table.

III. Data analysis:

Data of developmental times of immature stages, consumption of larvae and adults, pre-oviposition, inter-oviposition, and oviposition periods, total longevity of females, fecundity, fecundity rate, and the males longevity of *E. nigromaculatus* reared on *A. gossypii, A. craccivora*, and *M. persicae* at three tested temperatures were subjected for one way analysis of variance (ANOVA), and the means were separated using Duncan's Multiple Range Test (CoHort Software, 2004).

RESULTS

1- Developmental times of immature stages A. Male

Analysis of variance (ANOVA) indicated that there was significant variations in the incubation periods for male among the three tested temperatures (20, 24, and 28°C), when the predators reared on the three

tested preys (*A. gossypii, A. craccivora*, and *M. persicae*) (Table 1). Meanwhile, there were no significant variations among the three aphid species at the same temperature.

Data in Table (1) showed that developmental time of the four larval instars was 4.2, 4.1, 4.2, and 6.4 days, respectively at 20°C, 3.4, 3.1, 3.2, and 4.3 days at 24°C, and 2.2, 2.2, 2.2, and 3.1 days in succession at 28°C, with no significant difference in 1st, 2nd, and 3rd instar larvae when reared the predator on *A. gossypii* as a prey. While in the 4th instar, there was a significant variation among the three tested temperatures. The developmental time of larval stage was 18.9, 14.0, and 9.5 days, with a significant difference. The total developmental time of immature stages was 45.8, 33.6, and 20.5 days at 20, 24, and 28°C with a significant difference.

Table (1) showed that developmental times of the four larval instars, when reared *E. nigromaculatus* on *A. craccivora* were 4.1, 4.2, 4.2, and 6.3 days, respectively at 20°C, 3.3, 3.2, 3.2, and 4.3 days at 24°C, and 2.1, 2.2, 2.2, and 3.4 days in succession at 28°C with no significant differences in 1st, 2nd, and 3rd instar larvae. While in the 4th instar, there was a significant variation between the three tested temperatures. The developmental time of larval stage was 18.8, 14.0, and 9.9 days, with a significant difference between the three tested temperatures. The pupal stage averaged 15.7, 10.4, and 4.7 days at 20, 24, and 28°C, with a significant difference. The total developmental time of immature stages was 45.8, 33.8, and 20.9 days at 20, 24, and 28°C, with a significant difference.

On *M. persicae* as a prey, data in Table (1) showed that developmental times of the four larval instars were 4.3, 4.3, 4.3, and 6.4 days, respectively at 20°C, 3.2, 3.3, 3.3, and 4.3 days at 24°C, and 2.2, 2.3, 2.3, and 3.3 days in succession at 28°C, with no significant differences in 1st, 2nd, and 3rd instar larvae. While in the 4th instar, there was a significant variation among the three tested temperatures. The developmental time of larval stage was 19.3, 14.1, and 10.1 days with a significant difference among the three tested temperatures. The pupal stage averaged 15.8, 10.3, and 4.7 days at 20, 24, and 28°C with a significant difference. The total developmental times of immature stages were 46.4, 33.8, and 21.1 days at 20, 24, and 28°C, with a significant difference.

B. Female

Based on the statistical analysis, there were significant variations in the incubation period for females among the three tested temperatures (20, 24, and 28°C), when the female predators reared on the three tested preys (*A. gossypii, A. craccivora*, and *M. persicae*) (Table 2).

	species at three constant temperatures.										
Prey	Temp.	Egg		La	rval instars	5		Pupal	Total		
species	(°C)	Laa	1 st	2 nd	3 rd	4 th	Total	stage	Total		
	20	11.3±	4.2±	4.1±	4.2±	6.4±	18.7±	15.6±	45.4±		
iid⁄issob		0.78 a ^A	0.75 a ^A	0.68 a ^A	0.75 a ^A	0.79 a ^A	0.93 a ^A	0.88 a ^A	1.14 a ^A		
ſss	24	9.4±	3.4±	3.1±	3.2±	4.3±	13.9±	10.2±	33.4±		
go		0.80 ab ^A	0.80 a ^A	0.68 a ^A	0.75 a ^A	0.78 b ^A	1.01 b ^A	0.75 b ^A	0.88 b ^A		
A.	28	6.3±	2.2±	2.1±	2.1±	3.1±	9.6±	4.7±	20.4±		
		0.78 b ^A	0.75 a ^A	0.68 a ^A	0.68 a ^A	0.68 b ^A	0.88 c ^A	0.78 c ^A	0.94 c ^A		
ы	20	11.3±	4.1±	4.2±	4.2±	6.3±	19.1±	15.7±	46.0±		
ore		0.78 a ^A	0.68 a ^A	0.75 a ^A	0.75 a ^A	0.78 a ^A	0.90 a ^A	0.78 a ^A	1.05 a ^A		
civ	24	9.4±	3.3±	3.2±	3.2±	4.3±	14.0±	10.4±	33.6±		
craccivorae		0.80 ab ^A	0.78 a ^A	0.75 a ^A	0.75 a ^A	0.78 b ^A	1.03 b ^A	0.79 b ^A	0.94 b ^A		
	28	6.3±	2.1±	2.2±	2.2±	3.4±	9.8±	4.7±	20.4±		
A.		0.78 b ^A	0.68 a ^A	0.75 a ^A	0.75 a ^A	0.80 b ^A	1.02 c ^A	0.78 c ^A	0.94 c ^A		
6	20	11.3±	4.3±	4.3±	4.3±	6.4±	19.3±	15.8±	46.2±		
Sat		0.78 a ^A	0.78 a ^A	0.78 a ^A	0.78 a ^A	0.80 a ^A	1.00 a ^A	0.86 a ^A	0.75 a ^A		
rsic	24	9.4±	3.2±	3.3±	3.3±	4.3±	14.1±	10.3±	34.0±		
M. persicae		0.80 ab ^A	0.75 a ^A	0.78 a ^A	0.78 a ^A	0.78 b ^A	0.98 b ^A	0.78 b ^A	0.87 b ^A		
M.	28	6.3±	2.2±	2.3±	2.3±	3.3±	10.1±	4.7±	21.1±		
1		0.78 b ^A	0.75 a ^A	0.78 a ^A	0.78 a ^A	0.78 b ^A	0.89 c ^A	0.78 c ^A	0.82 c ^A		
	A set of the set of th										

Table (1). Developmental times (mean±SE) in days of immature stages of *E. nigromaculatus* male when reared on three prey species at three constant temperatures.

^aMeans followed by the same small letter in a column among the three temperatures on each prey species or same capital letter in a column among the three prey species at the same temperature are not significantly different at the 1% level of probability (Duncan's MultipleRangeTest).

Table (2). Deve	elopme	ntal times (r	nean±SE	E) in da	ays of ir	nmatui	re st	ages			
of	E. nig	romaculatus	female	when	reared	on th	ree	prey			
species at three temperatures.											

Duran and a	Temp.	F			Larval ins	tar		Dura	Tetal
Prey species	(°C)	Egg	1 st	2 nd	3 rd	4 th	Total	Pupa	Total
	20	11.3±	4.3±	4.2±	4.3±	6.4±	19.2±	15.4±	45.8±
ïď		0.78 a ^A	0.78 a ^A	0.75 a ^A	0.78 a ^A	0.80 a ^A	0.96 a ^A	0.79 a ^A	1.01 a ^A
ssy	24	9.4±	3.4±	3.4±	3.4±	4.3±	14.2±	10.2±	33.8±
gossypii		0.80 ab ^A	0.80 a ^A	0.80 a ^A	0.80 a ^A	0.78 b ^A	0.97 b ^A	0.75 b ^A	0.92 b ^A
A.	28	6.3±	2.1±	2.2±	2.2±	3.1±	9.6±	4.7±	20.2±
		0.78 b ^A	0.68 a ^A	0.75 a ^A	0.75 a ^A	0.68 b ^A	1.06 c ^A	0.78 c ^A	0.86 c ^A
Φ	20	11.3±	4.3±	4.2±	4.3±	6.4±	19.0±	15.7±	46.0±
ora		0.78 a ^A	0.78 a ^A	0.75 a ^A	0.78 a ^A	0.80 a ^A	0.98 a ^A	0.78 a ^A	0.98 a ^A
craccivorae	24	9.4±	3.4±	3.4±	3.4±	4.3±	14.3±	10.3±	33.9±
rac		0.80 ab ^A	0.80 a ^A	0.80 a ^A	0.80 a ^A	0.78 b ^A	0.96 b ^A	0.78 b ^A	1.03 b ^A
А. с	28	6.3±	2.1±	2.2±	2.2±	3.3±	9.9±	4.7±	20.4±
4		0.78 b ^A	0.68 a ^A	0.75 a ^A	0.75 a ^A	0.78 b ^A	1.04 c ^A	0.78 c ^A	0.96 c ^A
	20	11.3±	4.4±	4.3±	4.4±	6.4±	19.5±	15.7±	46.3±
cae		0.78 a ^A	0.80 a ^A	0.78 a ^A	0.80 a ^A	0.80 a ^A	1.01 a ^A	0.78 a ^A	1.02 a ^A
rsic	24	9.3±	3.3±	3.3±	3.3±	4.4±	14.3±	10.3±	34.0±
M. persicae		0.78 ab ^A	0.78 a ^A	0.78 a ^A	0.78 a ^A	0.80 b ^A	1.06 b ^A	0.78 b ^A	0.92 b ^A
M.	28	6.3±	2.2±	2.2±	2.3±	3.3±	10.0±	4.6±	21.0±
aM		0.78 b ^A	0.75 a ^A	0.75 a ^A	0.78 a ^A	0.78 b ^A	0.78 c ^A	0.80 c ^A	0.78 c ^A

^aMeans followed by the same small letter in a column among the three temperatures on each prey species or same capital letter in a column among the three prey species at the same temperature are not significantly different at the 1% level of probability (Duncan's Multiple Range test)

Meanwhile, there were no significant variations among the three aphid species at the same temperature (Table 2).

Data in Table (2) showed that developmental times of the four larval instars were 4.3, 4.2, 4.3, and 6.4 days, respectively at 20°C, 3.4, 3.4, 3.4, and 4.3 days at 24°C, and 2.1, 2.2, 2.2, and 3.1 days in succession at 28°C, with no significant differences in 1st, 2nd, and 3rd instar larvae when reared the predator on *A. gossypii* as a prey. While in the 4th instar, there was a significant variation among the three tested temperatures. The developmental time of larval stage was 19.2, 14.5, and 9.6 days with a significant difference among the three tested temperatures. The pupal stage averaged 15.4, 10.2, and 4.7 days at 20, 24, and 28°C, with a significant difference. The total developmental time of immature stages was 45.9, 34.1, and 20.6 days at 20, 24, and 28°C, with a significant difference.

Table (2) showed that developmental times of the four larval instars when reared *E. nigromaculatus* on *A. craccivora* were 4.3, 4.2, 4.3, and 6.4 days, respectively at 20°C, 3.4, 3.4, 3.4, and 4.3 days at 24°C, and 2.1, 2.2, 2.2, and 3.3 days in succession at 28°C, with no significant difference in 1st, 2nd, and 3rd instar larvae. While in the 4th instar, there was a significant variation among the three tested temperatures. The developmental times of larval stage were 19.2, 14.5, and 9.8 days, with a significant difference among the three tested temperatures. The pupal stage averaged 15.7, 10.3, and 4.7 days at 20, 24, and 28°C, with a significant difference. The total developmental time of immature stages was 46.0, 34.2, and 20.8 days at 20, 24, and 28°C, with a significant difference.

On *M. persicae* as a prey, data in Table (2) showed that developmental times of the four larval instars were 4.4, 4.3, 4.4, and 6.4 days, respectively at 20°C, 3.3, 3.3, 3.3, and 4.4 days at 24°C, and 2.2, 2.2, 2.3, and 3.3 days in succession at 28°C, with no significant difference in 1st, 2nd, and 3rd instar larvae. While in the 4th instar, there was a significant variation among the three tested temperatures. The developmental time of larval stage was 19.5, 14.3, and 10.0 days, with a significant difference among the three tested temperatures. The pupal stage averaged 15.7, 10.3, and 4.6 days at 20, 24, and 28°C, with a significant difference. The total developmental time of immature stages was 46.5, 33.9, and 20.9 days at 20, 24, and 28°C, with a significant difference.

2. Growth index (GI) and developmental rate (DR)

Growth index of *E. nigromaculatus* male was 1.97, 2.68, and 4.39 at the three tested temperatures (20, 24, and 28°C, respectively) when reared on *A. gossypii* (Table 3). Meanwhile for female, they were 1.96, 2.64, and 4.37 at the three tested temperatures. GI of *E. nigromaculatus* male was 1.97, 2.66, and 4.31 at the three tested temperatures (20, 24, and 28°C, respectively), when reared on *A. craccivora* (Table 3). Meanwhile for female, they were 1.96, 2.63, 4.33 at the three tested temperatures. GI of *E. nigromaculatus* for female, they were 1.96, 2.63, 4.33 at the three tested temperatures. GI of *E.* tested temperatures. GI of *E.* nigromaculatus male was 1.97, 2.66, and 4.31 at the three tested temperatures (20, 24, and 28°C, respectively), when reared on *A. craccivora* (Table 3). Meanwhile for female, they were 1.96, 2.63, 4.33 at the three tested temperatures. GI of *E.*

nigromaculatus male was 1.94, 2.96, and 4.74 at the three tested temperatures (20, 24, and 28°C, respectively) when reared on *M. persicae* (Table 3). Meanwhile for female, they were 1.94, 2.95, and 4.78 at the three tested temperatures.

Developmental rates of *E. nigromaculatus* male and female were 0.02, 0.03, and 0.05 at the three tested temperatures (20, 24, and 28°C, respectively), when reared on *A. gossypii* (Table 3). DR of *E. nigromaculatus* male and female was 0.02, 0.03, and 0.05 at the three tested temperatures respectively, when reared on *A. craccivora* (Table 3). DR of *E. nigromaculatus* male and female was 0.02, 0.03, and 0.05, and 0.05 at the three tested temperatures respectively male and female was 0.02, 0.03, and 0.05 at the three tested temperatures.

In general, GI and DR were better for *E. nigromaculatus* adults (male and female) when reared on the three tested preys (*A. gossypii, A. craccivora*, and *M. persicae*) at 28°C than at 20 and 24°C.

temperatures.									
Prey species	Sex	Temp. (°C)	Growth index	Developmental rate					
		20	1.97	0.02					
	8	24	2.68	0.03					
ijdkssob.		28	4.39	0.05					
ss		20	1.96	0.02					
go	Ŷ	24	2.64	0.03					
A.		28	4.37	0.05					
		20	1.97	0.02					
ora	° ₽	24	2.66	0.03					
ivc		28	4.31	0.05					
craccivora		20	1.96	0.02					
Crë		24	2.63	0.03					
Ϋ́		28	4.33	0.05					
		20	1.94	0.02					
Φ	8	24	2.96	0.03					
ca		28	4.74	0.05					
M. persicae		20	1.94	0.02					
þe	Ŷ	24	2.95	0.03					
M.		28	4.78	0.05					

Table (3). Growth index and developmental rate of male and female of *E. nigromaculatus* reared on different aphid species at different temperatures.

3. Survival percentage:

Survival percentages of larval instars, pupal stage, and total immature stages of *E. nigromaculatus* male were 100, 100, 100, 90, 100, and 90% at 20°C, 90, 100, 100, 100, 100, and 90% at 24°C, and 100, 100, 90, 100, 100, and 90% at 28°C when reared on *A. gossyppii* (Table 4). Meanwhile for female, they was 90, 100, 100, 100, 100, and 90% at 20°C, 100, 100, 90, 100, and 90% at 24°C, and 90, 100, 100, 100, 100, and 90% at 28°C.

Survival percentages of larval instars, pupal stage, and total immature stages of *E. nigromaculatus* male were 90, 100, 100, 100, 100, and 90% at 20°C, 100, 100, 100, 100, 90, and 90% at 24°C, and 100, 100, 100,

90, 100, and 90% at 28°C when reared on *A. craccivora* (Table 4). Meanwhile for female, they was 100, 100, 90, 100, 100, and 90% at 20°C, 100, 100, 100, 100, 90, and 90% at 24 and 28°C.

Survival percentages of larval instars, pupal stage, and total immature stages of *E. nigromaculatus* male were 100, 90, 100, 100, 100, and 90% at 20°C, 100, 100, 100, 100, 100, and 100% at 24 and 28°C, when reared on *M. persicae* (Table 4). The same trend was recorded with female.

Generally, data in Table (4) indicated that the survival percentages of immature stages when reared at 24 and 28°C were higher (100%) on *M. persicae* than on *A. gossypii* and *A. crccivora* (90%).

Table (4). Survival percentages of immature stages of of male and female of *E. nigromaculatus* reared on different aphid species at different temperatures.

	Cov	Temp.		Larval	instars		Duna	Total	
Prey species	Sex	(°C)	1 st	2 nd	3 rd	4 th	Pupa	TOLAI	
		20	100.0	100.0	100.0	90.0	100.0	90.0	
	8	24	90.0	100.0	100.0	100.0	100.0	90.0	
		28	100.0	100.0	90.0	100.0	100.0	90.0	
A .gossypii		20	90.0	100.0	100.0	100.0	100.0	90.0	
	Ŷ	24	100.0	100.0	100.0	90.0	100.0	90.0	
		28	90.0	100.0	100.0	100.0	100.0	90.0	
		20	90.0	100.0	100.0	100.0	100.0	90.0	
	^к о	24	100.0	100.0	100.0	100.0	90.0	90.0	
A. craccivora		28	100.0	100.0	100.0	90.0	100.0	90.0	
A. CIACCIVUIA	Ŷ	20	100.0	100.0	90.0	100.0	100.0	90.0	
		24	100.0	100.0	100.0	100.0	90.0	90.0	
		28	100.0	100.0	100.0	100.0	90.0	90.0	
		20	100.0	90.0	100.0	100.0	100.0	90.0	
	3	24	100.0	100.0	100.0	100.0	100.0	100.0	
		28	100.0	100.0	100.0	100.0	100.0	100.0	
M. persicae	Ŷ	20	100.0	100.0	100.0	100.0	90.0	90.0	
		24	100.0	100.0	100.0	100.0	100.0	100.0	
		28	100.0	100.0	100.0	100.0	100.0	100.0	

4. Degree-Day Requirements:

Minimum developmental thresholds (T_o) of egg stage, four larval instars, larval stage, pupal stage, and total immature stages of *E. nigromaculatus* male were 10.23, 12.27, 10.40, 12.56, 12.00, 8.66, 17.02, and 14.92°C, respectively, when reared on *A. gossypii* (Table 5). Concerning the female, correspondent values were 10.23, 12.56, 12.20, 12.27, 12.17, 13.77, 17.02, and 14.92°C, respectively, when reared on *A. gossypii* (Table 6).

Minimum developmental thresholds of egg stage, larval instars, larval stage, pupal stage, and total immature stages of *E. nigromaculatus* male were 10.23, 12.67, 12.20, 12.78, 10.67, 12.18, 17.67, and 14.92°C, respectively, when reared on *A. craccivora* (Table 5). Regarding the females, correspondent values were 10.23, 12.67, 12.20, 12.78, 11.67, 12.18, 17.67 and 14.92°C, respectively (Table 6).

Minimum developmental thresholds of egg stage, larval instars, larval stage, pupal stage, total immature stages of *E. nigromaculatus* male were 10.23, 12.43, 11.32, 11.35, 12.18, 17.67, and 14.92°C, respectively when reared on *M. persicae* (Table 5). For female, correspondent values were 10.23, 12.78, 12.20, 12.00, 11.53, 12.18, 17.67 and 14.92°C, respectively (Table 6).

Exochomus nigromaculatus male and female required 263.16 DD to complete their development from egg stage to adult male, when reared on when reared on *A. gossypii, A. craccivora*, and *M. persicae* (Tables 5 and 6).

Table	(5).	Linear	regressi	on an	alysis	of	tempera	atures	versus
		devel	opmental	rates,	degre	e-day	's requ	liremen	ts, and
		minim	num d	evelopi	nental	th	reshol	ds c	of <i>E.</i>
		nigrol	maculatus	s male	when	reare	d on /	4. goss	sypii, A.
		cracc	<i>ivora</i> , and	M. per	sicae.				

Predator stage or	Regression	R ²	DD's	T₀					
instar	equation								
A. gossypii									
Egg stage	Y = - 0.09+0.0088x	0.9423	113.64	10.23					
1 st L	Y = - 0.3533+0.0288x	0.9292	34.72	12.27					
2 nd L	Y =- 0.26 +0.025x	0.9709	40.00	10.40					
3 rd L	Y = - 0.3767+0.03x	0.9453	33.33	12.56					
4 th L	Y = -0.24 + 0.02x	1	50.00	12.00					
Larval stage	Y = - 0.0433+0.005x	0.9231	200.00	8.66					
Pupal stage	Y = -0.32 + 0.0188x	0.8929	53.19	17.02					
Total	Y = -0.0567 + 0.0038x	0.9643	263.16	14.92					
	A. cracci	vora							
Egg stage	Y = - 0.09+0.0088x	0.9423	113.64	10.23					
1 st L	Y = -0.38 + 0.03x	0.9231	33.33	12.67					
2 nd L	Y = -0.35 + 0.0287x	0.9514	34.84	12.205					
3 rd L	Y = - 0.3833+0.03x	0.9643	33.33	12.78					
4 th L	Y = - 0.1867+0.0175x	0.9932	57.14	10.67					
Larval stage	Y = - 0.0767+0.0063x	0.9868	158.73	12.18					
Pupal stage	Y = - 0.3533+0.02x	0.9231	50.00	17.67					
Total	Y = - 0.0567+0.0038x	0.9643	263.16	14.92					
	M. persi	cae							
Egg stage	Y = -0.09 + 0.0088x	0.9423	113.64	10.23					
1 st L	Y = - 0.3567+0.0287x	0.9038	34.84	12.43					
2 nd L	Y = - 0.2967+0.0262x	0.9643	38.17	11.32					
3 rd L	Y = - 0.2967+0.0262x	0.9643	38.17	11.32					
4 th L	Y = - 0.2133+0.0188x	0.9985	53.19	11.35					
Larval stage	Y = - 0.0767+0.0063x	0.9868	158.73	12.18					
Pupal stage	Y = -0.3533 + 0.02x	0.9231	50.00	17.67					
Total	Y = 0.0567 + 0.0038x	0.9643	263.16	14.92					

Table (6).Linear regression analysis of temperatures versus
developmental rates, degree-days requirements, and
minimum developmental thresholds of *E.*
nigromaculatus female when reared on *A. gossypii, A.*
craccivora, and *M. persicae*.

Predator stage or											
instar	equation	ĸ	5 00	10							
A. gossypii											
Egg stage	Y = -0.09 + 0.0088x	0.9423	113.64	10.23							
1 st L	Y = -0.3767 + 0.03x	0.9453	33.33	12.56							
2 nd L	Y = -0.35 + 0.0287x	0.9514	34.84	12.20							
3 rd L	Y = - 0.3533+0.0288x	0.9292	34.72	12.27							
4 th L	Y = - 0.2433+0.02x	0.9948	50.00	12.17							
Larval stage	Y = - 0.1033 +0.0075x	0.9643	133.33	13.77							
Pupal stage	Y = -0.32 + 0.0188x	0.8929	53.19	17.02							
Total	Y =- 0.0567 +0.0038x	0.9643	263.16	14.92							
	A. craccivo	ora									
Egg stage	Y = - 0.09+0.0088x	0.9423	113.64	10.23							
1 st L	Y = -0.38 + 0.03x	0.9231	33.33	12.67							
2 nd L	Y = -0.35 + 0.0287x	0.9514	34.84	12.20							
3 rd L	Y = - 0.3833+0.03x	0.9643	33.33	12.78							
4 th L	Y = - 0.1867+0.0175x	0.9932	57.14	10.67							
Larval stage	Y = -0.0767 + 0.0063x	0.9868	158.73	12.18							
Pupal stage	Y = - 0.3533+0.02x	0.9231	50.00	17.67							
Total	Y= - 0.0567+0.0038x	0.9643	263.16	14.92							
	M. persic	ae									
Egg stage	Y =- 0.09+0.0088x	0.9423	113.64	10.23							
1 st L	Y = -0.3833 + 0.03x	0.9643	33.33	12.78							
2 nd L	Y =- 0.35 +0.0287x	0.9514	34.84	12.20							
3 rd L	Y = - 0.33+0.0275x	0.9758	36.36	12.00							
4 th L	Y = - 0.2167+0.0188x	0.9985	53.19	11.53							
Larval stage	Y= - 0.0767+0.0063x	0.9868	158.73	12.18							
Pupal stage	Y = - 0.3533+0.02x	0.9231	50.00	17.67							
Total	Y = - 0.0567+0.0038x	0.9643	263.16	14.92							

5. Longevity and fecundity of adult stage:

Longevity and fecundity of *E. nigromaculatus* when reared on *A. gossypii, A. craccivora,* and *M. persicae* at the three tested temperatures (20, 24, and 28°C) are given in Table (7).

On *A. gossypii* as a prey, pre-ovipositional, inter-oviposition, ovipositional, and total longevity periods lasted 11.2, 36.8, 57.2, and 104.2 days, respectively at 20°C, while these periods lasted 10.1, 23.3, 37.9, and 71.3 days at 24°C, and 9.7, 24.6, 30.1, and 64.4 days at 28°C. There were no significant differences in pre-ovipositional period among the three tested temperatures. In addition, there were significant variations between inter-oviposition, oviposition, and total longevity when the predator was reared at the three tested temperatures (Table 7). Male longevity was significantly shorter (55.5 days) at 28°C than at 20°C and 24°C (95.5 and 62.5 days) which fed on the same prey. Concerning the fecundity of females, the

J. Agric. Sci. Mansoura Univ., 34 (7), July, 2009

average number of eggs per female was 489.3, 516.3, and 549.8, with significant differences among the three tested temperatures (Table 7). In addition, results in Table (7) showed that fecundity rate was significantly higher (18.3) at 28°C than at 20°C and 24°C (8.5 and 13.6) when fed on the same prey.

				Long	evity		•	Fecundity
Aphis Temp. species (°C)		Sex	Pre- oviposition	Inter- oviposition	Oviposition	Total longevity	Mean total fecundity	rate (No. eggs/Female / day)
	20	3	-	-	-	95.5±1.1 a ^A	-	-
		Ŷ	11.2±1.1 a ^A	36.8±1.7 a ^A	57.2±1.7 a ^A	104.2±1.2 a ^A	489.3±3.3 c ^A	8.55±0.79 c ^A
ïď	24	6	-	-	-	62.5±1.2 b ^A	-	-
iid/ssob:		Ŷ	10.1±1.1 a ^A	23.3±1.4 b ^B	37.9±1.2 b ^A	71.3±1.2 b ^A	516.3±3.4 b ^A	13.6±1.03 b ^A
.gc	28	6	-	-	-	55.5±1.2 c ^B	-	-
A		Ŷ	9.7±0.98 a ^A	24.6±1.5 b ^B	30.1±1.5 c ^B	64.3±1.3 c ^B	549.8±3.9 a ^B	18.3±1.2 a ^A
	20	5	-	-	-	89.0±1.2 a ^B	-	-
ą		4	12.6±1.1 a ^A	34.8±1.4 a ^B	50.7±1.5 a ^B	97.9±1.2 a ^C	459.7±2.8 c ^C	9.1±0.71 c ^A
A. craccivora	24	0 ³	-	-	-	53.0±1.2 c ^B	-	-
acci		Ŷ	10.4±0.88 b ^A	18.4±1.1 c ^C	33.1±1.3 b ^B	62.0±1.3 c ^A	489.4±3.8 b ^B	14.8±0.99 b ^A
· cu	28	5	-	-	-	58.5±1.1 b ^A	-	-
A		Ŷ	9.7±0.98 b ^A	31.6±1.5 b ^A	27.9±1.7 c ^C	69.2±1.1 b ^A	535.3±4.3 a ^C	19.7±1.5 a ^A
	20	°3	-	-	-	93.5±1.1 a ^{AB}	-	-
		Ŷ	11.2±1.1 a ^A	37.6±1.6 a ^A	52.3±1.5 a ^B	101.4±1.1 a ^B	468.3±3.1 c ^B	9.0±0.69 c ^A
cae	24	03	-	-	-	64.5±1.1 b ^A	-	-
M. persicae N N N		Ŷ	10.1±1.1 a ^A	29.3±1.4 b ^A	32.9±1.3 c ^B	72.4±1.3 b ^A	471.3±3.4 b ^C	14.3±1.02 b ^A
	28	03	-	-	-	57.0±1.2 c ^A	-	-
Z		Ŷ	9.0±1.1 a ^A	18.8±1.5 c ^C	36.0±1.5 b ^A	63.8±1.4 c ^B	580.3±3.8 a ^A	16.1±1.2 a ^B

Table (7) Longevity (mean±SE) in days of *E. nigromaculatus* when reared on certain aphid species at different temperatures.

^aMeans followed by the same small letter in a column between the three temperatures on each prey species or same capital letter in a column between the three prey species at the same temperature are not significantly different at the 1% level of probability (Duncan's Multiple Range Test).

Pre-oviposition, inter-oviposition, oviposition, and total longevity periods were 12.6, 34.8, 50.7, and 98.1 days, respectively at 20°C, while these periods lasted 10.4, 18.4, 33.1, and 61.9 days at 24°C, and 9.7, 31.6, 27.9, and 69.2 days at 28°C, when the predator was reared on *A. craccivora* as a prey. There were significant variations between pre-oviposition, inter-oviposition, oviposition, and total longevity when the predator was reared at the three tested temperatures (Table 7). Male longevity was significantly shorter (69.2 days) at 28°C than at 20°C and 24°C (89.0 and 53.0 days) when fed on the same prey. Concerning the fecundity of females, the average number of eggs per female was 459.7, 489.4, and 535.3, with significant differences among the three tested temperatures (Table 7). In addition, results in Table (8) showed that fecundity rate was significantly higher (19.2) at 28°C than at 20°C and 24°C (9.1 and 14.8) when fed on the same prey.

The durations of pre-ovipositional, inter-ovipositional, ovipositional, and total longevity when the predator was reared on *A. craccivora* lasted 11.2, 37.6, 52.3, and 101.1 days, respectively at 20°C, while these periods

lasted 10.1, 29.3, 32.9, and 72.3 days at 24°C, and 9.0, 18.8, 36.0, and 63.8 days at 28°C. There were no significant differences in pre-ovipositional period among the three tested temperatures. In addition, there were significant variations between inter-oviposition, oviposition, and total longevity when the predator was reared at the three tested temperatures (Table 7). Male longevity was significantly shorter (57.0 days) at 28°C than at 20°C and 24°C (93.5 and 64.5 days) when fed on the same prey. Concerning the fecundity of females, the average number of eggs per female was 468.3, 471.3, and 580.3 with significant differences among the three tested temperatures (Table 7). In addition, results in Table (7) showed that fecundity rate was significantly higher (16.1) at 28°C than at 20°C and 24°C (8.9 and 14.3) when fed on the same prey.

6. Life table parameters

Data presented in Table (8) illustrate the life table parameters of *E. nigromaculatus* females when reared on *A. gossypii, A. craccivora*, and *M. persicae* at the three tested temperatures (20, 24, and 28°C).

The mean generation time (T) was 67.68, 55.15, and 38.91 days at 20, 24, and 28°C, respectively when reared on A. gossypii. The population of this predator could be doubled every 88.69, 71.39, and 5.09 days at 20, 24, and 28°C, respectively when reared on A. gossypii. The value of gross reproductive rate (GRR) was higher (235.05) at 24°C than at 20°C and 28°C (220.2 and 222.65). GRR refers to the sum of the average number of females produced per living female per day. This value is greater than the simple mean estimate of total fecundity per female per generation. The net reproduction rate (R_o), representing the total female births was 211.55 at 24°C. This meant that the population of this predator would be able to multiply 211.55 times when fed on A. gossypii at the end of each generation. Ro was 198.18 at 20°C and 200.39 at 28°C. The value of the intrinsic rate of increase (rm) was 0.0078, 0.0097, and 0.1362 when the predator was reared on A. gossypii at the three tested temperatures. The finite rate of increase (λ) was 1.0812, 1.1019, and 1.1459 at the three tested temperatures (20, 24, and 28°C) that the population had the capacity to multiply 1.0812, 1.1019, and 1.1459 times per female per day. From data illustrated in Figure (1), it could be noted that the survivorship (Lx) for female age intervals was 90 at the three tested temperatures which means that most of eggs had developed to maturity, and death happened gradually after an extended ovipositional period. Maximum ovipositional rate per female per day (Mx) was 3.95 on 30th day, 5.85 on 14th day, and 7.00 on 10th day at the three tested temperatures (20, 24, and 28°C), respectively (Fig. 1).

The mean generation time (T) was 67.80, 51.59, and 36.61 on *A. craccivora*, respectively at the three tested temperatures. The population of this predator could be doubled every 89.89, 6.84, and 4.72 days on *A. craccivora*, respectively at the three tested temperatures. The value of gross reproductive rate (GRR) was higher (241.35) at 28°C than at 20°C and 24°C (207.05 and 206.75). The net reproduction rate (R_o), representing the total female births was 217.22 at 28°C. This meant that the population of this predator would be able to multiply 217.22 times when fed on *A. craccivora* at the end of each generation. R_o was 186.35 at 20°C and 186.08 at 24°C. The

value of the intrinsic rate of increase (r_m) was 0.0077, 0.1012, and 0.1469, when the predator was reared on *A. craccivora* at the three tested temperatures. The finite rate of increase (λ) was 1.0801, 1.1066, and 1.0583 at the three tested temperatures that the population had the capacity to multiply 1.0801, 1.1066, and 1.0583 times per female per day. From the data illustrated in Figure (2), it could be noted that the survivorship (Lx) for female age intervals was 90 at the three tested temperatures which means that most of eggs had developed to maturity, and death happened gradually after an extended ovipositional period. Maximum oviposition rate per female per day (Mx) was 4.15 on 12th day, 7.60 on 19th day, and 10.50 on 3rd day at the three tested temperatures, respectively (Fig. 2).

The mean generation time (T) was 67.34, 54.09, and 37.38 on M. persicae, respectively at the three tested temperatures. The population of this predator could be doubled every 88.98, 6.93, 4.57 days on M. persicae, respectively at the three tested temperatures. The value of gross reproductive rate (GRR) was higher (290.19) at 28°C than at 20°C and 24°C (210.75 and 223.5). The net reproduction rate (R_0), representing the total female births was 290.15 at 28°C. This meant that the population of this predator would be able to multiply 290.15 times when fed on M. persicae at the end of each generation. Ro was 189.68 at 20°C and 223.50 at 24°C. The value of the intrinsic rate of increase (rm) was 0.0077, 0.1000, and 0.1516 when the predator was reared on *M. persicae* at the three tested temperatures. The finite rate of increase (λ) was 1.0810, 1.1051, and 1.1637 at the three tested temperatures that the population had the capacity to multiply 1.0810, 1.1051, and 1.1637 times per female per day. From data illustrated in Figure (3), it could be noted that the survivorship (Lx) for female age intervals was 90, 100, and 100 at 20, 24, and 28°C, respectively which means that most of eggs had developed to maturity, and death happened gradually after an extended ovipositional period. Maximum ovipositional rate per female per day (Mx) was4.45 on 19th day, 6.30 on 9th day, and 9.65 on 19th day at the three tested temperatures (20, 24, and 28°C), respectively (Fig. 3).

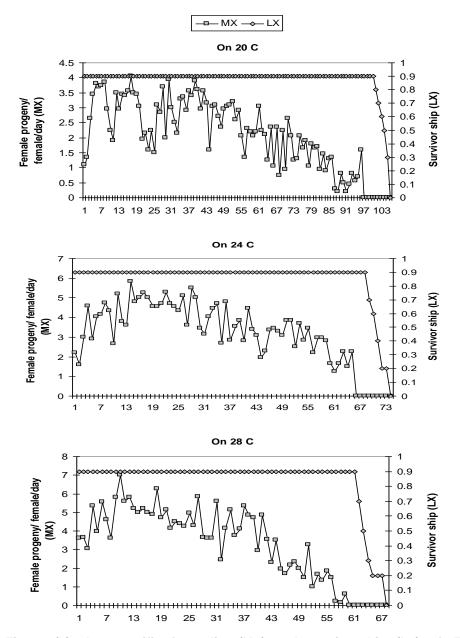


Figure (1). Age-specific fecundity (Mx) and survivorship (Lx) of *E. nigromaculatus* when reared on *A. gossypii* at different temperatures.

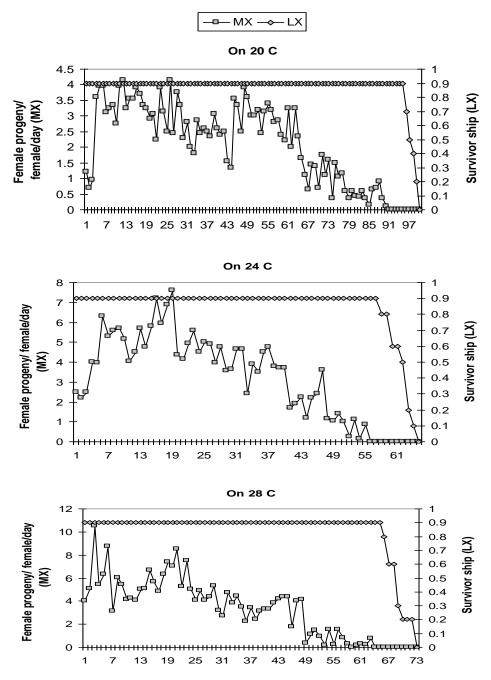


Figure (2). Age-specific fecundity (Mx) and survivorship (Lx) of *E. nigromaculatus* when reared on *A. craccivora* at different temperatures

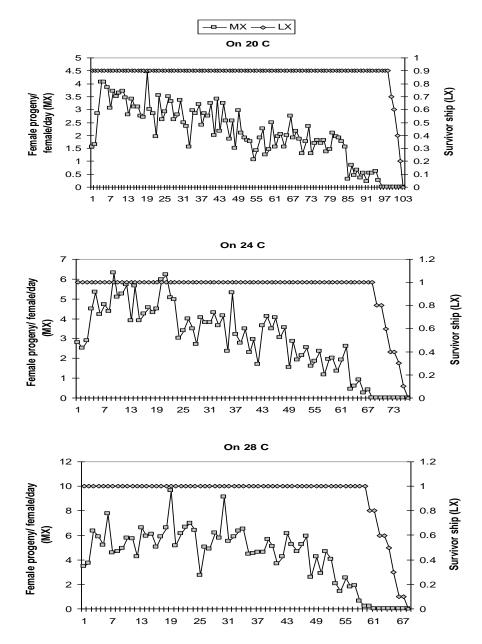


Figure (3). Age-specific fecundity (Mx) and survivorship (Lx) of *E. nigromaculatus* when reared on *M. persicae* at different temperatures.

				Life table p	parameters		
Prey Species	Temp. (°C)	Mean generation time (T) (in days)	Doubling time (DT) (in days)	Gross reproductive rate (GRR)	Net reproductive rate (R _o)	Intrinsic rate of increase (r _m)	Finite rate of increase (λ)
A. gossypii	20	67.68	88.69	220.2	198.18	0.0078	1.0812
	24	55.15	71.39	235.05	211.55	0.0097	1.1019
	28	38.91	5.09	222.65	200.39	0.1362	1.1459
A. craccivora	20	67.80	89.89	207.05	186.35	0.0077	1.0801
	24	51.59	6.84	206.75	186.08	0.1012	1.1066
	28	36.61	4.72	241.35	217.22	0.1469	1.1583
M. persicae	20	67.34	88.98	210.75	189.68	0.0077	1.0810
	24	54.09	6.93	223.5	223.5	0.1000	1.1051
	28	37.38	4.57	290.19	290.15	0.1516	1.1637

 Table (8). Life table parameters of *E. nigromaculatus* females when reared on different aphid species at different temperatures.

DISCUSSION

Mass production of coccinellid predators in biological control programs requires huge numbers at low costs. It is desirable to choose the predator, which has short developmental times, a high survival rate, and a high reproductive capacity. The influence of *A. gossypii, R. maidis, M. avenae* Fab. and *A. nerii* as preys on biological aspects of *Exochomus flavipes* (Thnb.) was studied by Ghanim and El-Adl (1987). They found in the duration of the larval stage variation in the aphid species as it averaged 9.5 days when fed on *M. avenae* and 10.0 days on the other three aphid species. Female fecundity also varied from 790.4 to 507.8 eggs and a daily rate from 23.25 to 17.51 eggs when reared on *A. gossypii, R. maidis, M. avenae* and *A. nerii*.

In addition, Shao and Jin (1987) studied development temperature and thermal constant for the egg, larval and pupal stages of *Exochomus mongol* (Borousky) reared on scale insects in the laboratory. They mentioned that the initial development temperature and thermal constant (DD) for the eggs were 5.9 and 152.2°C, respectively. The corresponding values for larvae in the 1st to 4th instars and the pupa were 10.7 and 10.3, 12.2 and 38.5, 11.7 and 44.8, 15.1 and 51.9 and 15.6 and 43.6, respectively. Kiamfu *et al.* (1994) reported that total fecundity of *Exochomus falviventris* Madder females (up to 1165 eggs) and intrinsic rate of increase (up to 0.0094) increased with *E. kuehniella* as prey. Lotfalizedeh *et al.* (2000) stated that the incubation period of *Exochomus quadripustulatus* (L.) at 25°C when fed on the mealy bug, *Plancococus vovae* (Nasanov) averaged 5.9 days, the 1st, 2nd, 3rd and 4th larval instars averaged 3.37, 2.93, 6.17 and 8.50 days, respectively and larval stage period averaged 20.97 days, pupal period lasted 6.13 days and the total developmental time averaged 33.00 days.

Atlihan and Kaydan (2002) studied the development, survival, and fecundity of *E. nigromaculatus* at 25°C. Developmental time from egg to adult was 6.7 days for E. nigromaculatus. Mortality rate was 25.7%. Duration of oviposition period was 75.3 days. Total number of eggs per female was 428.5. According to life table parameters, net reproduction rate per female, intrinsic rate of increase, and mean generation time were 157.2, 0.134, and 37.7. Also, Atlihan and Özgökçe (2002) reported that developmental time of

Abdel - Salam, A. H. et al.

E. nigromaculatus from egg to adult ranged from 22.4 days at 20°C to 10.6 days at 35°C, and required 278 degree-days above a threshold estimated to be 9.11°C, when reared on *Hyalopterus pruni*. Survival was highest at 25°C and lowest at 35°C. Longevity of females declined significantly with increasing temperatures, ranging from 120.7 days at 20°C to 46.6 days at 35°C. Mean generation time became shorter with increasing temperatures. The intrinsic rate of increase of individuals kept at 30°C was significantly greater than that of individuals kept at the other temperatures tested. They showed that the optimal temperature for population growth of *E. nigromaculatus* was 30°C.

El-Serafi (2006) reared *E. nigromaculatus* on *Aphis nerii* (Boyer de Fonsconlonbe), *Rhopalosiphum maidis* (Fitch) and *Macrosiphum pisi* (Harris) under laboratory conditions. The durations of larvae were 17.1, 13.1 and 13.7days when reared on *A. nerii, R. maidis* and *M. pisi,* respectively. Longevity of the female averaged 49.00, 54.00 and 47.80 days when reared on the three tested aphid species. The fecundity of the female was 83.00, 906.00 and 211.60 eggs by rearing on the three previously aphid species. Also, Mohamed *et al.* (2008) reported that total developmental time of *E. nigromaculatus* was differed significantly when reared on *M. pisi, R. maidis, Aphis daurantae* Theobld and *A. nerii.* Mortatality percentage from egg hatching to adult emeregence was 9.70% when fed on *M. pisi* to15.8% on *A. nerii.* They found that the aphid species had significant effect on the longevity and fecundity of *E. nigromaculatus*.

In conclusion, *E. nigromaculatus* had a shorter developmental time of immature stages, a relatively higher survivorship, a moderately longevity, a higher fecundity, and a higher intrinsic rate of natural increase (r_m) Therefore, it has a fine potential for mass rearing and periodic release. This predator presents excellent opportunity of a biological control agent that could be manipulated in an integrated pest management (IPM).

REFERENCES

- Abou-Setta, M. M.; Sorrell, R. W. and Childers, C. C. 1986. Life 48: A BASIC computer program to calculate life table parameters for an insect or mite species. Fla. Entomol. 69: 690-697.
- Atlihan, R. and Kaydan, M. B. 2002. Development, survival, and reproduction of three coccinellids feeding on *Hyalopterus pruni* (Geoffer) (Homoptera: Aphididae). Turk. J. Agric. For. 26: 119-124.
- Atlihan, R. and Özgökçe, M. S. 2002. Development, fecundity and prey consumption of *Exochomus nigromaculatus* feeding on *Hyalopterus pruni*. Phytoparasitica, 30 (5):443-450.
- Birch, L. C. 1948. The intrinsic rate of natural increase of an insect population. J. Anim. Ecol. 17:15-26.
- Campbell, A., B. Frazer, N. Gilbert, A. Guitierrez, and M. Mackauer. 1974. Temperature requirements of some aphids and their parasites. J. Appl. Ecol. 11: 431-438.
- CoHort Software. 2004. CoStat. www.cohort.com. Monterey, California, USA.

- El-Serafi, H. A. K. 2006. Biological characteristics of the coccinillid predator *Exochomus nigromactilatus* (Goeze) reared on certain aphid species under laboratory conditions. J. Agric. Sci. Mansoura Univ., 31 (2): 1033 -1043.
- Ghanim, A. A. and El-Adl, M. A. 1987. Influence of certain aphid species on the feeding capacity and fecundity of the predator, *Exochomus flavipes* (Thnb.) Tag. Ber. Akad. Landwirtsch. Wiss. DDR, 271 (5):503-508.
- Hulting, F. L.; Orr, D. B. and Obrycki, J. J. 1990. A computer program for calculation and statistical comparison of intrinsic rates of increase and associated life table parameters. Fla. Entomol. 73: 601-612.
- Kiamfu, K. J.; Brun, J. and Iperti, G. 1994. Development of *Exochomus flaviventris* Mader (Coleoptera: Coccinellidae) at variable temperatures and with a suitable food. J. Afric. Zool. 108 (6): 583-596.
- Lanzoni, A.; Accinelli, G.; Bazzocchi, G. G. and Burgio, G. 2004. Biological traits and life table of the exotic, *Harmonia axyridis* compared with *Hippodamia variegat*a and *Adalia bipunctata* (Col., Coccinellidae). J. Appl. Ent. 128: 298-306.
- Lotfalizedeh, H.; Hatami, B.; and Khalaghami, J. 2000. Biology of *Exochomus quadripustulatus* (L.) (Coleoptera: Coccinellidae) on Cypress mealy bug, *Plancococus vovae* (Nasanov) (Homoptera: Pseudococcidae)in Shiraz. J. Entomol. Soci. Iran, 20 (1): 61-76.
- Mackauer, M. 1983. Quantitive assessment of *Aphidius smithi* (Hymenoptera: Aphidiidae): fecundity, intrinsic rate of increase, and functional response. Can. Entomol. 115: 399-415.
- Mohamed, N. E.; Ghanim, A. A. and Abdel-Salam, A. H. 2008. Biological parameters of the two coccinellid predators, *Exochomus nigromaculatus* (Goeze) and *Hippodamia convergens* Geur. reared on certain aphid species under controlled conditions. J. Agric. Sci., Mansoura Univ., 33(10):7509-7517.
- Phoofolo, M. W. and Obrycki, J. J. 1995. Comparative life history studies of nearctic and palearctic populations of Coccinella septempunctata (Coleoptera: Coccinellidae). Environ. Entomol. 24: 581-587.
- Roy, M.; Brodeur, J. and Cloutier C. 2003. Effect of temperature on intrinsic rates of natural increase (rm) of a coccinellid and its spider mite prey. Bio. Control 48: 57-72.
- Saxena, K. N. 1969. Patterns of insect-plant relationships determining susceptibility or resistance of different plants to an insect. Eat. Exp. and Appl. 12: 751-766.
- Shao, J. and Jin, W. 1987. Study on effective thermal constant temperature of *Exochomus mongol* (Borousky). J. North. East Forestry Univ. 15 (3): 35-42.
- Southwood, T. R. E. and Henderson P. A. 2000. Ecological methods. Kluwer Academic Press, London.

الإحتياجات الحرارية ، المقاييس البيولوجية وجداول الحياة للمفترس (Goeze) Exochomus nigromaculatus عند تربيته على ثلاثة أنواع من المنّ

عادل حسن عبد السلام' ، عبدالبديع عبدالحميد غانم' ، هالة احمد كامل الصيرفى' ، أحمد حسين الهنيدى' و مرفت قاسم جبر الشريينى'

· قسم الحشرات الإقتصادية - كلية الزراعة - جامعة المنصورة-المنصورة-مصر ترجيب مدينة مقالة الناتية مديرة الزماية الزراعة - مدينا قال: المقال من ترجيب

معهد بحوث وقاية النباتات ، مركز البحوث الزراعية ، وزارة الزراعة-الجيزة-مصر

تم دراسة تأثير درجات الحرارة ٢٠ ، ٢٤ ، ٢٨ °م وكذلك أنواع المنّ الثلاثة: منّ القطن ، منّ اللوبيا ومن الخوخ الأخضر على كل من فترات النمو وفهرس النمو ومعدل النمو والبقاء وفترات الحياة ومقاييس جداول الحياة للمفترس **Exochomus nigromaculatus** وكذلك تم دراسة العلاقة بين كل من معدل النمو ودرجات الحرارة المدروسة لتحديد كل من الوحدات الحرارية المتجمعة وأقل حد حرارى للنمو.

أوضحت النتائج وجود فروق معنوية فى طول فترة النمو للأطوار غير الكاملة للذكور والإناث للمفترس عند التربية على درجات الحرارة المختبرة على الفرائس الثلاثة. بينما أظهرت نتائج التحليل الإحصائى عدم وجود إختلافات معنوية فى فترة النمو للمفترس عند التربية على أنواع المن على نفس درجة الحرارة. كما أوضحت النتائج أن فهرس النمو ومعدل النمو كان مرتفعاً عند التربية على درجات الحرارة ٢٨ °م بالمقارنة بدرجتى ٢٠ °م ، ٢٤ °م وذلك عند التربية على أنواع المن المختبرة كما إتضح أن نسبة البقاء كانت مرتفعةً على درجتى حرارة ٢٨ °م ، ٢٤ °م فرارة ٢٨ °م ، ٢٤ °م بدرجة حرارة ٢٠ °م وذلك عند التربية على من الخوخ الأخضر بالمقارنة بالتربية على كل من من القطن ومن اللوبيا.

أشارت النتائج أن الوحدات الحرارية المتجمعة واللازمة لنمو البيض ووصوله إلى طور الحشرة الكامل هى ٢٦٣,١٦ على الفرائس الثلاثة المدروسة. وقد أظهرت النتائج أنه لايوجد إختلاف معنوى بين فترة ماقبل وضع البيض عندما تم تربية المفترس على درجات الحرارة الثلاثة ووجد أنه يوجد فرق معنوى بين طول فترات الحياة وفترات وضع البيض على درجات الحرارة المختبرة. أشارت النتائج أن فترة الحياة للذكور كانت قصيرة على درجة حرارة ٢٨ °م بالمقارنة بدرجتى ٢٠ °م ، ٢٤ °م وذلك على نفس الفريسة. كما إتضح أن معدل وضع البيض كان مرتفعاً على درجة حرارة ٢٨ °م بالمقارنة بدرجتى ٢٠ °م ، ٢٤ °م .

كما أظهرت النتائج أيضا أن قيم جدول الحياة المحسوبة لمتوسط فترة الجيل (T) والزمن اللازم للتضاعف (DT) كانت أقصر عند التربية على درجة حرارة ۲۸ °م بالمقارنة بدرجتى ۲۰ °م ، ۲۴ °م وكذلك كانت قيم معامل التضاعف (R₀) ، معدل التكاثر (GRR) ، معدل الزيادة الطبيعى (rm) ، ومعدل الزيادة النهائى (λ) أعلى عند التربية على درجة حرارة ۲۸ °م بالمقارنة بدرجتى ۲۰ °م ، ۲۲ °م .

J. Agric. Sci. Mansoura Univ., 34 (7), July, 2009

Abdel - Salam, A. H. et al.