# EFFECT OF USING SOME DESIGNED FRAMES FOR COLLECTION BEE VENOM Mohanny, K. M. Plant protection Department Faculty Of Agriculture, South Valley University (Qena)

# ABSTRACT

In this work the effect of using some designed frames and its position in the hive, also the effect of wire gride for these designed frames on the production of bee venom throughout the period 2/4/2006 to 25/6/2006 were student. For this purpose sex types (A, B, C, D, E and F) of modern collector plates were designed. Modern collector frames A, and C (wire gride area were measuring 1125cm<sup>2</sup>), and the other 3 modern collector frames D, E and F (wire gride area were measuring 562 cm<sup>2</sup>). Modern collector frames (A and D) were placed on the top of the combs. B and E Frames were placed among of the hive combs frames (C and F) were placed under the combs. Eighteen honey bee colonies were processed for the work which divided into 2 groups of 9 colonies each. The  $1^{\,\rm st}$  group were used for the collector frames A , B and C. while the 2<sup>nd</sup> group were used for the collector frames D, E and F. The bee venom device was applied daring the work for collecting the material as mentioned by (Mohanny, 2005). The collected bee venom was regularly weighted a cording to each frame of the hive. Also the dead bees was experimented colony counted for each. The statistical analysis showed that the area (1125cm<sup>2</sup>) collected big amounts of bee venom than the area of wire grids measuring (562cm<sup>2</sup>). Other wands it could be mentioned that the biggest area collected big amounts of the material in experimented colonies. Type was observed to collect bee venom in big quantities more than the other types. On the other hand bees in this type was smaller in number than the other types.

Keywords: Honey bee - Bee venom - Designed frames - Area of wire grids

# INTRODUCTION

The various trap designs stimulate bees by applying a mild electric shock the most wires above the collecting tray. The most widely - used designs are modifications of the one first presented by (Benton, 1963). An area of 650 cm<sup>2</sup> is recommended. A 12 - V car battery (4.5 - V batteries) is used to provide current. A series of electric impulses of a complex pattern is supplied at a frequency of 58 Hz with a pause of 3 - 6s between them (Alexandra, 1983). The techniques used for honey bee venom collection are reviewed and studies on several types of device, carried out at, Poland, are described (Skubida, 1995). The final apparatus developed consists of an electrostimulator (Generator) which passes current through electrodes mounted every 5 mm in venom collecting frames fitted in one of the hive bodies. The frames include a glass screen on which the venom is deposited. The results showed that the optimal electrical parameters are: impulse frequency, 1 KHz; voltage, 25 V; impulse duration, 1 s; interval between impulses, 2 s. The best results were obtained when venom collection was carried out every 14 days, for 1 h (early morning, before bee flight) or 2 h (when foraging was occurring), with the collection frames in the upper body

(Rybak, 1995). A modern collector frame is described, which is placed on top of the frames in a hive. When collectors have been put in each hive, 20 - 40are connected together and electric impulses are passed through for 30 min. The venom, which is scraped from the device in dried form, is claimed to be uncontaminated. Colonies are relatively unaffected by the procedure; an observation during the collection period showed that, on average, 68 bees died per colony. (Simics, M. 1995). In 1992 - 1994 different bee venom collection methods were compared for the amount of venom collected and for their effect on the status on honey bee colonies and their wintering as well as on their general productivity (honey, pollen, beewax). Venom-collecting frames were inserted (1) in the lower hive body, or (2) in the upper hive body, or (3) in an empty body placed between the upper and lower bodies. A fourth technique involved a super with a fixed set of 6 venom-collecting frames (incorporating removable glass plates for scraping off the venom). Venom collection had no adverse effects on colony strength, brood rearing and productivity of honey, pollen and beeswax. However, it affected wintering performance, with colonies in group (3) most affected, and those in group (1) least affected. Overall, colonies in group (2) gave the best results for total colony productivity. (Skubida, 1995). There fore, this investigation has been outlined to study the effect of using some designed frams for collection bee venom.

# MATERIALS AND METHODS

- I- The present work was conducted at the bee keeping Res. Dep. Plant protect. Rec. Inst., Dokki, Giza, during 2/4/2006 to 25/6/2006 to study the following points:
- A. A comparison between sex types of modern collector plates on the production of bee venom in 18 colonies.
- B. Position sex types of modern collector plates in the hive on the bee venom production were achieved.
- C. The effect area of wire gride to the collection frames on the production was processed.
- During this work sex different of modern collector frames were applied to collect bee venom as follows:

#### A modern collector frame (A)

A wooden frame (52 cm length, 42 cm width and 1.5 cm thickness) supported with holding wire grides which consistes of parallel copper wires spaced 0.5 cm in between. A glass plate was provided underneath the wire grid (45 cm Length x 25 cm width = 1125 cm) the collector frame was rested on upside down position on the top of the Combs of the hive, Like those operculum Fig (1).

#### A modern collector frame (B):

A Lengstroth's frame measuring (45.5 cm Length, 23 cm wideth and 5 cm thickness) supported with wire grids in two faces, a glass plate was

provided underneath the two faces of wire grides (33 cm length X 17 cm wideth X two faces = 1122 cm). The collector frame was placed among the hive combs as Lengstroth's frame Fig. (2 & 3),

#### A modern collector frame (C):

A wooden frame (56 cm length, 36 cm wideth and 1.5 cm thickness) a glass plate was provided underneath the wire gride (45 cm length X 25 cm width = 1122 cm). The collector frame was placed under the combs of the hive Fig. (4)

#### A modern collector frame (D)

The same collector frame (A) but covered the half area of the wire gride with plastic paper (22.5 cm length X 25 cm = 562.5cm) with pare area used for collecting of the bee venom Fig. (5).

#### A modern collector frame (E):

The same collector frame (B) but covered the half area of the wire gride with paper (16.5 cm length X 17 cm wideth = 280.5 X two faces = 561 cm) which area used the collected of the bee venom.

#### A modern collector frame (F):

The same collector frame (C) but covered the half area of the wire grids with paper (22.5 cm length X 25 cm wideth = 562.5 cm) which area used the collected of the bee venom.

#### II- Preparing of experimented colonies:

Eighteen Honey bee colonies were related to *Apis mellifera* carnica colonies with equal strength, headed with queens of nearly the same age, were used for the work which divided into 2 groups of 9 colonies each. The  $1^{st}$  group were used the collector frames A, B and C (the area wire grides of these collector frames = 1125cm).

The  $2^{nd}$  group were used for the collector frames D, E and F (the area wire grides of these collector frames = 562 c,).

#### **III- Bee venom collection**

The bee venom collection was conducted by the device (Mohanny, 2005) the collector frame is connected with wires to the collector device, the collection time is 15 minutes at every seven days. During this time the device works automatically and supplies preset impulses to the wire grids. When the bee touches two wires and completes the circuit, she will receive a mild electric shock, the effect of the shock results in her stinging onto the glass sheet which was used to collect the deposited venom after 15 minutes the collector frame was removed from the colony then the deposited bee venom on the glass plate was scrapped by means of a scraping knife. The collected bee venom was weighted a cording to each colony, also the dead bees was recorded after the process of each collection of the time.



Fig. (1): A modern collector frame (A) placed on the top of the combs of the hive.





Fig. (2): A modern collector frame (B) placed among the hive combs.



Fig. (3): A modern collector frames (B) which to take away from the hive after the process.



Fig. (4) : A modern collector frame (C) placed under the combs of the hive.



# Fig. (5):A modern collector frame (D) after the covered half area of the wire gride.

# **RESULTS AND DISCUSSION**

Results in Table (1) and Figs. (6 & 7) indicated that the total amount of bee venom collected by collector frames A , B and C when using area wire grids (1125 cm<sup>2</sup>) were 0.6175, 0.8924 and 0.7711 gm./ colony with an average of 0.7603 gm./ colony throughout 2/4/2006 to 25/6/2006.

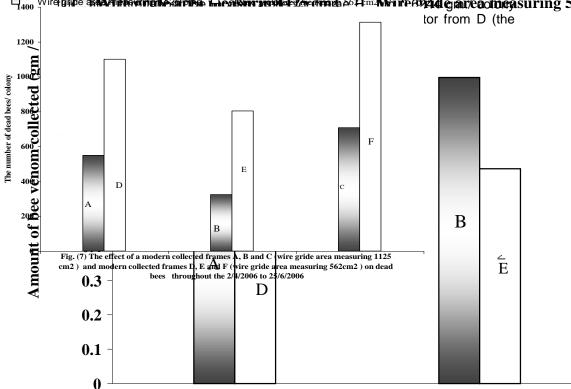
According to the total number of dead bees when used a modern collector frames A, B and C were 548, 324 and 707 workers/ colony an average of 526 workers/ colony.

Figs. (6 & 7) cleared that the amount collected of bee venom fluctuated throughout the collector frame (B) from 0.8924 g./ colony in these period (the greatest) to 0.6175 g./ colony in collector frame A (the lowest) Also the number of dead bees fluctuated throughout the collector frame (B) from 324 workers/ colony in collector frame C (the greatest).

Table (2) and Figs. (6 & 7) indicated that collector frames the total amount of bee venom collected by a modern D, E and F when used area wire grids (562 cm<sup>2</sup>) were 0.4773, 0.6244 and 0.5687 gm/ colony with an average of 0.5668 gm./ colony during 2/4/2006 to 25/6/2006.

According to the total number of dead bees when used a modern collector frames D, E and F were 1100, 803 and 1312 workers/ colony an average of 1072 workers/ colony.

Figs. (6 & 7) showed that the amount collected of bee venom



F6-7

Also the number of dead bees fluctuated throughout the collector frame (E) from 803 worker/ colony (the lowest) to 1312 workers/ colony in a modern collector frame F (the greatest).

These results indicated that there were significant differences between quantity of bee venom produced by the two area of wire grids, as well as between a modern collector frames. Also, the statistical analysis showed that there was no significant difference between the number of dead bees for a modern collector frames.

It was remarkable that the area.  $(1125 \text{cm}^2)$  collect more amounts of bee venom than area of wire grids (562 cm<sup>2</sup>) as well as collected frame (B) collected more amounts than the collector frames A, C, D, E and F. Also these collector frame (B) was lowest the number of dead bees.

# REFERENCES

- ALEXANDRA, V. (1983): Guidelines for harvesting honey bee. Apiculture in Romania, 58 : 5.6 8; B.
- BENTON, A. W., MORSE, R. A. AND STEWART, J.D. (1963): Venom collection from honey bees, science, vol. 142. No . 3589 . PP. 228– 229.
- MOHANNY, K. M. (2005): Investigations on propolis and bee venom produced by two Hybrids of honey bee with Reference to a New device for bee venom collection. Ph. D. thesis, Faculty of agriculture EL-Fayoum, Cairo University.
- RYBAK, M; MUSZYNSKA, J; SKUBIDA, P., AND MARCINKOWSKI, J. (1995): A technology for bee venom collection Pszczelnicze zeszyty Naukowe. 39 (S): 223 231.
- SKUBIDA, P; MUSZYNSKA, J; RYBAK, M., MARCINKOWSKI, J. (1995): Bee venom collection and its effect on the general output of the apiary and wintering. Pszcz elnieze– Zeszyty – Naukowe. 39 (S): 209 – 221.
- SIMICS, M. (1995): Bee venom collection for medical use. Canadian Bookkeeping. 18 (6): 140.

# تأثر استخدام بعض التصميمات لألواح جمع سم النحل على كمية الإنتاج کارم محمد مهنی كلية الزراعة - جامعة جنوب الوادي

أجري هذا البحث عام 2006 بقسم بحوث النحل بالدقي لبيان تأثير بعض التصميمات المختلفة لألواح جمع سم النحل وموضع هذه الألواح داخل الطائفة على إنتاج السم لشغالات نحل العسل، واستخدم مع هذه الألواح جهاز جمع السم المصمم برسالة الدكتوراه للباحث حيث تم تصميم سنة نماذج لألواح الجمع A ، E ، D ، C ، B و F في الثلاثة نماذج الأولي كانت مساحة شبكة الجمع لكل منهما 1122 سم2 والثلاثة نماذج الأخرى فكانت مساّحة شبكة الجمّع لكل منّهما 562سم2 وقد صممت النماذج على كالتالي:

نموذج (A): على شكل إطار خشبي مساحته (2184سم2) وبه شبكة الجمع من السلك النحاسي مساحتها (1122سم2) وأسفلها لوح زجاجي لجمع السم، على أن يوضع النموذج مسطحاً على قم أقراص الطائفة بدلاً من الغطاء.

نموذج (B): عبارة عن إطار لانجستروت مساحته (1046.5سم2) يستخدم من الناحيتين كشبكة لجمع السم

مساحتها (1122سم2) ويوضع وسط أقراص الحضنة داخل الطائفة. نمــوذج (C): علـــى شــكل إطــار خشــبي مســاحته (2016ســم2) وبـــه شــبكة الجمــع مســاحتها (1122سم2) ويوضع أسفل أقراص الحضنة.

نموذج (D): نفس نموذج A لكن شبكة الجمع (562سم2).

نموذج (E): نفس نموذج B لكن شبكة الجمع مساحتها (562سم2).

نموذج (F): نفس نموذج C لكن شبكة الجمع مساحتها (562سم2).

وقد أظهرت النتائج وجود فروق معنوية بين كمية السم المنتجة وكذا عدد النحل الميت حيث تفوقت النماذج

التي بها مساحة شبكة الجمع 1122سم2 عن النماذج التي بها شبكة الجمع (562سم2) وأن أفضل النماذج B ، C و A على التوالي وعليه نوصي باستخدام النموذج B لجمع أكبر كمية من السم مع أقل عدد نحل ميت.

	the 2/4/2006 To 25/6/200										006	
colle	collectors frames င္လာပါက္ Collector frame (C)											
		Collector frame (B)						Collector frame (C)				
ollect	ed	Amour	nt of bee	e venom	n collect	ed (gm	Amount of bee venom collected (gm					n of bee collector
		/ colony)					/ colony)					с о
ad	per	Colony No.end45645										3 3 Cti
mean of dead bees per	4	5	6	ğ	b de:	7	8	9	ă g	pde	n	
f (					nean of be /enom	f				nean of be /enom /enom	f	for
of	>				μ μ	v V				ο E	y y	η S D
an	Si d				an	an SS on				an	an ss on	Total   /enom rames
mean	bees				mean venom	mean d bees colony				mean venom	mean bees colony	Total venom frames
		0.022	0.023	0.022	0.022		0.018	0.019	0.017	0.018		~ + <
30		0	7	0	6	20	8	3	9	7	40	
		0.021	0.021	0.028	0.026		0.024	0.026	0.021	0.023		
35		2	2	2	2	23	0.024	4	2	9	43	
		0.035	0.036	0.034	0.035		0.029	0.030	0.028	0.029		
38		7	8	9.004	8	25	5	0.000	1	2	48	
-		0.044	0.045	0.043	0.044		0.035		0.038	0.036		
30		0.044	3	5 5	3	20	0.000	0.367	3	7	50	
		0.048	0.049	0.048	0.048		0.039	0.038	0.040	, 0.039	57	
40		5.0 <del>4</del> 0	2	0.040	0.0 <del>4</del> 0 6	26	5	0.030	5	3		
		0.051	0.052	0.049	0.050	25	0.042	0.041	0.045	0.043	50	
38		0.001	3	0.043	8		8	1	0.045	0.045		
		0.055	0.056	0.054	0.055	30	0.045	0.048	0.046	0.046	59	
42		0.033 7	0.030 5	0.034 7	0.033 6		0.045 9	0.040	2	0.040 7		
		, 0.061	0.064	0.058	0.061		0.052	0.053	0.051	0.052		
41		0.001	0.064 0	0.056	0.001	22	0.052 0	0.055	0.051	0.052 3	60	
		0.068	0.071	0.061	0.066			0.059	0.059	0.059		
45			0.071		0.000 7	24	-	9	0.059	2 55	55	
_		0	0.101	0	-	───┤	0	9 0.074	o 0.078			
50		0.099		0.093	0.097	23	0.079			0.077	60	
_		0	5	0	8		0	0	7	2		
55		0.114 0	0.118	0.111	0.114 4	28 30 28	0.099 5	0.010	0.097	0.100	63	
			0	1	-			5	3	6		
51		0.125	0.129 1	0.123	0.125		0.111	0.118	0.110	0.113	62	
<u> </u>		0	1	0	7		2	0	0	1		
53		0.143	0.146	0.139	0.142		0.133	0.139	0.121	0.131	60	
		0	7	0	9		3	2	1	2		
548				0.892	324				0.771	707	0.2810	
					4					1		-
2.301	01				2.648	1.975				1.885	5.284	
	-				7							
1.5	37				0.547	.9100				0.741	2.679	
										8		

# Table (1) The effect of a modern collected frames A, B and C (wire gride area measuring 1125 $cm^2$ ) on bee venom collection throughout the 2/4/2006 To 25/6/2006

Table (2) The effect of a modern collected frames D, E and F (wire gride									
area measuring 562 cm <sup>2</sup> ) on bee venom collection throughout the									
2/4/2006 to 25/6/2006									

ctor	ctors frames										
		tor fram	ne (E)			Collector f	f p ect				
ed			e venor	n collect	ed (gm	Amount of bee venom collected (gm / colony)					Total production of bee enom for 3 collector rames
	/ color										c
per	Colon		1	bee am /	dead per	Colony No. and the set of					3 3 3
-	4	5	6	4 (gi		7	8	9	La La	de	for
				mean of be venom collected (gm	, of				nean of be /enom		fe
				st a	-						al es
bees				0.0 mean venom collecte	mean bees colonv				mean venom	mean of bees colony	Total   venom frames
ğ				Ežč	Eäŭ					Eäö	L A L
	0.01	0.01	0.01	0.017	50	0.0140	0.01	0.01	0.013	81	
	73	81	63	2			33	22	2		
	0.01	0.02	0.01	0.019	52	0.0170	0.01	0.01	0.016	78	
	98	10	80	6	-		79	50	8	-	
	0.02	0.02	0.02	0.024	58	0.0198	0.02	0.01	0.019	90	
	43	30	59	4			02	73	1		
	0.02	0.03	0.02	0.029	53	0.0250	0.02	0.02	0.024	92	
	99	15	80	8			67	11	3		
	0.03	0.03	0.03	0.034	55	0.0280	0.02	0.02	0.026	88	
	43	80	20	8			96	21	6		
	0.03	0.03	0.03	0.374	61	0.0309	0.03	0.03	0.031	90	
	75	91	55	0.020			25	11	5		
	0.03	0.04	0.03	0.039	60	0.0333 0.0380 0.0410	0.03 43	0.03	0.033	105 100 120	
	98	10	71	3				21	2		
	0.04 47	0.04 72	0.04 40	0.045 3	63		0.03 92	0.03 76	0.038 3		
	47 0.04	0.05	40 0.05	0.050			92 0.04	0.04	0.043		
	0.04 95	18	0.05	0.050 6	65		0.04 50	30	0.043		
	95 0.05	0.05	0.05	0.058			0.05	0.04	0.050		
	80	99	70	3	68	0.0505	33	90	9	123	
	0.08	0.09	0.08	0.089			0.07	0.07	9 0.073		
	0.08 98	33	50	0.069 4	70	0.0710	80	0.07	0.073	120	
	0.09	0.09	0.09	<del>4</del> 0.060			0.08	0.08	0.088		
	0.09 87	14	98	0.000	75	0.0880	99	70	3	115	
	0.11	0.12	0.11	0.117		0.1004	0.11	0.12	0.110	110	
	80	20	20	3	73		10	00	5		
				0.624					0.568		106704
00				4	803				7	1312	
:6			1	-				1		0.000	
-				2.544	3.576				2.497	6.228	
0				4 074	4.550				0.444	0.570	
				1.074	1.558				2.111	3.578	
	·										