Influence of Head Nurses' Paternalistic Leadership on Hospital Cynicism and Job Performance among Intensive Care Nurses: A Comparative Study

Seham Aly Mahmoud¹, Rehab Abou Shaheen²

^{1, 2}Lecturer of nursing administration, Faculty of nursing, Tanta University

Abstract

Background: Paternalistic leadership is a style of leadership in which the leader merges strict discipline with the empathy of a paternal figure and moral character in a personalized climate to enable nurses perform more effectively and efficiently and help them reduce cynical behaviour toward the hospital. Aim of the study: Compare influence of head nurses' paternalistic leadership on hospital cynicism and job performance among intensive care nurses at Tanta Main University Hospitals and EL-Mehalla General Hospital. Subjects and Method: Research design: A descriptive, comparative, via cross-sectional research design was used. Subjects: Available nurses working at Tanta Main University Hospitals' ICUs (n=295) and EL-Mehalla General Hospital (n=301). Tools: Three tools were used for data collection: Paternalistic Leadership Scale, Organizational Cynicism Scale and Nurses' job Performance Observational Checklist. **Results:** The majority of nurses perceived a high level of paternalistic leadership from the head nurses at Tanta Main Hospital compared to the minority of nurses at El-Mahalla General Hospital. The majority of nurses perceived a low level of hospital cynicism at Tanta Main Hospital, while above half of nurses perceived a moderate level at El-Mahalla General Hospital. The majority of nurses at Tanta Main Hospital had a satisfactory level of job performance contrary to slightly more than half of nurses at El-Mahalla General Hospital. **Conclusion**: There significant of was influence head nurses' paternalistic leadership on hospital cynicism at both setting (Tanta Main and El-Mahalla General Hospital). Also, head nurses' paternalistic leadership affects nurses' job performance at Tanta Main Hospital. However, there was no relation between head nurses' paternalistic leadership and nurses' job performance at El-Mahalla General Hospital. **Recommendation**: Develop training program for head nurses to improve leadership practices in order to reduce cynicism and improve staff performance.

Key Words: Nurses' Performance, Organizational Cynicism, Paternalistic leader

Introduction

The hospital is a complex organization that provides health care to people through a team of trained nurses who are considered the backbone of hospitals. (1) Nurses' roles are greatly important, especially in intensive care units where they are responsible for closely monitoring and reporting changes in patients' health and wellbeing. They always need positive interaction and effective communication to conduct their jobs effectively. (2)

Nurses in intensive care units are directly impacted by all factors, positive or negative, in their workplace. For example, They atmosphere require an that promotes outstanding physical, social, and psychological competence, as well as the capacity to link them to the profession and organization. (3) Head nurses are seen as the first line leaders and their leadership practices is an important issue in building and maintaining healthy a work environment, as well as maximizing staff satisfaction and patient outcomes. (4)

The most crucial individual who can improve the standard of care in medical facilities is a nurse leader. The ability to direct others to achieve desired outcomes, goals, and objectives is referred to as leadership (5,6) Paternalistic leaders are those who exert significant control over their subordinates, give them the chance to express their own opinions, permit group decision-making, and motivate them to be creative. Beyond being a leadership style, paternalism represents social-cultural characteristics. (7)

The facets of paternalistic leadership characteristics authoritarianism, are benevolence, and morality. Authoritarian leadership refers to the exercise of absolute authority by a leader. They exert control over their subordinates and expect compliance from them. Leadership that is benevolent involves actions that show an individual's concern for their own or their family's wellbeing outside of the context of the workplace. A benevolent nurse leader invests time and effort in looking after their concern

and

showing

subordinates,

encouraging them when they face challenges. Moral leadership demonstrates exceptional personal virtue, self-discipline, and selflessness. A style of leadership that upholds high ethical standards has been identified as moral nurse leadership. (8,9) Paternalist nurse leaders strive to create a family atmosphere within their organizations. They approach their subordinates in a 'benevolent' and 'fatherly' manner. (10, 11) Nurses who do not believe they are receiving adequate leadership support may develop negative feelings toward the healthcare system as a whole. Organizational cynicism is one of these attitudes. Organizational cynicism is defined as staff's behavioral reaction to adversity in the workplace. (12) Cynicism is characterized by feelings of hopelessness, frustration, and disappointment. It is also coupled with hate and distrust. As a result, It is acknowledged that cynicism in the workplace is a problem needs immediate that and thorough attention⁽¹³⁾

Cynicism is a pessimistic attitude defined by three dimensions developed by nurses for their hospitals. The cognitive dimension is a lack of genuineness and veracity in the hospital. The emotional reaction to the hospital is the affective dimension. It is connected to unpleasant feelings including contempt, rage, suffering, and shame. The behavioral dimension refers to negative attitudes and, more specifically, humiliating tendencies. (14)

A cynic is someone who doubts the sincerity and goodness of human motives and behaviors. It is not an innate personality trait, but rather the result of experiences such as distrust in superiors, negative leadership behaviors, role conflicts at work, and negative working conditions such as long working hours and an excessive work. Nurses suffer as a result of organizational cynicism, resulting in poor performance. (15, 16)

The efficiency with which nurses carry out their duties is referred to as job performance. By implementing a portion of the hospital's

technological process or by indirectly providing it with the materials or services it requires, it supports the hospital's technical foundation. Furthermore. contextual activities are crucial because they influence the organizational, social, and psychological setting in ways that improve hospital efficiency. All of them act as task-related catalysts for processes and activities. In order to accomplish their objectives, provide nursing services, and gain a competitive advantage, hospitals require high-performing nurses. For nurses, performance is crucial since it can be gratifying to complete duties and perform at a high level. (9) Hospitals are in the service industry, thus in order to fulfil specific objectives and gain a competitive edge, they must be able to manage available human resources as effectively as possible (17)

Significance of study

When compared to other services, a nursing service is unique in that it is offered around-the-clock, every day of the week. As a result, -the hospital must continue to supervise nurses' performance. (18) In addition.

hospitals have higher expectations of their nurses, and nurses have higher expectations of their hospitals. (19) Head nurses play a critical role in meeting both hospitals' and nurses' expectations. Through their leadership styles in health care organizations, they play a critical role in determining whether nurses exhibit positive or negative organizational behaviors that can have a direct effect on the organization's success. (20, As a result, the goal of this research is to determine how paternalistic leadership by head nurses affects hospital cynicism and job performance among intensive care nurses.

Aim of the study

This study envisioned to compare influence of head nurses' paternalistic leadership on hospital cynicism and job performance among intensive care nurses at Tanta Main University Hospitals and EL-Mehalla General Hospital

Research question

Are there differences between Tanta Main University hospital and EL-Mehalla General Hospital regarding paternalistic leadership levels, nurses' hospital cynicism levels, and nurses' job performance levels?

Subjects and Method

Study design

The research design was descriptive, comparative, and cross-sectional. This design is used to explain, contrast, and explore variations in variables that occur in an environment at a certain point in time between two or more groups. (22)

Setting

The research was carried out in all intensive care units (ICUs), including: Medical, Pediatric. Neurological, Cardiac, Ophthalmology anesthesia, chest and neonate ICUs at Tanta Main University Hospitals which is affiliated with the Minister of Higher Education and Scientific Research. As well as neonates ICU, medical ICU, surgical ICU, and pediatric ICU at EL-Mehalla General Hospital which is affiliated with the Ministry of Health and Population in Al-Gharbia Governorate.

Subjects

Available nurses (n=596) from the above-mentioned hospitals were included in this study: Tanta Main University Hospitals' ICUs (n=295) and EL-Mehalla General Hospital (n=301).

Tools

The study's data was gathered using three tools.

1-Paternalistic leadership scale

This tool is reliant on Bor-Shiuan Cheng et al. (2004) (23) to determine the magnitude upon which staff nurses regard their head nurses as paternalistic leaders. It was divided into two parts, as follows;

Part (1): Nurses' personal characteristics included hospital name, gender, age, marital status, ICU name, qualifications, years of experience and if attended any training courses.

Part (2): Paternalistic leadership assessment scale consisted of 26 items divided into three aspects; benevolent leadership (11 items), moral leadership (6 items), and authoritarian leadership (9 items). The responses of nurses were measured on 3-points Likert Scaling

varying from (1-3) 1= disagree 2= neutral, 3= agree. Levels of paternalistic Leadership is statistically represented as 75% high level, 75%-60% moderate level, and low 60% depending on the cut off value. A higher score indicated that staff nurses viewed their head nurses as paternalistic leaders.

2- Organizational Cynicism Scale

Organizational Cynicism scale developed by Seher et al. (2018) (24) and modified by the researchers to assess nurses' hospital cynicism. It consisted of 15 items and classified into three dimensions; cognitive dimension. affective dimension. and behavioral dimension (5 items for each dimension). Nurses' responses were evaluated against a 3-points Likert Scale, ranging from (1-3) 1 = disagree, 2 = neutral, and 3 = agree. Levels of nurses' Hospital cynicism is statistically classified into three degrees according to the cut off value: 75% as high, 75%-60% as moderate, and 60% as low.

3- Nurses' Job Performance Observational Checklist

This tool was developed by Mahmoud (2019) ⁽²⁵⁾ and modified by the researchers. It is designed to assess the nurses' job performance. It contained of 54 items classified into eight dimensions; work habits items), staff (7 relations and communication(6 items), communication with patients(7 items), nursing care plan activities(7 items),material planning and coordination(2 items), safety measures and patient safety(7 items),documentation(9 items), and keeping up-to-date technically(5 items).

Nurses' job performance assessed by using a three point Likert Scale ranging from (0 to 2). 0 for not done, 1 for incompletely done and 2 for completely done. Total score categorized into two levels as the following satisfactory ≥ 80 % of total score and unsatisfactory <80% of total score.

Method

Validity and reliability:

The tools were back-translated into Arabic to ensure correctness and clarity for all levels of nursing education. A panel of five nursing administration specialists was asked to evaluate the questionnaire's face and content validity, along with its faithfulness. The appropriate changes were made based on this revision. The content validity was 95.8%, 91.5%, and 98.2% for tools I, II, and III, respectively. The Cronbach coefficient Alpha test was used to determine the internal consistency of the tools. The test result was deemed satisfactory because the questionnaires had a high level of inner consistency, with the paternalistic leadership assessment scale = 0.987, the organizational cynicism scale =0.911, and the nurses' job performance observation checklist = 0.862.

Pilot study:

A pilot study was conducted on 10% of ICU nurses (n = 60) chosen at random from the aforementioned settings and omitted from the subjects in order to identify the complexities and problems that may be encountered during data collection and to guesstimate the required time for completing the questionnaires.

Field work:

Individual questionnaires were delivered to the nurses in their respective units. For tool I and II, the time required to complete the questionnaires was approximately 20-30 minutes. Nurses' performance observation checklist tool was collected researchers' observation during the working hours. Each nurse was observed three times during different shifts, and an average was calculated for each. In addition, the researchers use three trained qualified nurses from a training unit in each of the two hospitals to assist them in the observation of nurses. The data was gathered over a period of six months, from January to the end of July 2021.

Ethical considerations:

Before beginning data collecting, the researchers got permission from authorities at two hospitals. After explaining the goal of the study, the nurses gave their informed consent and were told that their responses would be kept anonymous. The study's design will not endanger the entire sample.

Data analysis:

The data supplied into the computer was analysed using the IBM SPSS software package version 20.0. Armonk, New Yorkbased **IBM** Corporation To describe qualitative data, numbers and percentages were used. The Kolmogorov-Smirnov test was employed to confirm the distribution's normality. Range (minimum and maximum), mean, standard deviation, and median were used to characterize quantitative data. The obtained results were declared significant at the 5% level. Chi-square test, Fisher's Exact Carlo Monte correction. Pearson or coefficient, and Mann Whitney test were utilized.

Results

Table 1: compares the nurses' personal data at Tanta Main University Hospitals and El-Mahalla General Hospital. It demonstrates that more than half of the nurses at both hospitals were aged 30–40, with a mean age of 34.56 ± 6.28 . Across both hospitals, more than 90% of the nurses were female and most (79.5%) of them were married. At

Tanta University's main hospitals, 30.2% and 17.3% of nurses worked in neonatal and neurological ICUs, respectively, while 35.2% and 32.9% of nurses worked in medical and neonatal ICUs, respectively. As regard to qualification level, more than two thirds (72.5, 77.7%) of nurses at Tanta Main University Hospitals and El-Mahalla General Hospital had bachelor's degrees, and less than half (40.0, 42.9%) of them had less than ten years of experience. 71.9% of nurses at Tanta Main University Hospitals attended training courses, compared to 58.8% of nurses at El-Mahalla General Hospital.

Table 2: illustrates head nurses' paternalistic leadership levels as perceived by nurses at Tanta Main University Hospitals and El-Mahalla General Hospital. It was noticed that nurses' paternalistic head leadership's benevolent. moral. and authoritarian dimensions were shown to be a statistically significant at p ≤ 0.05 between the two hospitals. Whereas, 60.3% and 70.2% of nurses at Tanta Main University Hospitals viewed their head nurses highly

benevolent and morale, respectively, only 19.9% and 19.3% of nurses at El-Mahalla General Hospital did. Also, more than half (53.2%) of nurses at Tanta Hospital perceived their head nurses as highly authoritarian compared to none of the nurses at El-Mahalla Hospital.

Figure 1: demonstrates the levels of the overall head nurses' paternalistic leadership as perceived by nurses at Tanta Main University Hospitals and El-Mahalla General Hospital. More than half (55.6%) of nurses at Tanta Main University Hospitals had a high perception level of overall head nurses' paternalistic leadership compared to only 12% of nurses at El-Mahalla General Hospital.

Table 3: compares hospital cynicism levels at Tanta Main University Hospitals and El-Mahalla General Hospital. It shows that there was a statistically significant difference between nurses' perception level of hospital cynicism at Tanta Main and El-Mahalla Hospital. More than two thirds (73.2%) of nurses had low perception levels of cognitive

cynicism at Tanta Main University Hospitals compared to only one third (31.6%) at El-Mahalla Hospital. More than half (58.0, 69.5) of nurses at Tanta Main University Hospitals had low perception levels of affective and behavioral cynicism. Meanwhile, 49.2 and 54.2% of nurses at El-Mahalla Hospital had moderate perception levels of affective and behavioral cynicism, respectively.

Figure 2: shows overall hospital cynicism levels at Tanta Main University Hospitals and El-Mahalla General Hospital. As noticed in the figure, the majority (84.1) of nurses at Tanta Main University Hospitals had a low perception level of overall hospital cynicism. More than half (59.8%) of nurses had a moderate perception level of overall hospital cynicism at El-Mahalla General Hospital.

Table 4: demonstrates the comparison between the levels of nurses' job performance at Tanta Main University Hospitals and El-Mahalla General Hospital. There was a statistically significant difference between the levels of nurses' job

performance at Tanta Main University Hospitals and El-Mahalla General Hospital. The majority (94.6, 91.9, 89.8, 89.2, 84.1, 83.1, 79.3%) of nurses at Tanta Main University Hospitals had a satisfactory level iob performance regarding safety measures and patient safety, documentation, communication with patients, nursing care activities, staff relations plan and communication, keeping up-to-date technically and material planning and coordination, compared to half or more than half (50.2, 53.5, 57.1, 57.8, 59.5, 60.5%) of nurses at El-Mahalla general Hospital had an unsatisfactory level of all job performance dimensions respectively.

Figure 3: illustrates the levels of nurses' overall job performance at Tanta Main University Hospitals and El-Mahalla General Hospital. It can be noticed that ,91.8% of nurses at Tanta Main University Hospitals had a satisfactory level of overall job performance, compared to 51.5% of nurses at El-Mahalla General Hospital.

Table 5: illuminates the correlation between overall head nurses' paternalistic leadership, cynicism, and hospital nurses' job performance at Tanta Main University Hospitals and El-Mahalla General Hospital. There was a statistically significant negative correlation between overall head nurses' paternalistic leadership and hospital cynicism ($p \le 0.001$) at both hospitals. Also, there was a statistically significant positive correlation between overall head nurses' paternalistic leadership and nurses' job performance (p≤ 0.001) at Tanta Main University Hospitals. While at El-Mahalla General Hospital, there was no correlation between overall head nurses' paternalistic leadership and nurses' job performance.

Table 6: presents relations between overall head nurses' paternalistic leadership and nurses' personal data. At Tanta Main University Hospitals, there was a statistically significant relationship between nurses' perception of head nurses' paternalistic leadership and their unit ($p \le 0.05$) at Tanta Main University Hospitals . Also, there was a statistically significant relationship between nurses' perception of head nurses' paternalistic leadership and their years of

experience (p ≤0.05) at El-Mahalla General Hospital.

Table (1): Comparison between nurses' personal data at Tanta Main University Hospitals and El-Mahalla General Hospital

	Total		Tanta		El – Mahalla			
Nurses' characteristics	(n = 596)		(n = 295)		(n = 301)		Test of sig.	р
	No.	%	No.	%	No.	%		
Gender								
Male	49	8.2	29	9.8	20	6.7	$\chi^2 = 0.048$	0.826
Female	547	91.8	266	90.2	281	93.3	χ -0.048	0.620
Age								
<30	119	20.0	60	20.3	59	19.6		
30–<40	337	56.5	167	56.6	170	56.5	$\chi^2 = 0.100$	0.992
40–<50	128	21.5	62	21.0	66	21.9	χ -0.100	0.992
≥50	12	2.0	6	2.0	6	2.0		
Min. – Max.	24.0 -	- 58.0	24.0 -	- 58.0	24.0 -	- 58.0	U=	
Mean ± SD.	34.56	± 6.28	34.45	± 6.29	34.67	± 6.28	43506.5	0.671
Median	33	3.0	33	3.0	33	3.0	45500.5	
Marital status	·							
Not married	109	18.3	60	20.3	49	16.3	$\chi^2 = 0.048$	0.826
Married	487	81.7	235	79.7	252	83.7	χ -0.048	0.820
ICU name								
Chest	29	4.9	29	9.8	0	0.0		
Cardiac	26	4.4	26	8.8	0	0.0		
Pediatric	41	6.9	41	13.9	0	0.0		
Neonatal	188	31.5	89	30.2	99	32.9		
Neurological	51	8.6	51	17.3	0	0.0	$\chi^2 = 408.51^*$	<0.001*
General medical	34	5.7	34	11.5	0	0.0	χ =408.51	<0.001
Ophthalmology anesthesia	25	4.2	25	8.5	0	0.0		
Surgical	31	5.2	0	0.0	31	10.3		
Medical	106	17.8	0	0.0	106	35.2		
Pediatric	65	10.9	0	0.0	65	21.6		
Qualification								
Diploma	55	9.2	28	9.5	27	9.0		
Bachelor	448	75.2	214	72.5	234	77.7	$\chi^2 = 2.667$	0.263
Associate	93	15.6	53	18.0	40	13.3		
Years of experience								
<10	247	41.5	118	40.0	129	42.9		
10-<15	127	21.3	73	24.7	54	17.9	$\chi^2 = 0.044$	0.998
15-<20	142	23.8	75	25.4	67	22.3	χ -0.044	0.336
≥20	80	13.4	29	9.8	51	16.9		
Min. – Max.	3.0 -	30.0	3.0 -	30.0	3.0 -	30.0	U=	
Mean ± SD.	12.30	± 5.46	12.25	± 5.48	12.35	± 5.44	43.869.5	0.801
Median	13	3.0	13	3.0	13.0		75.005.5	
If attended any training								
courses about paternalistic						1		
leadership						1		
No	207	34.7	83	28.1	124	41.2	$\chi^2 = 11.21^*$	0.001*
Yes	389	65.3	212	71.9	177	58.8	χ =11.21	0.001

 $[\]chi^2$: Chi square test SD: Standard deviation

p: p value for comparing between the studied groups

^{*:} Statistically significant at $p \le 0.05$

Table (2): Comparison between head nurses' paternalistic leadership levels as perceived by nurses at Tanta Main University Hospitals and El- Mahalla General Hospital

Paternalistic leadership	Total (n = 596)		Tanta (n = 295)		El – Mahalla (n = 301)		χ^2	р
-	No.	%	No.	%	No.	%		-
Benevolent leadership								
Low <60%	231	38.8	49	16.6	182	60.5		
Moderate 60% -<75%	127	21.3	68	23.1	59	19.6	135.671*	<0.001*
High ≥75%	238	39.9	178	60.3	60	19.9		
Moral leadership2								
Low <60%	207	34.7	26	8.8	181	60.1		
Moderate 60% -<75%	124	20.8	62	21.0	62	20.6	199.800^*	<0.001*
High ≥75%	265	44.5	207	70.2	58	19.3		
Authoritarian leadership								
Low <60%	334	56.0	127	43.1	207	68.8		
Moderate 60% -<75%	105	17.6	11	3.7	94	31.2	241.735*	<0.001*
High ≥75%	157	26.3	157	53.2	0	0.0		

 $[\]chi^2$: Chi square test

p: p value for comparing between the studied groups

^{*:} Statistically significant at $p \le 0$.

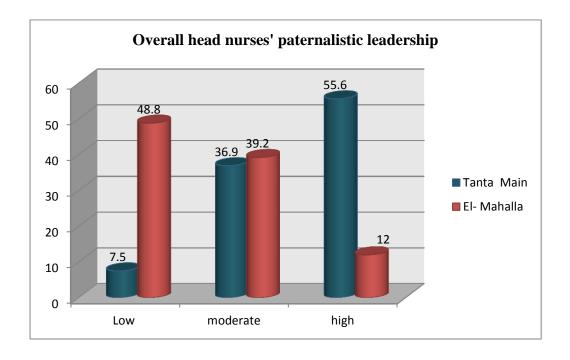


Figure (1): Levels of the overall head nurses' paternalistic leadership as perceived by nurses at Tanta Main University Hospitals and El- Mahalla General Hospital.

Table (3): Comparison between hospital cynicism levels at Tanta Main University Hospitals and

El- Mahalla General Hospital

	То	tal	Ta	nta	El - N	Iahalla		
Hospital cynicism	(n = 596)		(n = 295)		(n = 301)		χ^2	p
	No.	%	No.	%	No.	%		
Cognitive Cynicism								
Low <60%	311	52.2	216	73.2	95	31.6	111 275	
Moderate 60% -<75%	98	16.4	16	5.4	82	27.2	111.375	<0.001*
High ≥75%	187	31.4	63	21.4	124	41.2		
Affective Cynicism								
Low <60%	203	34.1	171	58.0	32	10.6	169.314	
Moderate 60% -<75%	248	41.6	100	33.9	148	49.2	*	<0.001*
High ≥75%	145	24.3	24	8.1	121	40.2		
Behavioral Cynicism								
Low <60%	247	41.4	205	69.5	42	14.0	100 154	
Moderate 60% -<75%	225	37.8	62	21.0	163	54.2	190.154	<0.001*
High ≥75%	124	20.8	28	9.5	96	31.9		

 $[\]chi^2$: Chi square test

*: Statistically significant at $p \le 0.05$

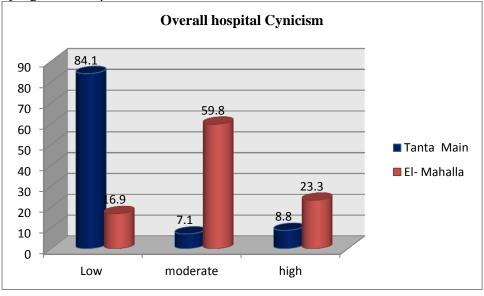


Figure (2): Levels of the overall hospital cynicism at Tanta Main University Hospitals and El-Mahalla General Hospital as perceived by nurses.

p: p value for comparing between the studied groups

Table (4): Comparison between nurses' job performance levels at Tanta Main University Hospitals and El- Mahalla General Hospital.

Nurses' job performance	To (n =	tal 596)		nta 295)		Iahalla 301)	χ^2	р
observation checklist	No.	%	No.	%	No.	%	λ.	r
Work habits								
Unsatisfactory <80%	178	29.9	32	10.8	151	50.2	100.865*	<0.001*
Satisfactory ≥ 80 %	418	70.1	263	89.2	150	49.8	100.803	<0.001
Staff relations & communication								
Unsatisfactory <80%	232	38.9	50	16.9	182	60.5	110 (70*	.0.001*
Satisfactory ≥ 80 %	364	61.1	245	83.1	119	39.5	118.670 [*]	<0.001*
Communication with patients								
Unsatisfactory <80%	202	33.9	30	10.2	172	57.1	146.720 [*]	۰۰ ۰۰۱*
Satisfactory ≥ 80 %	394	66.1	265	89.8	129	42.9	146.720	<0.001*
Nursing care plan activities								
Unsatisfactory <80%	226	37.9	47	15.9	179	59.5	119.957*	<0.001*
satisfactory ≥80 %	370	62.1	248	84.1	122	40.5	119.937	<0.001
Material planning and coordination								
Unsatisfactory <80%	243	40.8	61	20.7	182	60.5	97.665 [*]	<0.001*
satisfactory ≥80 %	353	59.2	234	79.3	119	39.5	97.003	<0.001
Safety measures and patient safety								
Unsatisfactory <80%	167	28.0	16	5.4	151	50.2	147.877*	<0.001*
satisfactory ≥80 %	429	72.0	279	94.6	150	49.8	147.077	<0.001
Documentation								
Unsatisfactory <80%	185	31.0	24	8.1	161	53.5	143.162*	<0.001*
satisfactory ≥80 %	411	69.0	271	91.9	140	46.5	173.102	\0.001
Keeping up-to-date technically								
Unsatisfactory <80%	224	37.6	50	16.9	174	57.8	106.023*	<0.001*
satisfactory ≥80 %	372	62.4	245	83.1	127	42.2	100.023	\0.001

 $[\]chi^2$: Chi square test

p: p value for comparing between the studied groups

^{*:} Statistically significant at $p \le 0.05$

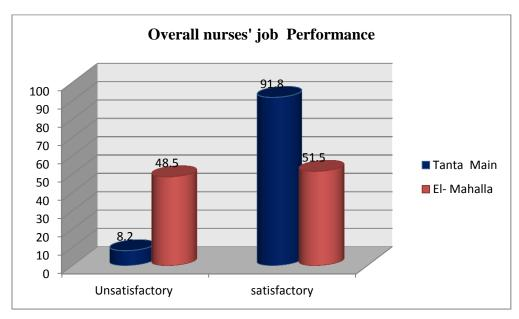


Figure (3): Levels of overall nurses' job performance at Tanta Main University Hospitals and El- Mahalla General Hospital.

Table (5): Correlation between overall head nurses' paternalistic leadership, Hospital Cynicism and nurses' job performance at Tanta Main University Hospitals and El-Mahalla General Hospital.

Head nurses' paternalistic leadership Hospital cynicism& nurses' job performance		Overall head nurses' paternalistic leadership			
		Tanta (n = 295)	El – Mahalla (n = 301)		
Hamital arminian	r	-0.524*	-0.151*		
Hospital cynicism	p	<0.001*	0.009*		
Nurgas' ich narformana	r	0. 152*	0.042		
Nurses' job performance	p	0.008^*	0.467		

r: Pearson coefficient

^{*:} Statistically significant at $p \le 0.05$

Table (6): Relation between overall head nurses' paternalistic leadership and nurses' personal data.

	Overall head nurses' paternalistic leadership						
Nurses' personal data	Tanta (n =	295)	El - Mahalla (n = 301)				
	Mean \pm SD	Median	Mean ± SD	Median			
Gender							
Male	81.17 ± 12.95	82.69	59.68 ± 12.57	57.69			
Female	80.80 ± 14.84	82.69	60.86 ± 12.45	61.54			
U (p)	3790.50 (0	.877)	3699.50 (0.	.780)			
Age (years)	,		,				
<30	79.74 ± 12.90	78.85	60.66 ± 11.53	57.69			
30-<40	79.92 ± 15.23	82.69	60.10 ± 12.53	60.58			
40-<50	84.09 ± 14.86	82.69	61.92 ± 13.07	63.46			
≥50	83.66 ± 8.23	80.77	67.31 ± 11.41	68.27			
H (p)	3.452 (0.3	327)	2.713 (0.4	-38)			
Marital status	\		\ \ \ \ \ \ \ \ \ \ \ \ \ \ \ \ \ \ \				
Not married	81.35 ± 13.68	82.69	61.15 ± 14.82	61.54			
Married	80.73 ± 14.86	82.69	60.68 ± 11.96	61.54			
U (p)	5918.0 (0.		6019.0 (0.				
ICU name							
Chest	86.87 ± 11.81	82.69	_	_			
Cardiac	77.66 ± 9.94	82.69	_	_			
Pediatric	84.24 ± 14.55	88.46	_	_			
Neonatal	77.25 ± 17.53	73.08	61.56 ± 10.78	61.54			
Neurological	77.60 ± 14.00	73.08	_	_			
General medical	85.52 ± 11.36	82.69	_	_			
Ophthalmology anesthesia	84.54 ± 10.38	82.69	_	_			
Surgical	_	_	63.59 ± 12.64	61.54			
Medical	_	_	58.36 ± 12.86	57.69			
Pediatric	_	_	62.07 ± 13.61	61.54			
H (p)	23.523* (0.	001*)	5.624 (0.1	31)			
Qualification			·				
Diploma	80.43 ± 12.98	82.69	62.18 ± 10.33	61.54			
Bachelor	81.78 ± 14.59	82.69	60.65 ± 13.01	61.54			
Associate	77.25 ± 15.39	73.08	60.38 ± 10.30	59.62			
H (p)	3.471 (0.1	76)	0.309 (0.857)				
Years of experience							
<10	81.11 ± 13.09	82.69	59.55 ± 13.05	57.69			
10-<15	79.64 ± 14.93	78.85	59.20 ± 11.92	57.69			
15-<20	80.54 ± 16.85	78.85	61.24 ± 12.18	61.54			
≥20	83.49 ± 14.19	82.69	67.87 ± 9.59	69.23			
H (p)	1.580 (0.6	564)	14.159* (0.003*)				
If attended any training courses							
No	80.93 ± 15.02	78.85	61.40 ± 12.75	61.54			
Yes	80.80 ± 14.54	82.69	60.30 ± 12.23	59.62			
U (p)	8687.0 (0.864)		10436.50 (0.469)				

U: Mann Whitney test

H: H for Kruskal Wallis test

^{*:} Statistically significant at $p \le 0.05$

Discussion

Nursing leadership techniques have a significant impact on many organisational outcomes. In hospitals where human lifesaving services are consistently accessible under all conditions, nursing leaders directly affect nurses' output. (4) So, constructive and powerful nurses leaders as "paternalistic leadership" aware of nurses' needs are essential to enabling them to deliver competent service and more effective performance while minimizing or reducing negative situations like hospital cynicism. Therefore, the current study aimed to identify influence of head nurses' paternalistic leadership on hospital cynicism and job performance among intensive care nurses.

Regarding nurses' perception of head nurses' paternalistic leadership, the study findings showed that above half of nurses at Tanta Main University Hospitals had a high perception level of head nurses' paternalistic leadership as total compared with nurses at El-Mahalla General Hospital.

Also, benevolent, moral, and authoritarian paternalistic were found to be significant between the two hospitals. These findings may be due to head nurses at Tanta hospital work at teaching hospitals, which offer them more opportunities to receive a management training program that assists them to discover and comprehend efficient leadership techniques than El-Mahalla hospital head nurses. So, head nurses who worked at Tanta hospital looked like family members to their staff nurses, dedicated all their energy to taking care of other health care providers, highly met nurses' needs according to their personal desires, and cared more about the personal lives of nurses than El-Mahalla hospital leaders. In the same scene, **Sungura (2019)** ⁽⁷⁾ found that the nurses' responses to the paternalistic leadership had rather high mean scores. Also, Ugurluoglu et al. (2018)⁽⁹⁾, they studied staff at a university hospital and came to the conclusion that participants' perceptions of paternalistic leadership were

moderate across all subdimensions.

Additionally, **Nal and Tarm (2017)** (26)

found that the average score on the paternalistic leadership for healthcare workers was moderate. While **Saygili et al.** (2020) (17) contradicted the current findings and revealed that health care workers' perceptions of paternalistic leadership were low.

Because paternalistic leadership is based on a sense of selflessness, love, and protection that necessitates decisions for the benefit of others rather than the leader's desires and interests, nurses' positive perceptions of head nurses' paternalistic leadership will contribute to their commitment to the hospital. Nal and Tarım (2017)⁽²⁶⁾ revealed that the job satisfaction of healthcare staff is much higher when paternalistic leadership is present. Also, Hawass (2017) (27) has been demonstrated that paternalistic leadership raises levels self-efficacy of and attentiveness in an organisation, as well as input from units and liability.

The present findings explain that more than half of the nurses at Tanta Hospital perceive their head nurses as highly authoritarian, compared with none of the nurses at El-Mahalla Hospital. This findings may be attributable to the fact that In contrast to public hospitals, university hospitals have strong structures and mechanisms encourage top-down that management and allow Tanta Hospital head nurses to exercise autocratic control. Therefore, Tanta Hospital head nurses were seeking to control their staff's work by means of authority through applying inflexible routines, rules, and policies to get things done in a work setting. But, head nurses use these actions to persuade nurses to go beyond formal agreements, which boosts nurses' confidence in their judgments. This finding is supported by the positive correlation between head nurses' paternalistic leadership and nurses' job performance at Tanta Hospital rather than at El-Mahalla Hospital, where there is no correlation detected.

Wanga et al. (2018) (28) agreed with these conclusions and advanced a fresh typology of paternalistic leadership based on how leaders exhibit authoritarianism compassion as the two essential elements of this style of leadership. Additionally, they discovered a substantial correlation between benevolence-dominant paternalistic leadership and performance, as well as a good association between conventional paternalistic leadership and subordinate performance.. While Gao et al. (2014) (29) discovered that authoritarianism has a negative influence on team performance in their study of the impact of paternalistic leadership on team performance.

Regarding nurses' perception of hospital cynicism, it was concluded from the study results that there were significant differences among the nurses at two hospitals. Confirming that the majority of nurses at Tanta Hospital had a low perception level of overall hospital cynicism compared with over half of nurses at El-Mahalla Hospital who had a moderate level.

This finding could be attributed to nurses at Tanta Hospital having more advantages because they work at a university hospital, which provides them with more opportunities for continuous training and education, higher salaries and opportunities for advancement. Furthermore, nurses at Tanta Hospital reported a high perception level of head nurses' paternalistic leadership. This nature of relationship between leaders and nurses has been reflected to have a positive impact on the institutions as it promotes nurses' dedication to their jobs, social loyalty, and sense of duty to others The same result was found by Sungura (2019) (7), who discovered that nurses had perception of low organisational cynicism. Contradictory to these results, Aly et al. $(2016)^{(30)}$ who found higher levels of cynicism among nurses.

Conversely, the cynical behaviors of nurses at El-Mahalla Hospital could be a reaction to antagonistic surroundings in the work environment, as excessive working hours

and a lack of work schedule organisation. Additionally, ineffectual management and leadership as lacks trustworthiness, justice, producing transparency inhospitality, annoyance, insecurity, desperateness and mistrust of institutions. **El-liethiey and** Atalla (2021)⁽³¹⁾ supported this finding and concluded that the studied nurses perceived moderate organizational cynicism. In addition to, Bacaksız et al. (2018) (32) they discovered that hospital employees had a modest level of organisational cynicism. The study results illustrated that the highest level of hospital cynicism as perceived by the nurses at El-Mahalla Hospital was related to affective cynicism. This may be due to those nurses who are overwhelmed by a sense of angst and worsening when they think about their hospital with intense negative mental dispositions. Also, they usually complain about the practices of their hospital to individuals outside. This result is supported by **Aly et al.** (2016) (30), who shown that nurses have the greatest point in the affective (emotional) dimension of organisational cynicism as compared to the behavioural and cognitive dimensions.

Contradictory, El-liethiey and Atalla

(2021) (31) and Archimi et al. (2018) (33),

who found that the lowest mean percent score of organizational cynicism, was related to affective cynicism.

Regarding nurses' job performance, The researchers discovered statistically a significant variation in nurse performance levels across two hospitals. The majority of nurses at Tanta Main University Hospitals had satisfactory total performance, however just around half of those at El- Mahalla General Hospital did. These results may be due to El-Mahalla Hospital nurses had poor working environment, stress, job dissatisfaction, and increased workload. Also, these results could be due to the fact that El- Mahalla Hospital nurses perceived their head nurses as low-paternalistic leaders who did not communicate in a good manner with all staff all the time. Also, they sometimes were unable to assess their ICUs' equipment, materials, needs for and

processing and were unable to apply their safety measures to prevent their staff from hazards effectively. In addition, they may not provide adequate feedback for nurses' performance and use an ineffective sanction system that affects staff morale. These challenges may replicate nurses' creativity in the development of improved methods or approaches to solving work issues.

In the same scene, **Islam et al.** (2019) (34) indicated that the level of job performance of clinical nurses was at a moderate level. Moreover, **Ibrahim et al.** (2016) (35) demonstrated that nurses' performance levels were relatively low. While, **Al-Makhaita et al.** (2014)(36) indicated that more than half of the studied nurses rated good performance scores in primary as well as secondary levels of healthcare.

The study findings found a statistically significant negative correlation between overall head nurses' paternalistic leadership and hospital cynicism at both hospitals. It can be stated that paternalist leadership had an effect on hospital cynicism. According to

the study, paternalistic leadership positively improves nurses' positive attitudes and dependence on the organisation. Nurses who have a paternalistic relationship with the leader regard the hospital as a family environment. follow their leaders. acknowledge the leader's authority, and believe that the leader knows what is best for them. As a result, nurses' positive attitudes toward paternalistic leadership will contribute to less cynical behaviour toward the institution. **Sungura (2019)** (7) supported the present findings and found that, head nurses' paternalistic leadership and hospital cynicism had negative and significant connections. The nurses' perceptions of cognitive, affective, and behavioural cynicism reduced as their opinions of paternalistic leadership improved. While GÜLEÇ (2021) (37) contradicted the present findings and discovered no connection organisational between cynicism and paternalist leadership that was significant. Also, there was a statistically significant positive correlation between overall head

nurses' paternalistic leadership and nurses' job performance at Tanta Main University Hospitals. This means paternalistic leaders cultivate nurses' performance. Paternalistic leadership can help nurses become more mentally and physically prepared as well as relationships foster pleasant and collaboration with other workforce. Additionally, paternalistic leaders take into account and offer advice to nurses who perform poorly based on traits of this leadership style, such as taking care of immature nurses and being too protective of them.

The study of **Fing et al.** (2021) (18) supported the current study results and indicated that the performance of nurses at the Royal Prima General Hospital in Medan is influenced by a paternalistic leadership style. The nurses believe that the nursing room manager's paternalistic leadership style is largely successful because of the nurses' outstanding performance. Additionally, **Al-Ghazali** (2020)⁽³⁸⁾ found that nurses maintained their effective levels

of performance for all three consecutive shifts because their leaders had good paternalistic leadership styles. **Tan Zhiying** (2017) ⁽³⁹⁾ contradicted the current findings and shown that performance was unaffected significantly by paternalisticleadership.

Conclusion

According to the study findings, nurses viewed a high level of head nurses' paternalistic leadership at Tanta Main University Hospitals and a low level at El-Mahalla General Hospital. Nurses perceived a low level of hospital cynicism at Tanta Main University Hospitals and a moderate level at El-Mahalla General Hospital. Nurses at Tanta Main University Hospitals performed better than nurses at El-Mahalla General Hospital. Head nurses' paternalistic leadership had a significant impact on hospital cynicism at both hospitals (Tanta Main and El-Mahalla General Hospital). In addition. head nurses' paternalistic leadership has an effect on the performance of nurses at Tanta Main University Hospitals. At El-Mahalla General Hospital,

there was no association between head nurses' paternalistic leadership style and nurses' job performance.

Recommendations

For the hospital's administration

- Construct regular feedback approaches that emphasise the positive traits of effective leaders as well as the necessary skills and behaviours.
- Prepare new and inexperienced head nurses for leadership roles by developing training programmes.
- Adopt an open-door policy to play a more active and vital role in preventing cynicism especially at El-Mahalla General Hospital.
- Effective training programs for nurses on management, emotional stress and intelligence are helpful in handling stressful situations that can result in reducing hospital cynicism and ultimately improved performance especially El-Mahalla at General Hospital.
- Maintain continuous training and development activities for nurses relating to

staff relation and communications, material planning and coordination, nursing care plan activities and communication with patient and updated skills is necessary especially at El-Mahalla General Hospital.

For head nurses

- Display "fatherly" management styles to nurses that help in reduce hospital cynicism and improve performance especially at El-Mahalla General Hospital.
- Plan appreciation events, offer objective performance reviews, foster a positive work environment, and boost nurses' motivation.
- **Further research** can be done to figurout the connection between paternalistic leadership and nursing outcomes as well as patient outcomes.

References

- Solstad E, Pettersen J, Robbins G. Hospital as professional organization and the perception of distances. Financial Acc & Man. 2021; 37(1):20–36.
- **2.** Giora N. Families in the Intensive Care
 Unit: A Guide to Understanding, Engaging,

- and Supporting at the Bedside. 2018. 1st ed. Springer International Publishing.
- Alshahrani H. Evaluating the impact of continuing professional development within intensive care unit nurses in the UK.
 American Journal of Nursing Research.
 2020; 8 (2): 227-244
- 4. Danae F, Laliotis A, Athina E, Pistolla D, Matalliotakis M, Patelarou E. Importance of leadership style towards quality of care measures in healthcare settings: A systematic review. Health Care Journal. 2017; 73(5): 1-17.
- 5. Musinguzi C, Namale L, Kekitiinwa A. The relationship between leadership style and health worker motivation, job satisfaction and teamwork in Uganda. Journal of Health Care Management. 2018; 10(1): 21–32.
- 6. Elewa A. Nurse manager's leadership practices and its relation to nurses motivation and intention to leave. Egyptian Journal of Health Care. 2021; 12(3): 146-160.
- 7. Sungur C, Özer O, Saygili M, UğurluoğluO. Paternalistic leadership, organizational

- cynicism, and intention to quit one's job in nursing. Hospital Topics. 2019; 97 (4): 139-147. Doi: 10.1080/00185868.2019.1655509.
- 8. Li J, Li S, Hu J, Chen R. Coaching by age:
 An analysis of Coaches' Paternalistic
 Leadership on youth Athletes'
 Organizational Citizenship Behavior in
 China. Frontier in Psychology. 2021.
 12(1):622703. Doi:
 10.3389/fpsyg.2021.62270
- 9. Ugurluoglu O, Aldogan E, Turgut M. The effect of paternalistic leadership on job performance and intention to leave the job. Journal of Health Management. 2018; 20(1): 46–55.
- 10. Adžić S, Almutairi S. Paternalistic leadership in Kuwaiti business environment: Culturally endorsed, but largely ineffective. Industrija. 2021; 49(1): 34-65.
- 11. Karasel N, Altınay Z, Altınay F, Dagli G.
 Paternalist leadership style of the organizational trust. Qual Quant. 2018:
 52(1): S11–S30
- **12.** Akhigbe O, Gail O. Job burnout and organizational cynicism among employees

- in Nigerian Banks. European Scientific Journal August. 2017; 13(22): 125-40.
- 13. Terzi A, Derin R. Relation between Democratic leadership and organizational cynicism. Journal of Education and Learning. 2016; 5 (3): 193-204.
- 14. Yasin T, Khalid S. Organizational cynicism, work related quality of life and organizational commitment in employees. Pakistan Journal of Commerce and Social Sciences. 2015; 9 (2): 568-82.
- 15. Nguyen D, Stephen T, Pick D. Cynicism about change, work engagement and job satisfaction of public sector nurses.
 Australian Journal of Public Administration.
 2018; 77(2): 172–186.
- Tran H, Strizhakova Y, Usrey B, Johnson
 Consumer cynicism in service failures
 Psychol Mark. 2021; 39(1):346–359.
- 17. Baashara Y, Alhussianb H, Patelc A, Alkawsia G, Alzahranid A, Alfarrajd O, et al. Customer relationship management systems (CRMS) in the healthcare environment: A systematic literature review.

 Computer Standards & Interfaces. 2020;

- 103442(71):1-16. https://doi.org/10.1016/j.csi.2020.103442
- 18. Fing S, Nasution S, Girsang E. The influence of paternalistic leadership style and laissez-faire on nurse performance at Prima Vision Hospital Medan. International Journal of Research and Review. 2021; 8 (2): 643-48.
- **19.** Tuna R, Bacaksız F, Seren A. The effects of organizational identification and organizational cynicism on employee performance among nurses. International Journal of Caring Sciences. 2018; 11 (3): 1707-14.
- 20. McCauley L, Kirwan M, Riklikiene O, Hinno A. The role of the nurse manager as represented in the missed care literature. Journal of Nursing Management. 2020; 28:1770–82.
- 21. Barr J, Dowding L. Leadership in health care. 2019. 4th ed. London: Sage Publications Limited.
- **22.** Grove S, Gray J, Burns N. Understanding nursing research. 6th ed. El Sevier Saunders, USA. 2015. 216.

- 23. Bor-Shiuan C. Paternalistic leadership and subordinate responses: Establishing a leadership model in Chinese organizations. Asian Journal of Social Psychology. 2004; 7(1): 89–117.
- 24. Erarslan S, Kaya C, Altindağ E. Effect of Organizational cynicism and job satisfaction on organizational commitment: An empirical study on banking sector. The Journal of Faculty of Economics and Administrative Sciences. 2018; 23(1): 905-22.
- **25.** Mahmoud A. Effect of workplace bulling on nurses' job performance. 2019. Unpublished Master Thesis. Banha University.
- **26.** Nal M, Tarım M. The effect of paternalistic leadership behavior by health managers on workers' job satisfaction. ACU Int. J. Soc. Sci. 2017; 3 (2):117–41.
- 27. Hawass H. Employee feedback orientation:A paternalistic leadership perspective.Manage. Res. Rev. 2017; 40 (12):1238–60.
- 28. Wanga Ch, Tsaib Ch, Dionneb Sh, Yammarinob F, Spainc S, Lingd H. Benevolence-dominant, authoritarianism-

- dominant, and classical paternalistic leadership: Testing their relationships with subordinate performance. The Leadership Quarterly. 2018; 29 (1): 686–697.
- 29. Gao A, Qu Q, Yang B, Zhao X. The Effect of paternalistic leadership on team performance: The moderating role of leader's competency. Science of Science and Management of S. & T. 2014; 35 (01): 100-108.
- 30. Aly N, Ghanem M, El-Shanawany S.
 Organizational cynicism and its consequences on nurses and quality of care in critical care and toxicology units. J. Educ.
 Pract. 2016; 7 (8):85–96.
- 31. El-liethiey N, Atalla A. Relationship between organizational cynicism and nurses' intension for turnover as perceived by nurses. Egyptian Journal of Health Care. 2021; 12 (2): 383-97.
- 32. Bacaksız E, Tuna R, Seren A. The correlation between organizational cynicism and performance in healthcare staff: A research on nurses. Acıbadem Univ. J. Health Sci. 2018; 9 (1):52–8.

- 33. Archimi S, Reynaud E, Yasin M, Bhatti A.

 How perceived corporate social responsibility affects employee cynicism:

 The mediating role of organizational trust.

 Journal of Business Ethics. 2018;151(4): 907-921.
- 34. Islam S, Khatun F, Nesa M. Job performance of clinical nurses at tertiary level hospital in Bangladesh. IOSR Journal of Nursing and Health Science. 2019; 8, (5): 63-72.
- 35. Ibrahim S, El Sayed R, Attala M, Elmezin N. Relationship between head nurses' leadership styles and staff nurses' job performance. IOSR Journal of Nursing and Science. 2016; 5 (1):66-74.
- 36. Al-Makhaita H, Sabra A, Hafez A. Job performance among nurses working in two different health care levels, eastern Saudi Arabia: A comparative study. International Journal of Medical Science and Public Health. |2014; 3(7): 832-7.
- **37.** Güleç E, Sönmez K, Peker S, Cankul H.

 Effects of paternal leadership on organisational cynism: Comparing the

- public and private hospitals in Fatih Health Service Region. Journal of International Health Sciences and Management. 2021; 7(13): 18-24.
- 38. Al-Ghazali M. Transformational leadership, career adaptability, job embeddedness and perceived career success: A serial mediation model. Leadership Organiz. Dev. J. 2020; 41, 993–1013. Doi: 10.1108/LODJ-10-2019-0455.
- 39. Zhiying T. The Impact of Paternalistic Leadership on Innovation and Performance in Chinese Public Hospitals. Published PHD Thesis. University Institute of Lisbon. 2017.