### Effect of High Fidelity Simulation on Intern Students' Competency regarding Clinical Guidelines for Active Management of the Third Stage of Labor

Shimaa Mohamed Hashem<sup>1</sup>, Eman Ahmed El-Kholy<sup>2</sup> and Toha Ali El -Sayed Abo-Hatab<sup>3</sup>

1,2,3 Lecturer of Maternal and Neonatal Health Nursing, Faculty of Nursing, Tanta University,

Tanta, Egypt.

### **Abstract:**

**Background:** The third stage of labor is a critical period, associated with serious complications mainly postpartum hemorrhage. So, the aim of this study was to determine the effect of high fidelity simulation on intern students' competency regarding clinical guidelines for active management of the third stage of labor. Subjects and Method: A quasi experimental study design was utilized to conduct this study on 50 intern students who were training at labor unit, obstetric department, Tanta University Hospitals. The study was carried out at Objective Structure Clinical Examination (OSCE) skill lab, Faculty of Nursing, Tanta University, Egypt. Three tools were used: Tool (I): A structured interview schedule included three parts, Tool (II): Intern students' practice observational checklist& Tool (III): Modified Self-Confidence Measurement Scale. Results: The results of the present study showed statistically significant improvements in intern students' knowledge, practice and self-confidence regarding clinical guidelines for active management of the third stage of labor immediately and one month post simulation training program (P <0.001). Conclusion: Based on the findings of the present study, it can be concluded that high fidelity simulation training significantly enhanced the intern students' competency regarding clinical guidelines for active management of the third stage of labor. Therefore, the study recommended that providing pre-service and in-service training programs using high fidelity simulation especially for newly appointed intern nurses is crucial to improve their clinical competency.

Keywords: High Fidelity Simulation, Competency, Clinical Guidelines, Active Management of Third Stage of Labor.

# Introduction

Third stage of labor is the period from the birth of the baby to the expulsion of the placenta and membranes. It is the shortest stage of labor that lasts between 15 to 20 minutes. Third stage of labor has three phases includes; uterine contractions phase, placental separation phase and placental expulsion phase. It is the most dangerous and risky period during labor process, as if the uterus not contracts well and the placenta fails to separate within 30 minutes childbirth, profuse postpartum after hemorrhage will  $occur^{(1,2)}$ . Postpartum hemorrhage is an obstetric emergency, life threatening condition and the main direct cause of maternal morbidity and mortality. It complicates more than 10 % of all births and

Vol. 25. No. 2 (Suppl), May 2022

responsible for 27.1% of all maternal deaths all over the world in  $2020^{(3)}$ . While, in Egypt (2021), an estimation of 20% of all maternal deaths were related to postpartum hemorrhage<sup>(4)</sup>.

Therefore, understanding the nature and the physiological changes of the third stage applying of labor as well as the recommended clinical guidelines for its active management are essential. Which could prevent its serious complications especially postpartum hemorrhage<sup>(5)</sup>. This accommodate with the recommendations of World Health Organization (WHO). National Institute for Health and Care Excellence (NICE), the International Federation of Gynecologists and

Obstetricians (FIGO) and the International Confederation of Midwives  $(ICM)^{(6-8)}$ .

guidelines for active The clinical management of the third stage of labor are feasible and inexpensive interventions that can help to save millions of women's lives especially in developing countries. High quality evidence based practice reported that 10% of all maternal deaths were prevented with timely, effective and full use of clinical guidelines for active management of third stage of labor. This reduces the incidence of postpartum hemorrhage, the need for blood transfusion and the use of therapeutic uterotonics. In addition, improving women's health and reducing maternal mortality that is central to Egypt agenda 2030 for sustainable development strategy $^{(9,10)}$ .

The clinical guidelines are prophylactic interventions composed of a package of the components three main of active management of the third stage of labor. These include administration of a uterotonic drug international (10)unit intramuscularly of oxytocin which is the drug of choice) within 1 minute after birth of newborn, and ruling out the presence of another fetus. Then, early clamping and cutting of the umbilical cord immediately after delivery of the baby. This is followed by applying controlled cord traction (CCT) for placental delivery $^{(6,11)}$ .

These previous steps are implemented alongside with the provision of immediate neonatal assessment of breathing, performing resuscitation if needed and applying maternal-fetal skin-to-skin contact. Following delivery of the placenta and membranes, uterine massage is applied immediately and every 15 minutes for 2 hours until it becomes firm. Finally, the genitalia should be inspected carefully and the amount of blood loss should be estimated<sup>(8,12)</sup>

Maternity nurses are the frontlines health care providers who are responsible for improving women's health and saving their lives $^{(13)}$ . Nowadays, improving the competency of different nursing categories is an urgent need especially for intern nurses as they have the theoretical knowledge, but finding difficulty to transfer and correlate that knowledge into practice. Additionally, they become stressful, fearful, and straggle when facing real patient in clinical setting if they were not well prepared  $^{(14,15)}$ .

Nursing competency is the ability to perform a task with desirable outcomes. It is the ability of the students to integrate their skills and knowledge into the clinical practice. This competency can grow through integrating their knowledge, skills, personal experience, critical thinking and judgment in order to practice effectively<sup>(16,17)</sup>. Therefore, the trainers should follow innovative education techniques to strengthen the intern students' practical and communication skills onset of their clinical before the engagement. One of the main methods that should be used for improving the competency in nursing practical training is clinical simulation<sup>(18)</sup>.

Simulation training is a participantcentered alternative to the traditional teaching methods, which are critical to optimize patient safety and quality. It refers to the activities that mimic the real clinical environment by emerging the nursing procedures, decision making and critical thinking through techniques such as role interactive playing, videos or mannequins<sup>(19)</sup>. Simulation training can fill the gap between theory and practice. Subsequently, provides an opportunity for the nursing intern students to improve their cognitive, psychomotor, problem-solving, communication and management skills as well as increases their self-confidence while dealing with emergency situations<sup>(20)</sup>.

Simulation can be used at different levels and models (low, moderate and high). Highfidelity simulations are highly technical, life like human mannequins that breath, talk, have heart and lung sounds and are used to replicate evidence based clinical scenarios for training purposes. Previous research studies concluded that using high fidelity simulation is very effective in improving nursing students' learning outcomes. On the other hand literatures didn't focus on the effectiveness of using high fidelity simulation of reactive labor which is with emergency and life associated threatening situations to reduce maternal morbidity and mortality rate <sup>(21-23)</sup>. Thus, it is very important to determine the effect of high fidelity simulation on intern students' competency regarding clinical guidelines for active management of the third stage of labor.

#### Aim of the study

The aim of this study was to determine the effect of high fidelity simulation on intern students' competency regarding clinical guidelines for active management of the third stage of labor.

definition: **Operational** Nursing competency in this study refers to knowledge, practice and self-confidence of intern nursing students.

#### **Subjects and Method Research design**

A quasi experimental study design was utilized in this study.

### Setting

The study was conducted at the Objective Structure Clinical Examination (OSCE) skill lab of Faculty of Nursing, Tanta University, Egypt.

### **Subjects**

A convenient sample consisted of 50 intern students who were training at labor unit, obstetric department, Tanta University

Hospitals during the period of data collection from the beginning of April to the end of September 2021. The studied students were selected according to the following inclusion criteria:

- Male or female students.

- Willing to participate in the study.

#### **Tools of data collection**

To achieve the aim of the study three tools were used.

Tool (I): A structured interview schedule was developed by the researchers after reviewing the relevant recent literatures to collect basic data about the study subjects<sup>(1,2,</sup> <sup>12-16)</sup>. It consisted of three main parts as

follows:-

#### Part a:

Socio demographic characteristics of the students: included; intern age, sex. residence and telephone number.

Part b: Assessment of intern students' knowledge regarding the third stage of labor: It included: definition and duration of the third stage of labor, signs of placental separation, mechanisms of placental delivery. importance placental of examination and complications of the third stage of labor  $^{(1,2)}$ .

Part c: Assessment of intern students' knowledge regarding clinical guidelines for active management of the third stage of labor: It included: definition of clinical guidelines for active management of the third stage of labor, their importance and steps.

Knowledge total scoring system was categorized as follows: correct and complete answers were scored as (2), correct and incomplete answers were scored as (1) and incorrect answers or don't know were scored as zero (0).

The total score for knowledge was calculated as follows: high level of knowledge: 75-100%, moderate level of knowledge: 50- to less than 75% and low level of knowledge: less than 50%.

Tool (II): Intern students' practice observational checklist: This tool was adapted by the researchers guided by Global Library of Women's Medicine<sup>(24)</sup> and Maternity Guidelines Committee  $(2021)^{(12)}$ . The practice observational checklist contained sequential steps of clinical guidelines for the active management of third stage of labor as follow: step (1): neonatal assessment, step (2): administration of a utero-tonic drug, step (3): umbilical cord clamping and cutting, step (4): controlled cord traction, step (5): placental examination, step (6): uterine massage, step (7): inspection of genitalia and blood loss estimation.

The observational checklist total scoring system was categorized as follows: correctly and completely done was scored as (2), correctly and incompletely done was scored as (1) and incorrect or not done was scored as (0).

The total score of practice was calculated as follows: satisfactory: 60 - 100% and unsatisfactory: less than 60%.

Tool (III): Modified Self-Confidence Measurement Scale: it was adopted from Abd-Elhakm E. and El-Bana H. (2018)<sup>(25)</sup>. It included 7 items that measured how confident intern students felt about their skills during simulation training program. These items were measured on a three-point Likert scale as follows: (2) for agree, (1) for disagree and (0) for strongly disagree. The total score was interpreted as (0 to 7) unconfidant and (8 to 21) confidant.

# **Methods**

# Approval

- An official permission from the dean of faculty of nursing to use the Objective Structure Clinical Examination (OSCE) skill lab, Faculty of Nursing, Tanta University, for training the intern students. **Development of the tools** 

-Tool I was developed by the researchers after the extensive review of the relevant and recent literatures (1,2,12-16). Then it was validated by a jury of five experts in the field of obstetrics and gynecological nursing and the necessary modification was done. The face validity of the tool was calculated based on experts' opinion after calculating content validity index (%) of its items and it was 94.5%.

-Tool II was adapted from Global Library of Women's Medicine and Maternity Guidelines Committee (2021) <sup>(12, 24)</sup>.

-Tool III was adopted from Abd Elhakm **E. and El bana H (2018)** <sup>(25)</sup>.

-The reliability of the study tools I and II tested using Cronbach's were Alpha statistical test analysis, which indicate highly reliability 0.89& 0.86 respectively.

### **Ethical considerations:**

-The purpose of the study was explained to the participant then, their informed consent was obtained.

-Confidentiality and privacy was put into consideration regarding the data collection as well as the intern students' rights to withdraw at any time if desire. The researchers were assured that the nature of the study did not cause any harm for the entire sample and the data will only be used for the purpose of the study.

# A pilot study:

-A pilot study was carried out on 10% of the total sample (5 interns) to ascertain the feasibility, applicability, relevance and content validity of the tools as well as to detect any problem peculiar to the statements. No modification was done in the study tools, so, the pilot sample was included in the study.

**Data collection:** data was collected from all intern students who were training at labor unit. obstetric department of Tanta University Hospitals over a period of six months from the beginning of April to September 2021.

# The program was conducted through four phases included: assessment, planning, implementation and evaluation phase.

### I. Assessment phase:

-The intern students who agreed to participate in the study were assessed implementing individually before the training program, in the presence of the researchers for their socio-demographic characteristics, knowledge regarding the third stage of labor and the clinical guidelines for active management of the third stage of labor through a self-report using Tool (I).

-The researchers observed intern students' practice regarding clinical guidelines for active management of the third stage of labor using **Tool** (II).

-Finally Tool (III) was used to assess the intern students' self-confidence regarding their practice about clinical guidelines for active management of the third stage of labor using the high fidelity simulation.

# **II. Planning phase:**

-This program aimed to improve the intern students' competency (knowledge, practice and self- confidence) regarding clinical guidelines for active management of the third stage of labor using the high fidelity simulation. The training program included two main parts:

-Part (1) (theoretical part): an illustrated handout was prepared based on the aim of the training program and the intern students' assessment needs. It was developed by the researchers after reviewing the recent relevant literatures (1,2,12-16). It included two sections; section one covered knowledge about definition and duration of the third stage of labor, mechanisms of placental delivery, importance of placental examination, signs of placental separation and complications of the third stage of the labor, while section two contained the definition, importance and steps of clinical guidelines for active management of the third stage of labor.

-Part (2) (clinical part): included high fidelity simulator (SimMom): It is a birthing simulator, representing a full term pregnant adult woman and providing an impactful simulation toolkit which can be used to cover all stages of labor. Sim Mom responds to clinical intervention, instructor control, and pre-programmed scenarios that allow students to practice the clinical guidelines for active management of third stage of labor through using the following simulator's accessories: Inflatable uterus, neonate, placenta attached to umbilical cord, blood tank with capacity of containing up 1500 ml of artificial blood and disposable materials (collection bag, oxytocin and 2cc syringe). software for active The management of the third stage of labor scenario was prepared by the researchers based on extensive review of recent and relevant literatures<sup>(18,19)</sup> and tested for content validity by a jury of 5 experts in the related field.

# **III. Implementation phase:**

-The intern students were divided into ten subgroups; each group contained 5 interns for the purpose of the demonstration and redemonstration.

-The high fidelity simulation training program was conducted 3 times/week for each subgroup at the Objective Structure Clinical Examination (OSCE) skill labo, Faculty of Nursing, Tanta University. It was implemented by the researchers through the following four sessions.

-First session (orientation session): This session included a brief orientation about the SimMom birthing simulator and its accessories, the learning objectives of the high fidelity simulation training program, sessions and expectations of each session through using brain storming, group discussion and power-point presentation. This session took about thirty minutes.

-Second session (theoretical session): This session included basic knowledge about the third stage of labor covering definition and duration of the third stage of labor, of placental delivery. mechanisms importance of placental examination, signs of placental separation and complications of the third stage of labor through using brain storming, group discussion and power-point presentation. This session took about 30 to 45 minutes.

-Third session (theoretical session): This session focused on improving intern students' knowledge regarding the definition of clinical guidelines for active management of the third stage of labor, their importance in addition to the steps of clinical guidelines for active management of the third stage of labor as follow: step neonatal assessment. (1): step (2): administration of a utero-tonic drug, step (3): umbilical cord clamping and cutting, step (4): controlled cord traction, step (5): placental examination, step (6): uterine massage, step (7): inspection of genitalia and blood loss estimation. This done through using brain storming. group discussion power-point and presentation. This session took about 30 to 45 minutes.

-Fourth session (practical session): This session focused on simulation training with the pre-prepared scenario that was applied for approximately 15 to 20 minutes for each student during this time the intern student was able to apply the clinical guidelines for active management of the third stage of labor as well as re-demonstrate it by using high fidelity SimMom birthing simulator. This session took about two hours.

-Illustrated handout about the third stage of labor and the clinical guidelines for active management of the third stage of labor was distributed after implementation of the program as a reference.

### **IV. Evaluation phase:**

-Intern students' competency (knowledge, practice and self-confidence) regarding clinical guidelines for active management of the third stage of labor was reassessed immediately and one month after implementation of the high fidelity simulation training program using Tools (I, II and III).

-Comparison was done to determine the effect of high fidelity simulation on intern students' competency regarding clinical guidelines for active management of the third stage of labor pre, immediately and one month post program.

Statistical analysis of the data: Data were fed to the computer and analyzed using IBM SPSS software package version 20.0. (Armonk, NY: IBM Corp) Qualitative data were described using number and percent. Shapiro-Wilk test was used to verify the normality of distribution Quantitative data were described using range (minimum and maximum), mean and standard deviation, . Significance of the obtained results was judged at the 5% level.

#### The used tests were

1 - ANOVA with repeated measures: For normally distributed quantitative variables, to compare between more than two periods or stages.

2 - Pearson coefficient: To correlate between two normally distributed quantitative variables

**3** - Friedman test: For abnormally distributed quantitative variables. to compare between more than two periods or stages and Post Hoc Test (Dunn's) for pairwise comparisons

4 - O: Cochran's test: For non-parametric test for binary response variable and Post Hoc Test (Dunn's) for pairwise comparisons

### **Results**

Table (1): Clarifies the socio-demographic characteristics of the studied intern students. It was observed that most of the studied students were female (80%) corresponding to only (20 %) of them were male with a mean age of  $23.10 \pm 0.97$  years. It was also noticed that most of them (88%) were from rural areas.

Table (2): Illustrates the studied intern students' knowledge about the third stage of labor pre, immediately and one month post simulation training program. Referring to definition and duration of the third stage of labor as well as signs of placental separation importance placental and the of examination, the table shows a convergent percent (52 %, 50%, 48% and 52 % respectively) of the studied students answered correctly and completely pre simulation training program. In relation to the mechanisms of placental delivery and the complications of third stage of labor, it was observed that only (8 % and 20 % respectively) of the studied students answered correctly and completely pre simulation training program. On the other hand, a progressive improvement in all knowledge aspects were obvious among the vast majority (98 %, 96 %, 100 %, 92 %, 98% and 100 % respectively) of them stimulation immediately post training program. Furthermore one month later, sustained retention of knowledge was existed among (90 %, 88 %, 88 %, 86 %, 92 % and 90 % respectively), with a statistically significant difference (P <0.001).

Table (3): Illustrates the intern students' knowledge about the clinical guidelines for active management of the third stage of labor pre, immediately and one month post simulation training program. It was noticed that only (4 %, 6% and 0% respectively) of

the studied students answered correctly and completely pre simulation training program. Conversely, the vast majority (92%, 96% and 100 % respectively) of them gave correct and complete answers immediately after simulation training program. Likewise, one month later (86%, 88 % and 98% respectively) of them retained knowledge, with a statistically significant difference (P<0.001).

Figure (1): Reveals the total knowledge score level among the studied intern students pre, immediately and one month post simulation training program. Although, (62%) of the studied students had low level of knowledge about the third stage of labor and the clinical guidelines for its active management simulation pre training program. Yet, (100 % and 98% respectively) of them had high level of knowledge immediately and one month post simulation training program with a statistically significant difference (P<0.001).

Table (4): Presents the intern students' level of practice about the clinical guidelines for active management of the third stage of labor pre, immediately and one month post simulation training program. It was observed that only (6% and 18% respectively) of the studied students had done the neonatal assessment and uterine massage correctly and completely pre simulation training program. Moreover, none of them (0%) had done the administration of a utero-tonic drug, umbilical cord clamping and cutting, controlled cord traction, placental examination, inspection of genitalia and estimation correctly blood loss and completely pre simulation training program compared to (94 %, 96 %, 100 %, 96 %, 90 %, 92% and 92 % respectively) of them had done the neonatal assessment. administration of a utero-tonic drug, and cutting, umbilical cord clamping traction, placental controlled cord

examination, uterine massage, inspection of genitalia and blood loss estimation correctly and completely immediately after simulation training program. Furthermore, one month later, the percentages were increased to (96 %, 98 % and 96 % respectively) among the students studied regarding neonatal assessment, administration of utero-tonic drug and uterine massage. On the other hand, the percentage remains the same (100%) regarding umbilical cord clamping and cutting, decreases to (92%, 86% and 86 % respectively) among them regarding controlled cord traction. placental examination, inspection of genitalia and blood loss estimation with a statistically significant difference (P<0.001).

Figure (2): Portrays the total practice score level about clinical guidelines for active management of the third stage of labor among the studied intern students pre, immediately and one month post simulation training program. Although (98%) of the studied students had unsatisfactory practice regarding the clinical guidelines for active management of the third stage pre simulation training program. All of them satisfactory (100)%) had practice immediately as well as one month post training program, simulation with a statistically significant difference (P<0.001).

Table (5): Shows the percent distribution of the studied intern students regarding their level of self-confidence about clinical guidelines for active management of the third stage of labor pre, immediately and one month post simulation training program. It was observed that, there was a highly statistical significant difference among the studied students' self-confidence between the pre, immediately and one month post simulation training program (p<0.001).

Figure (3): Displays a highly significant progress in all domains of self-confidence about clinical guidelines for active management of the third stage of labor among the studied intern students pre, immediately and one month post simulation training program. Although, (70%) of the studied students were mainly unconfident pre simulation training program. Most of them (92 %) reported confident immediately after simulation training program, which was increased to (96 %) one month post simulation training program, with statistically significant difference (P<0.001).

Table (6): Demonstrates a highly significant between positive correlation total knowledge, practice and self-confidence scores among the studied intern students pre, immediately and one month post simulation training program.

Table (1): Percent distribution of the stu	died intern students	according to their socio-
demographic characteristics (N = 50).		-

Socio-demographic characteristics of the studied intern nursing students	No.	%		
Sex				
Male	10	20.0		
Female	40	80.0		
Age				
Min. – Max.	22.0 - 26.0			
Mean ± SD.	$\textbf{23.10} \pm \textbf{0.97}$			
Residence				
Rural	44	88.0		
Urban	6	12.0		

Table (2): Percent distribution of the studied intern students' knowledge level about the third stage of labor pre, immediately and one month post simulation training program (N = 50).

Intern students' knowledge about the third stage of labor	Pre- simulation training		Immediately post- simulation training		One month post- simulation training		Test	of Sig.
	Ν	_ , , ,		%	Ν	%	Fr	<b>P-value</b>
1- Definition of third stage of la	bor:							
Incorrect and didn't know	14	28.0	0	0.0	0	0.0		
Correct and incomplete answers	10	20.0	1	2.0	5	10.0	39.215 <sup>*</sup>	< 0.001*
Correct and complete answers	26	52.0	49	98.0	45	90.0		
2-Duration of third stage of lab	or:							
Incorrect and didn't know	16	32.0	0	0.0	0	0.0		
Correct and incomplete answers	9	18.0	2	4.0	6	12.0	34.200*	< 0.001*
Correct and complete answers	25	50.0	48	96.0	44	88.0		
3- Signs of placental separation	:							
Incorrect and didn't know	13	26.0	0	0.0	0	0.0		
Correct and incomplete answers	13	26.0	0	0.0	6	12.0	41.674*	< 0.001*
Correct and complete answers	24	48.0	50	100.0	44	88.0		
4- Mechanisms of placental deli	very:		r		1	1		
Incorrect and didn't know.	33	66.0	0	0.0	0	0.0		di.
Correct and incomplete answers.	13	26.0	4	8.0	7	14.0	78.329*	< 0.001*
Correct and complete answers.	4	8.0	46	92.0	43	86.0		
5- Importance of placental exam	ninati	on:						
Incorrect and didn't know.	14	28.0	0	0.0	0	0.0		
Correct and incomplete answers.	10	20.0	1	2.0	4	8.0	36.077*	< 0.001*
Correct and complete answers.	26	52.0	49	98.0	46	92.0		
6- Complications of third stage	of lab	r						
Incorrect and didn't know.	13	26.0	0	0.0	0	0.0		
Correct and incomplete answers.	27	54.0	0	0.0	5	10.0	75.984*	< 0.001*
Correct and complete answers.	10	20.0	50	100.0	45	90.0		

Fr: Friedman test

*p*: *p* value for comparing between the studied periods

\*: Statistically significant at  $p \le 0.05$ 

Table (3): Percent distribution of the studied intern students' knowledge level about clinical guidelines for active management of third stage of labor pre, immediately and one month post simulation training program (N = 50).

Intern students' knowledge		e studie ost simu							
about clinical guidelines for active management of the third stage of labor	Pre- simulation training		Immediately post- simulation training		One month post- simulation training		Test of Sig.		
	Ν	%	Ν	%	Ν	%	Fr	<b>P-value</b>	
1- Definition of clinical guidelines for active management of third stage of labor:									
Incorrect and didn't know	36	72.0	0	0.0	0	0.0			
Correct and incomplete answers	12	24.0	4	8.0	7	14.0	79.621*	< 0.001*	
Correct and complete answers	2	4.0	46	92.0	43	86.0			
2. Importance of clinical guidelin	es for	· active	mana	igement o	of thir	d stage	of labor:		
Incorrect and didn't know	38	76.0	0	0.0	0	0.0			
Correct and incomplete answers	9	18.0	2	4.0	6	12.0	81.882*	< 0.001*	
Correct and complete answers	3	6.0	48	96.0	44	88.0			
3- Steps of clinical guidelines for active management of third stage of labor:									
Incorrect and didn't know	48	96.0	0	0.0	0	0.0			
Correct and incomplete answers	2	4.0	0	0.0	1	0.2	99.351 <sup>*</sup>	< 0.001*	
Correct and complete answers	0	0.0	50	100.0	49	98.0			

# Fr: Friedman test

p: p value for comparing between the studied periods \*: Statistically significant at  $p \le 0.05$ 

Figure (1): Total knowledge score level among the studied intern nursing students pre, immediately and one month post simulation training program (N = 50).

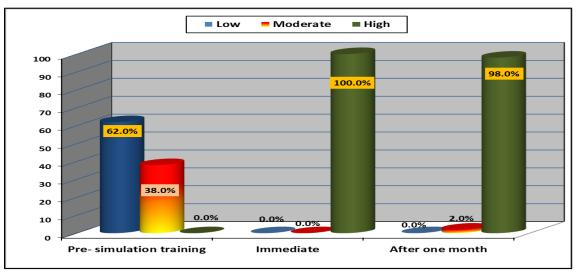


Table (4): Percent distribution of the studied intern students regarding their level of practice about clinical guidelines for active management of the third stage of labor pre, immediately and one month post simulation training program (N = 50).

Intern students' level of practice		e studie ost simu						
about clinical guidelines for	Р	re-	Immediately		One month		Test of Sig.	
active management of the third		ilation	-	post-	post-			
stage of labor	tra	ining	simulation training		simulation training			
	Ν	%	N	%	N	%	Fr	P-value
1. Neonatal Assessment:	11	70	11	70	11	70	••	I vulue
Incorrect or not done.	28	56.0	0	0.00	0	0.00		
Correct and incompetently done.	19	38.0	3	6.00	2	4.00	90.795*	< 0.001*
Correct competently done.	3	6.0	47	94.0	48	96.00		
2. Administration of a uterotonic	drug	:						
Incorrect or not done.	35	70.0	0	0.0	0	0.0		
Correct and incompetently done.	15	30.0	2	4.0	1	2.0	98.052 <sup>*</sup>	< 0.001*
Correct Competently done.	0	0.0	48	96.0	49	98.0		
3. Umbilical cord clamping and c	ıtting	:						
Incorrect or not done.	26	52.0	0	0.00	0	0.00	100.000*	
Correct and incompetently done.	24	48.0	0	0.00	0	0.00		< 0.001*
Correct Competently done.	0	0.0	50	100.0	50	100.0		
4. Controlled cord traction:					I	r	1	
Incorrect or not done.	38	76.0	0	0.0	0	0.0		÷.
Correct and incompetently done.	12	24.0	2	4.0	4	8.0	94.929*	< 0.001*
Correct competently done.	0	0.0	48	96.0	46	92.0		
5. Placenta examination:							1	
Incorrect or not done.	29	58.0	0	0.0	0	0.0	- <u>*</u>	÷
Correct and incompetently done.	21	42.0	5	10.0	7	14.0	86.484*	< 0.001*
Correct competently done.	0	0.0	45	90.0	43	86.0		
6. Uterine massage:			_		-		1	
Incorrect or not done.	15	30.0	0	0.0	0	0.0	*	*
Correct and incompetently done.	26	52.0	4	8.0	2	4.0	69.725 <sup>*</sup>	< 0.001*
Correct Competently done.	9	18.0	46	92.0	48	96.0		
7. Inspection of genitalia and bloo				0.0	6	0.0		
Incorrect or not done.	34	68.0	0	0.0	0	0.0		0.001*
Correct and incompetently done.	16	32.0	4	8.0	7		79.353*	< 0.001*
Correct Competently done.	0	0.0	46	92.0	43	86.0		

### Fr: Friedman test

*p*: *p* value for comparing between the studied periods

\*: Statistically significant at  $p \le 0.05$ 

Figure (2): Total practice score level about clinical guidelines for active management of the third stage of labor among the studied intern students pre, immediately and one month post simulation training program (N = 50).

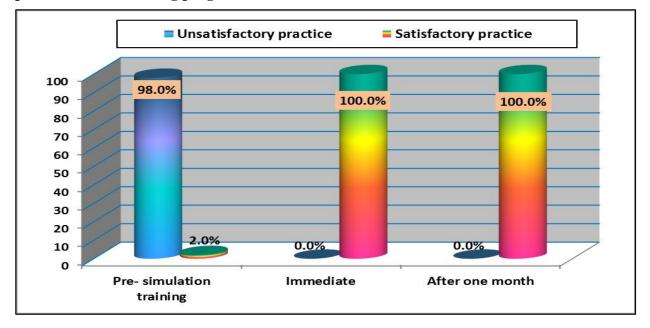


Table (5): Percent distribution of the studied intern students regarding their level of selfconfidence about clinical guidelines for active management of the third stage of labor pre, immediately and one month post simulation training program (n=50).

Modified Self-confidence Measurement Scale	The studied intern students' pre and post simulation training program (n=50)Pre- simulation 						Test of Sig.		
	Ν	%	Ν	%	Ν	%	Fr	<b>P-value</b>	
1- I am confident that I am maste	ering	the con	tent o	f training	g activ	rity:			
Strongly disagree	16	32.0	2	4.0	0	0.0			
Disagree	29	58.0	7	14.0	5	10.0	66.326*	< 0.001*	
Agree	5	10.0	41	82.0	45	90.0			
2- I am confident that the trainin	g cov	ered cri	itical	content:					
Strongly disagree	10	20.0	1	2.0	0	0.0			
Disagree	32	64.0	4	8.0	3	6.0	63.372 <sup>*</sup>	< 0.001*	
Agree	8	16.0	45	90.0	47	94.0			
<b>3- I am confident that I am devel</b>	oping	skills a	nd ob	otaining t	he req	uired k	nowledge	e:	
Strongly disagree	16	32.0	0	0.0	0	0.0	75.221*	<0.001*	
Disagree	26	52.0	3	6.0	2	4.0	13.221	< 0.001*	

			_ ، _		1.0		1				
Agree	8	16.0	47	94.0	48	96.0					
4- My instructors used helpful resources to teach this simulation:											
Strongly disagree	17	34.0	2	4.0	2	4.0					
Disagree	22	44.0	8	16.0	3	6.0	50.045*	< 0.001*			
Agree	11	22.0	40	80.0	45	90.0					
5-It is my responsibility as the stu	ıdent	to learn	n wha	t I need to	o kno	w from	this meth	nod of			
training :											
Strongly disagree	12	24.0	3	6.0	2	4.0					
Disagree	30	60.0	9	18.0	6	12.0	46.536*	< 0.001*			
Agree	8	16.0	38	76.0	42	84.0					
6- I know how to get help when I	do no	ot under	rstand	l the conc	epts o	covered	in the sin	nulation:			
Strongly disagree	10	20.0	4	0.8	1	0.2					
Disagree	23	46.0	6	12.0	4	0.8	29.967*	< 0.001*			
Agree	17	34.0	40	80.0	45	90.0					
7- I know how to use simulation	7- I know how to use simulation activities to learn critical aspects of these skills:										
Strongly disagree	20	40.0	3	6.0	1	2.0					
Disagree	25	50.0	3	6.0	3	6.0	69.887*	< 0.001*			
Agree	5	10.0	44	88.0	46	92.0					

Fr: Friedman test

*p*: *p* value for comparing between the studied periods \*Statistically significant at  $p \le 0.05$ 

Figure (3): Total self- confidence score level about clinical guidelines for active management of third stage of labor among the studied intern students pre, immediately and one month post simulation training program (n=50).

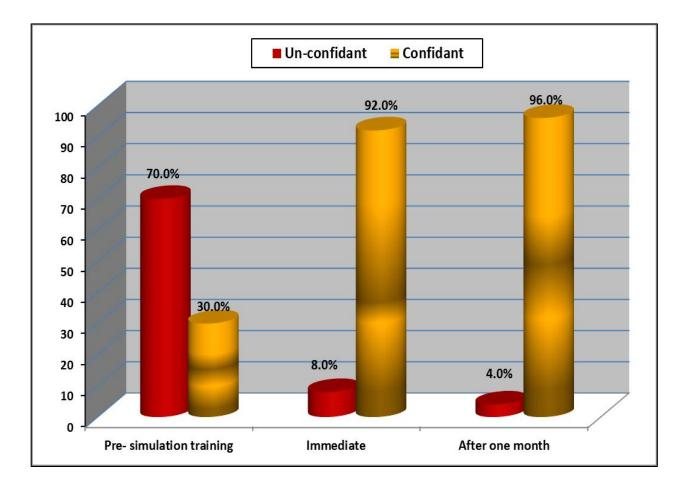


Table (6): Correlation between the total knowledge, total practice and total self-confidence pre, immediately and one month post simulation training program among studied intern students (N = 50).

	The studied intern students' pre and post simulation training (n=50)									
Correlations	Pre- sin trai			tely post- n training	One month post- simulation training					
	r	р	r	Р	R	Р				
Knowledge Vs. Practice	$0.282^{*}$	$0.047^{*}$	$0.476^{*}$	< 0.001*	0.421*	$0.002^{*}$				
Knowledge Vs. Self-confidence	$0.958^{*}$	< 0.001*	0.903*	< 0.001*	$0.842^{*}$	< 0.001*				
Practice Vs. Self-confidence	$0.329^{*}$	$0.020^{*}$	0.639*	< 0.001*	$0.658^{*}$	< 0.001*				

r: Pearson coefficient

\*: Statistically significant at  $p \le 0.05$ 

### **Discussion:**

Third stage of labor is considered as a critical period. Where, if the uterus fails to contract effectively after birth, this will lead to postpartum hemorrhage, which is one of the top five causes of maternal mortality worldwide. Therefore, implementation of clinical guidelines for active management of the third stage of labor can be a life-saving intervention. One of the main health care providers who should prepared for applying these interventions are intern students. Hence, strengthen their skills through effective training is essential. High fidelity simulation training provides а safe environment for intern students to manage real life emergency situations, increase their ability to work under pressure as well as promote their self -confidence overtime.

The result of the current study declared that there was a statistically significant difference between the intern students' knowledge about the third stage of labor pre. immediately and one month post simulation training program. This result is in agreement with Ibraheem E. et al., (2018)<sup>(26)</sup> who investigated " Nursing care of the third and fourth stages of labor: protocol of care" and stated that there was a highly statistically significant difference between nurses knowledge regarding third stage of labor pre and post intervention. This agreement can be attributed to the effectiveness of the training for improving the intern nurses' knowledge.

At the same time, the findings of the present study reported that there was an evident increase in the intern students' knowledge about the clinical guidelines for active management of the third stage of labor immediately and one month post simulation training program than preprogram. This finding was supported by Angelina J. et al., (2021)<sup>(27)</sup> who researched "The impact of low fidelity simulation on nurse competency in active management of third stage of labor", they concluded that overall knowledge on active management of third stage of labor was significantly improved after simulation training. This similarity can be supported by the literatures that emphases on the ability of simulation training program on bridging the gap between theory and clinical practice.

Concerning the total knowledge score level among the studied intern students pre, immediately and one month post simulation training program, the present study revealed a significant sustainable improvement in the total knowledge score level immediately and one month post simulation training program compared to pre-program. This finding was matching with **Zaky N.**,  $(2017)^{(28)}$  who evaluated "Effect of a medium fidelity simulation based training on nurses' and performance knowledge. clinical judgment of hemorrhage postpartum management", she reported that there was astonishing significant improvement in the acquisition and retention of knowledge among the study group after implementation of simulation training. Additionally, Mccoy **T.**,  $(2018)^{(29)}$ , endorsed the use of maternal and newborn high fidelity simulation to improve knowledge of undergraduate nursing students.

In the same line, AbdElhakm E. and Elbana H., (2018)<sup>(25)</sup>, who elaborated "Effect of simulation based training on maternity nurses' performance and selfconfidence regarding primary postpartum hemorrhage management", found that there was a highly statistically significant difference in knowledge between the pre and post intervention phases. Again, the present study findings were in agreement with Pansuwan K. and Klankhajhon S.,  $(2021)^{(30)}$  who studied "The effect of using simulation based learning on nursing performances of early postpartum hemorrhage in nursing student" and concluded that simulation based learning improve nursing students' knowledge. These

Vol. 25. No. 2 (Suppl), May 2022

findings evident that the nursing students' ability to retain sustainable knowledge improved by high fidelity simulation training.

As regard the total practice score level about clinical guidelines for active management of the third stage of labor among the studied intern students pre, immediately and one month post simulation training program, the present study showed that there was a significant improvement in the total practice score level immediately and one month post simulation training program than pre-program. This finding was in accordance with AbdElhakm E. and Elbana H.,  $(2018)^{(25)}$ , Karadas M. and Terzioglu F.,  $(2019)^{(31)}$ , and Hernandez E. etal.,  $(2021)^{(32)}$ , they reported that high fidelity simulation significantly improve practice regarding postpartum nurses hemorrhage management from before to simulation training. Moreover, after Pansuwan K. and Klankhajhon S.,  $(2021)^{(30)}$  endorsed the use of simulation based learning on nursing performances of early postpartum hemorrhage in nursing student. In addition, Changuiti O. etal.,  $(2021)^{(33)}$ , confirmed that high fidelity simulation significantly increased midwifery students practice. From the researchers' point of view high fidelity simulation is a highly effective training method for improving intern nursing students' practice as it put them in a real situation.

Considering the total self- confidence score level about clinical guidelines for active management of the third stage of labor among the studied intern students pre. immediately and one month post simulation training program, the present study displayed a highly significant progress in all domains of self-confidence among the studied intern nursing students immediately and one month post simulation training program compared to pre-program. This findings went hand in hand with Abisogun **E.**,  $(2018)^{(34)}$ , and **AbdElhakm E. and Elbana H.**,  $(2018)^{(25)}$ , who portrayed that there was a significant difference between nurses' self-confidence at pre and post simulation training. Similarly, Yu J. et al.,  $(2021)^{(35)}$ , found that nursing students had a significantly higher self-confidence after high fidelity simulation based training program. The harmony of previous studies with the present study may be aroused from the fact that simulation based experience results in decreasing the associated fears of failure with actual patients.

On the subject of correlations between the total knowledge, total practice and total self-confidence pre, immediately and one month post simulation training program among studied intern students. The current study demonstrated a highly significant positive correlation between total knowledge, practice and self-confidence scores among the studied intern nursing students. These findings were supported by AbdElhakm E. and Elbana H., (2018)<sup>(25)</sup>, who reported that there was a highly significant positive correlation between total knowledge, practice and self-confidence scores among maternity nurses post simulation based training. In congruence with these findings Bhutia S. et al., (2018)<sup>(36)</sup>, reported that there was a positive correlation between knowledge and practice of active management of third stage of labor students. among nursing From the researchers' point of view these findings attributed to the ability of high fidelity simulation to put the students in real like situation, which allows demonstration and re-demonstration, subsequently increasing the competency of the students' practice that is required for developing self-confidence.

#### Conclusion

Based on the findings of the present study, it can be concluded that high fidelity simulation training significantly improve the

Vol. 25. No. 2 (Suppl), May 2022

intern students' competency (knowledge, practice as well as the self-confidence) regarding clinical guidelines for active management of the third stage of labor.

#### **Recommendations**

Provide pre-service and in-service training programs using high fidelity especially simulation for newly appointed intern nurses to improve their knowledge and practices as well as the self-confidence.

#### References

- 1. Ricci S., kyle T. and Carman S. Maternity and pediatric nursing. 4th ed., New York, Lippincott Williams and Wilikins com., 2020; 670-7.
- 2. Manderville A. Maternity, newborn, and women's health nursing. China, Wolters Kluwer com., 2019; 300-20.
- 3. Hunde L. and Deksisa Α. Knowledge and practice towards active management of third stage of labor. American Academic Scientific Research Journal for Engineering, Technology, and Sciences, 2020; 73(1), 128-9.
- 4. Amin M., Ibrahim M. and Ali A. Values of application of three delays model to maternal mortality scenarios at Sohag University Hospital Bidirectional. The Egyptian Journal of Hospital Medicine, 2021; 83(1), 812-6.
- 5. El Badawy A., Waly E., Zaitoun N. and Abo-Elwan Y. Assessment of risk factors for primary postpartum hemorrhage at Zagazig University Hospitals. Zagazig University Medical Journal, 2017; 23(2) 1-9.
- 6. Richardson J., Hollier-Hann G., Kelly K., Alvisi M. C., Winter C., Cetin, I. and Perroud J. A study of the healthcare resource use for the

- -High fidelity simulation training as a method of education should be included in nursing curriculum to increase nurses' knowledge and practices as well as their self-confidence.
- Further studies should be conducted to implement high fidelity simulation training regarding clinical guidelines for active management of the third stage of labor among lager sample and other setting.

management postpartum of hemorrhage in France, Italy, the Netherlands, and the UK. European Journal of Obstetrics, Gynecology and Reproductive Biology, 2022; 268, 92-9.

- 7. National Institute for Health and Care Excellence (NICE). Care in third stage of labor 2021, Retrieved from http://pathways.nice.org.uk/pathways /intrapartum-care, Available at 15-1-2022.
- 8. International **Federation** of Gynecology **Obstetrics** and [FIGO]. International **Confederation of Midwives [ICM].** Joint statement of recommendation for the use of uterotonics for the prevention of postpartum hemorrhage: figo / icm. 2021. Retrieved from: www.figo.org/jointstatement-recommendationuterotonics-prevention-pph. Available at 15-1-2022.
- 9. Molla W., Demissie А. and Tessema M. Active management of third stage of labor: practice and associated factors among obstetric care providers in North Wollo, Amhara Region, Ethiopia. International Journal of Obstetrics and Gynecology, 2021; 1-2.

- 10. Begley C., Gyte G., Devane D., McGuire W., Weeks A. and Biesty Active versus expectant L. management for women in the third stage of labor. Cochrane Database of Systematic Reviews, 2019; (2).
- S.. Shadap A. 11. Bhutia and Pangambam, S. Knowledge and practice of active management of third stage of labor (AMTSI) among nursing students selected in hospitals, Gangtok, Sikkim. International Journal of Nursing and Midwifery Research, 2018; 5(4), 59-66.
- 12. Anderson A., Greaves K., Goodsell R. and Holland S. Clinical guideline for: the management of the third stage of labor including retained placenta. Maternity Guidelines Committee, 2021;3-5.
- 13. Obermeyer S., Mielke R. and Lederhos, H. The Role of perinatal nurses in the use of tranexamic acid during postpartum hemorrhage. Journal of Nursing for Women's Health, 2022; 26 (1), 63-71.
- 14. Guerrero G., Hafiz, H., Eltohamy E., Gomma N. and Al Jarrah I. Repeated exposure to high-fidelity simulation and nursing interns' clinical performance: Impact on readiness. Journal practice of Clinical Simulation in Nursing, 2021; 60(1), 18-24.
- 15. Lei Y., Zhu L., Sa R. and Cui S. Effects of high-fidelity simulation nursing teaching on students' knowledge, professional skills and clinical ability: A meta-analysis and systematic review. Journal of Nurse Education in Practice, 2022; (60); 4.
- 16. Hung C., Kao S., Liu C., Liang F., Chu P. and Lee O. Effects of

simulation-based learning on nursing students' perceived competency, selfefficacy and learning satisfaction. Journal of Nurse Education Today, 2021; (97): 104.

- 17. Fawaz, M. and Alsalamah Y. competency self-Clinical and efficacy of Lebanese and Saudi nursing students participating in simulation based learning in nursing Journal of education. Nursing Forum, 2021; 57(2); 260-6.
- 18. Alharbi G., Santin O., Rice B., and Stockdale J. Exploring the motivational learning impact of a contextually adapted high-fidelity simulation scenario on nursing students in the college of nursing, in American Journal of Kuwait. Nursing Research, 2021; 9(4);106-11.
- 19. Riley E., Ward N., Capps N., Mccormack L. and Degravelles P. high-fidelity postpartum А hemorrhage simulation with prelicensure nursing students: Evaluating knowledge, confidence, and satisfaction. Journal of Teaching and Learning in Nursing, 2021; 16(4), 296-300.
- 20. Bailey L. and Emory J. Highfidelity improves simulation confidence in nursing students. Journal of Teaching and Learning in Nursing, 2022; 17(2);191-4.
- 21. Hakimi M., Kheirkhah M., Abolghasemi J. and Hakimi R. The competency-based Effects of education on midwifery students' knowledge. skills, and selfconfidence for postpartum hemorrhage management. Journal of Nursing and Midwifery Studies, 2021; 10(3), 137-44.

- 22. Mengyi U. and Jianfei U. The Effect of transitional care based on time-sensitive theory on self-efficacy and self-management ability of women with postpartum hemorrhage. Chinese Journal of Integrative Nursing, 2021; 7(2), 83.
- 23. Dillon J., Kleinmann W., Fomina Y... Werner **B.**, Schultz S.. Klucsarits S. and Nelson B. Does simulation improve clinical performance in management of postpartum hemorrhage?. American **Obstetrics** Journal of and Gynecology, 2021; 225(4), 435.
- 24. Global Library of Women's Medicine (GLWOM). The Active management of third stage of labor. Retrieved from https://www.glowm.com/pdf/amtsl wallchart\_single\_final.pdf, Available at 20-12-2021.
- 25. AbdElhakm E. and Elbana H. Effect of simulation based training on maternity nurses' performance self-confidence regarding and primary postpartum hemorrhage Management. American Journal of Nursing, 2018; 6(6), 388-97.
- 26. Ibraheem E. Nursing care of the third and fourth stages of labor: protocol of care. Egyptian Journal of Health Care, 2018; 9(1), 16-24.
- 27. Angelina J., Stephen K. and Ipyana, M. The impact of low fidelity simulation on nurse competency in active management of third stage of labor: An intervention study in primary health care settings in Tanzania. Journal of Clinical Simulation in Nursing, 2021; 56(1), 10-21.
- 28. Zaky N. Effect of a medium fidelity simulation based training on nurses'

knowledge, performance and clinical judgment of postpartum hemorrhage management. IOSR Journal of Nursing and Health Science, 2017; 6(2), 89-100.

- 29. **Mccoy** T. Implementing highfidelity simulation to meet undergraduate clinical Requirements. Published PhD Thesis, The Graduate Collage, University of Nevada, 2018; 31-8.
- 30. Pansuwan K. and Klankhajhon S. The effect of using simulation based learning on nursing performances of early postpartum hemorrhage in nursing student. Journal Keperawatan Padjadjaran, 2021: 9(3), 175-80.
- 31. Karadas M. and Terzioglu F. The impact of the using high fidelity simulation and standardized patients management of postpartum to hemorrhage undergraduate in nursing students: A randomized controlled study in Turkey. Health Care for Women International Journal, 2019; 40(5), 597-612.
- 32. Hernandez E., Camacho M., Costa C., Martinez M., Morcillo A., A., Cazorla E. and Díaz-Agea, J. Does multidisciplinary team simulationbased training improve obstetric emergencies skills?. Journal of Healthcare Multidisciplinary Digital Publishing Institute, 2021; 9(2), 170-84.
- 33. Changuiti O., Moustarhfir N., Marfak A., Saad E., Hilali A. and Marfak I. Simulation based-learning from simple to complicated clinical situations for midwifery students. Journal of Advances in Medical Education and Practice, 2021; 12(1), 881-6.

- 34. Abisogun E. Impact of education on nurses' confidence and efficacy postpartum hemorrhage. during Published PhD Thesis, Grand Canyon University, Arizona, 2018; 5-6.
- 35. Yu J., Chang H., Kim S., Park J., Chung, W., Lee S., Kim M., Lee J. and Jung Y. Effects of high-fidelity simulation education on medical students' anxiety and confidence.

Journal of PLOS ONE, 2021;16(5), 1-10.

Shadap 36. Bhutia S., A. and Pangambam, S. Knowledge and practice of active management of third stage of labor (AMTSL) among nursing students in selected hospitals, Gangtok, Sikkim. International Journal of Nursing and Midwifery Research, 2018; 5(4), 59-66.