

DECENDOL

Egyptian Journal of Agricultural Research



Biological distribution of the rich source of marine algae from the rocky shoreline of the coast of Shivrajpur, Gujarat, India

Masuma M. Hakim 🐌 Anita D. Solanki 📵 and Illa C. Patel 📵

Address:

Department of life Sciences, Hemchandracharya North Gujarat University, Patan-Gujarat, India

*Corresponding author: Masuma M. Hakim, hakim.masuma1@gmail.com

Received: 14-05-2022, **Accepted**: 25-06-2022, **Published**: 14-07-2022 DOI, <u>10.21608/ejar.2022.138429.1233</u>

ABSTRACT

In the marine environment, seaweeds are a rich natural resource. Marine algae deliver several external and internal ecological resources. The distribution of marine algal abundances was among the most studied natural occurrences, and reliable variations are regularly seen in aquatic ecosystems. This study aimed to explore a diverse group of seaweeds observed from the Shivrajpur coast, Gujarat, from December 2021. The study identified 70 species across 36 genera and 24 families. Among these, eighteen species belong to Chlorophyta, twenty-two from Phaeophyta and thirty from Rhodophyta were recorded. Compared to brown and green algae, red algae are the most prominent. But based on abundance, brown algae are dominant. Throughout the study, some economically important seaweeds are also found. Three significant orders, Fucales, Dictyotaleas, and Ceramiales, are recorded at this coastal site. In addition, many species were recorded from the Dictyotaceae and Sargassaceae families. This research outline provides the diverse seaweed resources available in the chosen location, which will be utilized in future ecological studies.

Keywords: Seaweeds, Distribution, Shivrajpur coast

INTRODUCTION

Seaweeds are the primary producer of the marine environment. They have been developing the base of the aquatic food chain; thus, they are significant to the ecosystem and almost all aquatic animals depend on them (marine algae) (Huynh and serediak, 2006). Algae remain existing around all across the earth: under the oceans, streams, above land also, on roofs, in a symbiotic relationship between plants and animals, and almost everywhere else, there is enough light to perform photosynthesis. They range in size from unicellular 3–10 microns to 70 microns and long giant kelps grow approximately 50 cm daily (El Gamal, 2010; and Hillison, 1977).

With over 7000 kilometres of coastline, India supports a rich diversity of algae (Oza and Zaidi, 2001). There are many forms of diversity, but compositional diversity, structural diversity, the separation between entities, and functional diversity are significant conceptual elements (Sala and Knowlton, 2006). Gujarat's coast possesses two gulfs, the Gulf of Kachchh (GOK) also the Gulf of Khambhat (GOKh), which are incredibly diverse due to their various coastal features, such as physiography, geomorphology, and coastal habitats. The Gujarat shoreline consists of Deccan traps, tertiary rocks, and recent alluvium and limestones with Pleistocene fossil types. Newer alluvium deposits can be found in the Gulf of Khambhat. The tidal cycle on the Indian coast is semidiurnal, with two high and two low tides each day with different tidal amplitudes (Jha *et al.*, 2009). The marine algal flora of the Indian coast was first published by Iyengar (1927). In the first diversity assessment of seaweeds in India, (Krishnamurthy and Joshi, 1970) reported only 153 species belonging to 95 genera from the entire beach of Gujarat. Gujarat is rich in coastal bio-resources but is also experiencing rapid industrial and infrastructure growth (Jha *et al.*, 2009). These development activities affect marine resources. There is limited data on the diversity of marine algae on the coast of Shivrajpur, So this study aimed to determine the distribution of marine algae from the coast of Shivrajpur, Gujarat.

MATERIAL AND METHODS

In the present study, algae were collected from Shivrajpur beach in Gujarat, a coastal town in the Devbhoomi Dwarka district of Gujarat, India (Figure 1). The rough bottom in this area promotes algae variety. There are few tiny, rounded rocks. To get further visibility at the collection site, samples were taken at a low tidal height (0.05 meter) and grabbed some photographs of their natural habitat (Figure 2).




Fig. 1. Map showing A. Gujarat state. B. Map was showing Shivrajpur beach in the Gulf of Kutch. C. Map was showing the collection site.

A zip-locked polyethylene bag was used to collect the marine algae. The large quantities of marine alga samples were continuously washed with seawater followed by distilled water to remove unnecessary particles, including sand and salt. The algae were identified using morphological criteria such as scale, shape, and leaf (frond) colour using standard reference (Jha et al., 2009; and Sahoo, 2001) and with the extra help of the Fisheries Research Station in Okha, Gujarat.



Fig. 2. The original photograph was taken during collection A. Coastal site view during low tide. B, C and D. Marine algae photograph in their natural habitat.

RESULTS

The seaweed distribution along the coast was measured using a random sampling process. The location for the sample was chosen based on the abundance of seaweed and the accessibility area. It is necessary to cover the maximum possible area during low tide. In the intertidal zone, the survey was done in a zigzag pattern. During low tide, the maximum area of the coast was assessed. A list of seaweed distribution in the Shivrajpur coast of Gujarat from December-2021 reveals the presence of 70 species under 36 genera belonging to three different classes. The Chlorophyta had 18 species belonging to 8 genera, the Phaeophyta had 22 species about 10 genera, and the Rhodophyta had 30 species referring to 18 genera. Table 1 shows a list of various marine algae species observed during the collection period, recorded species arranged in the table based on their respective order and family. It was clear from the Table 1 that the ratio of Chlorophyceae: Phaeophyceae: Rhodophyceae is 18:22:30.

Among 70 species of seaweeds, 18 species belong to green algae (Figure 3), viz., *Bryopsis hypnoides, Bryopsis pennata, Bryopsis plumose, Caulerpa racemosa* (Forsskal) J. Agardh, *Caulerpa racemosa* v.occidentalis (J.Agardh), *Caulerpa sertularioides, Caulerpa taxifolia, Halimeda discoida, Halimeda macroloba, Halimeda tuna, Udotea indica, Chaetomorpha crassa, Cladophoropsis javanica, Enteromorpha compressa, Enteromorpha linza, Ulva conglobate, Ulva lactuca* and Ulva rigida. In addition, 22 species were recorded from brown algae (Figure 4), viz., *Hincksia mitchelliae, Dictyopteris acrostichoides, Dictyota bartayresiana, Dictyota cervicornis, Dictyopteris australis, Dictyota dichotoma, Padina boergesenii, Padina boryana, Padina tetrastromatica, Spatoglossum asperum, Colpomenia sinuosa, Hydroclathrus clathratus, lyengaria stellate, Sargassum cinctum, Sargassum cinereum, Sargassum johnstonii, Sargassum plagiophyllum, Sargassum prismaticum, Sargassum swartzii, Sargassum tenerrimum, Sargassum vulgare and Cystoseira indica. In addition, 30 species were recorded from red algae (Figure 5), viz., <i>Asparagopsis taxiformis, Acanthophora dendroides, Acanthophora nayadiformis, Chondria dasyphylla, Polysiphonia ferulacea, Anotrichium tenue, Griffithsia opuntioides, Centroceras clavulatum, Spyridia filamentosa, Platysiphonia delicate, Halymenia porphyraeformis, Halymenia venusta, Grateloupiaindica, Grateloupia filicina, Champia compressa, Champia globulifera, Champia indica, Champia parvula, Champia somalensis, Gracilaria dura, Gracilaria salicornia, Gracilaria textorii, Hypnea flagelliformis, Hypnea musciformis, Hypnea valentiae, Sarconema filiforme, Sarconema scinaioides, Solieria robusta, Liagora ceranoides and Scinaia hatei.*

That may clarify why Rhodophyceae (red algae) grow so well in contrast to Phaeophyceae and Chlorophyceae. During the diversity study, economically valuable seaweed was identified like *Gracilaria dura*, *Hypnea musciformis*, *Asparagopsis taxiformis*, *Sargassum tenerrimum*, *S. plagiophyllum*, *S. swartzii*, *Enteromorpha compressa* and *Caulerapa* species are also present. Table 2 shows the colour scale illustration of the number of seaweeds per their respective family. Among the maximum number of species found in the Dictyotaceae (9 species) and Sargassaceae (9 species) family, the least number of species (1 species) found in Udoteaceae, Cladophoraceae, Boodleaceae, Acinetosporaceae, Bonnemaisoniaceae, Ceramiaceae, Spyridiaceae, Sarcomeniaceae, Ligoraceae and Scinaiaceae family. The brown algae (*Sargassum*, *Padina* and *Dictyota* species) and green algae (*Coulerpa* and *Ulva* species) are common algae species observed along the coast.

Table 1. Taxonomic classification of seaweed recorded at Shivrajpur coast, Gujarat.

Sr. No.	Scientific name of Algae	Order	Family
	CHLOROPHYTA		
1.	Bryopsis hypnoides Lamouroux		Bryopsidaceae
2.	Bryopsis pennata Lamouroux		
3.	Bryopsis plumose (Hudson) C.Agarth	-	
4.	Caulerpa racemosa (Forsskal) J. Agardh		Caulerpaceae
5.	Caulerpa racemosa v.occidentalis (J.Agardh)	Dominacidales	
6.	Caulerpa sertularioides (S.Gmelin)	Bryopsidales	
7.	Caulerpa taxifolia (Vahl) C.Agardh	-	
8.	Halimeda discoida		Halimedaceae
9.	Halimeda macroloba Decaisne	-	
10.	Halimeda tuna (Ellis&Solandes)		
11.	Udotea indica A. & E. Gepp.	-	Udoteaceae
12.	Chaetomorpha crassa (C.Agardh) Kutzing	Cladophorales	Cladophoraceae
13.	Cladophoropsis javanica P.Siva	-	Boodleaceae
14.	Enteromorpha compressa (Linnaeus) Nees		Ulvaceae
15.	Enteromorpha linza (Linnaeus) J.Agardh		Ulvaceae
16.	Ulva conglobata Kjellman	-	Ulvaceae
17.	Ulva lactuca Linnaeus	Ulvales	Ulvaceae
18.	<i>Ulva rigida</i> C. Agardh	1	Ulvaceae
	PHAEOPHYTA		
19.	Hincksia mitchelliae J.agardh	Ectocarpales	Acinetosporaceae
20.	Dictyopteris acrostichoides (J. Agardh) Bornet	Dictyotales	Dictyotaceae
21.	Dictyota bartayresiana Lamouroux	Dictyotales	

22.	Dictyota cervicornis Kutzing			
23.	Dictyota cervicornis Ratzing Dictyopteris australis (Sonder)	-		
24.	Dictyopteris dustralis (Sonder) Dictyota dichotoma (Hudson) Lamouroux	-		
25.	Padina boergesenii Allender& Kraft	-		
26.	Padina boryana Thivy	-		
27.	Padina tetrastromatica Hauck	-		
28.	Spatoglossum asperum J. Agardh	-		
29.	Colpomenia sinuosa (Martens ex Roth) Derbes &		Scytosiphonaceae	
25.	Solier	Ectocarpales	Scytosiphonaceae	
30.	Hydroclathrus clathratus (C.Agardh) Howe	Scytosiphonales		
31.	lyengaria stellata (Borgesen)	Seytosipilonales		
32.	Sargassum cinctum J. Agardh		Sargassaceae	
33.	Sargassum cinereum J. Agardh			
34.	Sargassum johnstonii Setchell& Gardner			
35.	Sargassum plagiophyllum (Martens) J. Agardh	Fucales		
36.	Sargassum prismaticum Chauhan	Fucales		
37.	Sargassum swartzii C. Agardh			
38.	Sargassum tenerrimum J. G.			
39.	Sargassum vulgare C. Agardh			
40.	Cystoseira indica (Thivy&Doshi) Mairh			
	RHODOPHYTA			
41.	Asparagopsis taxiformis (Delile) Trevisan	Bonnemaisonial es	Bonnemaisoniaceae	
42.	Acanthophora dendroides Harvey		Rhodomelaceae	
43.	Acanthophora nayadiformis (Delile) Papenfuss	-		
44.	Chondria dasyphylla (Woodward) C.Agardh	-		
45.	Polysiphonia ferulacea Suhr ex J.Agardh	1		
46.	Anotrichium tenue (C.Agardh) Nageli	Ceramiales	Wrangeliaceae	
47.	Griffithsia opuntioides J.Agardh	1		
48.	Centroceras clavulatum (C.Agardh) Montagne	1	Ceramiaceae	
49.	Spyridia filamentosa (Wulfen) Harvey	1	Spyridiaceae	
50.	Platysiphonia delicate (Clemente) cremades	1	Sarcomeniaceae	
51.	Halymenia porphyraeformis Parkinson		Halymeniaceae	
52.	Halymenia venusta Borgesen	11-1		
53.	Grateloupia indica Borgesen	Halymeniales		
54.	Grateloupia filicina (Lamouroux) C.Agardh	1		
55.	Champia compressa Harvey		Champiaceae	
56.	Champia globulifera Bogesen	1		
57.	Champia indica Bogesen	Rhodymeniales		
58.	Champia parvula (C.Agardh)Harvey	1		
59.	Champia somalensis Hauk	-		
60.	Gracilaria dura (C.Agardh)		Gracilariaceae	
61.	Gracilaria salicornia (C.Agardh)Dawson	Gracilariales		
62.	Gracilaria textorii (Suringar)De Toni	1		
63.	Hypnea flagelliformis Greville ex. J.Agardh		Cystocloniaceae	
64.	Hypnea musciformis (Wulfen) Lamouroux	1	,	
65.	Hypnea valentiae (Turner) montagne	Gigartinales		
66.	Sarconema filiforme (Sonder) Kylin		Solieriaceae	
67.	Sarconema scinaioides Borgesen	-	33	
68.	Solieria robusta (Greville) Kylin	-		
00.	Jonetia robasta (Oleville) Kyllii			
69.	Liagora ceranoides Lamouroux	Nemaliales	Ligoraceae	




Fig. 3. Photograph of green algae collected from the coastal site. a) *Bryopsis hypnoides* b) *Bryopsis pennata* c) *Bryopsis plumose* d) *Caulerpa racemosa* (Forsskal) J. Agardh e) *Caulerpa racemosa* v.occidentalis (J.Agardh) f) *Caulerpa sertularioides* g) *Caulerpa taxifolia* h) *Halimeda discoida* i) *Halimeda macroloba* j) *Halimeda tuna* k) *Chaetomorpha crassa* l) *Cladophoropsis javanica* m) *Enteromorpha compressa* n) *Enteromorpha linza* o) *Ulva conglobate* p) *Ulva lactuca* q) *Ulva rigida* r) *Udotea indica.*



Fig. 4. Photograph of brown algae collected from the coastal site. a) *Dictyopteris acrostichoides* b) *Dictyopteris australis* c) *Dictyota bartayresiana* d) *Dictyota cervicornis* e) *Dictyota dichotoma* f) *Padina boergesenii* g) *Padina tetrastromatica* h) *Padina boryana* i) *Colpomenia sinuosa* j) *Hydroclathrus clathratus* k) *Iyengaria stellata* l) *Sargassum cinctum* m) *Sargassum cinereum* n) *Sargassum johnstonii* o) *Sargassum plagiophyllum* p) *Sargassum prismaticum* q) *Sargassum swartzii* r) *Sargassum tenerrimum* s) *Sargassum vulgare* t) *Cystoseira indica*

DISCUSSION

The occurrence and diversity of seaweed in a marine environment are primarily determined by insignificant exposure depth, temperature, tides, and seashore characteristics (Darghalkar and kavlekar, 2004). Their diversity benefits a variety of other species while also providing conservation benefits in the coastal zone (Wernberg *et al.*, 2011). Seaweeds occupy a significant amount of rocky shore space and associate with other species, making them important contributors to overall coastal biodiversity (Sathe esh and Wesley, 2012). Algae occur along the coasts of India's various

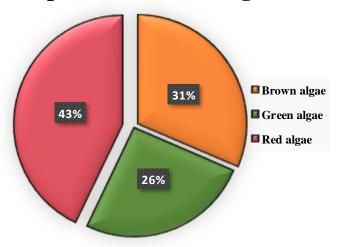


Fig. 5. Photograph of red algae collected from the coastal site. a) Asparagopsis taxiformis b) Acanthophora dendroides c) Acanthophora nayadiformis d) Chondria dasyphylla e) Polysiphonia ferulacea f) Anotrichium tenue g) Halymenia porphyraeformis h) Griffithsia opuntioides i) Centroceras clavulatum j) Spyridia filamentosa k) Platysiphonia delicate l) Halymenia venusta m) Grateloupia indica n) Grateloupia filicina o) Champia compressa p) Champia parvula q) Champia globulifera r) Champia indica s)

Champia somalensis t) Gracilaria dura u) Gracilaria salicornia v) Gracilaria textorii w) Hypnea flagelliformis x) Hypnea valentiae y) Sarconema filiforme z) Solieria robusta aa) Liagora ceranoides bb) Scinaia hatei cc) Sarconema filiforme dd) Hypnea musciformis.

states, where they are diverse and primarily comprise tropical varieties. However, multiple rocky shores, mudflats, shorelines and coral rocks in the coastal areas of India offered suitable environments for developing marine algae due to boreal, tem perature, and sub-tropical elements (Sirajunnisa *et al.*, 2016). There is a wide diversity of marine algae from Tamil Nadu (Mandapam) to Kanyakumari, the coastal area of Gujarat, Lakshadweep and Andaman-Nicobar Islands (Parthiban and Anantharaman, 2018). Thivy, in 1958, was the first to survey the occurrence of commercial algal sources on the Indian shoreline. Floating marine algae

Class Wise Distribution of Species In Percentage



from the Indian Ocean, Atlantic and Pacific seas have been recorded by Hirata *et al.*, (2003). The findings of this study correlated with earlier studies by Rao *et al.*, (2011), who investigated the seasonal changes in occurrences of marine algae from three distinct areas of the Bhimili coast. Similarly, a biodiversity analysis was performed along the Okha coast, which revealed a total of 39 species of marine algae, including 16 Chlorophyta species, 10 Phaeophyta species, and 13 Rhodophyta species (Dave *et al.*, 2019), Whereas studies, were done by Kumar *et al.*, (2017) revealed a total 70 species of marine algae, including 36 Rhodophyta species, 18 Phaeophyta species, and 16 Chlorophyta species among all seaweeds S*argassum* species are a large portion of Okha beach throughout the research.

Fig. 6. Class-wise distribution of seaweed species at Shivrajpur coast.

Table 2. The Colour scale illustrates species as per class and families (Generated using Microsoft Excel 2019).

Class	Family	Number of
		species
	Bryopsidaceae	3
	Caulerpaceae	4
Chile we who at a	Halimedaceae	3
Chlorophyta	Udoteaceae	1
	Cladophoraceae	1
	Boodleaceae	1
	Ulvaceae	5
	Acinetosporaceae	1
Phaeophyta	Dictyotaceae	9
	Scytosiphonaceae	3
	Sargassaceae	9
	Bonnemaisoniaceae	1
.	Rhodomelaceae	4
Rhodophyta	Wrangeliaceae	2
	Ceramiaceae	1
	Spyridiaceae	1

	Sarcomeniaceae	1
	Halymeniaceae	4
	Champiaceae	5
	Gracilariaceae	3
	Cystocloniaceae	3
	Solieriaceae	3
	Ligoraceae	1
	Scinaiaceae	1
Total class: 3	Total Family: 24	Total
Total class. 5	Total Lailing. 24	species: 30

CONCLUSION

Expanding worldwide human influences and climate change have contributed to changing the ecology and distribution of marine algae. This study provides evidence that brown and green seaweeds are this area's most widely distributed seaweed species. However, brown seaweed, namely, *Sargassum* species found to be the most abundant in areas most exposed to sea waves. The increasing abundance of specific species was directly correlated with environmental variables. The greater diversity of red marine algae indicated that the environment is conducive to the growth of red algae. Seaweed diversity data may also serve as a starting point for more specific ecological studies in the future, such as preparing the protection and sustainable use of coastal natural resources, as well as serving as a climatic change and coastal management predictor and a practical aspect of seaweed use. Furthermore, systematizing investigations into marine algae resources contributes to protecting marine algae resources in this coastal environment.

Funding: Not applicable.

Conflict of Interest: The authors declare no conflict of interest

REFERENCES

Dave, T. H., Vaghela, D. T., & Chudasama, B. G. (2019). Status, distribution, and diversity of some macroalgae along the intertidal coast of Okha, Gulf of Kachchh, Gujarat in India. *Journal of Entomology and Zoology Studies*, 7(3), 327-331.

Dhargalkar, V. K., & Kavlekar, D. P. (2004). Seaweeds-a field manual.

Domettila, C., Brintha, T. S. S., Sukumaran, S., & Jeeva, S. (2013). Diversity and distribution of seaweeds in the Muttom coastal waters, south-west coast of India. *Biodiversity Journal*, 4(1), 105-110.

El Gamal, A. A. (2010). Biological importance of marine algae. Saudi pharmaceutical journal, 18(1), 1-25.

Hillison, C.I., (1977). Seaweeds, a color-coded, illustrated guide to common marine 1977. Plants of east coast of the United States, Keystone Books. *The Pennsylvania State University Press*, pp. 1–5.

Hirata, T., Tanaka, J., Iwami, T., Ohmi, T., Dazai, A., Aoki, M., ... & Yokohama, Y. (2003). Ecological studies on the community of drifting seaweeds in the south-eastern coastal waters of Izu Peninsula, central Japan. II: Seasonal changes in plants showing maximum stipe length in drifting seaweed communities. *Phycological research*, 51(3), 186-191.

Huynh, M., & Serediak, N. (2006). Algae Identification Field Guide Agriculture and Agric-Food Canada. *Agri-Environment Services Branch, Majesty the Queen in Right of Canada: Ottawa, ON, Canada.*

Iyengar, M. O. P. (1927). Krusadai island flora. Bulletin of the Madras Government Museum, New Series, Natural History Section, 1, 185-188.

Jha, B., Reddy, C. R. K., Thakur, M. C., & Rao, M. U. (2009). Seaweeds of India: the diversity and distribution of seaweeds of Gujarat coast (Vol. 3). Springer Science & Business Media.

Krishnamurthy, V., & Joshi, H. V. (1970). A check-list of Indian marine algae. Central Salt & Marine Chemicals Research Institute.

Kumar, N. J., Barot, M., & Kumar, R. N. (2017). Distribution and biochemical constituents of different seaweeds collected from Okha coast, Gujarat, India.

Oza, R. M., & Zaidi, S. H. (2001). A revised checklist of Indian marine algae. CSMCRI, Bhavnagar, 296.

Parthiban, C., & Anantharaman, P. (2018). Diversity and Biomass of Drift Seaweeds from the Tuticorin Coast, India. *License This work is licensed under a Creative Commons Attribution 4.0 International License.*, 19, 72-86.

Rao, K. S., Murty, K. P., & Rao, G. N. (2011). Seasonal studies on marine algae of the Bhimili coast, East coast of India. *Journal of Algal Biomass Utilization*, 2(2), 69â.

Sahoo D, Sahoo N, Debasish (2001) Seaweeds of India coast. A.P.H Publication, New Delhi, p 283

Sala, E., & Knowlton, N. (2006). Global marine biodiversity trends. *Annual review of environment and resources*, *31*(1), 93-

Satheesh, S., & Wesley, S. G. (2012). Diversity and distribution of seaweeds in the Kudankulam coastal waters, south-eastem coast of India. *Biodiversity Journal*, *3*(1), 79-84.

Sirajunnisa, A. R., & Surendhiran, D. (2016). Algae—A quintessential and positive resource of bioethanol production: A comprehensive review. *Renewable and sustainable energy reviews*, 66, 248-267.

Thivy, F., 1958. Economic seaweeds. In: Jones, S. (Ed.), Fisheries of west coast of India. CMFRI, Cochin. 1-8.

Umamaheswararao, M., & Sreeramulu, T. (1964). An ecological study of some intertidal algae of the Visakhapatnam coast. *The Journal of Ecology*, 595-616.

Wernberg, T., Russell, B. D., Moore, P. J., Ling, S. D., Smale, D. A., Campbell, A., ... & Connell, S. D. (2011). Impacts of climate change in a global hotspot for temperate marine biodiversity and ocean warming. *Journal of experimental marine biology and ecology*, 400(1-2), 7-16.



Copyright: © 2022 by the authors. Licensee EJAR, EKB, Egypt. EJAR offers immediate open access to its material on the grounds that making research accessible freely to the public facilitates a more global knowledge exchange. Users can read, download, copy, distribute, print or share a link to the complete text of the application under Creative Commons BY-NC-SA 4.0 International License.

