
Provided for non-commercial research and education use. Not for reproduction, distribution or commercial use.



The journal of Toxicology and pest control is one of the series issued twice by the Egyptian Academic Journal of Biological Sciences, and is devoted to publication of original papers related to the interaction between insects and their environment.

The goal of the journal is to advance the scientific understanding of mechanisms of toxicity. Emphasis will be placed on toxic effects observed at relevant exposures, which have direct impact on safety evaluation and risk assessment. The journal therefore welcomes papers on biology ranging from molecular and cell biology, biochemistry and physiology to ecology and environment, also systematics, microbiology, toxicology, hydrobiology, radiobiology and biotechnology.

www.eajbs.eg.net



Effect of some Essential Oils Against Green Leafhopper, *Empoasca decipiens* Paoli (Hemiptera: Cicadellidae)

Wessam Z. Aziz; Walaa. A. Tawfik; Eman, A. Shehata and Hanan Alfy

Plant Protection Research Institute, Dokki, Giza, Egypt

E.mail: wessamaz777@hotmail.com

ARTICLE INFO Article History Received:5/11/2018 Accepted:12/12/2018

Keywords:

Empoasca

decipiens,

camphor oil,

menthol oil,

essential oil

mixtures.

ABSTRACT

This study aimed to evaluate the effect of menthol oil, camphor oil and their mixture against the green leafhopper, *Empoasca decipiens* Paoli (Hemiptera: Cicadellidae) in laboratory and estimation of LC_{90} to apply it under semi-field condition. The results showed that the mixture of the two oils was more effective than each essential plant oil alone where LC_{50} was 37.86 ppm while it was 182.34 ppm and 242.80 ppm for menthol oil and camphor oil, respectively. LC_{90} values were 463.12 ppm, 962.36 ppm and 1128.05 ppm for the mixture, menthol oil, and camphor oil, respectively. When LC_{90} was applied in the semi-field experiment, also the mixture of camphor and menthol oil was the most effective than each plant oil alone which recorded 50% mortality while menthol oil recorded 41.03 % and camphor oil recorded 35.90%.

INTRODUCTION

The green leafhopper, *E. decipiens* is one of the most important economic hemipterans pests infest a wide range host of plants caused serious damage whether directly or indirectly. They feed by piercing plant tissue and penetrating the phloem with needle-like mouthparts. Both nymphs and adults of *E. decipiens* cause damage by removing sap from vital cells and plant tissues, which adversely affect to leaves and stems beside damage caused by egg punctures of the larger spots where, *E. decipiens* females lay their eggs within the host plant tissue (Raupach *et al.*, 2002; Backus *et al.*, 2005 and Abou-Yousef *et al.*, 2010) and they are not visible to the naked eye (Schöpke, 1996). The insect injects toxic substances in plant tissues, that interfere with plant physiology (Sakthivel *et al.*, 2011). This species is an efficient vector of several important virus diseases. Several investigators recorded the role of some leafhopper species in transmitting the pathogens of plant diseases (Nielson, 1968). The fauna of this species was studied in Egypt in the field of vegetable crops and fruit trees (Awadalla *et al.*, 2011; Shalaby *et al.*, 2012; Awadalla *et al.*, 2013 and 2014).

Controlling the insect pests using chemical pesticides has resulted in several problems to the environment and human health. Thus, it has been crucial to avoid or reduce the applications of these chemicals. Shaaya *et al.* (1997) recommended using plant bioactive chemicals to avoid environmental pollution and not damage populations of natural enemies where plants offer an alternative source for insect control because many plants contain a wide range of bioactive chemicals, many of which are selective and less harmful on non-target organisms and environment. In

the same direction, Pavela (2005) reported that botanical insecticides may represent attractive alternatives to currently used synthetic chemical insecticides for pest management.

Ben Jemaa (2014) evaluated essential oils as a source of bioactive constituents for the control of some important insect pests. Some species of camphor, Eucalyptus have a vast range of insecticidal activities including fumigant contact and repellent effects, the most important active ingredients are 1.8 cineole and α - pinene. Camphor oil is a natural product derived from the wood of the camphor laurel (*Cinnamomum camphora* L.) trees through steam distillation and purification by sublimination; the trees used should be at least 50 years old (Bin Jantan, 2006). Menthol oil a natural product derived from the Mint plants were grown in a greenhouse in pots (*Mentha piperita* L.) (Scavroni *et al*, 2005). Khan *et al*. (2017) indicated that some oil extracts obtained from plants in family Lamiaceae could be exploited and further developed as potential plant-based insecticides against some sucking insect pests.

The aim of this study was to determine the effect of menthol oil, camphor oil and their mixture against the green leafhopper, *E. decipiens* in the laboratory and application of LC_{90} on it under semi-field conditions.

MATERIALS AND METHODS

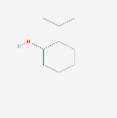
E. decipiens Culture:

Individuals of green leafhoppers were collected from infested cowpea plants at the unsprayed experimental farm of Faculty of Agriculture, Mansoura University and transported to the laboratory in paper bags. Nymphs were transferred for rearing on leaves and kept in jars covered with muslin at $27\pm2^{\circ}$ C and $65\pm5\%$ RH for development to adults. Fresh leaves were provided to nymphs every two days. Then, newly emerged adults were collected to start the experiments.

The Plant Oils:

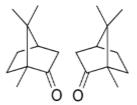
Both menthol and camphor oil extracts were bought from Essential oil Extracts Center, National Research Center.

- Menthol oil is extracted from leaves of *Mentha piperita* L. (Family: Lamiaceae) and the chemical formula is $C_{10}H_{20}O$.



(O'Neil, 2013)

- Camphor oil, the chemical formula is $C_{10}H_{16}O$ and it is found in the wood of the camphor laurel, *Cinnamonum camphora* L. (Family: Lauraceae).



Camphor formula (Lincoln and Lawrence, 1984). A Mixture of both oils made by adding a proportion of 1:1 of each oil. Convenient stock concentrations of each oil were prepared on the basis of the tested plant oil weight and the volume of the distilled water (w/v) in the presence of tween 80 (0.1%) as the emulsifier. Then, concentrations were prepared according to Abd-Allah and Marouf (2015) and kept in glass-stoppered bottles under refrigeration. Such stock solutions were prepared periodically.

Laboratory Experiments:

Three treatments (menthol oil, camphor oil and their mixture) were examined to evaluate their toxicity on the adults of *E. decipiens*. Five concentrations (100, 200, 300, 400 and 500 ppm) of each plant oil and their mixture were made to be tested against the target insect pest. The five diluted concentrations were used to draw the LC-P lines. Four replicates were used for each treatment concentration and the same for the untreated.

Twenty individuals of the green leafhoppers for each replicate were introduced into plastic units (9 cm in diameter and 5 cm high) and applied with the different current treatments concentrations which were sprayed directly on the target insect pest to estimate the mortality line, as well as twenty adults of *E. decipiens* in the untreated which was sprayed only by distilled water and tween.

The mortality percentage was estimated and corrected according to **Abbott's** formula, 1925. LC_{50} values were determined by using probit statistical analysis method (Finney, 1971).

Toxicity index for $LC_{50}(Sun, 1950) = \frac{LC_{50} \text{ of the most effective compound}}{LC_{50} \text{ of the other tested compound}} \times 100$

Semi-field Experiments:

Sixteen pots were planted by cowpea which is one of the important plants which infested by leafhopper (Ebadah, 2002; El-Kady *et al.*, 2016 and El-Khayat *et al.*, 2017). The experiment was carried out in cages covering the plants where each plant was covered by special cylinder cage (14 cm in diameter and 30 cm high) which was coated by muslin. After approximately two weeks of the plantation, twenty individuals of the green leafhopper were transferred on the cowpea plants under cages in each pot. Four replicates were used for each essential plant oil treatment and also the untreated.

The LC_{90} of all treatments was sprayed while untreated was sprayed by distilled water and tween. Death corrected ratio was computed one, three, five and seven days after treatment according to Abbott's formula (1925):

Death corrected ratio% =
$$\left(1 - \frac{n \text{ in } T. \text{ after treatment}}{n \text{ in } Co. \text{ after treatment}} \times 100\right)$$

Where :

n in T. : Number of living individuals after spraying with different essential oil concentrations.

n in Co. : Number of living individuals after spraying with distilled water and tween

RESULTS AND DISCUSSION

Laboratory Experiment:

Data in Table (1) showed the efficiency of treated essential plant oils against *E. decipiens* adults. It demonstrated that all concentrations of the mixture of menthol and camphor oils were highly effective and more toxic to the insect pest than either oil alone. This result was in agreement with Abd-Allah and Marouf (2015) who proved that the effectiveness of the mixture of menthol and camphor oils was higher

than each oil alone against the pupae of cotton leafworm, *Spodoptera littoralis* (Boisd.).

Table (1) Corrected mortality percentages of the adults of green leafhopper, *E. decipiens* treated with essential plant oils under laboratory conditions $(27\pm2^{\circ}C \text{ and } 65\pm5\% \text{ RH}).$

| Treatments | Conc. | | Total | | | |
|--------------|-------|---------|------------|-----------|------------|------------|
| Treatments | (ppm) | One day | Three days | Five days | Seven days | mortality% |
| | 100 | 7.5 | 17.5 | 10 | 2.5 | 37.5 |
| | 200 | 8.8 | 17.5 | 16.3 | 5 | 47.6 |
| Menthol oil | 300 | 10 | 17.5 | 20 | 7.5 | 55 |
| | 400 | 15 | 27.5 | 23.8 | 11.3 | 77.6 |
| | 500 | 25 | 30 | 23.8 | 3.8 | 82.6 |
| | 100 | 5 | 6.3 | 10 | 5 | 26.3 |
| | 200 | 6.3 | 12.5 | 15 | 6.3 | 40.1 |
| Camphor oil | 300 | 7.5 | 16.3 | 20 | 6.3 | 50.1 |
| | 400 | 11.3 | 22.5 | 26.3 | 10 | 70.1 |
| | 500 | 16.3 | 26.5 | 25 | 7.5 | 75.3 |
| | 100 | 10 | 27.5 | 22.5 | 11.3 | 71.3 |
| Mixture of | 200 | 18.8 | 28.8 | 20 | 7.5 | 75.1 |
| Menthol and | 300 | 21.3 | 33.8 | 25 | 7.5 | 87.6 |
| Camphor oils | 400 | 21.3 | 33.8 | 20 | 13.9 | 89 |
| | 500 | 23.3 | 35.2 | 25 | 7.5 | 91 |

Results in Table (2) revealed that LC_{50} and LC_{90} values of the mixture of both essential oils were lowest (37.86 ppm and 463.12 ppm) compared with each menthol oil (182.34 ppm and 962.36 ppm) and camphor oil (242.80 ppm and 1128.05 ppm) alone. This means that the mixture of both oils was more effective on *E. decipiens* control than either oil.

Table (2) Efficiency of some plant essential oils against green leafhopper, *E. decipiens*.

| Treatments | Conc. | Corrected mortality % | LC ₅₀ | LC ₉₀ | Slope± S.D. | Toxicity index LC ₅₀ | LC ₅₀ / LC ₉₀ | R | Р |
|---|-------|-----------------------------|------------------|------------------|----------------|---------------------------------------|-------------------------------------|-------|-------|
| | 100 | 37.5 | | | | | | | |
| | 200 | 47.6 | | | | | | | |
| Menthol oil | 300 | 55 | 182.34 | 962.36 | 1.7± 0.2 | 20.76 | 5.28 | 0.932 | 0.028 |
| | 400 | 77.6 | | | | | | | |
| | 500 | 82.6 | | | | | | | |
| Camphor oil | 100 | 26.3 | 242.80 | 1128.05 | 1.92± 0.2 | 15.59 | 4.65 | 0.971 | 0.249 |
| | 200 | 40.1 | | | | | | | |
| | 300 | 50.1 | | | | | | | |
| | 400 | 70.1 | | | | | | | |
| | 500 | 75.3 | | | | | | | |
| Mixture of Menthol and Camphor oils | 100 | 71.3 | 37.86 | 463.12 | 1.18± 0.27 | 100 | 12.23 | 0.956 | 0.533 |
| | 200 | 75.1 | | | | | | | |
| | 300 | 87.6 | | | | | | | |
| | 400 | 89 | | | | | | | |
| | 500 | 91 | | | | | | | |

P: Probability

R: Regression

The slope values in Fig. (1) indicated that the mixture of both ingredients had the lowest value 1.18 followed by 1.7 and 1.92 for menthol oil and camphor oil, respectively. The red flour beetle, *Tribolium castaneum* Herbst could be managed using oil extract of mint, *M. longifolia* (Khani and Asghari 2012). Osman *et al.* (2012) proved that camphor oil extract had a significant effect on larval mortality of cotton leaf worm. Abd-Allah and Marouf (2015) proved the effectiveness of camphor and menthol mixture on pupae of cotton leafworm. Mohamed *et al.* (2018) and Kwadwo *et al.* (2018) obtained similar results concerning the effectiveness of plant extracts against leafhoppers.

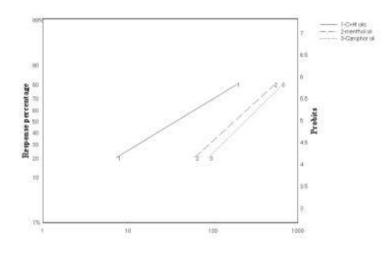


Fig. (1) LC-P lines for some plant essential oils against green leafhopper, E. decipiens.

Semi-field Experiment:

Results in Table (3) showed that LC_{90} of the mixture of menthol and camphor oils was more effective in controlling green leafhopper, *E. decipiens* than each oil alone. Where, the mortality percentage of the target insect pest was 50% compared with 41.03% and 35.90% mortality for menthol and camphor oils, respectively. This result is in agreement with the result of Kwadwo *et al.* (2018).

From the current results, it could be concluded that applying oil extracts of menthol, camphor and their mixture could be effective in controlling the green leafhopper, *E. decipiens*.

Table (3) Corrected mortality percentages of *E. decipiens* sprayed by LC_{90} of menthol, camphor oils and their mixture under semi-field conditions.

| Treatments | Total living individuals | Corrected mortality % | |
|-------------------------------------|--------------------------|------------------------------|--|
| Menthol oil | 46 | 41.03 | |
| Camphor oil | 50 | 35.90 | |
| Mixture of camphor and menthol oils | 39 | 50 | |
| untreated | 78 | | |

REFERENCES

Abbott, W.S. (1925). A method of computing the effectiveness of an insecticide. J. Econ. Entomol., 18(2): 265-267.

- Abd- Allah, G.E. and Marouf, A.E. (2015). Efficacy of certain compounds of plant extracts for controlling cotton leafworm, *Spodoptera littoralis* (Boisd.), Egypt. J. Agric. Res., 93(1) (A): 1-14.
- Abou-Yousef, H.M.; Farghaly, F.S. and Torkey, H.M. (2010). Insecticidal activity of some plant extracts against some sap- sucking insects under laboratory conditions. World J. Agric. Sci., 6(4): 434- 439.
- Awadalla, S.S.; Abdallah, F.E. and EL Mashaly, N.R. (2013). Influence of some varieties on the main insect pests attacking faba bean plants. J. Plant Prot. and Path. Mansoura Univ., 4(6): 581-589.
- Awadalla, S.S.; Abdallah, F.E. and EL Mashaly, N.R. (2014). Population density of main insect pests attacking faba bean plants as influenced by sowing dates. Glob. J. Agric. Food Safety Sci., 1(2): 169-177.
- Awadalla, S.S.; Shanab, L.M.; EL. Naggar, M.E. and Abo-Zeid, S.M. (2011). Influence of different varieties and planting dates on the main pests infesting kidney beans. J. Plant Prot.and Path., Mansoura Univ., 2(4): 519-531.
- Backus, E.A.; Serrano, M.S. and Ranger, C.M. (2005). Mechanism of hopperburn: an overview of insect taxonomy, behavior and physiology. Annual Review of Entomology, 50(1): 125-151.
- Ben Jemaa, J.M. (2014). Essential oil as a source of bioactive constituents for the control of insect pests of economic importance in Tunisia. Med. Aromat. Plants, 3: 2.
- Bin Jantan, I. (2006). The essential oils of *Cinnamomum rhyncophyllum* Miq. as natural sources of benzyl benzoate, safrole and methyl (E)-cinnamate. Flavour and Fragrance J., 19(3): 260-262.
- Ebadah, I.M.A. (2002). Population fluctuations and diurnal activity of the leafhopper, *Empoasca decipiens* on some summer crops in Kalubia Governorate, Egypt. Bulletin of Faculty of Agriculture Cairo University ober, 53(4): 653-670.
- EL-Kady, H.A.; AL-Khyatt, E.F.; Awadalla, H.S.S. and Hegab, M.A.M. (2016). Influence of some leguminous vegetable plant varieties as host plants on the seasonal abundance of the leafhopper and planthopper insects. J. Plant Prot. and Path., Mansoura Univ., 7(4): 247 – 255.
- EL-Khayat, E.F.; EL-Hosserey, R.A. and Fadl, A.A.A. (2017). Ecological studies on some piercing-sucking insects infesting cowpea at EL-Sharkia governorate, Egypt. Egypt. J. Agric. Res., 95(1).
- Finney, D.J. (1971). Probit analysis. Cambridge univ., London pp 333.
- Khan, S.; Taning, C.N.T.; Bonneure, E.; Mangelincks, S.; Smagghe, G. and Shah, M.M. (2017). Insecticidal activity of plant derived extracts against different economically important pest insects. Phytoparasitica, 45(1): 113-124.
- Khani, A. and Asghari, J. (2012). Insecticide activity of essential oils of *Mentha longifolia*, *Pulicaria gnaphalodes* and *Achillea wilhemsii* against two stored product pests, the flour beetle, *Tribolium castaneum* and the cowpea weevil, *Chalosobruchus maculatus*. J. Insect Sci, 12: 73.
- Kwadwo, G.A.; Jian-nong, L.; Yu-zhen, S. and Xue-gui, Y. (2018). Review of Leafhopper (*Empoasca flavescens*). A Major Pest in Castor (*Ricinus communis*). J Genet Genomic Sci., 3(1).
- Lincoln, D.E. and Lawrence, B.M. (1984). The volatile constituents of camphorweed, *Heterotheca subaxillaris*. Phytochemistry, 23(4): 933-934.
- Mohamed, S.B.; Hafida, H.; Chahrazed, B. and Djamel, E.A. (2018). Evaluation of Antibacterial Activity of some Medicinal Plants Extracts Commonly Used in Algerian Traditional Medicine against some Pathogenic Bacteria. Pharmacogn

J., 10(3): 507-512.

- Nielson, M.W. (1968). The leafhopper vectors of phytopathogenic viruses (Homoptera: Cicadellidae) taxonomy, biology and virus transmission. Agric. Res. Ser. M.S. Dept. Age., 89: 386.
- O'Neil, M.J. (2013). The Merck Index An Encyclopedia of Chemicals, Drugs, and Biologicals. Cambridge, UK: Royal Society of Chemistry (ed.), p. 1084.
- Osman, H.H.; Fetoh; B.E.A. and Mohammad, A.M. (2012). The potency of Chloropyrifos and Camphor extract on *Spodoptera littoralis* (Boisd.). Egypt. Acad. J. Biolog. Sci., (A. Entomology), 5(2): 131-139.
- Pavela, R. (2005). Insecticidal activity of some essential oils against larvae of *Spodoptera littoralis*. Fitoterapia, 76: 691-696.
- Raupach, K.; Borgemeister, C.; Hommes, M.; Poehling, H. and Sétamou, M. (2002). Effect of temperature and host plants on the bionomics of *Empoasca decipiens* (Homoptera: Cicadellidae). Crop Protection, 21(2): 113-119.
- Scavroni, J.; Boaro, C.S.F.; Marques, M.O.M. and Ferreira, L.C. (2005). Yield and composition of the essential oil of *Mentha piperita* L. (Lamiaceae) grown with biosolid. Braz. J. Plant Physiol., 17(4): 345-352.
- Sakthivel, N.; Balakrishna, R.; Ravikumar, J.; Samuthiravelu, P.; Isaiarasu, L. and Qadri, S.M.H. (2011). Efficacy of botanicals against jassid *Empoasca flavescens* F. (Homoptera: Cicadellidae) on mulberry and their bio-safety to natural enemies. J. Biopest, 5: 246- 249.
- Schöpke, H. (1996). Untersuchungen Zur Autokologie Von Zikaden (Homoptera: Auchenorrhyncha) Unter besonderer Berucksichtigung des wasserangebotes im Verlauf der Embryogenese. Ph.D. Thesis, University of Halle, Germany.
- Shaaya, E.; Filberg, M. and Sukprakran, J. (1997). Plant oils as fumigants and contact insecticides for the control of stored product insect. Journal of Stored Product Research, 33: 7-15.
- Shalaby, H.H.; Mousa, E.M. and EL-Gawwad, S.A. (2012). Population fluctuations of some insect pests infesting broad bean plantations in relation to certain ecological factors. J. Plant Prot. and Path, Mansoura Univ., 3(9): 935-942.
- Sun, Y.P. (1950). Toxicity Index-An Improved Method of Comparing the Relative Toxicity of Insecticides. J. Econ. Entomol., 43: 45-53.

ARABIC SUMMARY

تأثير بعض الزيوت الطبيعية ضد آفة نطاط الأوراق الأخضر E. decipiens

وسام ظريف عزيز، ولاء عبد المعطى توفيق، إيمان عوض شحاتة، حنان ألفى صادق معهد بحوث وقاية النباتات- الدقى- الجيزة- جمهورية مصر العربية

تم دراسة تأثير كلاً من زيت النعناع و زيت الكافور على حدة وخليطهما على نطاط الأوراق الأخضر E. decipiens معملياً الى جانب تحديد التركيز المميت ٩٠ و تطبيقه فى تجربة نصف حقلية. وقد أوضحت النتائج أن خليط من كلا الزيتين كان له التأثير الأعلى من كل زيت على حدة حيث أن التركيز النصف مميت ٢٢,٨٦ جزء فى المليون للخليط، ١٨٢,٣٤ جزء فى المليون و ٢٤٢,٨٠ جزء فى المليون لكل من زيت النعناع وزيت الكافور على التوالى. كذلك فإن التركيز المميت ٩٠ كان ٢٤,٣١ جزء فى المليون، ٩٦,٣٣ جزء فى المليون و ١١٢٨,٠٥ جزء فى المليون، ٩٦,٣٦ جزء فى المليون و ٢٤٢,١٠ جزء فى المليون، ٩٦,٣٦ المليون و ١١٢٨,٠٥ جزء فى المليون لكل من الخليط، زيت النعناع و زيت الكافور على التوالى. كما أوضحت النتائج بعد تطبيق التركيز المميت ٩٠ على الأفة بكل من الخليط وكل زيت على حدة فى التجربة النصف حقلية أن التأثير الأعلى كان للخليط حيث كانت نسبة الموت ٥٠٪ بينما كانت ٢٤,٠٢٣ و ريت النعاع و زيت النوالى. كما أوضحت كل من زيت التوالى الخليط حيث كانت نسبة الموت ٥٠ الخليط وكل زيت على حدة فى التجربة النصف حقلية