



Assessment of Toxicological Effects of some New Plant Extracts on Cotton Aphid, Aphis Gossypii

Rasha Said^{*1}, Mohammed El-bokl², Ahmed Abdel- Mageed¹ and Seif EL-Deen Ayyad³

¹ Plant Protection Research Institute, Agricultural Research Center, Dokki, Giza, Egypt.

² Department of Zoology, Faculty of Science, Damietta University, Egypt.

³ Chemistry Department, Faculty of Science, Damietta University, Egypt.

Received: 13 April 2023 /Accepted: 27 May 2023

* Corresponding author's E-mail: melsherpiny2010@gmail.com

Abstract

In contemporary ecological technologies, botanical pesticides are an alternative to synthetic chemical pesticides for pest management. These products pose no risk to the environment or to people's health. Plant extracts are preferred in contemporary organic agriculture due to a number of benefits. These items' variety is always growing, therefore it's important to understand how they work. This research was done to determine the toxicological effect of (Costunolide, Ottelione and Menthol) as plant extracts against *Aphis gossypii*. The result obtained that, the total mortality was 96.66%, 96.67% and 70% at the concentration of 5000, 1000 and 5000 from menthol, costunolide and ottelione, respectively. Generally with increasing the concentrations of plant extracts studied led to more mortality. Costunolide is the most effective compound that has sublethal concentration LC_{50} , 81.9ppm followed by menthol with LC_{50} 455.6 ppm then ottelione with LC_{50} 1615.8 ppm. The most effective plant extract was Costunolide (Ti=100%), while the toxicity index being 17.97 and 4.15 % for Menthol and Ottelione, respectively. Now we have another option for controlling this pest by the strong efficiency demonstrated by this plant extracts.

Keywords: organic agriculture, Aphis gossypii, menthol, costunolide, ottelione.

Introduction

Cotton aphid (A. gossypii) is a dangerous pest that threatens all crops. It feeds on leaves and shoots, extracting plant juices, causing chlorosis, foliage death, and hindering photosynthesis. Aphids excrete honeydew, promoting sooty mold growth, reducing crop quantity and quality. They are polyphagous insect pests and vectors for various virus diseases like crinkle, mosaic, rosette, CTV, among others (Arif *et al.*, 2009; Sharma and Joshi (2010).

The usage of chemical pesticides frequently has unfavorable effects. In contemporary ecological technologies, botanical pesticides are an alternative for controlling pests. They don't pose a hazard to the environment or to people's health. The range

of these items is always expanding, necessitating an understanding of how they work (Isman, 2000 and Isman, 2006). Numerous natural chemicals found in plant extracts are beneficial for controlling numerous pests globally (Mateeva, 2000; Isman, 2006; Ramya and Jayakumararaj, 2009; Islam et al., 2018 a and b).

Freshwater plant Ottelia alismoides partially floats, its leaves as it grows in the water. Every summer, Egypt's rice fields and irrigation canals bloom and prosper in the shallow waters surrounding ponds and rice fields (Guo and Zhang, 2020). From d-ribose, ottelone A and ottelone B have been synthesized in racemic and natural optical pure forms (Tsai et al., 2021). Studies of the principal chemical elements revealed the discovery of two 4-methylene-2cyclohexanones with diastereometric properties (Han et al., 2020; Wagutu et al., 2021).

Costus speciosus is a highly valued medicinal plant that is widely used for treating various ailments. This plant has numerous active ingredients and has been found to possess a wide range of pharmacological activities, such as antioxidant, anticancer, anti-inflammatory, antidiabetic, hypolipidemic, hepatoprotective, steroidogenic, adaptogenic, and antimicrobial effects. Active principles derived from plants are a valuable source of bioactive molecules that have the potential to be used in the development of novel drugs. Compared to synthetic alternatives, these products are considered relatively safe (El-Far et al., 2018).

One promising class of compounds that can serve as natural pesticides is essential oils (EOs), which are secondary metabolites produced by plants and contain high levels of terpenoids, and aromatic compounds. Menthol mints, in particular, are rich in biologically active compounds, and their interactions with other components of agrobiocenoses, such as weeds or insect pests, have been observed for a long time. Recently, the use of menthol mints EOs as natural or botanical pesticides has been investigated. Peppermint essential oil is already exempt from the Federal Insecticide, Fungicide, and Rodenticide Act (FIFRA) as a pesticide formulation, either alone or in combination with other ingredients (USEPA, 2019).

The increasing interest in integrated pest management (IPM) is due to the issues associated with chemical pesticides, such as inducing pest resistance, residual toxicity in the environment, and adverse effects on non-target organisms. Therefore, there is a need to identify new materials with specific modes of action to replace conventional insecticides. The current study aimed to evaluate the toxicological effects of plant extracts, specifically Costunolide, Ottelione, and Menthol, against 2nd instar cotton aphids (A. gossypii).

Materials and Methods

Experiment: Botanical extracts were excessively evaluated against A. gossypii with different concentrations. A colony which obtained from cucumber field and multiplied in the laboratory on leaves of cucumber.

Plant extract: Three plants extract Duck lettuce, Crepe ginger, and menthol were used in this study as following:

Duck lettuce as Ottelione: Ottelia alismoides, (Family: Hydrocharitaceae), 350 g of entire O. alismoides plants were harvested from River Nile, Delta, Egypt canals. Plants were air dried at ambient temperature and kept until extraction °C. A preliminary thin-layer -20 at chromatography (TLC) procedure was used to produce pure OTTE from an initial O. alismoides extract that had been produced through extraction with petroleum ether (Ayyad et al., 1998). By using ¹H-NMR and ¹³C-NMR, the structure of pure ottelione was confirmed.

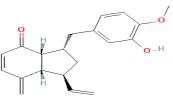


Figure 1: Chemical structure of ottelione ($C_{20}H_{22}O_3$) (Ayyad et al., 1998).

Crepe ginger as Costunolide: Costus speciosus (Family: Costaceae): The used concentrations of plant extract were 100, 500, 750 and 1000 ppm during the experiment.

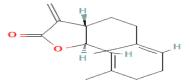


Figure 2: Chemical structure of costunoilde $(C_{15}H_{20}O_2)$ (Park *et al.*, 2022)

Menthol (99%): Mentha aquatica L. (Family:

Lamiaceae): Menthol is a crystalline material was brought from El-Gomhoria company-Mansoura. The used concentrations of plant extract were 500, 1000, 3000 and 5000 ppm during the experiment.

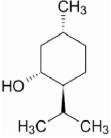


Figure 3: Chemical structure of menthol (C₁₀H₂₀O) (PubChem, 2021).

To prepare the stock solution of the tested plant extracts, we used a convenient concentration based on the weight of the plant and the volume of distilled water (w/v), along with tween 80 (0.1%) as an emulsifier. The stock concentrations were prepared regularly, stored in glass stoppered bottles, and kept refrigerated. We used four diluted concentrations for each plant extract, with three replicates for each, to generate the LC-P lines.

For the bioassay tests in this study, we selected the 2nd larval instar of A. gossvpii. In a preliminary experiment, we determined the sublethal concentration levels of the tested compounds against the 2nd instar larvae.

Circular discs were prepared from fresh and clean leaves of castor bean. Each of these discs was treated with one of the four concentrations by dipping them for 15 seconds, followed by air drying for 5 minutes, and then weighed. Newly moulted 2nd instar larvae were placed individually inside glass jars containing wet filter paper to prevent the leaf discs from drving out. The larvae were starved for 3 hours and then forced to feed on the treated leaf discs for 24 hours using a no-choice method. After 24 hours, the larvae were replaced with fresh untreated leaves for the remainder of the larval stage. The control group of 2nd instar larvae was provided with untreated leaves throughout their larval stage. Three replicates were conducted for each concentration in both the treatment and control groups, with each replicate consisting of 10 larvae. The replicates were kept separately in glass jars for observing and determining nutritional parameters as described, and the average mortality percentage was corrected using Abbot's formula (1925). The corrected mortality percentage of each compound was then statistically computed according to **Finney** (1971). The toxicity index of the tested compounds was determined using the method described by Sun (1950).

Toxicity Index

$$=\frac{LC_{50} \text{ of the most toxic compound}}{LC_{50} \text{ of the tested compound}} \times 100$$

The statistical analysis involved the estimation of concentration probit lines (LC-P lines), as well as the determination of the LC_{50} and LC_{90} slope values for the tested compounds.

Results

Efficiency of some plant extracts on the cotton aphid (A. gossypi):

1. Efficiency of menthol on adult stage mortality of cotton aphid (A. gossypii):

Data in Table (1) and Figure (1) indicate the effect of menthol against adult stage mortality of cotton aphid (A. gossypii). After one day of treatment with concentrations 500, 1000, 3000 and 5000 ppm, mortalities percentages were 3.33, 10, 13.33 and 20% respectively. After three day of treatment, were 20, 20, 33.33 and 33.33%. After five days of treatment with the same concentrations, were 23.33, 30, 26.67 and 33.33% and after seven days of treatment, were 3.33, 16.67, 16.67, 10%.

Table (1) and Figure (1) demonstrate that, when adult stage of cotton aphid (A. gossypii) treated with menthol, the total mortality was 50, 76.67, 90 and 96.66% at concentrations 500, 1000, 3000 and 5000 ppm respectively.

2. Efficiency of costunolide on adult stage mortality of cotton aphid (A. gossypii):

Data in Table (1) and Figure (1) indicate the effect of costunolide against adult stage mortality of cotton aphid (A. gossypii). After one day of treatment with concentrations 100, 500, 750 and 1000 ppm, mortality was 6.67, 10, 16.67 and 20% respectively. After three day of treatment, mortality was 13.33, 20, 30 and 46.67%. After five days of treatment with the same concentrations, mortality was 33.33, 30, 33.33 and 26.67%. After seven days of treatment after seven days, mortality was 3.33, 20, 10, 3.33%.

Table (1) demonstrate that, when adult stage mortality of cotton aphid (A. gossypii) treated with costunolide, the total mortality was 56.67, 80, 90 and 96.67% at concentrations 100, 500, 750 and 1000 ppm respectively.

3. Efficiency of ottelione on adult stage mortality of cotton aphid (A. gossypii):

Data in Table (1) and Fig. (1) indicate the effect of ottelione against adult stage mortality of cotton aphid (A. gossypii). After one day of treatment with concentrations at 500, 1000, 3000 and 5000 ppm, mortality was 0, 3.33, 10 and 13.33% respectively. After three day of treatment, mortality was 6.67, 16.67, 20 and 26.67%. After five days of treatment with the same concentrations, mortality was 10, 13.33, 20 and 20%. After seven days of treatment after seven days, mortality was 3.33, 6.67, 6.67 and 10%.

Table (1) and Figure (1) demonstrate that, when adult stage mortality of cotton aphid (A. gossypii) treated with ottelione, the total mortality was 20, 40, 56.67 and 70% at concentrations 500, 1000, 3000 and 5000 ppm respectively.

| T (1) (1) (1) | eptibility of adult stage | C 1'1/A | ••• • • • 1 | 1 |
|--|---------------------------|-------------------------------|---------------------|-----------------|
| -1.9 h α (1.1 · Nii c α | antihility of adult drama | c of cotton applied (A | ancewnii) to tactad | night ovtracte |
| | \mathcal{O} | s of coulon ability (π) | gossvour to testeu | Diani Unitacis. |
| | | | | |

| Treatments | Conc. | | Total | | | |
|-------------|-------|---------|------------|-----------|------------|-------------|
| | (ppm) | One day | Three days | Five days | Seven days | Mortality % |
| Menthol | 500 | 3.33 | 20 | 23.33 | 3.33 | 50 |
| | 1000 | 10 | 20 | 30 | 16.67 | 76.67 |
| | 3000 | 13.33 | 33.33 | 26.67 | 16.67 | 90 |
| | 5000 | 20 | 33.33 | 33.33 | 10 | 96.66 |
| | 100 | 6.67 | 13.33 | 33.33 | 3.33 | 56.67 |
| Costunolide | 500 | 10 | 20 | 30 | 20 | 80 |
| | 750 | 16.76 | 30 | 33.33 | 10 | 90 |
| | 1000 | 20 | 46.67 | 26.67 | 3.33 | 96.67 |
| Ottelione | 500 | | 6.67 | 10 | 3.33 | 20 |
| | 1000 | 3.33 | 16.67 | 13.33 | 6.67 | 40 |
| | 3000 | 10 | 20 | 20 | 6.67 | 56.67 |
| | 5000 | 13.33 | 26.67 | 20 | 10 | 70 |

Table (2) and Figure 2 illustrate the most efficient compound against the adult stage of cotton aphid (A. gossypii). Costunolide is the most effective compound that has sublethal concentration LC₅₀, 81.9 ppm followed by menthol 455.6 ppm then ottelione 1615.8 ppm. Also, LC₉₀ of costunolide was 727.7 ppm followed by menthol 1125.9 ppm then ottelione 9220.9 ppm.

In the same table, data showed that menthol displayed higher slop (1.70) over other plant extract which recorded 1.70 and 1.26 for costunolide and ottelione, respectively.

The most effective plant extract was costunolide (Ti=100%), while the toxicity index being 17.97 and 4.15 % for menthol and ottelione, respectively.

| Treatment | Conc. (ppm) | Corrected mortality% | LO | C50 | LO | C90 | Slope± S.E. | Toxicity index LC50 | LC90/ LC50 | R | Р |
|-------------|----------------|-------------------------|---------|---------|----------|----------|----------------|---------------------------|---------------|-------|-------|
| | 500 | 50 | 455.6 | | 2542.19 | | | 17.97 | 2.47 | 0.988 | 0.382 |
| lo | 1000 | 76.67 | | | | | $1.7\pm$ | | | | |
| Menthol | 3000 | 90 | - | | | | 0.22 | | | | |
| Иеı | 5000 | 96.66 | 313.12 | 589.39 | 589.39 | 3628.41 | _ | | | | |
| | 100 | 56.67 | 81.86 | | 727.7 | | 1.4± | 100 | 8.89 | 0.942 | 0.087 |
| Costunolide | 500 | 80 | | | | | 0.2 | | | | |
| tun | 750 | 90 | - | | | | | | | | |
| Sos | 1000 | 96.67 | 45.17 | 119.34 | 543.79 | 1101.11 | - | | | | |
| Dtelione | 500 | 20 | 1974.04 | | 20372.38 | | 1.26± | 4.15 | 10.32 | 0.987 | 0.465 |
| | 1000 | 40 | - | | | | 0.17 | | | | |
| | 3000 | 56.67 | _ | | | | | | | | |
| | 5000 | 70 | 1559.66 | 2551.08 | 11656.92 | 51690.44 | - | | | | |

Table (2): Efficacy of some plant extracts against the adult stage of cotton aphid (A gossynii):

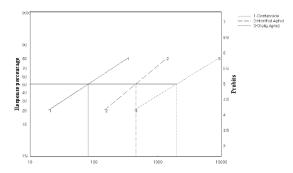


Figure 4: Probit regression lines for menthol, costunolide and ottelione against the adult stages of cotton aphid (A. gossypii)

Dissection

Chemical pesticides widely are employed to control a variety of bioaggressors, including bacteria, fungus, viruses, and insects. But, their toxicological side effects and the pests' emergence of resistance have compelled a constant quest for better alternatives (Mansour et al., 2012). Today, plant extracts are thought to be a source of bioactive chemicals that may be effective against a variety of insect pests (Pavela, 2014).

In recent years, there has been a lot of research on the utilization of natural resources from plant species to manage plant viral infections and associated insect vectors. Several plant extracts in particular have drawn attention because of the crucial role they play in protecting plants in nature as antibacterials, antivirals, antifungals, insecticides, and insect repellers. For current agricultural systems around the world, it is imperative that a remedy based on a natural substance has properties that are both safe for human health and the environment, effective in controlling plant viruses, and repels their insect vectors (Taglienti et al., 2023). Numerous plant extracts or products have been identified as effective against insect pests, exhibiting properties such as insecticidal, repellent, antifeedant, attractant, ovicidal, oviposition deterrent, growth inhibition, and reproductive inhibition (Ulrichs et al., 2008; Dubey et al., 2010; Rai and Carpinella, 2006; Ben Hamouda et al., 2015a,b; Ekesi, 2000). To prevent environmental contamination, insect resistance and resurgence, as well as harmful impacts on non-target organisms, plant extracts and natural remedies have garnered a lot of attention in pest management programs. A

recent focus has been on discovering new antifeedants sourced from plant extracts as a feasible approach for creating "eco-friendly insecticides" (Wheeler et al., 2001). In summary, assessing the antifeedant properties of botanicals is essential for effective insect pest management (Pavunraj et al., 2012).

In our study, we aimed to develop a sustainable management strategy for controlling A. gossypii larvae using three plant extracts (menthol, costunolide, and ottelione) at varying concentrations. Mortality percentages of the tested extracts were recorded after 1, 3, 5, and 7 days of treatment, given that the mortality potency of plant extracts is different from conventional pesticides, and no initial change was observed. Our findings showed that costunolide and menthol were the most effective extracts against A. gossypii mortality. A. gossypii, commonly known as the cotton aphid, is a major pest of cotton crops and can cause significant damage.

Menthol is a natural organic compound that is found in several plants, including peppermint and spearmint. Menthol has been studied for its effects on A. gossypii, and it has been found to have a number of important effects on this pest .One of the most important effects of menthol on A. gossypii is its insecticidal activity. Menthol has been shown to be toxic to A. gossypii at certain concentrations, causing mortality and reducing the fecundity of the surviving aphids. This insecticidal activity is thought to be due to the disruption of the aphid's nervous system, which can lead to paralysis and death. The mechanism of action of menthol against the mites was thought to be due to its ability to disrupt the mite's cell membranes and interfere with its metabolic processes (Souza et al., 2014). In addition to its insecticidal activity, menthol has also been found to have repellent effects on A. gossvpii (Srivastava et al., 2002). When exposed to menthol, aphids have been observed to avoid areas treated with the compound and to move away from the source of the menthol. This effect can be useful in controlling the spread of aphids in agricultural settings. Overall, the effects of menthol on A. gossypii can be important in controlling this pest in agricultural settings. However, further research is needed to determine the most effective concentrations and application methods of menthol for controlling A. gossypii infestation. Zamani Verdi et al., (2018) indicated that essential oil of M.

longifolia is highly toxic to the melon aphid.

Costunolide is a natural compound found in Crep ginger, a plant commonly used in traditional medicine (Kishore et al., 2014). Some studies have investigated the potential use of costunolide as an insecticide against agricultural pests, including A. gossypii. The mechanism of action of costunolide against A. gossypii is not fully understood, but some studies suggest that it works by disrupting the aphid's nervous system and reducing its ability to feed and reproduce. Costunolide has also been shown to have repellent effects on A. gossypii, causing the aphids to avoid areas treated with the compound. Costunolide may be have strong insecticidal activity against A. gossypii, causing mortality and reducing the fecundity of the surviving aphids. The costunolide may have a long residual effect, remaining effective for up to 14 days after application. Costunolide had a synergistic effect when used in combination with other natural compounds, such as eucalyptol and limonene. The combination of these compounds was found to have even stronger insecticidal activity against A. gossypii than costunolide alone. Overall, the mechanism of action of costunolide against A. gossypii is thought to involve disruption of the aphid's nervous system and repellent effects, leading to reduced feeding and reproduction. Costunolide has been found to have strong insecticidal activity against A. gossypii and may be a promising natural insecticide for use in agriculture.

Ottelia alismoides is a species of aquatic plant that belongs to the family Hydrocharitaceae. It is commonly known as duck lettuce, water lettuce or water cabbage (Jiang and Kadono, 2001 and Wang et al., 2022). Ottelia alismoides potential as a natural pesticide is still under study. Ottelione is not typically used as a pesticide for crops, though some studies have suggested that it may have antimicrobial and antioxidant properties. Little data on the internet has shown that Ottelia alismoides have insecticidal and acaricidal properties, as the ethanol extract of Ottelia alismoides was found to be effective against the cotton bollworm, a common pest that attacks crops such as cotton, corn, and soybean (Tan et al., 2001). The study found that the extract had a mortality rate of 96.3% on the cotton bollworm larvae after 48 hours of exposure. Another study by (Zhang et al., 2019) evaluated the insecticidal activity of Ottelia

alismoides against the red flour beetle, a pest that infests stored grains. The study found that the ethanol extract of Ottelia alismoides had significant mortality rates on the red flour beetle, with a mortality rate of 100% observed after 48 hours of exposure. Overall, the findings suggest that Ottelia alismoides extract may have potential as a natural pesticide for controlling pests in crops. However, further research is needed to determine the optimal formulation and application methods to ensure its effectiveness in real-world agricultural settings. Generally, it can be said some recommendations based on these authors as follows; Instead of using chemical pesticides to manage insect pests, consider using natural plant extracts that have been shown to have various properties such as insecticidal, repellent, antifeedant, attractant, ovicidal, oviposition deterrent, growth inhibition, and reproductive inhibition. These extracts can effectively control insect pests without harming the environment or non-target organisms. Menthol and costunolide have been found to be effective against A. gossypii mortality. To control the cotton aphid in agricultural settings, consider using these natural plant extracts. Further research is needed to determine the most effective concentrations and application methods of menthol and costunolide for controlling A. gossypii infestation. To enhance the insecticidal activity of costunolide against A. gossypii, consider using a combination of natural compounds such as eucalyptol and limonene. To effectively manage insect pests while reducing the use of chemical pesticides, it is important to assess the antifeedant properties botanicals. This can help prevent of environmental contamination, insect resistance and resurgence, as well as harmful impacts on non-target organisms. Explore other natural plant extracts and compounds that have potential insecticidal or repellent properties against other insect pests in agricultural settings. Consider implementing an integrated pest management (IPM) program that includes the use of natural plant extracts, cultural practices, and biological control. This can help effectively manage insect pests while reducing the use of chemical pesticides. Our results are in harmony with those of Abdel-Hamid et al., (2016); Wahba et al., (2017); El-Genaidy and Dar (2019); Shehawy et al.,(2019).

Conclusion

The results of the study suggest that the tested plant extracts have the potential as an alternative to synthetic insecticides for sustainable pest control in the long term. However, further investigation is required to determine their efficacy on other insect species. The study found that costunolide and menthol had the highest mortality rates among the extracts tested. The results imply that the studied plant extracts are less harmful to the environment and natural enemies compared to synthetic pesticides and may have a significant role in managing pests and reducing the need for highly toxic pesticides in the future.

References

- Abbot W. S. (1925). A method of computing the effectiveness of an insecticide. J. Econ. Entomol, 18: 265-267.
- Abdel-Hamid, H., Soliman, E., Osman, H. (2016). 'Field Efficiency of Certain Neonicotinoids Alone and Their Mixtures with Chlorpyrifos Against, Aphis gossypii, Bemisia tabaci and Their Predators Coccinella septempunctata and Chrysoperla carnea', Egyptian Academic Journal of Biological Sciences, F. Toxicology & Pest Control, 8(2), 135-144. doi. pp. 10.21608/eajbsf.2016.17126
- Arif, M. I., Rafiq, M. and Ghaffar, A. (2009). Host plants of cotton mealybug (Phenacoccus solenopsis): a new menace to cotton agroecosystem of Punjab, Pakistan. Int. J. Agric. Biol., 11:163-167.
- Ayyad, S. N., El-Toumy, S. A., & Mahmoud, A. A. (1998). Chemical and pharmacological studies on the Egyptian aquatic plant Ottelia alismoides. Natural Product Sciences, 4(3), 141-149.
- Ben Hamouda, A., Boussadia, O., Khaoula, B., Laarif, A. and Braham, M. (2015a). Studies on insecticidal and deterrent effects of olive leaf extracts on Myzus persicae and Phthorimaea operculella. J. Entomol. Zool. Studies, 3(6): 294-297.
- Ben Hamouda, A., Zarrad, K., Laarif, A. and Chaieb, I. (2015b). Insecticidal Effect of Solanum elaeagnifolium extracts under laboratory conditions. J. Entomol. Zool. Studies, 3(3):187-190.
- Dubey, N. K., Shukla, R., Kumar, A., Singh, P. and Prakash, B. (2010). Prospects of botanical pesticides in sustainable agriculture. Curr. Sci., 98(4): 479-480.
- Ekesi, S. (2000). Effect of volatiles and crude

extracts of different plant materials on egg viability of Maruca vitrata and Clavigralla tomentosicollis. Phytoparasitica, 28: 305-310.

- El-Far, A., Shaheen, H., Alsenosy, A., El-Sayed, Y., Al Jaouni, S. and Mousa, S. (2018). Costus speciosus: Traditional uses, phytochemistry, and potentials. Pharmacognosy therapeutic Reviews, 12(23): 120-127.
- El-Genaidy, M., A., H. ;., Dar, R. (2019). 'Residual Activity of Certain Insecticides Sprayed on Peach Orchard to Control Green Peach Aphid, Myzus persicae (Sulzer); by Using Certain Ground Equipment at Qualiubia Governorate.', Egyptian Academic Journal of Biological Sciences, F. Toxicology & Pest Control, 11(3), pp. 157-169. doi: 10.21608/eajbsf.2019.81114
- Finney, D. J. (1971). Probit analysis. A statistical treatment of the Sigmoid Response Curve.7th Ed. Cambridge University Press, Cambridge.
- Guo, J. L., Yu, Y. H., and Zhang, Y. H. (2020). Characterization of the complete chloroplast genome of Ottelia alismoides (Hydrocharitaceae), a vulnerable submerged macrophyte in China. Mitochondrial DNA part B, 5(1): 404-405.
- Han, S., Maberly, S. C., Gontero, B., Xing, Z., Li, W., Jiang, H., and Haung, W. (2020). Structural basis for C4 photosynthesis without Krans anatomy in leaves of the submerged freshwater plant Ottelia alismoides. Ann. Bot., 125(6), 869-879.
- Islam, W., Qasim, M., Noman, A., Adnan, M., Tayyab, M., Farooq, T. H., Wei, H. and Wang, L. (2018a). Plant microRNAs: Front line players against invading pathogens. Microb. Pathog., 118: 9-17.
- Islam, W., Qasim, M., Noman, A., Tayyab, M., Chen, S. and Wang, L. (2018b). Management of Tobacco Mosaic virus through natural metabolites. Rec. of Nat. Prod. 12.
- Isman, M. B. (2000). Plant essential oils for pest and disease management. Crop Protection, 19: 603-608.
- Isman, M. B. (2006). Botanical insecticides, deterrents and repellents in modern agriculture and an increasingly regulated world. Annual Review of Entomology, 51: 45-66.
- Jiang, M. and Kadono, Y. (2001). Growth and reproductive characteristics of an aquatic macrophyte Ottelia alismoides (L.) Pers. (Hydrocharitaceae). Ecological Research, 16: 687-695.
- Kishore, N., Mishra, B. B., Tiwari, V. K., Tripathi, V and Lall, N. (2014). Natural products as leads potential mosquitocides. Phytochemistry to Reviews, 13: 587-627.

- Mansour, S. A., Foda, M. S. and Aly, A. R. (2012). Mosquitocidal activity of two Bacillus bacterial endotoxins combined with plant oils and conventional insecticides. Industrial Crops and Products, 35 (1,): 44–52.
- Mateeva, A. (2000). Alternative crop protection agents. Zemedelie plus, 11-12
- Park, S., Mani, V., Kim, J. A., Lee, S. I., & Lee, K. (2022). Combinatorial transient gene expression strategies to enhance terpenoid production in plants. Frontiers in Plant Science, 13.
- Pavela, R. (2014). Acute, synergistic and antagonistic effects of some aromatic compounds on the Spodoptera littoralis Boisd. (Lep., Noctuidae) larvae. Industrial Crops and Products, 60: 247-258.
- Pavunraj, M., Baskar, K. and Ignacimuthu, S. (2012). Efficacy of Melochia corchorifolia L. (Sterculiaceae) on feeding behavior of four Lepidopteran pests. Inter. J. Agric. Res., 7(2): 58-68.
- PubChem. (2021). Menthol. Retrieved from https://pubchem.ncbi.nlm.nih.gov/compound/M enthol#section=3D-Conformer.
- Rai, M. and Carpinella, M. (2006). Naturally occurring bioactive compounds. Elsevier, Amsterdam, the Netherlands, 3: 514.
- Ramya, S. and Jayakumararaj, R. (2009). Antifeedant activity of selected ethno-botanicals used by tribals of Vattal Hills on Helicoverpa armigera (Hübner). J. Pharm. Res., 2: 1414-1418
- Sharma, P. K. and Joshi, P. C. (2010). Feeding potential of seven spotted ladybeetle, Coccinella septumpunctata (Linnaeus) on mustard aphid, Lipaphis erysimi (Kaltenbach) and cotton aphid, Aphis gossypii (Glover). Nat. Sci., 8:198-202.
- Shehawy, A., Khalil, A., Maklad, A., Qari, S. (2019). 'Toxicity Effects and Biochemical Changes of Insecticide Alternatives on Cowpea Aphid, (Aphis craccivora) (Homoptera: Aphididae)', Egyptian Academic Journal of Biological Sciences, F. Toxicology & Pest Control. 11(3), 129-138. doi: pp. 10.21608/eajbsf.2019.67373
- Souza, M. A., Lemos, M. J., Brito, D. M., Fernandes, M. S., Castro, R. N and Souza, S. R. (2014). Production and quality of menthol mint essential oil and antifungal and anti germinative activity. American Journal of Plant Sciences, 5(21): 3311.
- Srivastava, R. K., Singh, A. K., Kalra, A., Tomar, V. K. S., Bansal, R. P., Patra, D. D and Kumar, S. (2002). Characteristics of menthol mint Mentha arvensis cultivated on industrial scale in the Indo-Gangetic plains. Industrial crops and products, 15(3): 189-198.
- Sun, Y. P. (1950). Toxicity index-An improved method of comparing the relative toxicity of

insecticides. J. Econ. Entomology, 43: 45-53.

- Taglienti, A., Donati, L., Dragone, I., Ferretti, L., Gentili, A., Araniti, F., Sapienza, F., Astolfi, R., Fiorentino, S., Vecchiarelli, V. and Papalini, C. (2023). In Vivo Antiphytoviral and Aphid Repellency Activity of Essential Oils and Hydrosols from Mentha suaveolens and Foeniculum vulgare to Control Zucchini Yellow Mosaic Virus and Its Vector Aphis gossypii. Plants, 12(5): 1078.
- Tan, Q. G., Luo, S. H., Xu, H. X. and Zhou, G. X. (2001). Insecticidal constituents of the aquatic plant Ottelia alismoides. Journal of agricultural and food chemistry, 49(2): 767-770.
- Tsai, P. Y., Hu, G. S., Haung, P. H., Jheng, H. L., Lan, C. H., Chen, Y. S., and Haung, J. J. (2021). Design, synthesis, and in vitro/vivo anticancer activity 4-substituted 7-(3-fluro-4of methoxybenzyl)-7H-pyrollo [2, 3-d] pyrimidines. J. Chinese Chem. Soc., 68(9): 1761-1770.
- Ulrichs, C. H., Mews, I., Adhikary, S., Bhattacharyya, A. and Goswami, A. (2008). Antifeedant activity and toxicity of leaf extracts from Portesiacoarctata takeoka and their effects on the physiology of Spodoptera litura (F.). J. Pest Sci., 18: 79-84.
- USEPA (U.S. Environmental Protection Agency) (2019). Exemption of certain pesticide substances from federal insecticide, fungicide, and rodenticide act requirements, Washington DC, USA. [(accessed on 23 December 2019)], 1996 Available online: http://www.nj.gov/dep/enforcement/pcp/ bpo/min_risk.pdf
- Wagutu, G. K., Tengwer, M. C., Jiang, W., Li, W., Fukuoka, G., Wang, G., and Chen, Y. (2021). Genetic diversity and population structure of Ottelia alismoides (Hydrocharitaceae), a vulnerable plant in agroecosystems of Japan. Glob. Ecol. Cons., e01676.
- Wahba, M., B, B., Ammar, M., Nasser, H. (2017). 'Control of Some Piercing Sucking Pests Infesting Cucumber by Many Botanical Oil and Synthetic Insecticides and Economically Feasibility to Control', Egyptian Academic Journal of Biological Sciences. A, Entomology, 10(8), pp. 9-15. doi: 10.21608/eajb.2017.11987
- Wang, L., Han, S., Wang, S., Li, W. andHuang, W. (2022). Morphological, photosynthetic, and CAM physiological responses of the submerged macrophyte Ottelia alismoides to light quality. Environmental and Experimental Botany, 202: 105002.
- Wheeler, D. A., Isman, M. B., Sanchez-Vindas, P. E. and Arnason, J. T. (2001). Screening of Costa Rican Trichilia species for biological activity against the larvae of Spodoptera litura

(Lepidoptera: Noctuidae). Biochem. System. Ecol., 29: 347-358.

Zamani Verdi, M., Abbasipour, H. and Goudarzvande Chegini, S. (2018). Study on the chemical composition and insecticidal activity of the wild mint (Mentha longifolia L.) essential oil against the melon aphid (Aphis gossypii Glover). IAU Entomological Research Journal, 10(2): 89-99.

Zhang, L., Su, H., Zhou, K., Wang, Y. and Wang, M. (2019). Insecticidal activity of the ethanol extract of Ottelia alismoides against Tribolium castaneum and Sitophilus zeamais. Scientific reports, 9(1): 1-8.

الملخص العربي

عنوان البحث: تقييم التأثيرات السامة لبعض المستخلصات النباتية الجديدة على حشرة من القطن

رشا سعبد'، محمد البكل'، أحمد عبد المجبد'، سبف الدين عباد" · معهد بحوث وقاية النبات، مركز البحوث الزراعية، الدقي، الجيزة، مصر ٢ قسم علم الحيوان - كليه العلوم - جامعة دمياط - دمياط الجديدة - مصر ^٣ قسم الكيمياء - كليه العلوم - جامعة دمياط - دمياط الجديدة - مصر

في التقنيات البيئية المعاصرة، المبيدات النباتية هي بديل للمبيدات الكيميائية الاصطناعية في مكافحة الأفات. لا تشكل هذه المنتجات خطّر على البيئة أو صحة الناس. تُفضل مستخلصًات النبات في الزراعة العضوية المعاصرة بسبب عدد من الفوائد. تزداد تلك المجموعة من المنتجات باستمر ار، لذلك من المهم فهم كيفية عملها. تم إجراء هذا البحث لتحديد التأثير التسممي لـ Costunolide و Ottelione و Menthol كمستخلصات نباتية ضد المن Aphis gossypii. وأظهرت النتائج أن الموت الإجمالي كان ٩٦,٦٦٪ و ٩٦,٦٧٪ و ٧٠٪ عند ترکيز ٥٠٠٠ و ١٠٠٠ و ١٠٠٠ و Menthol و Costunolide و Ottelione و Ottelione على التوالي. و عمومًا، فان زيادة تركيز المستخلصات النباتية التي تم در استها يؤدي إلى مزيد من الوفيات. وكان Costunolide المركب الأكثر فعالية الذي لديه تركيز قاتل جزئي Menthol (LC50)، تليه Menthol ب Mc50 455.6ppm ثم Ottelione ب 1615.8ppm. كان أكثر مستخلص نباتي فعالية هو (٪Costunolide (Ti = 100)، في حين بلغ مؤشر السمية ١٧,٩٧ و ٤,١٠٪. على التوالي لـ Menthol و. Ottelione. الأن لدينا خيار آخر للقضاء على هذه الأفة بفعالية قوية مثبتة من خلال استخدام المستخلصات النبات.