Unraveling the Impact of Global Warming on *Phragmites australis* Distribution in Egypt

Ahmed Mohamed M. Fouad^{1, 2}, Abdelrauf A. Moustafa², Mohamed S. Zaghloul², Mohamed O. Arnous³

¹ Suez Oil Company (SUCO), Giza, Egypt

² Botany and Microbiology Department, Faculty of Science, Suez Canal University, Ismailia, Egypt ³ Geology Department, Faculty of Science, Suez Canal University, Ismailia, Egypt

ABSTRACT



Climate change is a critical worldwide concern that affects every aspect of existence and all living beings. The study of climate change's impact on invasive species has piqued the interest of researchers worldwide due to the possible ramifications for biodiversity and vulnerable species protection. *Phragmites australis* (Cav.) Trin. Ex Steud. (Poaceae) is regarded as one of the most crucial invaders with a high tolerance for climate change impacts, particularly increased salinity, temperature, and atmospheric CO_2 , which may alter the surrounding ecosystems, and its uncontrolled spread may result in biodiversity deterioration. Because of its ecological importance and applications, common reed requires sustainable management to reap the majority of its benefits without damaging the environment, which requires a thorough understanding of its behavior in light of climate change. The following review article intends to investigate the response of the common reed to significant climate change factors including as salinity, temperature, and atmospheric CO_2 in Egypt, as well as to highlight rehabilitation solutions. Therefore, it is projected that the common reed population would continue to grow under the current climate change key drivers in Egypt, necessitating greater mitigation and adaption procedures from the government, academia, and society.

Keywords: Atmospheric CO₂; Climate change; Global warming; Invasive species; *Phragmites australis*; Salinity.

INTRODUCTION

Understanding, predicting, and mitigating climate change is a major ecological challenge (IPCC, 2014). Climate change is going to alter species interactions, community structure, plant phenology, biodiversity and geographic ranges (Post, 2013; Visser, 2016) in addition it affects different species differently (Springate and Kover, 2014). In a changing environment, globally dispersed species may have the genetic variety to adapt to a wide range of environmental and climatic gradients (Jump and Peñuelas, 2005). Yet, most efforts to study species transitions have focused on climate modelling (Thuiller et al., 2005; Munguia-Rosas et al., 2011) or trials with plants that are unlikely to have extensive effects on community diversity or ecological functions (Chapman et al., 2014; Springate and Kover, 2014). Since 1950, the worldwide average temperature has risen at a rate of roughly 0.13 degrees Celsius each decade, with the global mean surface temperature rise projected to be between 0.3 and 0.7 degrees Celsius by the mid-twentieth century. The emissions scenario has a substantial impact on the extent of projected climate change (IPCC 2014).

Phragmites australis, sometimes known as common reed, is a prolific flooded grass that dominates aquatic emergent vegetation worldwide. Its success may be attributed in large part to its vast ecological range (Haslam, 1972; Lissner *et al.*, 1999a&b), high genetic variety (Saltonstall, 2002; Fer and Hroudova, 2009; Lambertini *et al.*, 2006), and effective dispersion via strong clonal and sexual reproduction (Kettenring and Mock, 2012; Meyerson *et al.*, 2012). Not unexpectedly, significant drivers of global climate change, including projected temperature rises of more than 3.5 °C (Warren *et al.*, 2011; Meehl *et al.*, 2012) and an estimated doubling of atmospheric CO₂ concentration by the end of this century, have a favourable effect on this species (Solomon *et al.*, 2007). Consequently, invasive *Phragmites australis* is thought to spread and become more productive in North American coastal marshes as a result of global climate change (Chambers *et al.*, 1999; Saltonstall, 2002; Brisson *et al.*, 2008), where *Phragmites australis* invasion affects species diversity, geochemical cycling and ecology, as well as greenhouse gas emissions (Chambers *et al.*, 1999; Meyerson *et al.*, 2000; Brix *et al.*, 2001). Thus, this review paper focuses on the reaction of *Phragmites australis* populations in Egypt to major global climate change drivers like temperature, atmospheric carbon dioxide concentrations, and salinity, as well as advice for dealing with the consequences.

Location and Climate of Egypt

Egypt is geographically located between longitudes 24° and 37° east of the Greenwich line, as well as latitudes 22° and 32° north of the equator. It shares borders with the Mediterranean Sea to the north, Palestine to the east, the Red Sea to the south, and Sudan and Libya to the west. With a land area exceeding one million km², Egypt is situated in the northeastern part of Africa.

The climate data provided on The World Bank's website on climate change (https://climateknowledgeportal.worldbank.org/country/egypt/climate-datahistorical) characterizes Egypt's climate as hot, dry, and predominantly desert-like. The country experiences a scorching and arid summer season alternating with a milder winter season accompanied by coastal showers occurring between May and September. Daytime temperatures are influenced by prevailing winds, resulting in seasonal fluctuations. Along the coast, temperatures range from an average high of 30°C during summer to a typical low of 14°C during winter (May to October). Inland desert regions exhibit more extreme temperature swings, particularly during summer when nighttime temperatures drop to around 7°C while daytime temperatures soar up to 43°C. Although desert areas may experience nighttime lows of 0°C and daytime highs of 18°C over winter months, temperature variations are less pronounced compared to other seasons.

Egypt is a desert territory with minimal precipitation each year. With Alexandria receiving the greatest precipitation annually-roughly 200 mm-rainfall falls mostly in a shoreward direction. During the summer months, precipitation declines southward, and Cairo receives less than 10 mm of rain per year. In comparison to other desert regions, Sinai receives substantially more rainfall, and the region's wells and oasis support little settlements that were formerly trade routes. Water is an extremely limited resource in the nation due to the high evaporation rate and the near lack of permanent surface water over broad areas of the country. The main challenges are scarcity of water supplies, changing precipitation patterns, and rising population demands.

Phragmites australis geographical distribution and ecology

Phragmites australis is common in Egypt. It is found in water and wet areas throughout all phytogeographical zones, including the Nile Valley and Delta, Oases, the Mediterranean shore, the shore of the Red sea, deserts and Sinai (Täckholm, 1974; Zahran and Willis, 1992) (Figure 2). It is found in the open water bodies, beach, and islands of Lake Bard-awil, but being a rare species, it can be found exclusively in wet salt marshes and dry sand sheets. (Khedr and Lovett-Doust, 2000; El-Bana *et al.*, 2003). According to Khedr (1989) *Phragmites australis* is a distinctive component of the reed-swamp vegetation of Manzala Lake, where it flourishes in 1.5 m of water deep.

P. australis is a semi-aquatic species that thrives in a variety of environments and in fresh or brackish water (Figures 3, 4). It is resistant to saltwater circumstances, as evidenced by its presence in salt marshes, although common reed's performance declines as salinity increases (Batterson and Hall, 1984). P. australis likes slower currents and rich silted and muddy bottoms, but it is also found in reed swamp environments, along ditches, and in moist cultivated fields. It ranks as one of the most important emerging aquatic plants on the sudds (floating islands of vegetation) along the Nile within central Sudan (Holm et al., 1977). According to Chapman (1960), it is a widespread plant in oligotrophic, mesotrophic and some eutrophic reed wetlands and acts as an originator and stage of hydroseres. According to Haslam (1973) the common reed is a major nuisance in shallow drainages in the flat alluvial plains of the northern hemisphere.

In Egypt, Batanouny *et al.* (1991) identified three *P. australis* ecotypes: a hydrophytic ecotype, which lives on the flooded shores of the Nile and fresh water canals; a mesophytic ecotype, which lives on the levat-

ted Nile shores and wasteland in the Nile Delta; and a halophytic ecotype, which lives in salt marshes.

Economic importance and uses of *P. australis*

Current reed applications can be neatly classified as industrial, energy production, agricultural use, and water treatment.

Industrial uses

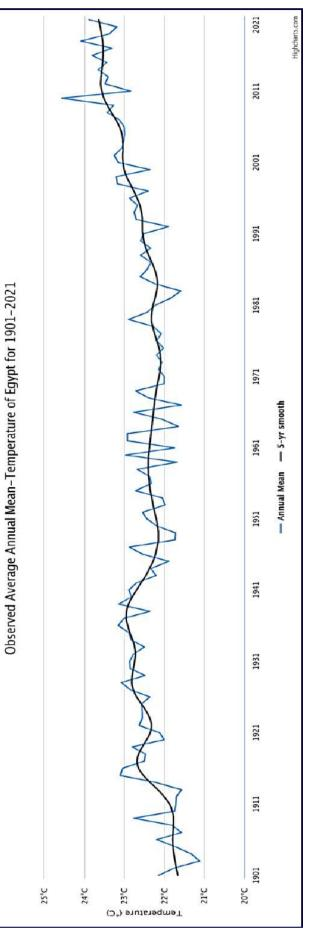
Reed is used in enormous quantities for thatching, papermaking, construction, insulation, and polymer synthesis. It is most famously used throughout Europe for roofs thatching. Until the late 1800s, the only roofing materials near the beach were reed and straw (Iital *et al.*, 2012). In Europe, reed stems gathered in the winter are used to build garden fences, floor, blinds and wall coverings, panels, and screens. They can be employed in a house's walls, floors, and ceilings.

Reeds provide cellulose and hemicellulose inwhich its cellulose could be utilised for semi-chemical and chemical pulps (Rodewald-Rudescu, 1958). Semi chemical pulp requires only the leaves, while papermaking can use all above-ground plant parts (Chivu, 1968a). P. australis has a high concentration of short fibres, making it ideal for paper manufacturing (Chivu, 1968b). For practically all purposes, paper with up to 30 percentage reed content is of acceptable quality(Chivu, 1968a; Hurter, 2001), whilst paper containing up to 80 percentage could be used as wrapping paper (Haslam, 2010). Reed and other biomass may be used to make bio-plastics. Its high ligno-cellulose content, like that of wood and bamboo, makes it suitable for the production of functional polymers such as stimuli-responsive polymers and biomimetic materials (FNR, 2012). Pulp, paper, and textiles are some of the other applications for cellulose. Lignin (22-23% extract) with pentosan (23-27% extract) (Holzmann and Wangelin, 2009).

Energy

Reed biomass can be burnt, biogased, or biofueled, and any length or diameter of stems or leaves can be used (Wichmann and Wichtmann, 2009; ELP and Ash, 2010). To create heat and power, simple burners and gasification power plants may burn winter-harvested *P. australis* with less moisture content. Harvesting in late winter (March-April) gives the lowest moisture content (15-20%) (Paist *et al.*, 2003; Komulainen *et al.*, 2008).

Reed can serve as an energy source in a biogas plant, primarily during the green summer period (May-October) when it exhibits high nutrient content. However, it is important to note that reed's biogas potential is reduced at the beginning of summer or fall due to its higher lignin concentration (Kask, 2011). Through anaerobic digestion, bacteria break down chopped reed and generate methane gas which can be utilized for heat and electricity production. Additionally, reed offers opportunities for biofuel manufacturing. It can be used to produce bioethanol, biodiesel, or biohydrogen as alternative fuels for automobiles (Wichmann and Wichtmann, 2009). Notably, unlike "first-generation" biofuels derived from food Global Warming and Phragmites australis Distribution in Egypt





crops, reed represents a second-generation biofuel sourced from non-food biomass or agricultural waste such as maize.With pre-treatment to remove the lignin seal and hemicellulose sheathing, reed cellulose (31.5% hemicellulose and 49.4% cellulose) yields glucose for the production of biofuel (Tutt and Olt, 2011).

Agriculture

The third most important application for reed biomass is agriculture. Reed has been utilised for millennia as a natural wetland plant for animal grazing and as a fodder plant. In Scandinavia, the Netherlands, and China, reed is still used to feed sheep, water buffalo, goats, cows, donkeys and cattle (Häkkinen, 2007; Thevs et al., 2007; Hansmann, 2008; Huhta, 2009; White, 2009). Ruminants prefer it because of its high nitrogen, potassium, and manganese levels (Baran et al., 2002). 13.31 Kg of reed has the same nutritional value as one Kg of oats (Rodewald-Rudescu, 1974). While its nutritional value is lower than that of other fodder plants, huge animals may consume shoots up to 50 -75 centimeters tall (Haslam, 2010). In rice growing, reed may manage soil (Thesiger, 1964). Exclusively summer-harvested reed has enough nut-rients to act as fertiliser (Hansson and Fredriksson, 2004), but harvesting it during summer eliminates nutrients from the biomass, perhaps causing oligo-trophication and lower biomass growth the following year.

Wastewater treatment

Wastewater treatment often uses artificial wetlands (Vymazal, 2010). Water flows through aquatic plant beds to remove non-point source pollution (primarily N and P) (Kusler and Kentula, 1990; Brix, 1994; Wild, 2001; Sarafraz et al., 2009). Reed beds purify water in two ways. The aerenchyma in intact reed stalks brings oxygen to the roots, which starts bacterial activity (Kronbergs et al., 2006). Phosphorus is removed via chemical adsorption and biological transformation, while Nitrogen is largely eliminated by denitrification, nitrification, ammonia volatilization, ammonification and cation exchange for ammonium (Sarafraz et al., 2009). Collecting above-ground biomass depletes the wetland of nutrients. The top part of the common reed plant stores nutrients until July or August, when they are back to the roots and sediment to be stored until the following growth season (Hansson and Fredriksson, 2004; Komulainen et al., 2008). Just 10-20% of August nutrients are retained by winter dead above-ground shoots (Graneli, 1990; Hedelin, 2001).

Because the concentrations of various heavy metals accumulated in wetland plants at the same areas and receive the same amounts of pollutants varied, *Phragmites australis* and *Cyprus papyrus* can be employed jointly in the treatment beds of artificial wetland systems for effective heavy metal removal (Dewedar *et al.*, 2018a).

Major drivers and Key Factors in Global Climate Change

Increases in soil salinity, atmospheric temperature, and atmospheric carbon dioxide have been seen as a result of excess heat in the climate system induced by the addition of greenhouse gases to the atmosphere, influencing seasonal rainfall conditions.

Recent study on plant invasion has offered P. australis as a model species (Meyerson et al., 2016; Packer et al., 2017). P. australis may offer insights into how other plant species may adapt to climate change due to its extremely variable morphological and physiological responses to interrelated global climate change elements (Eller and Brix, 2012; Mozdzer and Megonigal, 2012; Eller et al., 2014; Caplan et al., 2015). A number of interacting human-caused global change factors threaten tidal wetland ecosystems and the ecosystem services they provide. P. australis grows in 15-foot-tall dense clusters, altering both the structure and function of wetlands. As it becomes an increasingly dominant wetland species, it is crucial to comprehend its response to global change (Smithsonian Environmental Research Centre website https://serc.si.edu/). North American and European common reed exhibited contrasting interactions to the global climate change drivers (Eller et al., 2017). P. australis of other territories such as in Egypt has gotten little notice; consequently, their reactions to these drivers are not completely understood.

Salinity

Global sea level rise is endangering brackish saltmarshes and freshwater tidal wetlands with saltwater intrusion (Beckett et al., 2016). Moreover, areas with elevated salinity and elevated evaporation rates will grow more salty, while areas with decreased salinity and high precipitation rates will get fresher, increasing salinity extremes in wetlands worldwide (IPCC, 2014). Several models of climate change forecast an elevation in tropical storms and hurricanes, which might flood near-coastal ecosystems and bring salt into the environment (Bender et al., 2010; Knutson et al., 2010). As a result of shifting soil salinity regimes, coastal biotic communities are becoming increasingly salt resistant. In 2021, it was reported that common reed can survive in Burullus areas of Egypt with salinities as high as 65 % or as low as 22.5%; however, it has been reported that young plants of common reed can tolerate salinities as high as 35‰. Also, during 2010 it was discovered that young and old stand morphotypes varied in all biomass and morphometric variables in the near-shore lagoon of Burullus. At the northern sites, the density of younger stands was not connected with salinity levels, whereas the density of older stands rose considerably with higher salinity levels

Yang *et al.* (2014) studied the physiological interactions of *P. australis* to soil water content and NaCl salinity in the delta of Yellow River, China. According to the findings, the combined impacts of soil water and NaCl saltiness had a considerable effect on this species' light-saturated photosynthetic rate, intercellular CO₂ concentration, and stomatal conductance during light saturation. Stress resistance in the *P. australis* was connected to the preservation of a considerably higher water status and a higher potassium ions (K^+) content in the leaves. Water stress and NaCl salt stress both increased.

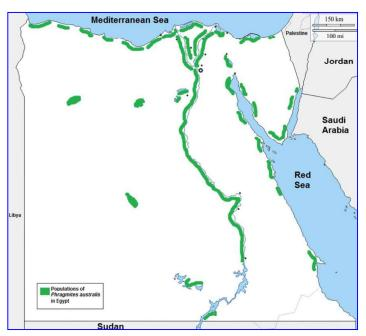


Figure (2): Map of Egypt showing distribution of Phragmites australis populations.

sodium ions (Na⁺) and proline content, and leaf proline concentration was strongly related to leaf Na⁺ content.

According to Heather et al. (2011) genotypic richness of *P. australis* was adversely linked with soil potassium content. Lexuan et al. (2012) discovered substantial negative relationships between the genetic diversity of P. australis and soil salinity. In a field study, Burdick et al. (2001) discovered a relationship between natural variability in soil salt levels over time and geography and the vigour and spread rates of P. australis. Despite the fact that canopy height was decreasing at all but two of the research sites, P. australis stands were spreading into salt marsh at a rate of 0.35 meter per year and increasing in cover (8 percent per year). The salinity of artificially controlled wetlands was lower (11- 16 ppt versus 19- 24 ppt in wild marshes), and one of these locations had fast P. australis growth.

P. australis was found to spread more slowly in areas with natural hydrology, shading out marsh species and possibly escaping salt stress by accessing natural sources of fresher water at various soil levels and seasons. Serag (1996) discovered that *P. australis* grows abundantly in non-saline environments, particularly along irrigation and drainages, in the north-eastern Delta of the river Nile. In salty settings, *P. australis* frequently recorded alongside halophytes such as *Arthrocnemum macrostachyum, Halocnemum strobilaceum,* and *Symphyotrichum squamatum* (Spreng.) G.L.Nesom.

It has been proposed that increased chlorophyllase activity reduces leaf chlorophyll concentration in response to a range of environmental stressors, including salt and floods (Mihailovic *et al.*, 1997). There were no appreciable differences in the total chlorophyll content in any of the studied habitats, with the exception of brackish water habitats along the northern the exception of brackish water habitats along the northern Nile Delta of Egypt, where the combined effects of hypoxia and salinity may have a detrimental effect on chlorophyll content. *P. australis*, on the other hand, has the capacity to maintain its chlorophyll content under stress conditions (Nada *et al.*, 2015). Hellings and Gallagher (1992) studied *Phragmites australis* in vitro for the impacts of salinity and flooding. The data suggest that controlling *P. australis* numbers in wetlands by managing water tables/flooding and salt levels.

*Temperature and CO*₂

The growth, development, and function of plants are influenced by changes in temperature and atmospheric CO_2 levels. Over recent years, there has been a significant shift from pre-industrial CO_2 levels of 280 parts per million to 390 parts per million (Barnola *et al.*, 1995; IPCC, 2007). Projections indicate that atmospheric CO_2 is expected to continue rising and reach 700 parts per million by the end of this century. Furthermore, it is anticipated that the global mean surface temperature will increase by approximately 0.6-4.8 degrees Celsius since the beginning of this century (IPCC, 2007). These changes in temperature and CO_2 levels have profound implications for plant growth and ecosystem dynamics.

Phragmites australis space expansion techniques in a harsh environment complimented classic cloning plant ecology hypotheses. Furthermore, the environmental factors that clonal plants in inland river wetlands are driven by were discovered, which is critical for the restoration and management of damaged wetlands in dry and semi-arid environments. Eller *et al.* (2017) studied the ecophysiology and ecology of significant common reed lineages, as well as their interactions to various kinds of global change. The key outcomes of the review were as follows: (1) *P*.



Fouad et al.,

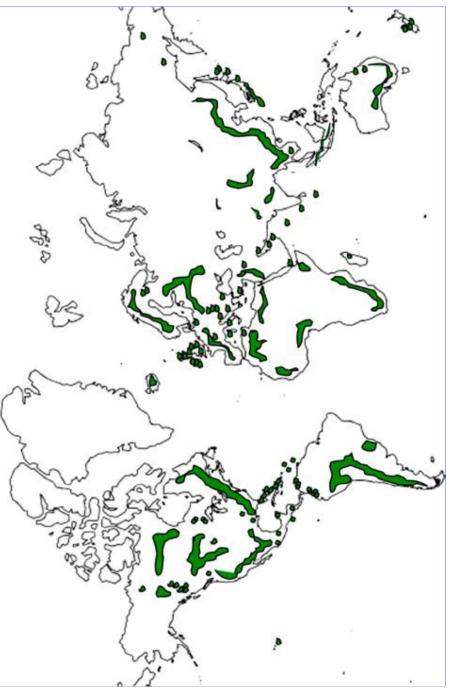


Figure (3): World map showing the distribution of *Phragmites anstralis* over the continents. Green strips show the global infestation of *Phragmites anstralis* (Srivastava et al., 2014).



Figure (4): Assessment of habitat variability and distribution patterns of *Phragmites australis* in Different ecological settings across Egypt: Insights from Field Surveys and Remote Sensing Data Analysis" (a) Saline soil habitat near to salt marshes, (b) At the edge of irrigation fresh water canal habitat, (c) Salt marsh habitat, (d) Habitat where plant roots are completely submerged inside water body, (e) Agricultural field habitat

australis lineages interact differentially to changes in climatic variables, such as temperature or atmospheric CO_2 , since they are well-adapted to their phylogeographic origin regions; (2) each lineage includes of populations with diverse genotypes that may exist in geographically dissimilar settings; and (3) The reactions to climatic changes on a global scale are determined by the phenotypic variation of functional and wellness features of a genotype. These trends suggest that the diverse *P. australis* lineages will be subject to strong selection pressure in the face of global change, which is expected to alter the distributions and interactions of co-occurring lineages as well as the genotypes within lineages.

In addition to a theoretical framework for using P. australis lineages to forecast plant responses to climate change generally and its effects, Eller et al. (2017) suggested that significant latitudinal clines within and between common reed lineages could be used to forecast plant responses to climate change specifically. Eller et al. (2012) also found that despite of the atmospheric Carbon dioxide content, a rise in temperature induced a rise in soil surface vegetation, suggesting that P. australis's vast distribution will endure in a warmer future. The soil surface production of the two P. australis clones under study, however, was shown to be relatively unaffected by a potential increase in atmospheric Carbon dioxide to 700 ppm, with most of their photosynthetic characteristics staying unchanged.

With enough nutrition, elevated CO₂, a photosynthetic resource, is predicted to increase plant growth (Poorter, 1993; Wolfe et al., 1998). Experiments provide inconclusive evidence (Ainsworth and Long, 2005; Rasse et al., 2005; Kirschbaum, 2011). Plant exposure over time to increased carbon dioxide levels has been found in certain experiments to boost growth and productivity (Wand et al., 1999), but not in others (Milla et al., 2006). Long-term CO₂ exposure may acclimatise leaf photosynthesis, reducing it. Lightsaturated photosynthesis and carbon absor-ption, on the other hand, are promoted by carbon need and growth capacity (Ainsworth et al., 2003; Tuba and Lichtenthaler, 2007). Yet, the effects of CO_2 on plant development are less apparent than the impacts of temperature (Ojala et al., 2002). The effects of Carbon dioxide and temperature on photosynthesis and respiration may cancel each other out, especially in C3 plants (Morison and Lawlor, 1999).

Phragmites australis demonstrates lineage-specific interactions with temperature levels, impacting its morphology, growth, and to some extent, photosynthetic features (Clevering *et al.*, 2001; Lessmann *et al.*, 2001; Eller and Brix, 2012; Eller *et al.*, 2014; Mozdzer *et al.*, 2016). In regions with warmer temperatures and longer day durations at lower latitudes, there are observed higher rates of common reed growth, particularly in terms of shoot height and length. Additionally, these regions exhibit increased rates of transpiration and photosynthesis (Haslam, 1975; Lissner *et al.*, 1999;

Zemlin *et al.*, 2000; Lessmann *et al.*, 2001; Karunaratne *et al.*, 2003; Mozdzer *et al.*, 2016).

Higher temperatures are necessary to stimulate development in lineages originating in lower latitudes, and when transplanted to higher latitudes, panicles emerge late or do not blossom at all (Brix, 1999; Karunaratne *et al.*, 2003; Lambertini *et al.*, 2012). Climate adaptation in the origin region has a substantial influence on plant species performance and plasticity (Bhattarai *et al.*, 2017a and b; Münzbergová *et al.*, 2017). As a result, *P. australis* from the MED lineage may be used to represent subtropical, Mediterranean and even tropical plant species, whereas *P. australis* from the EU-lineage can be used to model temperate species located at higher latitudes.

In a study done by Clevering *et al.* (2001) proposed a hypothesis suggesting that *Phragmites australis* has developed adaptations to synchronize its growth and development with seasonal environmental changes. They conducted investigations to explore these adaptations and found notable variations among *P. australis* populations regarding to: a. growing season duration, b. timing of blooming, and c. shape and biomass allocation. These findings hold significant implications for understanding the impact of global warming on population dynamics and functioning.

Concurrently, Lessmann et al. (2001) conducted a study examining the influence of climatic variations on photosynthetic interactions within four distinct populations of P. australis. The findings revealed remarkable phenotypic flexibility in the photosynthetic response to environmental changes across these genetically diverse populations. Notably, P. australis genotypes exhibited substantial levels of photosynthetic flexibility surpassing genetic variations observed in European populations. These results are discussed in relation to projections of global climate change, highlighting the implications for understanding and predicting plant responses to future climatic conditions. Researchers observed that temperature throughout the main growth phase had a large effect on shoot growth but a limited influence on the variance of morphological characteristics towards the conclusion of the growing season on the beaches of four separate lakes in Berlin and Brandenburg of Germany. This suggests that fast spring shoot elongation due to high temperatures did not always result in higher shoots at the conclusion of the growth season (Zemlin et al., 2000). To further investigate this phenomenon and its ecological implications, additional research is needed in Egypt to assess the direct effects of rising temperatures and CO₂ levels on the development and proliferation of P. australis (common reed).

DISCUSSION

Regional climate change, that has recently been identified as a critical component in global terrestrial ecosystem change, is particularly vulnerable to vegetation (Yang and Piao, 2006; Kelly *et al.*, 2011; Li et al., 2019). As a result of climate change, vegetation's reaction to various climate conditions varies drastically from one site to the next, particularly in dry and semiarid regions (Zhengchao et al., 2011; Zhang et al., 2013; Jin et al., 2014). Variations in the geographical and temporal distribution of vegetation indicate ecological features that are important for natural resource research and management. Genuinely global species like Phragmites australis (Cav.) Trin. ex Steud., have vast ranges high levels of genetic and phenotypic diversity, and may be found in a variety of environments, mostly wetlands. P. australis populations often have high levels of intraspecific variety, which may allow the species to adapt to and benefit from a fast changing climate (Jump and Peuelas, 2005; Kettenring et al., 2010, 2011).

Wetlands are one of the world's three basic ecosystems, and they are more vulnerable to climate change than some other terrestrial ecosystems (Johnson et al., 2016). Wetlands' ecological role aids in mitigating the detrimental consequences of climate change (Ma and Zhang, 2015; Moomaw et al., 2018). Wetlands have recently been identified as one of the largest unknowns in terms of material flux and the dynamics of elements in the context of climate change (IPCC, 2001; Paul et al., 2006). According to research, the global area covered by wetlands is rapidly shrinking as a result of climate change and human activities such as, urban expansion, land reclamation and aquaculture. Although many nations have set goals to restore the ecosystem, the downward trend is expected to continue (Leadley et al., 2014), and since data changes frequently, determining global trends is difficult (CBD, 2014). In wetland ecosystems, there are intricate interactions between the atmosphere, land, water and plants.

Elevation of major global driving factors generally was found to enhance the production continuity of common reed populations especially the young stands, those factors including the salinity increase, atmospheric CO_2 concentration up to 700 ppm over the short term, while in long term exposure some studies have discovered that long-term CO_2 exposure boosts plant growth and productivity, while others have not.

As an impact of the climate change within Egypt, soil salinity levels may be enhanced by sea level intrusion, increased evaporation rates of wetlands by the effect of elevated temperature and the waterlogged areas poor drainage (Arnous *et al.*, 2017), this may stimulate the spatial expansion of the *P. australis* populations throughout the Egyptian dry and wetlands preferred them against less salinity-tolerated species, except in a potassium rich soil it may has a negative impact on the genetic diversity and richness of the common reed.

Egypt's overall GHG emissions increased from 193.3 million tonnes of equivalent CO_2 in 2000 to 318.2 million tonnes of equivalence CO_2 in 2010. The energy, manufacturing, agricultural, and waste sectors contributed the most (Nakhla *et al.*, 2013). Egypt's

contribution to the world's emissions of greenhouse gases, on the other hand, is merely 0.57% (Selim, 2009; UNFCCC, 2010). According to the IPCC (2014), the global average surface temperature change for the period 2016- 2035 will likely be in the range of $0.3 \,^{\circ}$ C to $0.7 \,^{\circ}$ C by the mid-twentieth century; these records and predictions are consistent with the increased salinity deductions that stimulate the growth and invasion of *P. australis* populations over other less plastic species.

CONCLUSION

Phragmites australis is recognized as one of the most invasive plant species worldwide, exhibiting remarkable adaptability to various extreme conditions resulting from climate change. Unless effective adaptation and mitigation measures are implemented through collaborative efforts among nations, we may witness uncontrolled proliferation of common reed, posing significant threats to ecosystem goods and services. Therefore, it is crucial to expand research on the impact of P. australis invasion on local biodiversity in Egypt. Further research should focus on developing strategies for mitigating current populations in order to conserve biodiversity effectively. Additionally, there is a need to explore innovative techniques for sustainable utilization of common reed resources. By addressing these concerns, we can strike a balance between managing P. australis invasions and minimizing their negative ecological impacts while also harnessing its potential benefits in ways that promote sustainability and preserve biodiversity within Egypt's unique ecosystems.

REFERENCES

- AINSWORTH, E. A., DAVEY, P. A., HYMUS, G. J., OSBORNE, C. P., ROGERS, A., BLUM, H., and LONG, S. P. (2003). Is stimulation of leaf photosynthesis by elevated carbon dioxide concentration maintained in the long term? A test with *Lolium perenne* grown for 10 years at two nitrogen fertilization levels under Free Air CO₂ Enrichment (FACE). Plant, Cell & Environment, 26 (5), 705-714.
- AINSWORTH, E. A., & LONG, S. P. (2005). What have we learned from 15 years of free-air CO₂ enrichment (FACE)? A meta-analytic review of the responses of photosynthesis, canopy properties and plant production to rising CO₂. New phytologist, 165 (2), 351-372.
- ARNOUS, M. O., EL-RAYES, A. E., & HELMY, A. M. (2017). Land-use/land-cover change: a key to understanding land degradation and relating environmental impacts in Northwestern Sinai, Egypt. Environmental Earth Sciences, 76 (7): 1-21.
- BARAN, M., VÁRADYOVÁ, Z., KRÁÂMAR, S. and HEDBÁVN, J. (2002). The Common Reed (*Phra-gmites australis*) as a source of roughage in ruminant nutrition. Acta Veterinaria Brno, 71, 445–449

- BARNOLA, J. M., ANKLIN, M., PORCHERON, J., RAYNAUD, D., SCHWANDER, J., and STAUFFER, B. (1995). CO₂ evolution during the last *Phragmites australis* illennium as recorded by Antarctic and Greenland ice. Tellus B: Chemical and Physical Meteorology, 47 (1-2), 264-272.
- BATANOUNY, K.H., HASSAN, A.H. AND SAWAF, N.A. (1991). Ecotypes of *Phragmites australis* in Egypt. Proceeding International Conference: Plant Growth, Drought and Salinity in the Arab Region. pp 97-114.
- BATTERSON, T.R. AND HALL, D.W. (1984). Common reed, *Phragmites australis* (Cav.) Trin. ex Steudel. Aquatics 6 (2): 16-20.
- BECKETT, L. H., BALDWIN, A. H., & KEARNEY, M. S. (2016). Tidal marshes across a chesapeake bay subestuary are not keeping up with sea-level rise. PloS one, 11(7), e0159753.
- BENDER, M. A., KNUTSON, T. R., TULEYA, R. E., SIRUTIS, J. J., VECCHI, G. A., GARNER, S. T., & HELD, I. M. (2010). Modeled impact of anthropogenic warming on the frequency of intense Atlantic hurricanes. Science, 327 (5964), 454-458.
- BHATTARAI, G. P., MEYERSON, L. A., and CRONIN, J. T. (2017). Geographic variation in apparent competition between native and invasive *Phragmites australis*. Ecology, 98 (2), 349-358.
- BRISSON, J., PARADIS, É., and BELLAVANCE, M. È. (2008). Evidence of sexual reproduction in the invasive common reed (*Phragmites australis* subsp. *australis*; Poaceae) in eastern Canada: A possible consequence of global warming. Rhodora, 110 (942), 225-230.
- BRIX, H. (1994). Use of constructed wetlands in water pollution control: Historical development, present status, and future perspectives. Water Science Technology, 30 (8), 200–223.
- BRIX, H. (1999). The European research project on reed die-back and progression (Eureed). Limnologica 29, 5–10.
- BRIX, H., SORRELL, B. K., and LORENZEN, B. (2001). Are *Phragmites*-dominated wetlands a net source or net sink of greenhouse gases?. Aquatic Botany, 69 (2-4), 313-324.
- BURDICK, D. M., BUCHSBAUM, R., and HOLT, E. (2001). Variation in soil salinity associated with expansion of *Phragmites australis* in salt marshes. Environmental and Experimental Botany, 46 (3): 247-261.
- CAPLAN, J. S., HAGER, R. N., MEGONIGAL, J. P., and MOZDZER, T. J. (2015). Global change acelerates carbon assimilation by a wetland ecosystem engineer. Environmental Research Letters, 10 (11), 115006.
- CBD (Secretarial of the Convention on biological diversity), (2014). Global biodiversity outlook 4. secretarial of the convention on biological diversity, montréal, 155 pp.
- CHAMBERS, R. M., MEYERSON, L. A., and SALT-ONSTALL, K. (1999). Expansion of *Phragmites*

australis into tidal wetlands of North America. Aquatic botany, 64 (3-4): 261-273.

- CHAPMAN, V. J. (1960). Salt marshes and salt deserts of the world. London and New York, 213-214.
- CHAPMAN, D. S., HAYNES, T., BEAL, S., ESSL, F., and BULLOCK, J. M. (2014). Phenology predicts the native and invasive range limits of common ragweed. Global change biology, 20 (1), 192-202.
- CHIVU, I.A. (1968A). The use of reeds as raw material for pulp and paper production. In: FAO (ed.) Pulp and Paper Development in Africa and the Near East, Vol. 2, Food and Agriculture Organization of the United Nations, Rome, 227–289.
- CHIVU, I.A. (1968B). Practical experiment in the cropping of reeds for the manufacture of pulp and paper economic results. In: FAO (ed.) Pulp and Paper Development in Africa and the Near East, Vol. 2, Food and Agriculture Organization of the United Nations, Rome, 877–899.
- CLEVERING, O. A., BRIX, H., and LUKAVSKÁ, J. (2001). Geographic variation in growth responses in *Phragmites australis*. Aquatic Botany, 69 (2-4), 89-108.
- CLIMATE CHANGE KNOWLEDGE PORTAL OF THE WORLD BANK, https://climateknow-ledgeportal.worldbank.org/country/egypt/climate-datahistorical, accessed on March 1st, 2022.
- DEWEDAR, A., KHAFAGI, I., ABU-SEADAH, A., and RASHAD, A. E. D. (2018). Comparative efficiency of *Cyperus papyrus* and *Phragmites australis* for bioaccumulation of heavy metals. Catrina: The International Journal of Environmental Sciences, 1 (2), 37-42.
- DEWEDAR, A., KHAFAGI, I., ABDULLA, H., and ABD-EL KAREEM, M. (2018). Effectiveness of shortdeep treatment beds for biological management of domestic wastewater. Catrina: The International Journal of Environmental Sciences, 1 (2), 21-30.
- EL-BANA, M. I., NIJS, I., and KHEDR, A. H. A. (2003). The importance of phytogenic mounds (Nebkhas) for restoration of arid degraded range-lands in Northern Sinai. Restoration Ecology, 11 (3): 317-324.
- ELLER, F., and BRIX, H. (2012). Different genotypes of *Phragmites australis* show distinct phenotypic plasticity in response to nutrient availability and temperature. Aquatic Botany, 103, 89-97.
- ELLER, F., LAMBERTINI, C., NGUYEN, L. X., & BRIX, H. (2014). Increased invasive potential of non-native *Phragmites australis*: elevated CO₂ and temperature alleviate salinity effects on photos-ynthesis and growth. Global Change Biology, 20 (2): 531-543.
- ELLER, F., SKÁLOVÁ, H., CAPLAN, J. S., BHA-TTARAI, G. P., BURGER, M. K., CRONIN, J. T., and BRIX, H. (2017). Cosmopolitan species as models for ecophysiological responses to global change: the common reed *Phragmites australis*. Fro-ntiers in Plant Science, 8:1833.
- ELP and ASH, N. (2010). New Opportunities for the Sustainable Management of Fens: Reed Pelleting, Composting and the Productive Use of Fen Harvests. Final Report, Ecology, Land and People (ELP) for the Broads Authority, Norwich, UK, 66 pp.

- FÉR, T., & HROUDOVA, Z. (2009). Genetic diversity and dispersal of *Phragmites australis* in a small river system. Aquatic Botany, 90(2), 165-171.
- FNR (2012A). Dämmstoffe aus nachwachsenden Rohstoffen (Insulation from Renewable Resources).
- Fachagentur für nachwachsende Rohstoffe (FNR), Gülzow-Prüzen, Germany, 72 pp.
- GRANELI, W. (1990). Standing crop and mineral content of reed, *Phragmites australis*, in Sweden Management of reed stands to maximize harvestable biomass. Folia Geobotanica, 25 (3), 291–302.
- HÄKKINEN, J. (2007). Traditional use of reed. In: Ikonen, I. & Hagelberg, E. (eds.) Read Up On Reed!, Southwest Finland Regional Environment Centre, Turku, Finland, 62–72.
- HANSMANN, P. (2008). "They Call Them Golden Sticks"- Socio-economic Explorations Around the Commodity of Reed. Master thesis, Wageningen University, The Netherlands. Pp. 112.
- HANSSON, P.A. and FREDRIKSSON, H. (2004). Use of summer harvested common reed (*Phragmites australis*) as nutrient source for organic crop production in Sweden. Agriculture, Ecosystems and Environment, 102 (3), 365–375.
- HASLAM, S. M. (1972). Biological flora of the British Isles; Phragmites communis Journal of Ecology 60 (1): 585-610.
- HASLAM, S. M. (1975). The performance of Phragmites communis Trin. in relation to temperature. Annals of Botany, 39 (4), 883-888.
- HASLAM, S.M. (2010). A Book of Reed: (*Phragmites australis* (Cav.) Trin. ex Steudel, Formerly Phragmites communis Trin.). Forrest Text, Cardigan, GB, 254 pp.
- HEATHER K., JENNIFER P., JASON S. & JOANNA R.F. (2011). Long-distance dispersal and high genetic diversity are implicated in the invasive spread of the common reed, *Phragmites australis* (Poaceae), in northeastern North America. American Journal of Botany, 98: 1180–1190.
- HEDELIN, B. (2001). The Effect of Reed Harvesting on the Phosphorus Budget of Lake Wuliangsuhai, P.R. of China. Master thesis, Royal Institute of Technology (KTH), Stockholm, Sweden.
- HELLINGS, S. E., & GALLAGHER, J. L. (1992). The effects of salinity and flooding on *Phragmites australis*. Journal of Applied Ecology, 41-49.
- HOLM, L. G., PLUCKNETT, D. L., PANCHO, J. V., and HERBERGER, J. P. (1977). The world's worst weeds: Distribution and biology. Univ. Press of Hawaii, Honolulu. The world's worst weeds: Distribution and biology. Univ. Press of Hawaii, Honolulu. Ch. 59, pp. 373-378.
- HOLZMANN, G. & WANGELIN, M. (2009). Natürliche und pflanzliche Baustoffe: Rohstoff-Bauphysik-Konstruktion (Natural and Plant Construction Materials: Raw Materials-Building Physics-Construction), Vieweg and Teubner, Wiesbaden, 225 pp.
- Houghton, J. T., Ding, Y., Griggs, D. J., Noguer, M., van der Linden, P. J., Dai, X., MASKELL, K. AND JOHNSON, C. A. (2001). IPCC: Climate Change

2001: The Scientific Basis. Contribution of Working Group I to the Third Assessment Report of the Intergovernmental Panel on Climate Change. Cambridge University Press, Cambridge, United

- Kingdom and New York, NY, USA, pp. 881. HUHTA, A. (2009). Decorative or Outrageous - The significance of the Common Reed (*Phragmites australis*) on water quality. Comments from Turku
- University of Applied Sciences, 48, 1–33. HURTER, R.W. (2001). Nonwood Plant Fiber Characteristics. TAPPI 1997 Nonwood Fibers Short Course Notes. Online at: http://www.hurter consult.com.
- IITAL, A., KLÕGA, M., KASK, Ü., VORONOVA, V. & CAHILL, B. (2012). Reed harvesting. In: SchultzZehden, A. & Matczak, M. (eds.) Compendium: An Assessment of Innovative and Sustainable Uses of Baltic Marine Resources, Maritime Institute in Gdansk, Gdansk, 103–124.
- JIN, X. M., GUO, R. H., ZHANG, Q., ZHOU, Y. X., ZHANG, D. R., & YANG, Z. (2014). Response of vegetation pattern to different landform and watertable depth in Hailiutu River basin, Northwestern China. Environmental earth sciences, 71 (11): 4889-4898.
- JOHNSON, W. C., & POIANI, K. A. (2016). Climate change effects on prairie pothole wetlands: findings from a twenty-five year numerical modeling project. Wetlands, 36 (Suppl 2), 273-285.
- JUMP, A. S., & PEÑUELAS, J. (2005). Running to stand still: adaptation and the response of plants to rapid climate change. Ecology letters, 8 (9), 1010-1020.
- KARUNARATNE, S., ASAEDA, T., & YUTANI, K. (2003). Growth performance of *Phragmites australis* in Japan: influence of geographic gradient. Environmental and Experimental Botany, 50 (1), 51-66.
- KASK, Ü. (2011). Reed as bio-energy: opportunities to use it in boiler-houses and as biogas source. Seminar Reed for Bio-energy and Construction, 11.03.2011, Piikiö/Kaarina, Finland. Online at: http://www.roostik.ee/ettekanded/Ulo%20Kask_11.3.2011_Reed Seminar Tuorla.pdf.
- KELLY, M., TUXEN, K. A., & STRALBERG, D. (2011). Mapping changes to vegetation pattern in a restoring wetland: Finding pattern metrics that are consistent across spatial scale and time. Ecological Indicators, 11 (2): 263-273.
- KETTENRING, K. M., MCCORMICK, M. K., BARON, H. M., & WHIGHAM, D. F. (2010). *Phragmites australis* (common reed) invasion in the Rhode River subestuary of the Chesapeake Bay: disentangling the effects of foliar nutrients, genetic diversity, patch size, and seed viability. Estuaries and Coasts, 33, 118-126.
- KETTENRING, K. M., MCCORMICK, M. K., BARON, H. M., & WHIGHAM, D. F. (2011). Mechanisms of *Phragmites australis* invasion: feedbacks among genetic diversity, nutrients, and sexual reproduction. Journal of Applied Ecology, 48 (5), 1305-1313.

- KETTENRING, K. M., & MOCK, K. E. (2012). Genetic diversity, reproductive mode, and dispersal differ between the cryptic invader, *Phragmites australis*, and its native conspecific. Biological Invasions, 14, 2489-2504.
- KHEDR, A. A. (1989). Ecological studies on Lake Manzala, Egypt. M. Sc, Faculty of Science, Mansoura University, Mansoura. pp. 253.
- KHEDR, A. H., & LOVETT-DOUST, J. (2000). Determinants of floristic diversity and vegetation composition on the islands of Lake Burollos, Egypt. Applied Vegetation Science, 3 (2): 147-156.
- KIRSCHBAUM, M. U. (2011). Does enhanced photosynthesis enhance growth? Lessons learned from CO_2 enrichment studies. Plant physiology, 155 (1), 117-124.
- KNUTSON, T. R., MCBRIDE, J. L., CHAN, J., EMANUEL, K., HOLLAND, G., LANDSEA, C., and SUGI, M. (2010). Tropical cyclones and climate change. Nature geoscience, 3 (3), 157-163.
- KOMULAINEN, M., SIMI, P., HAGELBERG, E., IKONEN, I. & LYYTINEN, S. (2008). Reed Energy
 Possibilities of Using the Common Reed for Energy Generation in Southern Finland. Reports from Turku University of Applied Sciences, 67, 81 pp. Online at: http://julkaisut.turkuamk.fi/isbn 9789522160355.pdf.
- KOMULAINEN, M., SIMI, P., HAGELBERG, E., IKONEN, I. & LYYTINEN, S. (2008). Reed Energy
 Possibilities of Using the Common Reed for Energy Generation in Southern Finland. Reports from Turku University of Applied Sciences, 67, 81 pp. Online at: http://julkaisut.turkuamk.fi/isbn 9789522160355.pdf.
- KRONBERGS, E., KAKTIS, A., SMITS, M., & NULLE, I. (2006). Biomass condition for solid biofuel compositions. In: Barz, M. & Ahlhaus, M. (eds.) Use of Bioenergy in the Baltic Sea Region, Proceedings 2nd International Baltic Bioenergy Conference, 02–04 November 2006, Fachhochschule Stralsund, Germany, 83–92.
- KUSLER, J.A. & KENTULA, M.E. (EDS.) (1990). Wetland Creation and Restoration: The Status of the Science. Island Press, Washington DC, 616 pp.
- LAMBERTINI, C., GUSTAFSSON, M. H. G., FRYDENBERG, J., LISSNER, J., SPERANZA, M., & BRIX, H. (2006). A phylogeographic study of the cosmopolitan genus Phragmites (Poaceae) based on AFLPs. Plant Systematics and Evolution, 258, 161-182.
- LAMBERTINI, C., MENDELSSOHN, I. A., GUSTAFSSON, M. H., OLESEN, B., RIIS, T., SORRELL, B. K., & BRIX, H. (2012). Tracing the origin of Gulf Coast Phragmites (Poaceae): A story of long-distance dispersal and hybridization. American Journal of Botany, 99 (3), 538-551.
- LEADLEY, P. W., KRUG, C. B., ALKEMADE, R., PEREIRA, H. M., SUMAILA, U. R., WALPOLE, M., and MUMBY, P. J. (2014). Progress towards the Aichi Biodiversity Targets: An assessment of biodiversity trends, policy scenarios and key actions.

Secretariat of the Convention on Biological Diversity. pp. 488.

- LESSMANN, J. M., BRIX, H., BAUER, V., CLEVERING, O. A., & COMÍN, F. A. (2001). Effect of climatic gradients on the photosynthetic responses of four *Phragmites australis* populations. Aquatic Botany, 69 (2-4), 109-126.
- LEXUAN G., SHAOQING T., LIQIONG Z., MING N., ZHU Z., BO L. & YANG J. (2012). Spatial Genetic Structure in Natural Populations of *Phragmites australis* in a Mosaic of Saline Habitats in the Yellow River Delta, China. PLoS ONE 7 (8): e43334. doi:10.1371/journal.pone.0043334
- LI, G., JIANG, C., CHENG, T., & BAI, J. (2019). Grazing alters the phenology of alpine steppe by changing the surface physical environment on the northeast Qinghai-Tibet Plateau, China. Journal of environmental management, vol. 248, 109257: 100-107.
- LISSNER, J., SCHIERUP, H. H., COMÍN, F. A., & ASTORGA, V. (1999). Effect of climate on the salt tolerance of two *Phragmites australis* populations. I. Growth, inorganic solutes, nitrogen relations and osmoregulation. Aquatic Botany, 64 (3-4), 317-333.
- MA, Z. W., & ZHANG, M. X. (2015). Prospective on development trends of international wetland conservation and management from the 12th Meeting of the Conference of the Parties of the Convention on Wetlands. Wetland Sci., 13: 523-527.
- MEEHL, G. A., HU, A., TEBALDI, C., ARBLASTER, J. M., WASHINGTON, W. M., TENG, H., and WHITE III, J. B. (2012). Relative outcomes of climate change mitigation related to global temperature versus sea-level rise. Nature Climate Change, 2 (8), 576-580.
- MEYERSON, L. A., SALTONSTALL, K., WIND-HAM, L., KIVIAT, E., and FINDLAY, S. (2000). A comparison of *Phragmites australis* in freshwater and brackish marsh environments in North America. Wetlands Ecology and Management, 8, 89-103.
- MEYERSON, L. A., LAMBERTINI, C., MCCO-RMICK, M. K., & WHIGHAM, D. F. (2012). Hybridization of common reed in North America? The answer is blowing in the wind. AoB plants, 2012.
- MEYERSON, L. A., CRONIN, J. T., & PYSEK, P. (2016). *Phragmites australis* as a model organism for studying plant invasions. Biological Invasions, 18, 2421-2431.
- MIHAILOVIĆ, N., LAZAREVIĆ, M., DŽELE-TOVIĆ, Z., VUČKOVIĆ, M., & ĐURĐEVIĆ, M. (1997). Chlorophyllase activity in wheat, *Triticum aestivum* L. leaves during drought and its dependence on the nitrogen ion form applied. Plant Science, 129 (2), 141-146.
- MILLA, R., CORNELISSEN, J. H., VAN LOGT-ESTIJN, R. S., TOET, S., and AERTS, R. (2006). Vascular plant responses to elevated CO₂ in a temperate lowland *Sphagnum peatland*. Plant Ecology, 182, 13-24.
- MOOMAW, W. R., CHMURA, G. L., DAVIES, G. T., FINLAYSON, C. M., MIDDLETON, B. A., NAT-

ALI, S. M., and SUTTON-GRIER, A. E. (2018). Wetlands in a changing climate: science, policy and management. Wetlands, 38 (2): 183-205.

- MORISON, J. I. L., & LAWLOR, D. W. (1999). Interactions between increasing CO₂ concentration and temperature on plant growth. Plant, Cell & Environment, 22 (6), 659-682.
- MOZDZER, T. J., & MEGONIGAL, J. P. (2012). Jack-and-master trait responses to elevated CO_2 and N: a comparison of native and introduced *Phragmites australis*. PLoS One, 7(10), e42794.
- MOZDZER, T. J., LANGLEY, J. A., MUELLER, P., and MEGONIGAL, J. P. (2016). Deep rooting and global change facilitate spread of invasive grass. Biological Invasions, 18, 2619-2631.
- MUNGUÍA-ROSAS, M. A., OLLERTON, J., PARRA-TABLA, V., and DE-NOVA, J. A. (2011). Meta-analysis of phenotypic selection on flowering phenology suggests that early flowering plants are favoured. Ecology letters, 14 (5), 511-521.
- MUNZBERGOVA, Z., V. HADINCOVA, H. SKAL-OVA, V. VANDVIK & S. BONSER. (2017). Genetic differentiation and plasticity interact along temperature and precipitation gradients to determine plant performance under climate change. Journal of Ecology 105 (5): 1358–1373.
- NADA, R. M., KHEDR, A. H. A., SERAG, M. S., & EL-NAGAR, N. A. (2015). Growth, photosynthesis and stress-inducible genes of *Phragmites australis* (Cav.) Trin. ex Steudel from different habitats. Aquatic Botany, 124, 54-62.
- NAKHLA, D. A., HASSAN, M. G., and EL HAGG-AR, S. (2013). Impact of biomass in Egypt on climate change, Natural Science, Vol.5, No.6, 678-684.
- OJALA, A., KANKAALA, P., & TULONEN, T. (2002). Growth response of Equisetum fluviatile to elevated CO₂ and temperature. Environmental and Experimental Botany, 47 (2), 157-171.
- PACHAURI, R.K & REISINGER, A. (2007). IPCC: Climate Change 2007: Synthesis Report. Contribution of Working Groups I, II and III to the Fourth Assessment Report of the Intergovernmental Panel on Climate Change. Pp.104. Available at http://www.ip-cc.ch/ipccreports/ar4-syr.htm
- PACHAURI, R. K., ALLEN, M. R., BARROS, V. R., BROOME, J., CRAMER, W., CHRIST, R., and VAN YPSERLE, J. P. (2014). Climate change 2014: synthesis report. Contribution of Working Groups I, II and III to the fifth assessment report of the Intergovernmental Panel on Climate Change (p. 151). IPCC.
- PACKER, J. G., MEYERSON, L. A., SKÁLOVÁ, H., PYŠEK, P., and KUEFFER, C. (2017). Biological flora of the British Isles: *Phragmites australis*. Journal of Ecology, 105 (4), 1123-1162.
- PAIST, A., KASK, Ü. and KASK, L. (2003). Composition of reed mineral matter and its behaviour at combustion. Poster, Reed Seminar, 21–22 August 2003, Salo, Sininen Talo, Finland. Online at: http://www.pilliroog.ee/Poster.pdf

- PAUL, S., KÜSEL, K., & ALEWELL, C. (2006). Reduction processes in forest wetlands: tracking down heterogeneity of source/sink functions with a combination of methods. Soil Biology and Biochemistry, 38 (5): 1028-1039.
- POORTER, H. (1993). Interspecific variation in the growth response of plants to an elevated ambient CO_2 concentration. CO_2 and biosphere, 77-98.
- POST, E. (2013). Ecology of climate change. In Ecology of Climate Change. Princeton University Press. (p. 121).
- RASSE, D. P., PERESTA, G., & DRAKE, B. G. (2005). Seventeen years of elevated CO₂ exposure in a Chesapeake Bay Wetland: sustained but contrasting responses of plant growth and CO₂ uptake. Global Change Biology, 11 (3), 369-377.
- RODEWALD-RUDESCU, L. (1958). Schilfrohr und Fischkultur im Donaudelta (Reed stalk and fish culture in the Danube Delta). Archiv für Hydrobiologie, 54 (3), 303–339.
- RODEWALD-RUDESCU, L. (1974). Das Schilfrohr Phragmites communis Trinius (The Reed Stalk Phragmites communis Trinius). Die Binnengewässer (Inland Waters), Vol. XXVII, E. Schweizerbart'sche Verlagsbuchhandlung (Nägele u. Obermiller), Stuttgart, 302 pp.
- SALTONSTALL, K. (2002). Cryptic invasion by a non-native genotype of the common reed, *Phragmites australis*, into North America. Proceedings of the National Academy of Sciences, 99 (4): 2445-2449.
- SARAFRAZ, S., MOHAMMAD, T.A., NORR, M.J. & LAIGHT, A. (2009). Wastewater treatment using horizontal subsurface flow constructed wetland. American Journal of Environmental Sciences, 5 (1), 99-105. Online at: http://www.scipub.org/ fulltext-/ajes/ajes5199-105.pdf.
- SELIM, T.H. (2009). Egypt's carbon emissions and the kyoto protocol. Egypt, energy and the environment. Adonis and Abbey Ltd. pp. 21.
- SERAG, M. S. (1996). Ecology and biomass of *Phragmites australis* (Cav.) Trin. Ex. Steud. in the north-eastern region of the Nile Delta, Egypt. Ecoscience, 3 (4): 473-482.
- SHARROCK, S., OLDFIELD, S. AND WILSON, O. (2014). Plant Conservation Report 2014: A review of progress in implementation of the Global Strategy for Plant Conservation 2011-2020. Secretariat of the Convention on Biological Diversity, Montréal, Canada and Botanic Gardens Conservation International, Richmond, UK. Technical Series No. 81, pp. 56.
- SMITHSONIAN ENVIRONMENTAL RESEARCH CENTRE WEBSITE, https://serc.si.edu/ accessed on December 24th, 2022.
- SOLOMON, S., QIN, D., MANNING, M., AVERYT, K., and MARQUIS, M. (EDS.). (2007). Climate change 2007-the physical science basis: Working group I contribution to the fourth assessment report of the IPCC (Vol. 4). Cambridge university press.

- SPRINGATE, D. A., & KOVER, P. X. (2014). Plant responses to elevated temperatures: a field study on phenological sensitivity and fitness responses to simulated climate warming. Global Change Biology, 20 (2), 456-465.
- SRIVASTAVA, J., KALRA, S. J., and NARAIAN, R. (2014). Environmental perspectives of *Phragmites australis* (Cav.) Trin. Ex. Steudel. Applied Water Science, 4 (3), 193-202.
- TACKHOLM, V., & BOULOS, L. (1974). Students' flora of Egypt. pp. 221.
- THESIGER, W. (1964). The Marsh Arabs. Penguin Books, Harmondsworth, Middlesex, England. Pp. 231.
- THEVS, N., ZERBE, S., GAHLERT, E., MIJIT, M. and SUCCOW, M. (2007). Productivity of reed (*Phragmites australis* Trin. ex Steud.) in continental-arid NW China in relation to soil, groundwater, and land-use. Journal of Applied Botany and Food Quality, 81 (1), 62–68.
- THUILLER, W., LAVOREL, S., ARAÚJO, M. B., SYKES, M. T., and PRENTICE, I. C. (2005). Climate change threats to plant diversity in Europe. Proceedings of the National Academy of Sciences, 102 (23), 8245-8250.
- TUBA, Z., and LICHTENTHALER, H. K. (2007). Long-term acclimation of plants to elevated CO_2 and its interaction with stresses. Annals of the New York Academy of Sciences, 1113 (1), 135-146.
- TUTT, M. and OLT, J. (2011). Suitability of various plant species for bioethanol production. Agronomy Research Biosystem Engineering, Special Issue 1, 261–267.
- UNITED NATIONS FRAMEWORK CONVENTION ON CLIMATE CHANGE. (2010). Egypt second national communication.
- VISSER, M. E. (2016). Interactions of climate change and species. Nature, 535 (7611), 236-237.
- VYMAZAL, J. (2010). Constructed wetlands for wastewater treatment. Water, 2, 530–549. Online at: http://www.mdpi.com/2073-4441/2/3/530/pdf.
- WAND, S. J., MIDGLEY, G. F., JONES, M. H., & CURTIS, P. S. (1999). Responses of wild C4 and C3 grass (Poaceae) species to elevated atmospheric CO₂ concentration: a meta-analytic test of current theories and perceptions. Global Change Biology, 5 (6), 723-741.
- WARREN, R., PRICE, J., FISCHLIN, A., DE LANA-VA SANTOS, S., and MIDGLEY, G. (2011).

Increasing impacts of climate change upon ecosy-

- stems with increasing global mean temperature rise. Climatic Change, 106, 141-177.
- WHITE, G. (2009). The Future of Reedbed Management. Information and Advice Note, Version 7, July 2009, RSPB, Sandy, 11 pp. Online at: http://www.rspb.org.uk/Images/Reedbed_manag ement tcm9-255077.pdf.
- WICHMANN, S. & WICHTMANN, W. (2009). Bericht zum Forschungs- und Entwicklungsprojekt Energiebiomasse aus Niedermooren (ENIM) (Report on the Research and Development Project Energy Biomass from Fens). Institut für Dauerhaft Umweltgerechte Entwicklung der Naturräume der Erde (DUENE), Greifswald, Germany, 190 pp.
- WILD, U. (2001). Cultivation of Typha spp. in constructed wetlands for peatland restoration. Ecological Engineering, 17 (1), 49–54.
- WOLFE, D. W., GIFFORD, R. M., HILBERT, D., and LUO, Y. (1998). Integration of photosynthetic acclimation to CO₂ at the whole-plant level. Global Change Biology, 4 (8), 879-893.
- YANG, Y. H., & PIAO, S. L. (2006). Variations in grassland vegetation cover in relation to climatic factors on the Tibetan Plateau. Chinese Journal of Plant Ecology, 30 (1): 1-8.
- YANG, Z., XIE, T., & LIU, Q. (2014). Physiological responses of *Phragmites australis* to the combined effects of water and salinity stress. Ecohydrology, 7 (2): 420-426.
- ZAHRAN, M. A. & WILLIS, A. J. (ED.) (1992). The Vegetation of Egypt. Chapman and Hall, London. Vol.2. pp. 437.
- ZEMLIN, R., KÜHL, H., & KOHL, J. G. (2000). Effects of seasonal temperature on shoot growth dynamics and shoot morphology of common reed (*Phragmites australis*). Wetlands Ecology and Management, 8 (6), 447.
- ZHANG, X. Z., ZHENG, J. Y., HE, F. N., & DAI, J.
 H. (2013). Spatial differences of variations in autumn fractional vegetation coverage in eastern China during 1982–2006. J Nat Res, 28 (I): 28-37.
- ZHENGCHAO, R., HUAZHONG, Z., HUA, S., & XIAONI, L. (2011). Spatio-temporal distribution pattern of vegetation net primary productivity and its response to climate change in Buryatiya Republic, Russia. Journal of Resources and Ecology, 2 (3): 257-265.

تأثير التغير المناخي على انتشار نبات البوص في مصر

أحمد محمد مقود 1.2 - عبد الرؤوف عبد الرحمن مصطفى 2 - محمد سعد زغلول 2 - محمد عثمان عرنوس 3

¹شركة السويس للزيت (سوكو) - الجيزة - مصر 2 قسم النبات والميكروبيولوجي - كلية العلوم - جامعة قناة السويس - الاسماعيلية - مصر 3-قسم الجيولوجيا - كلية العلوم - جامعة قناة السويس - الاسماعيلية - مصر

الملخص العربسى

يعد تغير المناخ مصدر قلق عالمي بالغ الأهمية يؤثر على كل جانب من جوانب الوجود وجميع الكائنات الحية. أثارت دراسة آثار تغير المناخ على الأنواع الغازية اهتمام الباحثين في جميع أنحاء العالم بسبب التداعيات المحتملة على التنوع البيولوجي وحماية الأنواع المعرضة للخطر. ويعتبر نبات البوص أحد أهم الأنواع الغازية الذين يتمتعون بدرجة عالية من التحمل لتأثيرات تغير المناخ ، وخاصة زيادة الملوحة ودرجة الحرارة وثاني أكسيد الكربون في الغلاف الجوي ، مما قد يغير النظم البيئية المحيطة ، وقد يؤدي انتشاره غير المناخ ، وخاصة زيادة الملوحة ودرجة الحرارة وثاني أكسيد الكربون في الغلاف الجوي ، مما قد يغير النظم البيئية المحيطة ، وقد يؤدي انتشاره غير المناخ ، وخاصة زيادة الملوحة ودرجة الحرارة وثاني أكسيد الكربون في الغلاف البوص إدارة مستدامة لجني معظم فوائده دون الإضرار بالبيئة ، الأمر الذي يتطلب فهماً شاملاً لسلوكه في مواجهة تغير المناخ. تهدف مقالة المراجعة التالية إلى التحقيق في استدامة لجني معظم فوائده دون الإضرار بالبيئة ، الأمر الذي يتطلب فهماً شاملاً لسلوكه في مواجهة تغير إلى التحقيق في استجابة نبات البوص لعوامل تغير المناخ الهامة بما في ذلك الملوحة ودرجة الحرارة وثاني ألعلاف الجوي في مصر ، بالإضافة إلى تسليط الضوء على حلول إعدة التأهيل. لذلك ، من المتوقع أن تستمر أعداد نبات البوص في النمو في الغلاف في مصر ، مما يستلزم مزيدًا من إجراءات التخيف من قبل الحكومة والأوساط الأكاديمية والمواحق الرئيسية الحالية لتغير المناخ في مصر ، مما يستلزم مزيدًا من إجراءات التخفيف والتكيف من قبل الحكومة والأوساط الأكاديمية والمجتمع.