

Scientific Journal of Agricultural Sciences

Print (ISSN 2535-1796) / Online (ISSN 2535-180X)



Evaluation of Growth, Fruit Yield, Volatile Oil Productivity and Chemical Constituents of Coriander under Different Rates of Phosphorus Fertilization and Biomagic

Mohammed A.I. Abdelkader¹, Walid S. Nosir¹ and Asem A. S. A. Hassan²

¹Hort. Dept. (Floriculture), Agric. Fac., Zagazig University, Egypt. ²Hort. Dept. (Olericulture), Agric. Fac., Zagazig University, Egypt.

ABSTRACT

Citation: Mohammed A.I. Abdelkader, Walid S. Nosir and Asem A. S. A. Hassan (2023). Evaluation of Growth, Fruit Yield, Volatile Oil Productivity and Chemical Constituents of Coriander under Different Rates of Phosphorus Fertilization and Biomagic. Scientific Journal of Agricultural Sciences, 5 (4):1-13. https://doi.org/10.21608/sjas.202 3.236123.1341.

Publisher :

Beni-Suef University, Faculty of Agriculture

Received: 12 / 9 / 2023 **Accepted:** 17 / 10 / 2023

Corresponding author:

Mohammed Ahmed Ibrahim Abdelkader Email: mohammedahmed1980@yahoo. com https://orcid.org/0000-0001-7211-7820

This is an open access article licensed under



A field experiment was done at privet Farm in Taha El-Marg Village, Diarb Nigm District, Sharkia Governorate, Egypt during the 2021/2022 and 2022/2023 seasons. Thus, to evaluate the influence of various phosphorus fertilization rates (0.0, 15.5, 31.0 and 46.5 kg P_2O_5 / feddan), biomagic rates (0.0, 3, 5 and 7 ml/ 1) and their combined treatments on the growth and productivity of coriander (Coriandrum sativum L.) plants. The results referred that fertilized coriander plants with 31 kg P₂O₅/ feddan significantly increased plant height, branches count per plant and total plant dry weight compared to the other phosphorus rates. Moreover, the highest values of yield components (umbels number per plant and fruit yield per plant and per feddan) and production of volatile oil (volatile oil % and its yield per plant and per feddan) as well as total chlorophyll content, total carbohydrates and phosphorus percentages were produced with 46.5 kg P₂O₅/ feddan rate. Generally, the best treatment in all studied parameters of coriander was recorded when plants sprayed with 7 ml biomagic /l with significant differences with the other rates under study. In mostly, fertilized coriander plants with 31.0 kg P₂O₅/ feddan and sprayed with 7 ml /l of biomagic recorded the highest values in growth, yield and volatile oil production without significant differences between them. Finally, GS-MS analysis revealed that the major constituents of volatile oil were linalool, camphor, geraniol, alphapinene and gamma-terpinene.

KEYWORDS: *Coriandrum sativum*, phosphorus, biomagic, growth, fruit yield, volatile oil, chlorophyll

1. INTRODUCTION

The coriander plant, Coriandrum sativum L., belongs to the Apiaceae family. It is a herbaceous plant that grows to a height of about 100 cm. The fruits are a yellowish-green tint, and the leaves have feathery flowers. According to Arslan et al. (2002), coriander is widely grown in Iran. Tunisia. various nations of South American. southern Europe, Morocco and Algeria. Additionally, coriander was used to treat colds, regulate digestion, get rid of gas and diarrhea, prevent high blood pressure and arteriosclerosis, lower cholesterol and blood sugar levels, treat fungal infections, and treat anemia. It also plays a significant role in the treatment of anemia. Because it contains calcium, it is also used in the treatment of rheumatism (Erdogdu, 2012). Fresh herb of coriander is rich in vitamin A, B₂ and C and is very popular for their usefulness in salads, seasoning, chutney and soups (Lokesh et al., 2018). Moreover, El Shayeb et al. (2021) indicated that the main components of the volatile oil of coriander were linalool, camphor, geraniol, gamma-terpinene, geranyl acetate and alphapinene. Abd-Allah et al. (2021) reported that one of the most widely grown medicinal plants in the Egypt is coriander, which is utilized in Egyptian traditional food. Coriander is one of the most wellknown and widely used spices in the world, which is utilized as either a well-known green plant or dried fruits.

The total dry coriander cultivated area in 2020 in Egypt was 2, 451 fed. (353 fed. in New reclaimed land and 2.098 fed. in ancient agricultural land) which produced 2.868 tons (156 tons from new reclaimed land and 2.712 tons from ancient agricultural land) with average 1.170 ton/fed. (0.442 tons / fed. in new reclaimed land and 1.293 tons/ fed. in ancient agricultural land) according to Statistics of the Ministry of Agriculture (2020).

Phosphorous plays structural, energy transfer and root development improvement roles, as well as adjusting the effects of additional nitrogen on maturity delay. According to Maurya (1989), phosphorus causes an increase in the leaf area index. An increase in the leaf area index leads to an increase in relative growth and production rate. Admar *et al.* (2003) discovered that phosphorus fertilizer with root and shoot growth increased vegetative production in the coriander medicinal plant. Singh and Singh (2019) indicated that phosphorus fertilization enhanced yield attributes *viz.*, number of umbels per plant, seed weight per coriander plant and ultimately higher seed yield per hectare. According to Al-Whaili and Al-Rubai'i (2020), adding 60 kg.ha-1 of phosphorus resulted in the greatest mean for the coriander plant's growth and physiological parameters.

Biomagic is a biological promoter derived from microorganism origins; this product contains a variety of biological compounds that influence plant development and growth. Biomagic product is made up of macro and microelements that participated in all cellular and metabolic processes, as well as amino acids and vitamins that are necessary for plant development, growth and various metabolic processes (Suman et al., 2017). According to El-Sibaie (1995), this in turn lengthens the vegetative development phase and the time of production, improving photosynthesis and promoting the uptake of nutrients and water from the soil. Also, Hafez (2013) found that the highest values of the Jerusalem artichoke's growth traits, tuber yield components and chemical and quality of tuber makeup were produced by Biomagic at a rate of 7.5 g/l. Also, pot marigold flower dry weight, flower count, fresh and dry weights of flower (g/plant and kg / fed.), total chlorophyll content in leaves, carotenoids content in flowers, total carbohydrates percentage and vitamin A content were all significantly affected by biomagic foliar application (Hashem, 2016).

The purpose of this study was to evaluate the impacts of fertilization rates of phosphorus and foliar spraying of biomagic on coriander, particularly on growth characteristics, yield components, chemical components, and volatile oil production under the conditions of the Sharkia Governorate.

2. MATERIALS AND METHODS

A field experiment was done during the two consecutive winter seasons of 2021/2022 and 2022/2023 at a private farm in Taha El-Marg Village, Diarb Negm District, Sharkia

Mohammed A.I. Abdelkader., et al., 2023

Governorate, Egypt. This experiment assessed to evaluate the influence of various fertilization rates of phosphorus (0.0, 15.5, 31.0 and 46.5 kg P₂O₅/feddan), various biomagic rates (0.0, 3, 5 and 7 ml /l as foliar spray) and their combined treatments on growth, yield, chemical constituents

and volatile oil yield and its components of coriander plant. Prior to sowing, a random soil sample was taken at 0-30 cm depth to conduct a physical and chemical examination using the standard procedure outlined in Table 1 by Chapman and Pratt (1978).

		al and chem		al analys			(Soil te		
	Clay (%	(0)	Sil	Silt (%)				d (%)		Classes		
54.27			34.32				11.41			Clayey		
				Chem	ical ana	alysis						
	EC	Organic	0.00	Soluble cations (meq./ L)				Soluble anions				
pН	dSm ⁻¹	matter	$CaCO_3$						(meq. /L)			
-		(%)	(%)	Ca++	Mg^{++}	Na ⁺	K ⁺	CO3	HCO3 ⁻	Cl	SO 4	
8.09	2.96	0.63	0.54	13.12	10.79	1.94	5.07	0.00	10.78	3.89	16.26	
Available nutrient (mg kg ⁻¹ soil)												
N P		Р	K	Fe Z			Zn		Cu		Mn	
51.14 2			261		1.87		0.75		0.68	0).55	

.

2.1. Fruits source and cultivation

The Medicinal and Aromatic Plants Research Centre, Dokky, Giza, is where the coriander fruits were purchased. In the experimental plots, coriander fruits were sowed (3-5 fruits/hill) on October 8th and 11th of the 1st and 2nd seasons, respectively. The experimental unit measured 14.40 m² (4 m \times 3.60 m) and comprised 6 ridges spaced 60 cm apart and coriander plants (2 plants per hill) planted 30 cm apart on either side of each ridge.

2.2. Fertilization

The rates of N and K₂O fertilization for NK were 60 and 50 kg N and K₂O /feddan, respectively. Ammonium sulphate (20.5% N) served as the nitrogen supply, and potassium sulphate (48.5% K₂O) served as the source of potassium. Additionally, soil drench fertilization rates of phosphorus (0.0, 15.5, 31.0, and 46.5 kg/feddan P2O5) were added as calcium super phosphate $(15.5\% P_2O_5)$. During the soil preparation process, all of the P fertilizer was added. In contrast, N and K fertilizers were applied to the soil at 30, 55, and 80 days from the date of sowing in three equal amounts. The normal

agricultural practices for coriander plants were carried out as commonly followed in the district.

2.3. Biomagic source and application

The biomagic product (as solution) which was used a biological promoter of microbial origins (El-Sibaie, 1995). Biomagic was provided from Microbiology Department, D. R. C. Biomagic is devoid of synthetic phyto-hormones but rich in biological compounds that stimulate plant development, boost yield, and protect against pathogens. Biomagic has pH of 5.5 and consists of the following: Amino acids (1.907%) i.e. cystine, arginine, histidine, glycine, lysine, leucine, isoleucine, phenyl alanine, theronine, tryptophane, tyrosine and valine. Vitamins (0.38%) i.e. thiamin, folic acid, biotene, choline, niacin, potothinic, rhiboflavin and pyrodxine. Macro elements (in mg/l) i.e. N (1125), P2O5 (550) and K₂O (625). Micro elements (in mg/l) i.e. Fe (160), Mn (100), Zn (124), Cu (45), Mg (45), Mo (12), B (14), Cd (7) and Ni (4). The coriander plants were sprayed using hand-held sprayer and the used volume of the solution was maintained just to cover the whole plant foliage completely at 30, 45, 60 and 75 days after sowing.

2.4. Experimental Design

Three replicates of this experiment were set up using complete randomized block design following the split- plot arrangement. Four phosphorus fertilization rates took up residence in the main plots. There were four biomagic rates available for the sub plots. There were 16 different combinations of phosphorus fertilization and biomagic rates.

2.5.Sampling and Collecting Data

2.5.1. Plant growth

Three coriander plants were randomly selected from each plot after 108 days (just before flowering) to determine the plant growth parameters: plant height (cm), branch count per plant, and dry weight (g) of the plant (branches + leaves).

2.5.2. Yield and its components

Three coriander plants were randomly selected from each plot 155 days after sowing to estimate the parameters for the yield components: The number of umbels per plant, fruit yield per plant (g), and fruit yield per feddan (kg).

2.5.3. Chemical and volatile oil constituents

According to Markwell *et al.* (1995), coriander leaves (the top 4 or 5 leaves of the plant) were tested for total chlorophyll content (SPAD unit) after 108 days from the planting date using a SPAD- 502 meter. Total carbohydrate percentage and total phosphorus percentage in fruits of coriander was determined according to the method adapted by Dubois *et al.*, (1956) and Hucker and Catroux (1980), respectively, at the end of experiment in both seasons.

According to Guenther (1961), the volatile oil from dried coriander fruits was isolated for 3 hours by hydro distillation after 155 days from the sowing date in order to obtain the volatile oil, also, the yield of coriander volatile oil per plant (ml) and per feddan (l) was calculated. Active ingredients of volatile oil were determined under the optimum treatments for phosphorous and biomagic rates as well as their mixtures were utilized to obtain the oil, and the coriander volatile oil from the samples (2022/2023 season) was analyzed by GLC (Gas Chromatography-Mass) (Hewlett, Packed, HP6890 series) to determine the volatile oil components.

2.6.Statistical Analysis

This experiment utilized a split-plot experiment with a completely randomized block design for its statistical layout. According to Gomez & Gomez (1984), data were evaluated. The means were compared using Statistix Version 9 (Analytical software, 2008) computer software.

3. RESULTS AND DISCUSSION

3.1.Plant growth

Plant growth of coriander (plant height, branches number and total plant dry weight) significantly increased with increasing phosphorus up to 46.5 kg P_2O_5 / feddan with no significant differences between 31 and 46.5 P₂O₅/ feddan with respect to branches number as well as total yield. This means that 46.5 kg P₂O₅ increased plant height and 31 kg P₂O₅ increased branches number and total dry weight, at 108 days after sowing in both seasons (Table 2). The increase in total dry weight of the coriander plant was about 1.87 and 2.07 g/ plant for 15.5 kg P_2O_5 / feddan, 5.60 and 5.31 g/ plant for 31.0 kg P2O5/ feddan and 4.50 and 5.69 g/ plant for 46.5 kg P_2O_5 / feddan, in 1st and 2nd seasons, over the control respectively. According to Pareek and Sethi (1985), phosphorus is essential for storing energy, photosynthesis, cell growth and division, respiration, and many other functions. It also has a positive influence on plant growth. Moreover, Javiya et al. (2017), Farahani et al. (2018) and Al-Whaili and Al-Rubai'i (2020) on coriander found similar results.

The highest values of coriander height (113.92 and 115.58 cm), branches number per plant (10.67 and 10.92 branches/plant) as well as total dry weight (52.08 and 52.09 g/ plant) were achieved with 7.0 g/l of biomagic in both seasons, respectively (Table 2). In general, all biomagic rates significantly enhanced coriander growth traits in comparison with unsprayed plants in both seasons. Biomagic contains many components, such as amino acids and vitamins as well as

during	2021/202	22 and 2	022/2023	seasons									
Phosphorus fertilization	Biomagic (ml/l) (B)												
(P ₂ O ₅ kg/ feddan) (P)	0.0	3	5	7	Mean (P)	0.0	3	5	7	Mean (P)			
		202	1/2022 sea	son			2022	2/2023 sea	ason				
	Plant height (cm)												
Control	98.67	101.00	101.67	107.00	102.08	100.33	103.67	107.00	106.00	104.25			
15.5	101.00	107.67	110.33	114.00	108.25	102.33	108.00	112.33	115.67	109.58			
31.0	108.00	111.33	116.00	119.67	113.75	107.67	112.30	119.33	124.00	115.75			
46.5	106.67	110.00	112.67	115.00	111.08	106.67	109.67	117.33	116.67	112.58			
Mean (B)	103.58	107.50	110.17	113.92		104.25	108.33	114.00	115.58				
L.S.D. at 5 %	P= 0.	74	$B = 0.93$ $P \times B = 1.78$			P= 1.46 B= 1.54			$P \times B = 3.04$				
				Numb	er of bra	nches per	plant						
Control	6.33	6.67	7.33	7.00	6.83	6.67	7.33	7.67	7.00	7.17			
15.5	7.67	9.33	9.33	10.67	9.25	8.33	8.67	9.67	10.33	9.25			
31.0	10.33	11.67	11.67	12.67	11.58	9.67	11.33	12.33	13.33	11.67			
46.5	9.33	10.33	11.33	12.33	10.83	10.00	11.00	12.00	13.00	11.50			
Mean (B)	8.42	9.50	9.92	10.67		8.67	9.58	10.42	10.92				
L.S.D. at 5 %	P= 0.	50	B = 0.42	P×	B = 0.88	P=0	.53	B = 0.46	D P×	B = 0.95			
				Dry	y weight j	per plant	(g)						
Control	42.67	44.97	47.10	47.17	45.48	40.80	43.37	48.37	48.13	45.17			
15.5	44.33	46.90	48.30	49.87	47.35	41.70	47.60	48.97	50.70	47.24			
31.0	45.30	49.97	52.73	56.30	51.08	45.63	49.60	51.17	55.50	50.48			
46.5	44.87	48.83	51.23	55.00	49.98	46.20	50.53	52.57	54.03	50.83			
Mean (B)	44.29	47.67	49.84	52.08		43.58	47.78	50.27	52.09				
L.S.D. at 5 %	P= 0.	59	B = 0.44	P×	B = 0.96	P= 1.00 B=			0.80 $P \times B = 1.70$				

Table 2. Influence of phosphorus fertilization (P), biomagic rate (B) and their interaction treatments (P×B) on plant height (cm), number of branches and dry weight (g) /plant of coriander plant during 2021/2022 and 2022/2023 seasons

macro- and micro-nutrients, which play an effective role in the growth and development of plants. It was noted from the results of the current study that the growth of coriander plants improved compared to the control. Likewise, Khalid (2012) noticed that the most effective rate was nitrogen and phosphorus plus trace elements fertilization, resulting in a positive enhance in vegetative growth traits of anise, sweet fennel and coriander. Furthermore, EL-Zefzafy et al. (2016) found that all amino acid treatments increased the growth traits of Artemisia abrotanum.

The combination of phosphorus fertilization (31.0 kg P_2O_5 / feddan) and biomagic (7.0 g/l) rates gave the highest values of coriander height (119.50 and 124.00 cm), branches number per plant (12.67 and 13.33 branches) and total dry weight (56.30 and 55.50 g/ plant), in the 1st and

 2^{nd} seasons, respectively as presented in Table 2. Increasing the phosphorus fertilization rate up to 31.0 kg P₂O₅/ feddan under any biomagic rate gradually increased coriander growth parameters in both seasons. Moreover, under any phosphorus rates increasing biomagic gradually increased plant growth parameters. Furthermore, as was already noted, both P fertilization and biomagic treatments (each alone) accelerated coriander growth; hence, when combined, they maximize their benefits, resulting in the tallest plant, the most branches per plant, and the plant with the greatest dry weight.

3.2. Yield and its components

All phosphorus fertilization rates (15.5, 31.0, and 46.5 kg P_2O_5 / feddan) significantly enhanced the number of umbels per plant as well

Scientific Journal of Agricultural Sciences 5 (4): 1-13, 2023

as fruit yield per plant (g) and per feddan (kg) compared to untreated plants with phosphorus in both seasons (Table 3). The highest fruit yield per feddan (1319.3 and 1347.4 kg/ feddan) was recorded when coriander plants fertilized with 46.5 kg P_2O_5 / feddan, followed by 31.0 kg P_2O_5 / feddan which gave (1295.6 and 1328.2 kg/

feddan) in 1^{st} and 2^{nd} seasons, respectively with no significant differences between 31 and 46.5 P₂O₅ in the 2^{nd} season. Phosphorus fertilization accelerated coriander growth parameters resulting in more umbels per plant, heaviest plant and feddan yields.

corian	ider plan	t during	; 2021/202	22 and 2	022/2023	seasons						
Phosphorus fertilization]	Biomagic	(ml/l) (B))					
(P ₂ O ₅ kg/ feddan) (P)	0.0	3	5	7	Mean (P)	0.0	3	5	7	Mean (P)		
		202	1/2022 sea	son			202	22/2023 sea	ison			
	Number of umbels per plant											
Control	34.00	38.33	41.67	49.00	40.75	36.67	41.67	46.00	52.00	44.08		
15.5	36.00	41.33	49.33	55.67	45.58	39.67	44.33	50.00	58.33	48.08		
31.0	37.67	44.00	49.33	58.33	47.33	41.33	46.33	53.67	62.67	51.00		
46.5	39.33	50.33	53.33	59.00	50.50	42.33	49.00	53.67	61.67	51.67		
Mean (B)	36.75	43.50	48.42	55.50		40.00	45.33	50.83	58.67			
L.S.D. at 5 %	P = 0.77		B = 0.89	= 0.89 P×B= 1.72		P= 1.1	5	$B = 0.60$ $P \times B = 1.54$		B = 1.54		
				Fr	uit yield j	per plant	(g)					
Control	11.33	12.50	13.77	14.33	12.98	11.77	12.00	13.43	14.50	12.93		
15.5	11.80	12.93	13.93	15.60	13.57	12.47	13.67	15.07	25.60	14.20		
31.0	13.00	13.90	15.50	15.90	14.58	13.40	14.33	16.03	16.00	14.94		
46.5	13.53	13.90	15.73	16.20	14.84	14.00	14.67	15.63	16.33	15.16		
Mean (B)	12.42	13.31	14.73	15.51		12.91	13.67	15.04	15.61			
L.S.D. at 5 %	P=0.	16	$B = 0.19$ $P \times B = 0.37$			P=0	.36	B = 0.22	$B = 0.22$ $P \times B = 0.52$			
	Fruit yield per feddan (kg)											
Control	1007.4	1111.1	1223.7	1274.1	1154.1	1045.9	1066.7	1194.1	1288.9	1148.9		
15.5	1048.9	1149.6	1238.5	1386.7	1205.9	1108.1	1214.8	1339.3	1386.7	1262.2		
31.0	1155.6	1235.6	1377.8	1413.3	1295.6	1191.1	1274.1	1425.2	1422.2	1328.2		
46.5	1203.0	1235.6	1398.5	1440.0	1319.3	1244.4	1303.7	1389.6	1451.9	1347.4		
Mean (B)	1103.7	1183.0	1309.6	1378.5		1147.4	1214.8	1337.0	1387.4			
L.S.D. at 5 %	P= 14	4.7	B=16.9	P×	B= 32.6	P= 3	1.6	B= 19.2	P×	B= 45.9		

Table 3. Influence of phosphorus fertilization (P), biomagic rate (B) and their interaction treatments (P×B) on number of umbels per plant and fruit yield/ plant (g) and / feddan (kg) of coriander plant during 2021/2022 and 2022/2023 seasons

In addition, Moslemi *et al.* (2012) showed that application of phosphorous significantly increased all yield and coriander yield components compared to control. In the same line, Javiya *et al.* (2017) suggested that, coriander yield attributes *viz.*, number of umbels per plant, weight of fruits per plant, total fruits yield per hectare of coriander up to 40 kg P_2O_5 /ha, the yield shown a positive correlation with the increasing

concentration of P_2O_5 , but, it did not reach a statistically significant level.

Yield components of the coriander plant (umbels number, fruit yield per plant and per feddan) significantly enhanced when coriander plants were sprayed with biomagic 4 times/seasons at different rates (3, 5 and 7 ml/l) under study compared to control in both seasons (Table 3). The increase in fruit yield per feddan of coriander plant were about 79.3 and 67.4 kg for 3.0 ml/l, 205.9 and 189.6 kg for 5.0 ml/l and 274.8 and 240.0 kg/ feddan for 7.0 ml/l over the control, in 1st and 2nd seasons, respectively. The increase in total yield of coriander plant supplemented with biomagic product may be due to the availability of micro and macro nutrients, amino acids and vitamins to coriander leaves and herb, which ultimately resulted in better growth (Table 2) that lead to more number of umbels/plant and this in turn increased total fruit yield per unit. According to Izgi *et al.* (2020), phosphorus doses have a significant favorable impact on the coriander plant's characteristics, including the number of umbels and fruit yield.

Increasing biomagic rates from 3 to 7 ml/l under each rate of phosphorus significantly increased umbels number per plant and fruit yield per plant and per feddan in both seasons (Table 3), in most cases. The best combination treatments 31.0 and 46.5 kg P_2O_5 / feddan combined with 7 ml/l biomagic for increasing umbels number/ plant as well as dry fruit yield/ plant (g) and/ feddan (kg) in comparison with the other combinations in the two consecutive seasons. Furthermore, the increase in coriander fruit yield per feddan was about 432.6 and 406.0 kg/ feddan for combination between 46.5 kg P₂O₅/ feddan with 7.0 ml biomagic /l compared to the control, in 1st and 2nd seasons, respectively. This means that P₂O₅ at 31 kg/feddan and biomagic at 7 ml/l increased umbels number/ plant as well as dry fruit yield/ plant and/ feddan.

Moreover, coriander plants produced the most umbels per plant and 1000 seeds per plant with 45 kg P/ha (Jan et al., 2011). The medium dose of P, according to Kumar et al. (2015), also produced the greatest results in terms of seed output per hectare, seed weight, and straw weight per coriander plant. According to Hossain and Pariari (2018), using 40 kg P₂O₅/hectare considerably increased the umbels number per coriander plant and the amount of seed produced per hectare. In terms of the biomagic effect, Abd El-Moaty and El-Sayed (2016) showed that the biomagic treatment was the best one and provided a highly significant increase in flowers dry weight per marigold plant compared to the control treatment.

3.3.Chemical and volatile oil constituents

Total chlorophyll content in coriander leaves as well as total carbohydrates and phosphorus percentages significantly rose by using any phosphorus fertilization rate compared to control (Table 4). The highest values in this connection were produced with the highest rate of phosphorus (46.5 kg P2O5/ feddan) in both seasons. According to Abd ELAziz and Mohammad (2018) reported that the treatment (160.8 kg/ha of P₂O₅) significantly outperformed the other treatments in terms of its impact on phosphorus, crude protein and nitrogen, whereas the treatment (214.4 kg/ha) enhanced the phosphorus content of seeds in each of these three categories. All phosphorus fertilization rates $(15.5, 31.0 \text{ and } 46.5 \text{ kg} P_2O_5/ \text{ feddan})$ significantly increased production of volatile oil (volatile oil %, yield/plant as ml and yield/ feddan as l) compared to control in the two seasons (Table 5). With acceptable parameters for the chemical profile, the significant equations found permitted the calculation of the dose of 77 mg/dm3 of phosphorus for maximal volatile oil production (Pecanha et al., 2021).

Utilizing biomagic as a foliar spray (4 times/ seasons) significantly increased leaves total chlorophyll content as well as total carbohydrates and total phosphorus in fruits in comparison with control (Table 4). Generally, increasing biomagic rates up to 7 ml/l gradually increased volatile oil percentage as well as volatile oil yield per plant and per feddan (Table 5). The increase in volatile oil yield per feddan of coriander plant were about 0.85 and 1.31 l/ feddan for 3.0 ml/l, 2.65 and 2.93 1/ feddan for 5.0 ml/l and 3.80 and 3.67 l/ feddan for 7.0 ml/l, in 1st and 2nd seasons, respectively. In the same line, Hashem (2007) on thyme plants pointed out that using complete fertilizer and biomagic significantly enhanced total carbohydrates and phosphorus percentages as well as total chlorophyll content and volatile oil production compared to control. In general, these results may be due to the biomagic contents of vitamins, amino acids and some micro and macro nutrients (Hafez, 2013).

Phosphorus fertilization				E	liomagic ((ml/l) (B)	1					
(P ₂ O ₅ kg/ feddan) (P)	0.0	3	5	7	Mean (P)	0.0	3	5	7	Mean (P)		
		202	21/2022 sea	son			202	2/2023 sea	ison			
Control	32.33	33.33	33.67	36.33	33.92	30.33	31.67	32.67	36.67	32.83		
15.5	32.33	35.33	37.67	41.33	36.67	33.00	37.33	38.33	40.33	37.25		
31.0	34.33	39.33	41.33	42.67	39.42	35.33	38.67	39.33	42.33	38.92		
46.5	37.33	41.33	42.33	43.33	41.08	37.00	40.00	41.67	42.33	40.25		
Mean (B)	34.08	37.33	38.75	40.92		33.92	36.92	38.00	40.42			
L.S.D. at 5 %	P = 0.43		B= 0.49	$P \times B = 0.95$		P= 0.67		$\mathbf{B} = 0.71 \qquad \mathbf{P} \times \mathbf{E}$		= 1.39		
	Total carbohydrates (%)											
Control	14.23	14.50	14.77	14.47	14.49	14.40	14.30	14.50	14.87	14.52		
15.5	14.67	14.87	15.23	16.33	15.28	14.93	15.20	15.70	16.67	15.63		
31.0	15.33	15.57	16.47	17.73	16.28	14.70	16.00	17.20	17.83	16.43		
46.5	15.13	16.13	17.90	18.30	16.87	15.23	15.83	17.47	17.80	16.58		
Mean (B)	14.84	15.27	16.09	16.71		14.82	15.33	16.22	16.79			
L.S.D. at 5 %	P= 0.11		B = 0.09	$P \times B = 0.20$		P=0.15		B = 0.12	P×I	$P \times B = 0.25$		
	Total phosphorus (%)											
Control	0.320	0.337	0.333	0.340	0.333	0.333	0.343	0.343	0.350	0.343		
15.5	0.350	0.367	0.383	0.397	0.374	0.347	0.387	0.403	0.417	0.388		
31.0	0.353	0.377	0.407	0.453	0.398	0.377	0.407	0.423	0.463	0.418		
46.5	0.377	0.393	0.423	0.443	0.409	0.387	0.413	0.433	0.457	0.423		
Mean (B)	0.350	0.368	0.387	0.408		0.361	0.388	0.401	0.422			
L.S.D. at 5 %	P = 0.0	011	B= 0.005	P×E	B = 0.014	P = 0.008		B= 0.007	$0.007 P \times B = 0.014$			

Table 4. Influence of phosphorus fertilization (P), biomagic rate (B) and their interaction treatments (P×B) on total chlorophyll content (SPAD unit) as well as total carbohydrates and total phosphorus percentages of coriander plant during 2021/2022 and 2022/2023 seasons

Concerning the combination effect, using phosphorus fertilization at 31.00 or 46.50 kg P_2O_5 / feddan combined with 7 ml biomagic/l significantly improved total chlorophyll content, total carbohydrates, total phosphorus (Table 4) as well as volatile oil % and yield per plant and per feddan (Table 5) compared to the other combination treatments in both seasons. All combination treatments significantly increased chemical constituents and volatile oil production of the coriander plant compared to control (without phosphorus and biomagic application).

The results obtained from Gas liquid chromatographic analysis in Figs 1, 2 and 3

pointed out that in most cases the combined treatments between phosphorus fertilization at 31.00 kg P_2O_5 / feddan with foliar spray of biomagic at 7 ml/l gave the highest values of coriander volatile oil main active constitutes (linalool, gamma- terpinene, camphor, P-cymene, Alpha-pinene, Beta-pinene, Geranyl acetate, limonene and Citronellol) compared to control. While, the highest values of Geraniol was obtained from 46.5 kg P_2O_5 / feddan with foliar spray of biomagic at 7 ml/l compared to the other ones.

	iring 202	21/2022	and 2022/	2023 56	a50115								
Phosphorus fertilization	Biomagic (ml/l) (B)												
(P ₂ O ₅ kg/ feddan) (P)	0.0	3	5	7	Mean (P)	0.0	3	5	7	Mean (P)			
		20	21/2022 sea	son		202	2/2023 sea	son					
	Volatile oil percentage												
Control	0.673	0.687	0.727	0.753	0.710	0.653	0.670	0.710	0.733	0.692			
15.5	0.693	0.733	0.773	0.827	0.757	0.710	0.757	0.767	0.797	0.758			
31.0	0.720	0.727	0.837	0.890	0.793	0.693	0.790	0.863	0.903	0.813			
46.5	0.747	0.780	0.850	0.890	0.817	0.737	0.840	0.920	0.927	0.856			
Mean (B)	0.708	0.732	0.797	0.840		0.698	0.764	0.815	0.840				
L.S.D. at 5 %	P= 0.0	011	B = 0.007	P×B	= 0.016	P= 0.0	12 E	B = 0.008	P×B=	= 0.018			
	Volatile oil yield per plant (ml)												
Control	0.076	0.086	0.100	0.108	0.093	0.077	0.080	0.095	0.107	0.090			
15.5	0.082	0.095	0.108	0.129	0.103	0.088	0.104	0.115	0.124	0.108			
31.0	0.094	0.101	0.130	0.141	0.116	0.093	0.113	0.138	0.145	0.122			
46.5	0.101	0.109	0.134	0.144	0.122	0.103	0.123	0.144	0.152	0.131			
Mean (B)	0.088	0.098	0.118	0.131		0.090	0.105	0.123	0.132				
L.S.D. at 5 %	P= 0.0	002	B = 0.001	P×E	B = 0.003	P= 0.0	003	B = 0.002	P×B	= 0.004			
	Volatile oil yield per feddan (l)												
Control	6.72	7.63	8.90	9.60	8.21	6.83	7.15	8.48	9.45	7.98			
15.5	7.27	8.43	9.58	11.46	9.19	7.87	9.19	10.26	11.04	9.59			
31.0	8.32	8.98	11.53	12.58	10.35	8.26	10.06	12.30	12.85	10.87			
46.5	8.98	9.64	11.89	12.82	10.83	9.17	10.95	12.78	13.46	11.59			
Mean (B)	7.82	8.67	10.47	11.62		8.03	9.34	10.96	11.70				
L.S.D. at 5 %	P=0.	.24	B = 0.12	P×	B = 0.31	P= 0.24		B=0.17	P×I	3 = 0.38			

Table 5. Influence of phosphorus fertilization (P), biomagic rate (B) and their interaction treatments (P×B) on volatile oil percentage, volatile oil yield /plant (ml) and /feddan (l) of coriander plant during 2021/2022 and 2022/2023 seasons

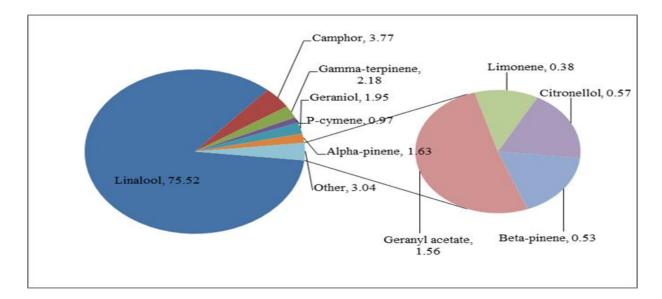


Fig. 1. Active ingredients of coriander volatile oil under control

Scientific Journal of Agricultural Sciences 5 (4): 1-13, 2023

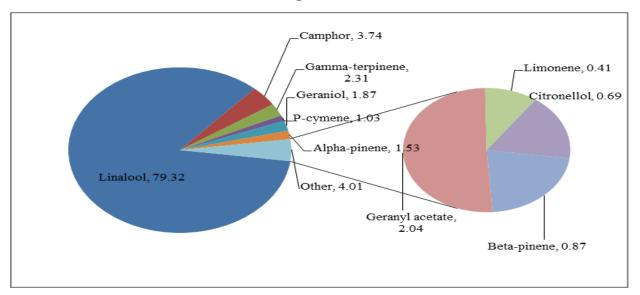


Fig. 2. Active ingredients of coriander volatile oil under combination treatment between 31.00 kg P₂O₅/ feddan combined with 7 ml biomagic/l

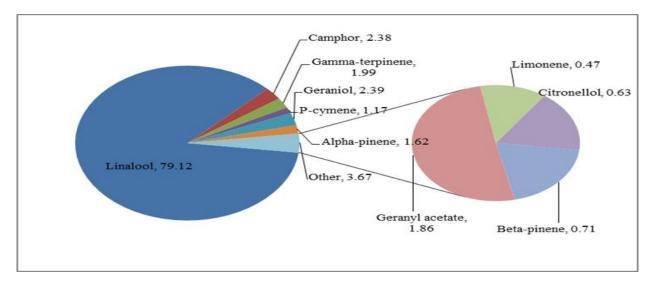


Fig. 3. Active ingredients of coriander volatile oil under combination treatment between 46.50 kg P₂O₅/ feddan combined with 7 ml biomagic/l

4. CONCLUSION

Based on the findings, it is recommended to apply a biomagic rate of 7.0 ml/l to *Coriandrum sativum* plants, combined with a phosphorus fertilization rate of 31.0 kg P_2O_5 / feddan, in order to promote the growth, yield components, volatile oil production, and chemical constituents of coriander plant under the conditions of Sharkia Governorate.

5. REFERENCES

- Abd-Allah WHA, Khater RMR and El-Shafay RMM (2021). Effect of spraying with extracts of plants and amino acids on growth and productivity on *Coriandrum sativum* L. plants under Shalateen condition. Plant archives, 21(1): 300-307.
- Abd ELAziz M and Mohammad H (2018). Effect of plant density and phosphate fertilizer on some chemical characteristics of coriander (*Coriandrum sativum* L.).

Syrian Journal of Agricultural Research, 5 (4): 29-41.

- Abd El-Moaty HI and El-Sayed HA (2016). Evaluation of the chemical constituents of wild and cultivated marigold plants. Int. J. Adv. Res., 4(11): 1606-1619.
- Admar K, Sadhu MK and Som MG (2003). Effect of different levels of N on growth and yield of coriander. Indian Agriculturist, 35: 107-111.
- Al-Whaili HKKS and Al-Rubai'I BMF (2020). The effect of phosphorus and spraying with tryptophan on some of the shape and physiological characteristics of the coriander plant (*Coriandrum sativum* L.). Plant Archives, 20 (1): 631-638.
- Analytical Software (2008). Statistix Version 9, Analytical Software, Tallahassee, Florida, USA.
- Arslan N, Gurbuz B and Gumuscu A (2002). The Nomenclature of Medicinal Plants. Publication No. 1530, Ankara University, Faculty of Agriculture, Ankara.
- Chapman H and Pratt P (1978). Methods of Analysis for Soils, Plants and Waters. Div. Agric., Sci. Univ. Calif. USA, 16-38.
- Dubois H, Gillo KA, Hamillon J, Robers R and Smith I (1956). Colorimetric method for determination of sugars and related substances. Anal. Chem. 28:350.
- El Shayeb NSA, Hassan RHI and Mohaseb MIA (2021). Impact of nano-chitosan rate and glutamine acid concentration on growth, yield and volatile oil production of coriander plants. Journal of Bioagriculture, 1 (1): 15-24.
- **El-Sibaie MF (1995).** Biomagic, a biological promoter patent by the patent office, Academy of Scientific Research and Technology, Egypt, p 5.
- EL-Zefzafy MM, Shahhat IMA, Yousef RS and Elsharkawy ER (2016). Influence of foliar application with amino acids and citric acid on physiological and phytochemical responses of *Artemisia abrotanum* produced by in vitro culture. Biosci. Biotech. Res. Comm., 9 (4): 702-711.

- Erdogdu Y (2012). The effect of different doses of nitrogen on yield, yield characteristics and essential oil content of coriander (*Coriandrum sativum*, L.). Master Thesis, Namik Kemal University, Graduate School of Natural and Applied Sciences, Department of Field Crops, Tekirdag.
- **Farahani HA, Valadabadi SA and Khalvati MA (2018).** Interactive effects of P supply and drought on root growth of the mycorrhizal coriander (*Coriandrum sativum* L.). African Journal of Crop Science, 6 (3): 1-6.
- Gomez NK and Gomez AA (1984). Statical Procedures for Agricultural Research. 2nd Ed., John Wiley and Sons, New York. USA, 680.
- **Guenther E** (1961). The Essential Oil D. Von Nostrand Comp., New York, 1: 236.
- Hafez MR (2013). Effect of some biological components on Jerusalem artichoke (*Helianthus tuberosus* L.) productivity under North Sinai conditions. Journal of Applied Sciences Research, 9(1): 804-810.
- Hashem HAEA (2007). Effect of some fertilization treatments on *Thymus vulgaris* plant cultivated under North Sinai conditions. M. Sc. Thesis, Fac. Agric., Zagazig Univ., Egypt.
- Hashem HAEA (2016). Effect of sowing date and fertilization treatments on growth and chemical constituents of *Calendula officinalis* plants under North Sinai conditions. Middle East Journal of Agriculture Research, 5 (4): 761-774.
- Hossain MM and Pariari A (2018). Effect of different levels of nitrogen and phosphorus on growth and seed yield of coriander (*Coriandrum Sativum* L.) *cv*. Ajmer coriander. International Journal of Chemical Studies, 6 (5): 2181-2185.
- Hucker TWG and Catroux G (1980). Phosphorus in sewage ridge and animal waste slurries. Proceeding of the EEC Seminar, Haren (Gr); Groningen Netherlands, 12, 13 June.
- Izgi MN (2020). The effect of different phosphorus doses on agronomic and

quality characteristics of coriander (*Coriandrum sativum* L.). Applied Ecology and Environmental Research, 18 (6): 8205-8216.

- Jan I, Sajid M, Shah AH, Rab A, Khan NH, Wahid FI, Rahman A, Alam R and Alam H (2011). Response of seed yield of coriander to phosphorus and row spacing. Sarhad J. Agric., 27 (4): 549-552.
- Javiya PP, Solanki JN, Kaneria SC and Rupareliya VV (2017). Response of coriander (*Coriandrum sativum* L.) to nitrogen and phosphorus in South Saurashtra conditions. Int. J. Pure App. Biosci., 5 (4): 860-866
- Khalid AK (2012). Effect of NP and foliar spray on growth and chemical compositions of some medicinal Apiaceae plants grown in arid regions in Egypt. J. Soil Sci. Plant Nutr., 12 (3): 617-632.
- Kumar R, Sahay S, Mishra PK and Rashmi K (2015). Effect of nitrogen phosphorus and potash on coriander yield. Environment & Ecology, 34 (1A): 360-364.
- Lokesh B, Ramar A and Jegadeeswari V (2018). Effect of biostimulant and growth regulators on herbage yield and quality in coriander var. CO (CR) 4. International Journal of Chemical Studies, 6 (5): 1373-1376.
- Markwell J, Osterman JC and Mitchell JL (1995). Calibration of the Minolta SPAD-

502 leaf chlorophyll meter. Photosynthesis Res., 46: 467-472.

- Maurya KR (1989). Growth, yield and quality component in coriander genotypes. Indian J. Hort., 46(1): 107-110.
- Moslemi M, Aboutalebi A, Hasanzadeh H and Farahi MH (2012). Evaluation the effects of different levels of phosphorous on yield and yield components of coriander (*Coriandrum sativum* L.). World Applied Sciences Journal, 19 (11): 1621-1624.
- **Pareek SK and Sethi KL (1985).** Response to fertilization in coriander. Indian Perfumer, 29:225-228.
- Peçanha DA, Freitas MSM, Vieira ME, Cunha JM and de Jesus AC (2021). Phosphorus fertilization affects growth, essential oil yield and quality of true lavender in Brazil. Industrial Crops and Products, 170: 113-128.
- Singh N and Singh H (2019). Effect of nitrogen and phosphorus on seed yield of coriander (*Coriandrum sativum* L.). Asian J. Hort., 14 (2): 27-29.
- Statistics of the Ministry of Agriculture (2020). Statistics of medicinal and aromatic crops production in Egypt.
- Suman M, Sangma PD and Singh D (2017). Role of micronutrients (Fe, Zn, B, Cu, Mg, Mn and Mo) in fruit crops. Int. J. Curr. Microbiol. App. Sci., 6 (6): 3240-3250.

الملخص العربي

تقييم النمو ومحصول الثمار وإنتاجية الزيت الطيار والمكونات الكيميائية للكزبرة تحت معدلات مختلفة من التسميد الفوسفوري والبيوماجيك

محمد أحمد إبراهيم عبد القادر'، وليد صبري نصير' و عاصم أحمد سيد أحمد حسن '

¹قسم البساتين (زينة)- كلية الزراعة - جامعة الزقازيق - مصر. ^٢قسم البساتين (خضر)- كلية الزراعة - جامعة الزقازيق - مصر.

أجريت تجربة حقلية بقرية طحا المرج بمركز ديرب نجم، محافظة الشرقية، مصر خلال الموسمين المتتاليين ٢٠٢٢/٢٠٢١ و ٢٠٠٣ و ٢٠،٥ و ٢٥ مللي/ لتر) ومعدلات التسميد المختلفة من الفسفور (صفر، ١٥,٥، ،١٥، و ٣١,٥ فو ٢، فو ٢، أو فدان)، ومعدلات البيوماجيك (صفر، ٣، ٥ و ٢ مللي/ لتر) ومعاملات التداخل بينهما على نمو وإنتاجية نباتات الكزبرة. أشارت النتائج إلى أن تسميد نبات الكزبرة بـ ٣١ كجم فو ٢، أو فدان أدى إلى زيادة معنوية في ارتفاع النبات وعدد الأفرع للنبات والوزن الجاف الكلي للنبات مقارنة بمعدلات الفسفور الفريزة بـ ٣١ كجم فو ٢، أو فدان أدى إلى زيادة معنوية في ارتفاع النبات وعدد الأفرع للنبات والوزن الجاف الكلي للنبات مقارنة بمعدلات الفسفور الأخرى. علاوة على ذلك، فإن أعلى النتائج المحصولية (عدد النوارات للنبات والوزن الجاف الكلي والنبات مقارنة بمعدلات الفسفور الأخرى. علاوة على ذلك، فإن أعلى النتائج المحصولية (عدد النوارات للنبات ومحصول الثمار للنبات والفدان) وإنتاجية الزيت العطري (نسبة الزيت العطري المئور في محصول الزيت العطري للنبات والفدان) وإنتاجية الزيت العطري (نسبة الزيت العطري المأورين البات والفدان) وإنتاجية الزيت العطري (نسبة الزيت العطري المؤدي النبات والفدان) وكذلك محتوى الكلوروفيل الكلي والنسب المئوية في جميع المعري المؤدية ومحصول الزيت العطري للنبات والفدان) وكذلك محتوى الكلوروفيل الكلي والنسب المئوية العطري (نسبة الزيت العلم محروي الفدان) وكذلك محتوى الكلوروفيل الكلي والنسب المؤدية الكربوهيدرات الكلية والفسفور الكلي تم المحصول عليها بالتسميد بمعدل ٢٠، ٤ كجم فو مأه/ فدان. وبشكل عام سجلت أفضل المعاملات لكربوهيدرات الكلية والفسفور الكلي تم المحصول عليها بالتسميد بمعدل ٢٠، ٤ كجم فو مأه/ فدان. وبشكل عام سجلت أفضل المعاملات الكربوهيدرات المدروسة للكزبرة عند رش النبات الكربرة المسمدة بـ ٣ مللي بيوماجيك/ لتر مع وجود فروق معنوية معالم الأخرى تحتوى الأخرى تحق ول ألفن الرائت برائب المعاميات الكربوهين معام الحالت، مو والمحصول عليها بالموسم بـ ٣ مللي بيوماجيك/ لتر مع وجود فروق معنوية معام المالات المدروسة المعدلات الأخرى تحت الدراسة. وفي معظم الحالات، سجلت نباتات الكزبرة المسمدة بـ ٣ كجم فو مأه/ لذان والرش بـ ٣ مللي/ لتر من البيوماجيك ألأخرى تحت الدراسة. وفي معظم الحالات، سجلت نباتات الكزبرة المسمدة بـ ٣ كجم فو مأه/ وانشر بـ ٣ مللي

الكلمات المفتاحية: الكزيرة، الفسفور، البيوماجيك، النمو، محصول الثمار، الزيت الطيار، الكلوروفيل