

Egyptian Journal of Chemistry http://ejchem.journals.ekb.eg/



CrossMark

# PHYTOCONSTITUENTS, PHARMACOLOGICAL AND TRADITIONAL USES OF CROCUSSATIVUS Linn.: AN UPDATED REVIEW

# Adil Farooq Wali<sup>1</sup>, Jayachithra Ramakrishna Pillai<sup>1</sup>, Sirajunisa Talath<sup>1\*</sup>, Bhoomendra Bhongade<sup>1</sup>, Rania Hamed Ghanem<sup>2</sup>

<sup>1</sup>Department of Pharmaceutical Chemistry, RAK College of Pharmacy, RAK Medical and Health Sciences University, Ras Al Khaimah 11172, United Arab Emirates <sup>2</sup>Department of General Education, RAK Medical and Health Sciences University, Ras Al Khaimah 11172,

United Arab Emirates

#### Abstract

*Crocus sativus* Linn., (family- Iridaceae) commonly known as saffron (Kesar), is grown widely in tropical and subtropical regions and is used both in the home and for medicine. Various chemical constituents present in the stigma of *Crocus sativus*, including crocetin (14), crocin (15), safranal (16) and picrocrocin (17) which are very important volatile and aromatic compounds. The presence of these constituents makes the herb very costly and imparts different medicinal properties to it. Since prehistoric times, saffron is used as a traditional/ herbal medicine in Asian countries. It is reported that *Crocus sativus* L. has antioxidant, aphrodisiac, antigenotoxic, antiproliferative, anxiolytic, anticonvulsant, antidepressant, antinociceptive, hypotensive, anti-inflammatory and relaxant effects. In this review, a comprehensive detail of the salient features, chemical constituents, and therapeutic uses of *C. sativus* L. has been highlighted.

Keywords: Saffron, Crocetin, Crocus sativus L., Crocin, Safranal

#### **1. Introduction**

One of the foremost costly herbs in the world, Crocus sativus from the family Iridaceae and is mostly called Saffron. From the French term 'Saffran', the word saffron has been derived, which was acquired from 'safranum', which is a Latin word, and from the Arabic word 'asfar' (meaning 'yellow').<sup>1</sup> It is widely distributed in Iran and Spain, but is also cultivated on a large scale in Africa, Greece, India, and China. Crocus sativus prefers well-drained soils to grow and is an autumn flowering herb. This herb usually flowers in October month and mostly in leaf form from October to May.1 It has hermaphrodite, light purple flowers. The best feature of the light purple saffron flowers are the three threadlike reddish-colored stigmas (25-30 mm long), drooping over the petals towards the end of the carpels.<sup>2</sup> This stigma part of the Crocus sativus flower is the most important and has been used as a spice and as a natural pigment.<sup>3,4</sup> The flower also has three yellow stamens, which are not collected as it has no active components. Crocus sativus blooms once a year and within a short period of time it has to be collected. The flowers can be hand-picked from October to November in 3 to 4 weeks. The high price of saffron

<sup>\*</sup>Corresponding author e-mail: sirajunisa@rakmhsu.ac.ae

Received date 04 October 2023; revised date 31 January 2024; accepted date 03 February 2024

DOI 10.21608/EJCHEM.2024.240039.8710

<sup>©2024</sup> National Information and Documentation Center (NIDOC)

is related to its method of cultivation.<sup>5</sup> The corms, or bulb, which is the underground part of the plant, is used to produce new plants, and each bulb produces one to seven flowers. It requires18 °C for germination and it requires nearly 1-6 months and nearly 3 years is required to flower.<sup>6,7</sup> The chemicals picrocrocin and safranal are responsible for the peculiar hay-like fragrance and the bitter taste of saffron.<sup>8</sup> Crocin, Picrocrocin, and safranal present in saffron are responsible for the highest value of saffron stigmas.<sup>9,10</sup>

#### Traditional Usage

In folk medicine and in ayurveda, Crocus sativus L. (Saffron) stigmas were used for various activities like aphrodisiac, antispasmodic, expectorant, antidepressant, and stomachic agent.<sup>11-13</sup> It was also used in several folk remedies to treat scarlet fever, smallpox, colds, asthma, and eye and heart ailments.<sup>14-16</sup> It was used in many opioid formulations to relieve pain from the 16<sup>th</sup> to 19<sup>th</sup> centuries.<sup>17</sup>

#### 2. Chemistry and Phytoconstituents

primary Crocus sativusL. (saffron) contains metabolites such as carbohydrates, minerals, fats, vitamins, and many volatile and non-volatile components 10 as sown in Figure-1. Its phytochemistry has been extensively studied, revealing the presence of various secondary metabolites such as apcarotenoids, flavonoids, anthocyanins and phenolic compounds. The apocarotenoids are mainly crocins, crocetin, picrocrocin, and safranal which is present in saffron.Crocins are responsible for the characteristic color of saffron and have antioxidant and antiinflammatory properties Figure 2. These componentsinclude different βαand (zeaxanthin) carotenesflavonoids, carotenoids and lycopene.<sup>18</sup>However, the four main bioactive compounds of saffron crocetin (8,8'are diapocarotene-8,8'-dioic acid 10), crocin (8,8'diapocarotene-8,8'-dioic acid-bis -(6 -O - β-Dglucopyranosyl-D-glucopyranosyl ester), picrocrocin (4-beta-d-glucopyranosyloxy-2,6,6-

trimethylcyclohex-1-ene-1- carboxaldehyde), safranal(2,6,6-trimethylcyclohexa-1,3-diene-1-

carboxaldehyde).19Broken carotenoid compounds

Egypt. J. Chem. 67, No.8 (2024)

crocin and crocetin give *Crocus sativus*L. golden yellow-orange color. Safranal, an oxidation product of carotenoids, gives saffron its flavor, while picrocrocin, a glucoside, gives it its bitter taste.<sup>18</sup>

Crocin  $^{20}(15)$  is one of the key components and is responsible for the color of saffron. Crocin can be a monoglycosyl or can be a diglycosyl polyene ester of crocetin and follows the class of hydrophilic carotenoids. Crocetin (14) is 8,8'-diapo-8,8'carotenoic acid, which is a hydrophobic diterpenic dicarboxylic acid <sup>21</sup> Picrocrocin (17) is a bitter glucoside present in Saffron which is composed of a carbohydrate and an aldehyde submolecule Safranal (16). Picrocrocin is the glycoside of the terpene aldehyde Safranal and is produced by oxidative cleavage of Carotenoid zeaxanthin (19).<sup>22</sup>Safranal, the volatile oil that is responsible for the distinctive aroma of saffron and is less bitter than Picrocrocin <sup>23,24</sup>and consists of a majority volatile quantity in some fractions the dry saffron.<sup>22</sup> The second molecule responsible for the aroma of saffron is Lanierone (2-hydroxy-4,4,6-trimethyl-2,5cyclohexadien-1-one) (25), a pheromone and a volatile component, which imparts saffron a dried hay-like aroma. Although it is present in small quantities compared to Safranal, which gives the characteristic fragrance of saffron.<sup>22</sup>Dry saffron has to be stored in air-tight and light-resistant containers, as it is heat resistant and very pH sensitive and can be sensitive to light and oxidizing agents.

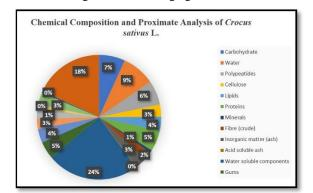


Fig 1. Chemical Composition and Proximate Analysis of *Crocus* sativus L. (Saffron)

Numerous studies have proved the presence of vitamins such as riboflavin and thiamine, anthocyanins, amino acids, proteins, starches, minerals, gums, flavonoids, and bioflavonoids in *Crocus sativus* species.<sup>26,27</sup> Crocetin which is present in Saffron has been found to be mainly responsible for its therapeutic and pharmacological activities.<sup>28</sup>

#### 3. Therapeutic Applications

Studies have reported that *Crocus sativus*L has various pharmacological and therapeutic activities.<sup>29,30</sup>The therapeutic activities of saffron is mainly due the presence of apocarotenoids such as crocin, crocetin, picrocrocin and safranal. Other bioactive compounds like anthocyanins, flavonoids and phenolics are also responsible for its therapeutic activities. This valuable herb can be put to medicinal use as

Anticancer and antigenototoxic agent. Among the main plant components of Crocus sativus (crocetin, picrocrocin, crocin and safranal), crocin and safranal are the only components that show excellent therapeutic activity against cancer and can prevent tumor cell proliferation. Many studies have reported that Crocus sativus crocetin exhibits significant antiproliferative activity. It also demonstrated inhibition in cellular RNA and DNA synthesis. Crocus sativus is found to reduce the viability of HeLa cells in a dose-dependent manner. Crocetin shows a dose-dependent reduction in breast cancer cell proliferation. Crocin from Crocus sativus also can significantly inhibit cell proliferation in colorectal cancer cells. These studies proposed that isolated carotenoid components and saffron itself might be used as potential chemo preventive agents against cancer.30,31

Antihypertensive agent. Many investigations showed the effect of *Crocus sativus*L. flower extract on blood pressure when tested in rats. Various extracts of *Crocus sativus* petals showed a dose-dependent reduction in basal blood pressure.<sup>32</sup> The flavonoids and polyphenols present in *Crocus sativus* can help with cardiovascular regulations. Crocin isolated from *Crocus sativus* showed a significant reduction in hypertension when tested in rats.<sup>32,33</sup>

Anticonvulsant agent. Many studies report that the ethanolic extract of *Crocus sativus* can possess an anticonvulsant effect when tested in mice. In many countries, *Crocus sativus* had been used traditionally as an anticonvulsant agent. It was shown that *Crocus sativus* extracts decreased motor activity in mice and exhibited extended sleeping time. This activity shown by the extracts may be due to secondary metabolites such as crocin, crocetn, and safranal present in *Crocus sativus*. Studies have shown that safranal can delay the onset of tonic convulsions, shorten the duration of seizures, and protect mice from death in a dose-dependent manner. Crocin did not show anticonvulsant activities with dose of 22 mg / kg, ip .<sup>34</sup>

**Antitussive agent.** The *Crocus sativus* exhibited antitussive activity when tested in Guinea pigs. The ethanolic extracts of *Crocus sativus* proved to reduce the number of coughs in a dose-dependent manner when tested. There was no antitussive activity with the secondary metabolite crocine when tested.<sup>35</sup>

**Anxiolytic agent.** The anxiolytic properties of isolated crocin and safranal were assessed by the elevated plus maze test, and locomotor activity was assessed by the open field test and motor coordination with the rotarod test. There was a dose-dependent reduction in locomotor activity by the aqueous extract. No anxiolytic, hypnotic, or myorelaxation effects were demonstrated with crocin. Safranal did not demonstrate any effects on motor coordination. But there were significant axiolytic and hypnotic effects shown by the aqueous extract and the Safranal.<sup>36</sup>

**Antidepressant agent.** Ethanolic extracts of *Crocus sativus petals* were evaluated for antidepressant activity using a forced swim test against the standard drug fluoxetine HCL. These extracts improved mobility time in mice compared to the control group. The study proved that *Crocus sativus* petals are effective in treating mild to moderate depression.<sup>37,38</sup>*Crocus sativus* petals have been shown to have good antidepressant activity in comparison to its stigma.<sup>39</sup>

**Relaxant agent.** Ethanolic and water extracts of *Crocus sativus* showed a significant relaxant effect in a dose-dependent manner when compared with theophylline. Safranal also proved to possess relaxant activity, but compared with the extract it showed less activity. The extracts also showed a relaxant effect on the smooth muscles of the trachea. Crocetin also has vaso relaxation in endothelial vessels.<sup>40</sup>

Anti-Alzheimer's Agent. Saffron contains a carotenoid called transcrocin-4, which is an ester of crocetin and can inhibit  $\beta$ - fibrillogenesis which is produced by the oxidation of fibrils of amyloid  $\beta$ -peptide fibrils in Alzheimer's disease. Studies

proved that the extracts of C. sativus stigma can inhibit this in a dose-dependent manner.41

Hypolipidemic agent. It is proved that the Crocus sativus extracts exhibit lipid lowering effects. It can be due to the effect of the secondary metabolite crocin by obstructing pancreatic lipase, thus inhibiting fat and cholesterol absorption. Studies shows the extracts of saffron can reduce the elevated concentrations of lipid in the serum.<sup>42</sup>

Antinociceptive effect: This effect of the various extracts of Crocus sativus stigma and petals were evaluated using writhing test and hot plate method. Both stigma and petal extracts produced significant antinociceptive effect. The presence of safranal in saffron is what gives it its strong antinociceptive properties.<sup>28</sup>

Anti-inflammatory agent. It has been reported that the anti-inflammatory effects of stigmas and saffron petals were assessed using xylene-induced ear edema in mice and formalin-induced edema in rat paws. This study supports the traditional use of saffron in anti-edema drugs. 28

Antioxidant agent. The radical scavenging activity of Saffron is evaluated in the alcoholic extract and for its metabolites Safranal and Crocin. The results showed significant radical scavenging activity; henceforth, it may be used in cosmetics as anti-aging and also as a food supplement.<sup>43</sup>The secondary metabolite of saffron, Crocin, possessed a greater radical scavenging activity compared to alpha tocopherol in some studies.44

Antipruritic and emollient agent. Numerous studies have shown that topical preparations of Crocus sativus are effective in atopic dermatitis, ichthyosis vulgaris, and other less severe dry skin conditions.45

Cardioprotective agent. Saffron and its secondary metabolite crocetin. shows cardio protective effects by decreasing lactate dehydrogenase which is a cardiac marker, and increasing the mitochondrial potential of cardiomyocytes.29,46 norepinephrine-treated The calcium-antagonizing effects of saffron have also been reported. It can inhibit the extracellular Ca2+ entry via the receptor-mediated Ca2+ channels and voltage-gated Ca2+ channels.47 Crocetin has been shown to have good antioxidant activity and, therefore, prevent norepinephrine-induced can

cardiac hypertrophy. Increased levels of antioxidant enzymes also significantly improved norepinephrineinduced myocardial changes.47

Anti-diabetic agent. Anti-diabetic activity is evaluated in Crocetin, which is the main secondary metabolite of Saffron.<sup>48</sup> The extract of *Crocus sativus* has been studied for its antidiabetic activity in rats. The extract was found to be effective in lowering fasting blood sugar levels in mild and severely diabetic rats. It has also been shown to lower HbA1C levels.49

Learning and Memory Potentiating Agent. The Crocus sativus extracts and crocin were evaluated for learning and memory potentiating skills. Crocin has been found to improve spatial learning and memory disturbance. It also possess neuro protective effects against oxidative stress. Some studies have shown that crocin can be used to inhibit amnesia in rats. It has also been shown to attenuate cognitive deficits in rats. Crocin improved the learning and memory abilities measured by MWM of deleterious effects in rats. Therefore, Crocus sativus and its constituents, mainly crocin, can improve memory and learning skills.50,51

Anti-Parkinson agent. It is suggested that Crocetin, the main constituent of Crocus sativus, can be used in the treatment of focal ischemia. This study was carried out in rats in a central cerebral artery occlusion model and demonstrated that decreased enzyme activity such as superoxide dismutase, Na + K + -ATPase, and catalase could be overcome by pretreating animals with crocetin.<sup>52</sup> Many studies have shown that Crocus sativus and crocetin possess defensive activity on the development of Parkinson's disease.53

Respiratory ailments. Crocus sativus has shown a respiratory relaxing effect in guinea pigs by tracheal chain trial. The aqueous and ethanol extract and the constituent Safranal produced a good relaxing effect compared to theophylline and saline was used as negative control. It is suggested that Saffron can be used for various respiratory diseases such as asthma.54,55

Effects on uterus in menstrual disorders. Crocus sativus is traditionally used to regulate menstrual periods and soothe the lumber pains that occur along with menstrual periods. It is suggested that leucorrhoea and hysteria, which are concerns of women, can also be reduced using saffron. Saffron

pessaries could be used for painful conditions of the uterus.  $^{56}\,$ 

**Effects on the Eye:** Crocin, one of the main components of *Crocus sativus*, causes vasodilation, increases blood flow to the retina and choroid, and improves retinal function. May be used for ischemic retinopathy and age-related macular degeneration leading to blindness.<sup>57</sup>

**Effect on sexual dysfunction.** The aphrodisiac activity of the extracts of Crocin, Safranal, and *Crocus sativus* was studied in male rats. The extracts of *Crocus sativus* and crocin exhibited a significant effect on sexual function in patients with erectile dysfunction with increased number and duration. Some studies have shown that *Crocus sativus* extracts can elevate testosterone levels. It can improve sexual function in both men and women with major depression.<sup>58</sup>

Schizophrenia: Several studies have examined the effects of *Crocus sativus* extracts on

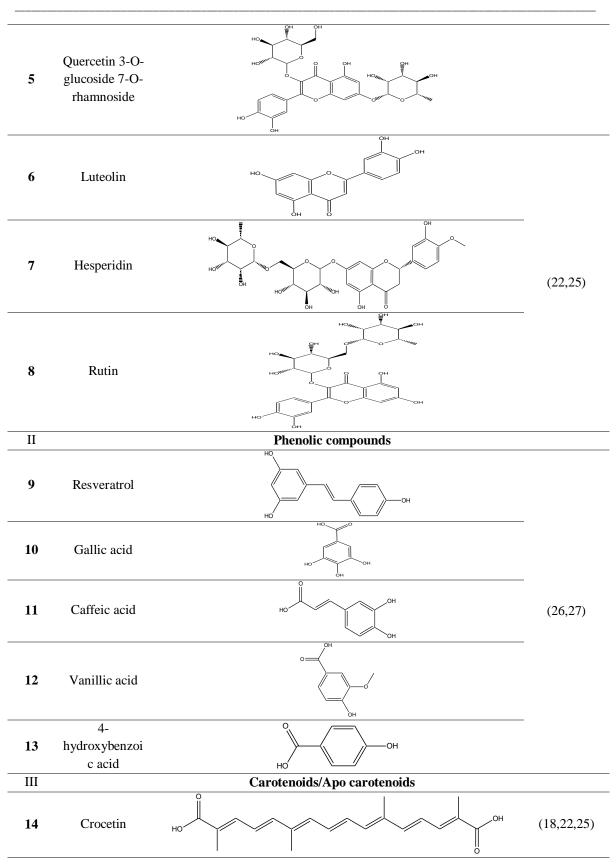
Figure 2. Chemical constituents present in Crocus sativus L

schizophrenia. Crocin has been found to attenuate ketamine-induced ataxia and hypermotility. The counteraction of crocin on ketamine-induced social isolation in social interaction is also studied. And it has been shown that there is no side effect in schizophrenic patients treated with crocin.<sup>59</sup>

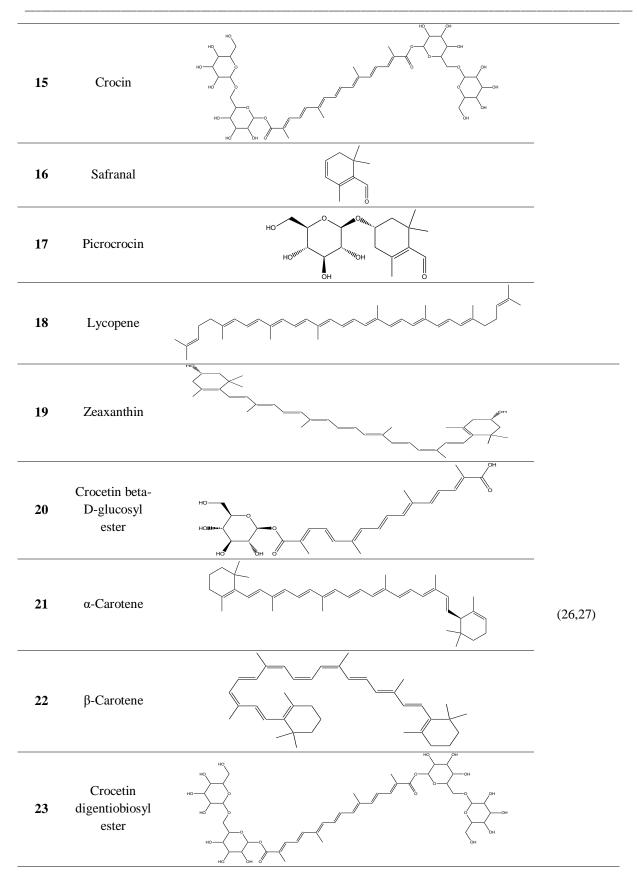
**Effects on the spinal cord: 4** Spinal cord injury (SCI) is an injury caused by trauma rather than a disease that damages the spinal cord or nerve roots. The effects of crocin on chronic pain were investigated in an animal model (female Wistar rats). The treatment of chronic pain resulting from spinal cord injury has been shown to be preventable by crocin, which reduces calcitonin gene-related peptide (CGRP), a key mediator of pain and inflammation.<sup>60</sup>

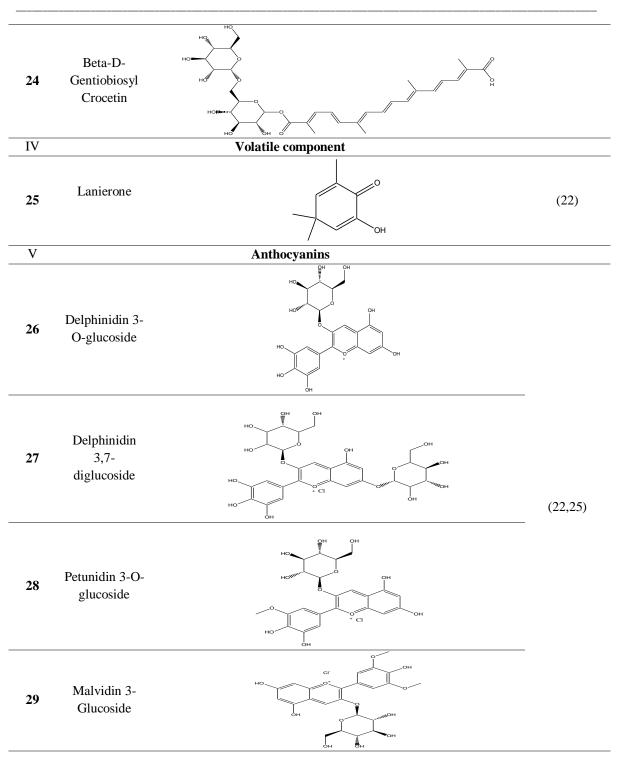
SI No	Chemical constituents		References
Ι		Flavonoids	
1	Kaempferol 3- O-sophoroside		
2	Pyrogallol	но он	
3	Isorhamnetin 3-O- sophoroside		(25)
4	Kaempferol 3- O-rutinoside		

Egypt. J. Chem. 67, No. 8 (2024)



*Egypt. J. Chem.* **67**, No.8 (2024)





## 4. Conflicts of interest

The authors disclose no conflicts of interest.

## 5. Formatting of funding sources

The authors would like to present their gratitude to RAKMHSU for financial support on this research project RAKMHSU-REC-7-2017-F-P.

90

#### 6. Acknowledgments

The authors would like to express their profound appreciation to the President of RAK Medical and Health Sciences University in Ras Al Khaimah, UAE, and the Dean of RAK College of Pharmacy in Ras Al Khaimah, UAE, for providing the necessary facilities for the completion of this research effort.

#### 7. References

- Khazdair MR, Boskabady MH, Hosseini M, Rezaee R, M Tsatsakis A. The effects of Crocus sativus (saffron) and its constituents on nervous system: A review. Avicenna J Phytomed. 2015; 5(5):376-91.
- Srivastava R, Ahmed H, Dixit RK, Dharamveer, Saraf SA. Crocus sativus L.: A comprehensive review. Pharmacogn Rev. 2010; 4(8):200-8.
- Xing B, Li S, Yang J, Lin D, Feng Y, Lu J, Shao Q. Phytochemistry, pharmacology, and potential clinical applications of saffron: A review. J Ethnopharmacol. 2021; 281:114555.
- Ghaffari S, Roshanravan N. Saffron; An updated review on biological properties with special focus on cardiovascular effects. Biomed Pharmacother. 2019; 109:21-27.
- Bostan HB, Mehri S, Hosseinzadeh H. Toxicology effects of saffron and its constituents: a review. Iran J Basic Med Sci. 2017; 20(2):110-121.
- 6. Maggi MA, Bisti S, Picco C. Saffron: Chemical Composition and Neuroprotective Activity. Molecules. 2020; 25(23):5618.
- Colapietro A, Mancini A, D'Alessandro AM, Festuccia C. Crocetin and Crocin from Saffron in Cancer Chemotherapy and Chemoprevention. Anticancer Agents Med Chem. 2019; 19(1):38-47.
- Hosseini A, Razavi BM, Hosseinzadeh H. Saffron (Crocus sativus) petal as a new pharmacological target: a review. Iran J Basic Med Sci. 2018; 21(11):1091-1099.
- Shafiee M, Arekhi S, Omranzadeh A, Sahebkar A. Saffron in the treatment of depression, anxiety and other mental disorders: Current evidence and potential mechanisms of action. J Affect Disord. 2018; 227:330-337.
- 10. Zheng J, Zhou Y, Li Y, Xu DP, Li S, Li HB. Spices for Prevention and Treatment of Cancers. Nutrients. 2016; 12(8):495.
- 11. Omidkhoda SF, Hosseinzadeh H. Saffron and its active ingredients against human disorders: A literature review on existing clinical evidence. Iran J Basic Med Sci. 2022; 25 (8):913-933.

- 12. Hausenblas HA, Saha D, Dubyak PJ, Anton SD. Saffron (Crocus sativus L.) and major depressive disorder: a meta-analysis of randomized clinical trials. J Integr Med. 2013; 11(6):377-83
- 13. Wang Y, Han T, Zhu Y, Zheng CJ, Ming QL, Rahman K, Qin LP. Antidepressant Properties of Bioactive Fractions from the Extract of Crocus sativus L. J. Nat Med. 2010; 64:24-30.
- 14. Abdullaev FI, Espinosa-Aguirre J J. Biomedical Properties of Saffron and its Potential Use in Cancer Therapy and Chemoprevention Trials. Cancer Detect Prev. 2004; 28: 426-432.
- 15. Carmona M, Sánchez AM, Ferreres F, Zalacain A, Tomás-Barberán F, Alonso GL. Identification of the Flavonoid Fraction in Saffron Spice by LC/DAD/MS/MS: Comparative Study of Samples from Different Geographical Origins. Food Chem. 2007;100: 445-450.
- 16. Nemati H, Boskabady M, AhmadzadefVostakolaei H. Stimulatory Effect of Crocus sativus (Saffron) on Beta2-Adrenoceptors of Guinea Pig Tracheal Chains. Phytomed. 2008; 15: 1038-1045.
- 17. Schmidt M, Betti G, Hensel A. Saffron in Phytotherapy: Pharmacology and Clinical Uses. Wien Med Wochenschr. 2007; 157: 315-9.
- 18. Noori SMA, Hashemi M, Ghasemi S. A Comprehensive Review of Minerals, Trace Elements, and Heavy Metals in Saffron. Curr Pharm Biotechnol. 2022; 23(11):1327-1335.
- Melnyk JP, Wang S, Marcone MF. Chemical and Biological Properties of the World's Most Expensive Spice: Saffron. Food Res. Int. 2010; 43: 1981-1989.
- 20. Dar RA, Shahnawaz M, Malik SB, Sangale MK, Ade AB, Qazi PH. Cultivation, distribution, taxonomy, chemical composition and medical importance of Crocus sativus. J Phytopharmacol. 2017; 6(6):356-8.
- 21. Kothari D, Thakur R, Kumar R. Saffron (Crocus sativus L.): Gold of the spices—a comprehensive review. Horticulture, Environment, and Biotechnology. 2021; 62(5):661-77.
- Mykhailenko O, Ivanauskas L, Bezruk I, Sidorenko L, Lesyk R, GeorgiyantsV . Characterization of phytochemical components of Crocus sativus leaves: A new attractive byproduct. Scientia Pharmaceutica. 2021; 89(2):28.
- 23. Jadouali SM, Atifi H, Mamouni R, Majourhat K, Bouzoubaâ Z, Laknifli A, Faouzi A. Chemical characterization and antioxidant compounds of flower parts of Moroccan crocus sativus L. Journal of the Saudi Society of Agricultural Sciences. 2019; 18(4):476-80.

Egypt. J. Chem. 67, No. 8 (2024)

- 24. Haller H, Anheyer D, Cramer H, Dobos G. Complementary therapies for clinical depression: an overview of systematic reviews. BMJ Open. 2019; 9(8):e028527
- 25. Rayees Ahmad Bakshi, Navdeep Singh Sodhi, Idrees Ahmed Wani, Zakir Showkat Khan, Bhavnita Dhillon, Adil Gani. Bioactive constituents of saffron plant: Extraction, encapsulation and their food and pharmaceutical applications. Applied Food Research. 2022; 2(1):100076
- 26.Li Puma S, Landini L, Macedo SJ Jr, Seravalli V, Marone IM, Coppi E, Patacchini R, Geppetti P, Materazzi S, Nassini R, De Logu F. TRPA1 mediates the antinociceptive properties of the constituent of Crocus sativus L., safranal. J Cell Mol Med. 2019; 23(3):1976-1986
- 27.Zeinali M, Zirak MR, Rezaee SA, Karimi G, Hosseinzadeh H. Immunoregulatory and antiinflammatory properties of Crocus sativus (Saffron) and its main active constituents: A review. Iran J Basic Med Sci. 2019; 22(4):334-344.
- 28. Forouzanfar F, Hosseinzadeh H. Medicinal herbs in the treatment of neuropathic pain: a review. Iran J Basic Med Sci. 2018; 21(4):347-358.
- 29. Butnariu M, Quispe C, Herrera-Bravo J, Sharifi-Rad J, Singh L, Aborehab NM, Bouyahya A, Venditti A, Sen S, Acharya K, Bashiry M, Ezzat SM, Setzer WN, Martorell M, Mileski KS, Bagiu IC, Docea AO, Calina D, Cho WC. The Pharmacological Activities of *Crocus sativus* L.: A Review Based on the Mechanisms and Therapeutic Opportunities of its Phytoconstituents. Oxid Med Cell Longev. 2022;14: 8214821.
- 30. Khalaf HA, El-Mansy AAE. The possible alleviating effect of saffron on chlorpyrifos experimentally induced cardiotoxicity: Histological, immunohistochemical and biochemical study. Acta Histochem. 2019; 121(4):472-483.
- 31.Lambrianidou A, Koutsougianni F, Papapostolou I, Dimas K. Recent Advances on the Anticancer Properties of Saffron (Crocus sativus L.) and Its Major Constituents. Molecules. 2020; 26(1):86.
- 32. Gezici S. Comparative anticancer activity analysis of saffron extracts and a principle component, crocetin for prevention and treatment of human malignancies. J Food Sci Technol. 2019; 56(12):5435-5443.
- 33.Setayesh L, Ashtary-Larky D, Clark CCT, Rezaei Kelishadi M, Khalili P, Bagheri R, Asbaghi O, Suzuki K. The Effect of Saffron Supplementation on Blood Pressure in Adults: A Systematic Review and Dose-Response

Meta-Analysis of Randomized Controlled Trials. Nutrients. 2021; 13(8):2736.

- RouhiBoroujeni H, Kiani S. Therapeutic effects of Crocus sativus: An overview of systematic reviews. Future Natural Products. 2016; 2(1):48-55.
- Al-Snafi AE. The pharmacology of Crocus sativus-A review. IOSR Journal of Pharmacy. 2016; 6(6):8-38.
- 36. Hosseinzadeh H, Ghenaati J. Evaluation of the Antitussive Effect of Stigma and Petals of Saffron (Crocus sativus) and its Components, Safranal and Crocin in Guinea-pigs. Fitoterapia. 2006; 77:446-8.
- 37.Pitsikas N, Boultadakis A, Gergiadou G, Tarantilis PA, Sakellaridis N. Effects of the Active Constituents of Crocus sativus L. in An Animal Model of Anxiety. Phytomed. 2008; 15:1135-9.
- 38. Moshiri E, Basti AA, Noorbala AA, Jamshidi AM, Abbasi SH, Akhondzadeh S. Crocus sativus L. (petal) in the Treatment of Mild-to-Moderate Depression: A Double-blind, Randomised and Placebo-controlled Trial. Phytomed. 2006; 13: 607-11.
- 39. Noorbala AA, Akhondzadeh S, Tamacebi-Pour N, Jamshedi AH. Hydro-alcoholic Extract of Crocus sativus L. versus Fluoxetine in the Treatment of Mild to Moderate Depression: A Double-Blind Randomized Pilot Trial. J. Ethnopharmacol. 2005; 97: 281-4.
- 40. Fernández-Albarral JA, de Hoz R, Ramírez AI, López-Cuenca I, Salobrar-García E, Pinazo-Durán MD, Ramírez JM, Salazar JJ. Beneficial effects of saffron (Crocus sativus L.) in ocular pathologies, particularly neurodegenerative retinal diseases. Neural Regen Res. 2020; 15(8):1408-1416.
- Shahdadi H, Barati F, Bahador RS, Eteghadi A. Clinical applications of saffron (Crocus sativus) and its constituents: A literature review. Der Pharmacia Lettre. 2016; 8(19):205-9.
- 42. Baba SA, Malik AH, Wani ZA, Mohiuddin T, Shah Z, Abbas N, Ashraf N. Phytochemical analysis and antioxidant activity of different tissue types of Crocus sativus and oxidative stress alleviating potential of saffron extract in plants, bacteria, and yeast. South African Journal of Botany. 2015; 99:80-7.
- 43. Papandreou MA, Kanakis CD, Polissiou MG, Effhimiopoulos S, Cordopatis P, MargarityM, Lamari FN . "Inhibitory Activity on Amyloid-beta Aggregation and Antioxidant Properties of Crocus sativus Stigmas Extract and its Crocin Constituents". J. Agric Food Chem. 2006; 54: 8762-8.

Egypt. J. Chem. 67, No.8 (2024)

- 44. Hosseinzadeh H, Sadeghnia HR. "Protective Effect of Safranal on Pentylenetetrazol-Induced Seizures in the Rat: Involvement of Gabaergic and Opioids Systems". Phytomed. 2007; 14: 256-62.
- 45. Chatterjee S, Datta RN, Bhattacharyya D, Bandopadhyay SK. "Emollient and Antipruritic Effect of Itch Cream in Dermatological Disorders: A Randomized Controlled Trial". Res Letter. 2005; 37:253-254.
- 46. Hosseinzadeh H, Talebzadeh F. "Anticonvulsant Evaluation of Safranal and Crocin from Crocus Sativus in Mice". Fitoterapia. 2005; 76: 722-724.
- 47. Kadoglou, Nikolaos P E et al. "The cardiovascular-protective properties of saffron and its potential pharmaceutical applications: A critical appraisal of the literature." Phytotherapy research : PTR. 2021; 35(12):6735-6753.
- 48. El Midaoui A, Ghzaiel I, Vervandier-Fasseur D, et al. Saffron (Crocus sativus L.): A Source of Nutrients for Health and for the Treatment of Neuropsychiatric and Age-Related Diseases. Nutrients. 2022; 14(3):597
- 49. Liu N, Yang Y, Mo S, Liao J, Jin J. "Calcium Antagonistic Effects of Chinese Crude Drugs: Preliminary Investigation and Evaluation by 45 Ca". Appl RadiatIsot. 2005; 63: 151-5.
- 50. Shen XC, Qian ZY. "Effects of Crocetin on Antioxidant Enzymatic Activities in Cardiac Hypertrophy Induced by Norepinephrine in Rats". Pharmazie. 2006; 61:348-52.
- 51. Sofiyan S. "Effect of Saffron (Crocus sativus) on Neurobehavioral and Neurochemical Changes in Cerebral Ischemia in Rats". J. Med Food. 2006; 9: 246-253.
- 52. Ahmad AS, Ansari MA, Ahmad M, Yousuf S, Hoda MN, Islam F. "Neuroprotection by Crocetin in a Hemi-Parkinsonian Rat Model". PharmacolBiochemBehav. 2005; 81:805-13.
- 53. Boskabady MH, Aslani MR. "Relaxant Effect of Crocus sativus (Saffron) on Guinea-pig Tracheal Chains and its Possible Mechanisms". J. Pharm Pharmacol. 2017; 58: 1385-90.
- 54. Heitmar R, Brown J, Kyrou I. Saffron (Crocus sativus L.) in Ocular Diseases: A Narrative Review of the Existing Evidence from Clinical Studies. Nutrients. 2019; 11(3):649.
- 55.Xi L, Qian Z, Xu G, Zheng S, Sun S, Wen N, Sheng L, Shi Y, Zhang Y. "Beneficial Impact of Crocetin, A Carotenoid From Saffron, on Insulin Sensitivity in Fructose-Fed Rats". J. NutrBiochem. 2007; 18:64-72.
- 56. Xiang M, Yang M, Zhou C, Liu J, Li W, Qian Z. "Crocetin Prevents Ages-Induced Vascular Endothelial Cell Apoptosis". Pharmacol Res. 2006;54: 268-274.

- 57. Akhondzadeh BA, Moshiri E, Noorbala AA, Jamshidi AH, Abbasi SH, Akhondzadeh S. "Comparison of Petal of Crocus sativus L.and Fluoxetine in the Treatment of Depressed Outpatients: A Pilot Double-Blind Randomized Trial." Prog Neuropsychopharmacol Biol Psychiatry. 2007;31: 439-42.
- 58. Sepahi S, Ghorani-Azam A, Hossieni SM, Mohajeri SA, Khodaverdi E. Pharmacological Effects of Saffron and its Constituents in Ocular Disorders from in vitro Studies to Clinical Trials: A Systematic Review. CurrNeuropharmacol. 2021;19(3):392-401.
- 59. Mzabri I, Addi M, Berrichi A. Traditional and modern uses of saffron (Crocus sativus). Cosmetics. 2019;6(4):63.
- 60. Ochiai T, Ohno S, Soeda S, Tanaka H, Shoyama Y, Shimeno H. "Crocin Prevents the Death of Rat Pheochromyctoma (PC-12) Cells by its Antioxidant Effects Stronger Than Those of Alphatocopherol". Neurosci Lett. 2004;362: 61-4.
- Scuto M, Modafferi S, Rampulla F, Zimbone V, Tomasello M, Spano S, Ontario ML, Palmeri A, Salinaro AT, Siracusa R, Di Paola R. Redox modulation of stress resilience by Crocus Sativus L. for potential neuroprotective and anti-neuroinflammatory applications in brain disorders: From molecular basis to therapy. Mechanisms of Ageing and Development. 2022; 21:111686.