Military Technical College Kobry El-Kobbah, Cairo, Egypt



9<sup>th</sup> International Conference on Civil and Architecture Engineering ICCAE-9-2012

# New Concrete Admixtures for Improved the Mechanical Properties of Concrete

A. Tamim<sup>(1)</sup>, A.Z.Gomaa<sup>(2)</sup>, F. Hussein<sup>(3)</sup> and H. Hegazy<sup>(4)</sup>

### Abstract

The reaction product of linseed oil fatty acid and diethanol amine was used as a concrete admixture. It has multiple benefits; it reduces the required water content for a concrete mixture by about 13% (by adding admixture equal 0.1% of cement content) and also slows the corrosion of reinforcing steel in concrete. By reducing the water / cement ratio a higher compressive strength is produced without increasing the amount of cement. It acts as an accelerating admixture which reduces initial and final setting time rate of concrete. Also it can be used as corrosion inhibitor which imparts a defensive strategy for concrete structures in marine atmosphere, high way bridges and others.

This admixture is classified as F group according to ASTM C 494. In the present study, the authors will concentrate on the effect of the admixture on improving the mechanical properties of concrete. The comparison of the new admixture and a commercial one on the concrete properties showed that, this admixture improved mechanical properties by about 20% more than commercial admixture.

Keywords: concrete, mechanical properties, concrete admixture.

## 1-Introduction

Chemical admixtures are some ingredients that added to concrete other than portland cement, water, and aggregate which are added to the mix immediately during mixing.

Producers use admixtures primarily to reduce the cost of concrete construction, to modify the properties of hardened concrete, to ensure the quality of concrete during mixing, transporting, placing, curing, and to overcome certain emergencies during concrete operations <sup>(1)</sup>.

Admixtures are classified according to their function. There are five distinct classes of chemical admixtures: air-entraining, water-reducing, retarding, accelerating, and plasticizers

(1) Mechanical Department, High Institute of Engineering, 15 May City.

(2) Consultant, Email: gomoa11@yahoo.com.

(3) Civil Engineering Department, High Institute of Engineering, 15 May City.

(4) Physical Chemistry Department, National Research Center.

(super plasticizers)<sup>(2,3)</sup>. All other varieties of admixtures f all into the specialty category where these functions include corrosion inhibition, shrinkage reduction, alkali -silica reactivity reduction, workability enhancement, bonding, damp proofing, and coloring. In the following a short summary of the main class es of the chemical admixtures: -

- Air–entraining admixtures: Air-entraining agents enter small air bubbles in the concrete. The major benefit of this is enhanced durability in freeze -thaw cycles, especially relevant in cold climates.
- Water-reducing admixtures usually reduce the required water content for a concrete mixture by about 5 to 10 percent. Consequently, concrete containing a water-reducing admixture needs less water to reach a required slump than untreated concrete. Water reducers are mostly used for hot weather concrete placing and to aid pumping.
- Retarding admixtures: which slow the setting rate of concrete, they are used to counteract the accelerating effect of hot weather on concrete setting. Retarders keep concrete workable during placement and delay the initial set of concrete.
- Accelerating admixtures increase the rate of early strength development, reduce the time required for proper curing and protection, and speed up the start of finishing operations.
- Superplasticizers, or high-range water reducers (HRWR), reduce water content by 12 to 30 percent and can be added to concrete to make high-slump flowing concrete.

Usually fatty acids are added to cement to work as inhibitor. Also fatty acid is used to prevent the pieces from agglomerating. The commercial accelerating admixtures depends mainly on calcium chloride however, it causes corrosion of impeded reinforced steel<sup>(4)</sup>.

# 2-Materials:

2-1 The cement

The used cement was 32.5 N that complies with the requirement of the Egypt ian Standard Specifications  $(ESS 4756-1/2007)^{(5)}$ , and was

Supplied from National Company for cement<sup>(6)</sup>. Table (1) illustrates the analysis of cement used in this study.

Compositions	Percentage (%)
SiO2	20.5 - 21.5
$Al_2O_3$	5.0 - 6.0
Fe <sub>2</sub> O <sub>3</sub>	3.5 - 2.5
CaO	62.5 - 63.5
MgO	Less than 2.5
Na <sub>2</sub> O+K <sub>2</sub> O	Less than 0.6
SO <sub>3</sub>	Less than 3.5
Cl	Less than 1%

### Table (1) Analysis of cement used.

L.O.I (loss on ignition)	Less than 5.0 %
Blaine surface area	$2800 - 3200 \text{ cm}^2/\text{gm}$

### 2-2 The coarse aggregates were crushed stones with two

sizes S1 (0.15 to 5 mm particle size) and S2 (5 to 38.1 mm particle size). Table (2) shows the sieve analysis test results for the used fine and coarse aggregates (size S1 and size S2)<sup>(7)</sup>

Fine	Sieve	5	2.36	1.18	0.6	0.3	0.15
Aggregate	size(mm)						
size S1	% passing	100	96.6	80.8	51.1	24.3	0.6
Coarse	Sieve	38.1	31.5	28.0	20.0	10.0	5
Aggregate	size(mm)						
size S2	% passing	100	100	96.3	88.7	20.2	0.7

Table (3) illustrates the physical properties of the used crushed stone (size S1 and S2)<sup>(8)</sup>. Table (3) properties of crushed stone (Fine and Coarse Aggregates)

Table (5) properties of "erusited stone (1 me and Coarse Aggregates)						
Property	Fine Agg.S1	Coarse Agg.S2				
Specific gravity	2.63	2.5				
Volumetric weight(t/m <sup>3</sup> )	1.595	1.64				
Crushing value	-	15.67 %				
% fine materials(by weight)	2.56	-				

# 3- Experimental Work:

### 3-1 Introduction

The experimental program of this study investigates the effect of adding the new admixture based on diethanol amine and fatty acid and commercial admixture at different dosages to the concrete mixture. Concrete properties are widely varied depending upon many factors; the strength level required, test age, material characteristic, and type of application. The tests have applied on the concrete in two cases fresh concrete and hard concrete. The tests for fresh concrete are setting time, worka bility and reduction of water – cement ratio according Egyptian Standard Specifications (ESS 4756-1/2007). The main test for hard concrete is the compressive strength level with test age. The shape of compressive strength sample is a cube with dimension of 15 cm x 15cm 15cm. The compressive strength was measured after 3,7and 28 days. The concrete mix was designed to give a cube compressive strength of 350 kg/cm<sup>2</sup> after 28 days. Table (4) illustrates the mix proportions (by weight) for one cubic meter of con crete <sup>(9)</sup>. All tests were repeated on commercial admixture, which under the same conditions.

Cement (OPC) (kg)	Sand(S1)	Coarse Agg.(S2)	Water	W/C
	(kg)	(kg)	(liters)	
350	640	1280	175	0.50

Table (4) Mix Proportions per cubic Meter of concrete



#### 3-2 Concrete admixture

The used admixture was prepared in laboratory as amine component based on diethanol amine and fatty acid. This new admixture is called (T1).

#### 3-3 Testing

The following tests have been carried out according to the Requirement of  $(ASTM C-494)^{(10)}$ : Setting time, Workability, Reduction of Water- cement ratio and Compressive strength.

# 4-Results and Discussion:

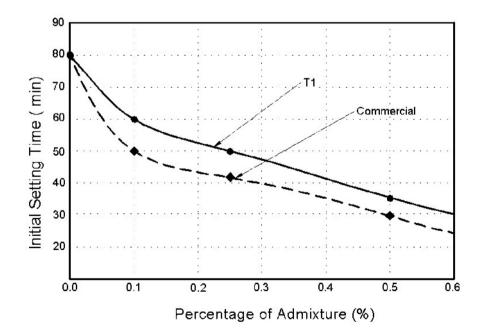
4-1<u>Results of setting time</u>

a- The results of initial setting time were shown in the Table (5) and Fig (1), where the relation between initial setting time and percentage of admixtures T 1 and commercial (control).

Table (5) Relation between initial setting time and percentage of admixtures T 1 and commercial (control).

percentage of admixture	Initial setting time(minutes)				
%	T1 commercial				
0.00	80	80			
0.10	60	50			
0.25	50	42			
0.50	35	29			

Adding (0.1 to 0.5 %) of the admixture T1 reduces the initial setting time by 20%.



Fig(1) Relation between initial setting time and percentage of admixtures (T1 and commercial).

According to these results, the initial setting time is decreased with increasing the percentage of T1 and commercial admixture in concrete mixture. This means that, the admixture T1 is accelerating the initial setting time.

b- The results of final setting time were shown in the Table (6) and Fig (2), where the relation between final setting time and percentage of admixtures T 1 and commercial (control).

Table (6) Relation between final setting time and percentage of admixtures T 1 and commercial (control ).

percentage of admixtures	final setting time(hours)			
%	T1	commercial		
0.00	8	8		
0.10	5.5	4.5		
0.25	4.4	3.7		
0.50	2.8	2.3		

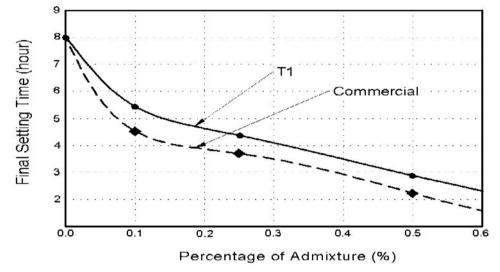


Fig.(2) Relation between final setting time and percentage of admixtures T 1 and commercial.

Adding (0.1 to 0.5 %) of the admixture T1 reduces the initial setting time by 20%. The same effect of admixture T1 on final setting time. The increasing of percentage of T1 and commercial admixtures are accelerating the final setting time of concrete mixtures .

#### 4-2 <u>Results of workability (slump):</u>

The values of slump were measured when the water quantity in concrete was reduced by values beginning by 5% to 12% of initial quantity of water. The values of slump must not be exceeding the control slump. Table (7) shows the results of slump value for 0.1% to 0.75% admixtures T1 and commercial additions:

Sample	percentage of admixture	Slump value	Slump value
		T1 (cm)	commercial
1	0.00	8.5	8.5
2	0.10	8.0	7.8
3	0.25	7.7	7.5
4	0.50	7,1	7.0
5	0.75	6,5	6.4

Table (7) Slump values at different percentage admixtureT1 and commercial admixture.

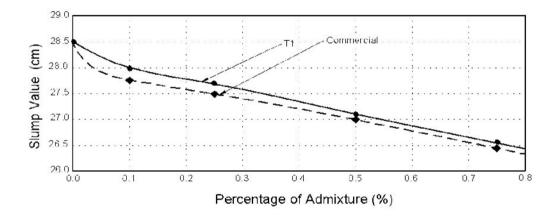


Fig.3 Relation between slump value and percentage of admixture .

As shown in Fig.3 increasing the admixture of T1 and commercial percentage helps in increasing the slump value and decrease water/cement ratio which improves concrete properties.

#### 4-3 Results of reduction of water - cement ratio.

The relation of slump values and reduction in water – cement ratios for different values of T1 and commercial admixtures are shown in Table (8). For each admixture additions the water – cement ratio was decreased till arrive to the reference slump value ( slump value without additions). Table (8) shows that admixture addition percentage from 0.1% to 0.75% lead to decreasing in water – cement ratio by values greater than 12%. The smallest value satisfies the required condition was 0.1% admixtureT1 or commercial. The commercial admixture have the same effect as T1.

Table (8) Relation between slump values and percentage of reduction of water - cement ratio at different values of T1 and commercial admixtures.

Sample	percentage of admixture T1, %	Slump value (cm)		Percentage of
				reduction of water-
		T1	commercial	cement ratio, %
1	0.00	8.5	8.5	
2	0.10	8.1	7.9	5
		8.4	8.2	13
3	0.25	8.2	8.0	5
		8.4	8.2	13
4	0.50	7.4	7.2	5
		7.5	7.4	13
		7.8	7.7	15
		8.2	8.1	25
5	0.75	6.8	6.7	5
		7.4	7.3	13
		7.8	7.7	20
		8.4	8.3	30

From this table, the reduction of water reaches to 13% by adding admixture T1 equal to 0.1% of cement weight. This means that this type of admixtureT1 can be categorized as group F (according to ASTM- C494). As the percentage of admixture T1 increase to 0.75% of cement weight, the percentage of reduction of water reaches to 30%. From these results it can be shown that increasing the percentage of admixture T1 in concrete leads to increasing in percentage of reduction of water. This means that this admixtureT1 can be used as super-plasticizers. The commercial admixture have the same effect as T1.

It can be concluded that:

- 1- The slump decreases as the percentage of admixture increases for constant reduction in w/c ratio.
- 2- The slump increases as the reduction in w/c ratio increases for constant percentage of admixture.

## 4-4 Results of compressive strength

The impact of adding different ratios of a dmixtureT1 to concrete mixture on compressive strength after 3days, 7days and 28days is shown in Table (9).

Table (9) Relation between compressive strength and different percentages of admixture T1.

admixture %	3 days		7 days		28 days	
	T1	commercial	T1	commercial	T1	commercial
0.00	160	160	204	204	350	350
0.10	203	196	240	234	385	379
0.25	216	205	254	244	394	385
0.50	230	215	268	254	405	393
0.75	245	229	281	266	421	406

Fig.(4) shows the results of compressive strength at different ages with respect to values of control sample, (commercial and T1 admixtures) values (from 0.1% to 0.75% of cement weight)

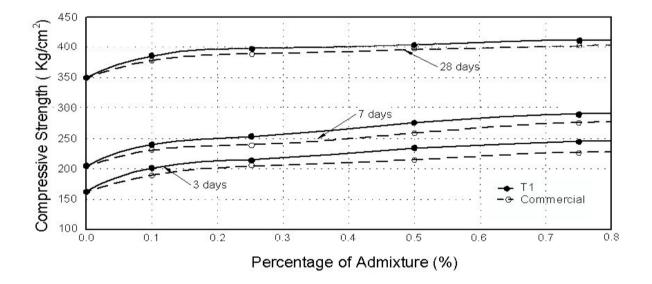


Fig 4: Relation between compression strength and percentage of admixture

# 4-4 <u>Results of compressive strength and reduction of water/cement</u> ratio

The same quantity of concrete, which used in measuring slump value was used also to produce cube specimens for measuring the compression strengths of concrete mixture at ages 3, 7 and 28 days. Table (10) shows the results of compressive strength at different

percentage values of T1, commercial admixtures and reduction of water / cement ratio. The commercial admixture has the same behavior as T1 but by fewer values.

Table (10) Relation between compressive strength for different values of reduction of water / cement ratio.

Item	Compressive Strength(kg/cm <sup>2</sup> )			Reduction of	Slump(c	group
	at 3days	at 7days	at 28 days	water/ cement	m)	
				ratio		
M ( 0.00%	160	204	350	-	8.5	-
admix.T1)						
M1 (0.1%	203	240	385	5%	8.1	Е
admix.T1)	207	249	390	13%	8.4	F
M2 (0.25%	216	254	394	5%	8.4	Е
admix.T1)	224	264	400	13%	8.2	F
M2 (0.50%	230	268	405	5%	7.4	Е
admix.T1)	232	280	419	13%	7.2	Е
	237	283	425	15%	7.2	F
	240	290	435	25%	8.2	F
M2 (0.75%	245	281	421	5%	6.8	Е
admix.T1)	250	288	430	13%	7.4	Е
	259	290	435	20%	7.8	F
	271	298	450	30%	8.4	F

From the above results the additive admixture T 1 percentage 0.1% of cement weight to concrete gives the best results of compressive strength (class F) according to ASTM-494.

#### 5- Conclusion

- 1- The optimum additive admixture diethanol amine and fatty acid values was 0.1% which realized:
  - a- Increase in compressive strength by 10% after 28 days.
  - b- Increase in workability.
- c- Reduction of water-cement ratio was greater than 12%.d- Decrease the initial setting time.
- 2- According to ASTM C- 494, this admixture T1 can be considered as F group.
- 3- The admixtureT1 works as superplasticizer when the admixture ratio arrived to 0.75%.
- 4- The admixture diethanol amine and fatty acid improved the mechanical properties of concrete by 20% more than the commercial admixture.

5- The new admixture have not chloride ions which improve the corrosion resistance.

## 6-<u>Reference</u>

- 1- http:www. Cement. Org.
- 2- V.S.Ramachandran, il cement, 1, 13 (1986).
- S.H. Tantawi and I.Z.Selim, 21<sup>th</sup> Annual Conference "Corrosion Problems in Industry" 17
   20 Dec. 2002, Sharm El Sheikh, Egypt, Vol., paper 17.
- 4- Tayfun Altug Soylev, Ciaran McNally Mark Richardson "Effectiveness of amino alcohol based surface applied corrosion inhibitors in chloride contaminated concrete cement & concrete Research 37

   (2007) pp.972,977.
- 5- Egyptian standard specification number 4756-1/2007.
- 6- Standard specifications of national company for cement 2010.
- 7- Dr. khalaf mohamed Abdel moaty "Effect of protective coating local defects on corrosion rate of reinforcing steel bars" scientific bulletin vol . 40 No. 4, 31 December 2005.
- 8- E.A. Nasr, M.M. Abdel wahab and M.A. Khalaf "Corrosion Resistance of reinforced concrete using different protection Methods" Tenth international colloquium on structural and Geotechnical Engineering April 2003.
- 9- ACI 318-08 Building Code Requirements for Structural Concrete and Commentary, 2008 Edition.
- 10-Standard specification for chemical Admixtures for concrete ap proved May 1, 2005 united states pp 274 283.