



Impact A`ssessment of Reused Straw Bales as Alternative Building Materials

Mostafa M. Abd-Elhafeez El-Ahwal¹ Naglaa A. Megahed² Ghada M. Elrayies³ Yasmin M. Eid⁴

ABSTRACT

The aim of this study is to analyze thermal properties of straw bale house in 6th October in Egypt by ECOTECT. It has been found that; reused straw bale' U-Value matches with the Egyptian code. Additionally, comparing straw bale house with masonry brick house; as one of traditional building materials, it is showed that, discomfort degree hours for straw bale house are less by 40 %, energy consumption is less by 82%, and CO2 emissions are less by 80% than masonry brick house. Furthermore, the results of comparing straw bale house efficiency in Egyptian climatic regions concluded that straw bale house is more effective in arid region 'Cairo'' then, in hot arid region "El Arish".

Keywords: CO2 Emissions, Egyptian Code, Energy, ECOTECT, Reusing, Straw Bale

1. Introduction

According to the Egyptian Ministry of Agriculture; the straw bales production in most northern Egyptian governorates exceeds more than 4 million tons annually ^[1]. The dangerous of straw bale waste is disposed by burning, which causes black cloud on the atmosphere ^[2]. In Egypt, burning straw bales releases large amounts of air pollutants that cause serious environmental problems ^[3]. Until now, the largest straw producing countries all over the world have not been able to utilize it for productive work up like China, India and other agricultural country ^[2]. Therefore, it is important to find effective and safe disposal for straw bales waste as much as possible.

One of the most effective solutions to the major environmental problem resulting from burning straw bale waste is recycling it to be used in building process ^[3]. Straw bale construction is a featured example of ideals green building. As it is affirmed that, using biomaterials such as straw, and timber technologies for construction houses to reduce CO₂ emissions towards net zero ^[4]. Reusing straw bale waste starts 1890 in Nebraska as wall building materials such as churches, schools, officials and grocery stores ^[2].

2. Case Study Description

Straw Bale House, in 6th October, Cairo; is constructed by Garas et al., ^[6] and the national research center. As Garas et al., manages to reuse straw bale waste, as alternative building material for a house to provide thermal comfort that is required in the arid desert area, and save the environment, as shown in Fig.1.



a). Straw bale house ^[6] b). Straw bale plan ^[5]

Fig 1: Straw Bale House in Egypt

The house is constructed with area 100 m² by load bearing walls system of reused standard straw bale units with dimensions $1.00 \times 0.50 \times 0.50$ m^[5], as shown in Fig.1.

Three types of roofing systems are used in this house. The first one is domes for salon and reception zones, which are supported by six corners of recycled cementitious brick, and the second is vaults for bathroom and kitchen zone, both of them are from burned clay bricks. The last one is joists and beam wood for Bedroom zone ^[5], as shown in Fig.1.

^{1.} Professor in Architecture and urban planning Department, Port Said University, <u>E-</u> <u>mail:Whitehouse.egypt@yahoo.com</u>

² Associate Professor in Architecture and urban planning Department, Port Said University, <u>E-mail:</u> <u>naglaaali257@hotmail.com</u>

^{3.} Lecturer in Architecture and urban planning Department, Port Said University, <u>E-mail: ghadaelrayies@ymail.com</u>

^{4.} Demonstrator in Sinai University, North Sinai, Egypt, Email: <u>eng_yasmin1487@yahoo.com</u>

3. Analysis Methodology

The case study "straw bale house" is modeled in ECOTECT by entering the follows input data:

Weather File

Entering the weather file for the location of case study "Cairo", which contains wind speed, humidity, and temperature, as shown in Fig.2.

Zones

Drawing the house as zones in the program according to function of each zone such as bedroom, bathroom, salon, etc, as shown in Fig.3.

Zone Management

Setting zone management that complies occupancy and operation. This will be handled for each zone according to users' occupancy in standard weekday and weekend.

Layers of the House Elements

Entering layers for each house elements such as ceiling, walls, and windows, as shown in Fig.4.

Thermal Lag

After calculating thermal properties, thermal lag value should be calculated manually for each building element by the following equation after that; thermal lag value is entered manually.

Thermal Lag = $1.38 \times L \times SQRT (1/\alpha)$ hrs	[7]
$\alpha = K / (P \times C)$	
L = Thickness (m)	
α = Thermal Diffusivity (m2/s)	
K = Thermal Conductivity (W/(m.k))	
P = Density (Kg/m3)	
C = Specific Heat Capacity (J/(kg.k))	

For example: calculating thermal lag for straw bale walls layer as follows:

L = 0.52 (m) K = 2.471 (W/(m.k)) P = 4040 (Kg/m3)C = 2680 (J/(kg.k))

Thermal Lag = $1.38 \times 0.52 \times \text{SQRT}$ (4040*2680/2.471) = 1502 hrs

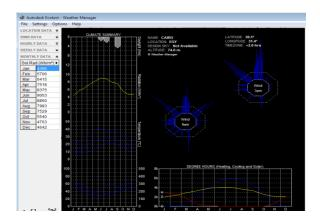
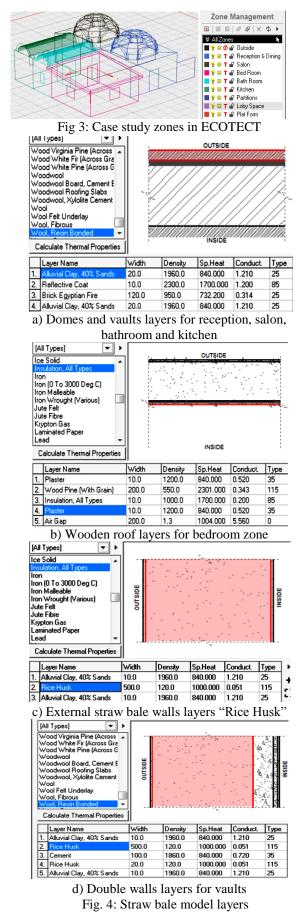


Fig 2: Cairo weather data file



After calculating the straw bale model, the analysis methodology is divided into three levels as shown in Fig. 5:

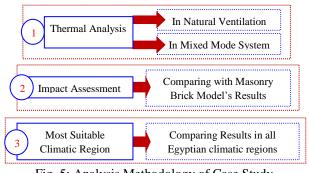


Fig. 5: Analysis Methodology of Case Study

4. Thermal Analysis of Straw Bale Model

After entering all the simulated model data and calculating the model, analyzing follows output data:

This step includes analyzing all output data. It is divided into two stages: the first one; by using <u>natural</u> <u>ventilation mode</u> for the house, which analyzes the following:

4.1 U-Value

Table.1 shows the all elements' U-Value, which the program is calculated, and comparing it with Egyptian code.

Table 1: Comparing U- Value with Egyptian Code

т	T Straw Bale Model	U_V	Value kW/	m ²
1		Out Put	Egypt. C	Code [8]
Ceiling	Domes and Vaults	1.66 0.4		4
Cei	Wooden Roof			+
		N 1.4		
	Straw bale Walls	0.1	E/W 0.9	0.9
Walls			S 1.3	
W.			N 1.4	0.9
Double walls for vaults	<mark>0.09</mark>	E/W 0.9		
		S 1.3		
Win	Windows	<mark>5.1</mark>	3.:	5

U- Value is total thermal transmittance in a surface, this mean that a lower U-Value, a higher thermal resistance of this surface ^[9]. After comparing the results with Egyptian code, it is obvious from Table.1 that, U-Value for straw bale walls matches with Egyptian Code in, but the ceiling and windows do not match with the code. This means that, straw bale walls have a higher thermal resistance.

4.2 Hourly Temperature Profile

By using <u>natural ventilation mode</u>, the hottest day is 7 June, the hottest hour is at 03:00 PM, the coldest day is 17 January, and the coldest hour is at 05:00 AM.

Table.2 shows that, the hottest temperature degree is 33.7 C^{0} , and the coldest temperature degree is 11.7 C° .

Table 2: The hottest and the coldest degree at the hottest
and the coldest day for each zone of straw bale model

Zones	Hottest Day		Coldest Day	
	Indoor	Insulation	Indoor	Insulation
Reception & Dinning	33.7	- 9.3	12.6	+ 4.6
Salon	32.8	- 10.2	12.5	+ 4.5
Bedroom	33.5	- 9.5	13.1	+ 5.1
Bathroom	31.2	-11.8	13.4	+ 5.4
Kitchen	32.0	- 11.0	13.2	+ 5.2
Lobby	32.1	- 10.9	11.7	+ 3.7
Max 33.7		Μ	lin 11.7	

According to Egyptian Code for Improving Buildings Efficiency, the thermal comfort zone for Egypt is located between 30 C⁰ and 21.8 C⁰ ^[10]. It is obvious from Table.2 that, the hottest temperature is a little far from the comfort zone, but the coldest temperature is so far, as shown in Fig.6.

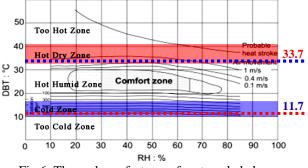


Fig.6: Thermal comfort zone for straw bale house

4.3 Hourly Heat Gains and Loss

One of the program output data is hourly heat gains and loss, which shows the main natural causes of heat gain and loss. Fig.7 shows that; the entire house roofs exposure directly to solar all the daytime. In addition to, sol air "hot air that result from the sun" and conduction affect heat gains and cause heat infiltration.

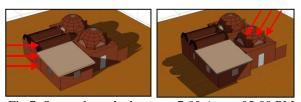


Fig.7: Sun path on the house at 7:00 Am to 03:00 PM This heat infiltration happens because of slots. These slots' U-vale does not match with the Code, as shown in Fig.8. In addition to, domes' U-Value are not match with the Code.

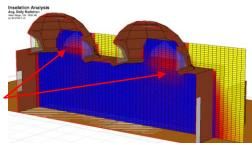


Fig. 8: Thermal infiltration through windows

4.4 Passive Gain Breakdown

Passive gain breakdown also analyzes the reasons related to building envelope, which, cause heat gain and loss.

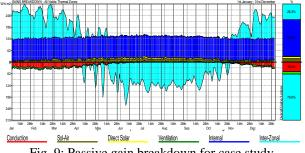


Fig. 9: Passive gain breakdown for case study

It is obvious from Fig.12 that; the main factor for heat gains above zero level is Internal factor with a percentage of 63.8 % because of thermal infiltration between outdoor and indoor spaces. The second factor is Inter zonal with a percentage of 26.3 % because of infiltration between internal zones, which also causes heat loss with a percentage of 79.6 %. The least affecting factor is Conduction "Fabric" with a percentage of 16.2 %.

4.5 Discomfort Degree Hours

By using natural ventilation Mode, the case study has discomfort degree hours, as shown in Fig.10.

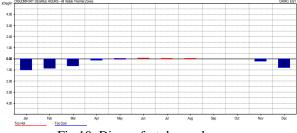


Fig.10: Discomfort degree hours

Fig.11 shows that; total discomfort degree hours are 4010.6 degree hours. The heating degree hours are 167.5 degree hours, which concentrate in June and July. The discomfort cooling degree hours are 3843.1 degree hours which, concentrate in winter months.

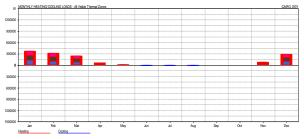
In spite of the discomfort degree hours are few, but it shouldn't be neglected. Therefore, the straw bale house needs Mixed Mode System "heating and cooling". After changing the thermal properties and replacing

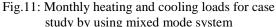
Natural Ventilation Mode with Mixed Mode System

in zone management, analyzing the following items:

4.6 Heating and Cooling Loads

Using Mixed Mode System needs heating and cooling loads.





It is obvious from Fig.12 that; the annual loads of the house are 1448.1 KWh, 44.5 KWh are cooling loads, and 1403.6 are heating loads. In spite of hot degree hours heating are 167.5 Deg Hrs, but the cooling loads are neglected, as shown in Fig.11.

4.7 Resources Consumption

Resources consumption analysis contains the energy consumption of heating and cooling, the resulted CO₂ emissions by using mixed mode system.

4.7.1 Energy Consumption

The energy consumption of heating and cooling loads, as shown in Fig.12, are 1435.8 KWh annually divided into 1402.3 KWh of heating and 33.5 KWh of cooling.

4.7.2 CO₂ Emissions

CO₂ emissions are 45.9 tons annually; 44.8 tons are resulted from heating energy, and 1.1 tons are resulted from cooling energy, as shown in Fig.13.

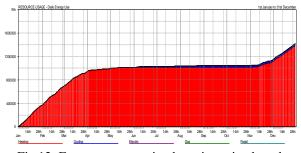


Fig.12: Energy consumption by using mixed mode system

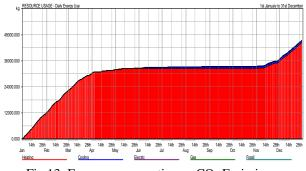


Fig.13: Energy consumption as CO₂ Emissions

5. Impacts Assessment of Straw Bale Model

To conduct the impact assessment of the straw bale as alternative materials, replacing straw bale wall materials with 50 cm thick masonry brick as one of traditional building materials, as shown in Fig.14.

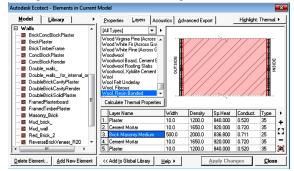


Fig.14: Wall layers from Masonry brick for traditional house

By executing the previous steps, we obtain the following results comparison:

5.1 U-Value

After calculating thermal properties, the masonry brick' U-Value is 1.06 W/m^2 .K, as shown in Fig.15.

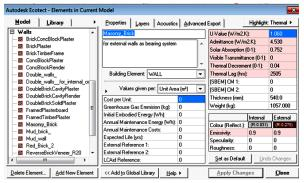


Fig.15: Masonry Brick Walls U-Value

From table.3 it is obvious that; masonry brick wall' U-Value matches with Egyptian Code in north and south elevations, and do not match in east and west elevations.

Table .3: Comparing U-Value of straw bale and
masonry brick walls

musering effect wants					
- Straw Bale		U–Value kW/m ²			Traditional
Т	Model	Out Put	Egypt. Code ^[7]	Out Put	Materials Model
		1 41		I ut	
Straw bale Walls		N 1.4			
	_	E/W		Masonry Brick	
	<mark>0.1</mark>	0.9	1.06	Walls	
		S 1.3			
-					

In spite of, masonry brick' U-Value matches with the Egyptian code in north and south elevation, but U-Value of straw bale walls is better than this of masonry brick walls.

5.2 Discomfort Degree Hours

By comparing the discomfort degree hours of straw bale house and masonry brick house, discomfort degree hours for both of them are as shown in Table.4. It is obvious that; the discomfort degree hours of straw bale house are less by 40 % than masonry brick house.

5.3 Heating and Cooling Loads

By using mixed mode system of the two houses, heating and cooling loads are as shown in Table. 4. It is obvious that; the heating and cooling loads of straw bale house are less by 82 % than masonry brick house.

5.4 Energy Consumption

The used energy in the two houses is as shown in Table.4. It is obvious that; the energy consumption of straw bale house is less by 82 % than masonry brick house.

5.5 CO₂ Emissions

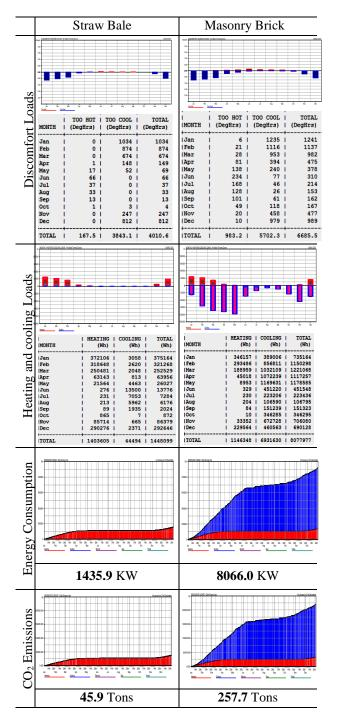
The CO_2 emissions that are resulted of the used energy for the two houses are as shown in Table.4. It is obvious that; CO_2 emissions of straw bale house are less by 82 % than masonry brick house.

6. Straw Bale Model Efficiency in Egyptian Climatic Regions

Comparing straw bale house in the other two climatic regions in Egypt; such as El Arish as Hot Humid, and Aswan as Hot Arid". This is done to find out in which climatic region, straw bale is more effective and capable to reduce energy consumption for operation phase and CO₂ emissions resulting from this energy. This comparison includes the following items:

- A. Discomfort Degree Hours
- B. Heating and Cooling Loads
- C. Resources Consumption

Table.4: Comparison results of straw bale model and traditional material model



6.1 Hot Humid Region (El Arish)

El Arish is one of the cities that is located in hot humid region, and analyzing the following:

A. Discomfort Degree Hours

Total discomfort degree hours are **4484.7** degree hours, **29.2** are too hot (red color) and **4455.5** are too cold (blue color), as shown in Fig.16.

B. Heating and Cooling Loads

By using mixed mode system, the total heating and cooling loads are **1706.9** KWh annually, **1692.3** KWh (*red color*) are heating loads, and **14.6** KWh (*blue color*) are cooling loads, as shown in Fig.17. Noting that, cooling loads are neglected due to little hot degree hours (**29.2 H**).

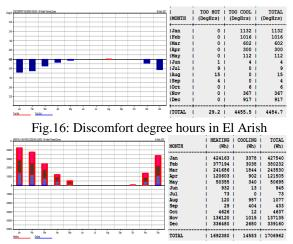


Fig.17: Annual heating and cooling loads in El Arish

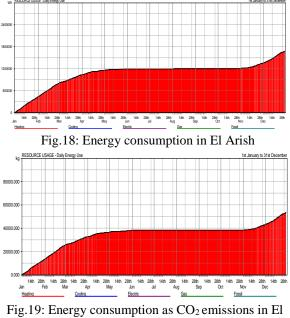
C. Resources Consumption

Energy Consumption

Using <u>mixed mode system</u> consumes **1693.5 KWh** annually, as shown in Fig.18. It is obvious that, cooling energy is neglected.

CO₂ Emissions

CO₂ emissions are 54.14 tons annually, 0.04 ton of heating energy, and 54.1 ton of cooling energy, as shown in Fig.19.



Arish

6.2 Hot Arid (Aswan)

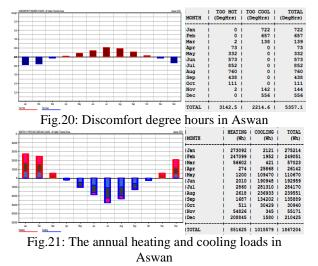
Aswan is one of the cities that is located in hot humid region, and analyzing the following:

A. Discomfort Degree Hours

Total discomfort loads are **5357.1** degree hour, **3142.5** (*red color*) are too hot, and **2214.6** (*blue color*) are too cold, as shown in Fig.20.

B. Heating and Cooling Loads

By using mixed mode system, the total loads are **1867.2** KWh annually, **851.6** KWh (*red color*) are heating loads, and **1015.6** KWh (*blue color*) are cooling loads, as shown in Fig.21.



C. Resources Consumption

Energy Consumption

Using <u>Mixed Mode System</u> consumes **1849.59** KWh of energy annually, **840.43** KWh are heating energy, and **1009.16** KWh are cooling energy, as shown in Fig.22.

CO₂ Emissions

CO₂ emissions of used energy are **59.09** tons annually, **26.85** ton of heating loads, and **32.24** tons of cooling loads is, as shown in Fig.23.

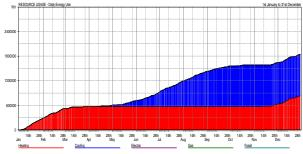


Fig.22: Energy consumption in Aswan

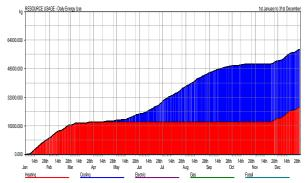


Fig.23: The used energy as CO2 emissions in Aswan

7. Results

7.1 Straw Bale Model Analysis

U-Value

Straw bale walls' U-Value matches with the Egyptian code U-Value without any insulation materials. For wall section, straw bale as building materials is better than masonry brick. The other sections such as; roof and windows do not match with the Egyptian code U-Value.

7.2 Comparing Straw Bale Model With Masonry Brick Model

This part includes comparing of the following results: **7.2.1 Discomfort Degree Hours**

It is obvious from Table.5 that; the discomfort loads for straw bale house is less than traditional building material by **40** % hours annually.

ruore le Procession degree nouis companson				
Discomfort	Straw Bale	Masonry Brick		
Degree Hours	House	House		
Total	4010.6 Deg Hrs	6685.5 Deg Hrs		
Hot	167.5 Deg Hrs	983.2 Deg Hrs		
Cold	3843.1 Deg Hrs	5702.3 Deg Hrs		

Table .5: Discomfort degree hours comparison

7.2.2 Heating and Cooling Loads

It is clear from Table.6 that; the heating and cooling loads by using mixed mode system in straw bale house are less by 82 % than the heating and cooling loads for traditional building material house.

Table .6: H	Heating and cool	ling loads
ating and	Cturan Dala	Masanna

Heating and cooling Loads	Straw Bale Model	Masonry Brick Model
Total Loads	1448.1 Wh	8077.9 Wh
Heating Loads	1403.6 Wh	1146.3 Wh
Cooling Loads	44.5 Wh	6931.6 Wh

7.2.3 Energy Consumption

It is clear from Table.7 that; straw bale house saves **82** % energy consumption than traditional building house "*Masonry Brick*".

Table .7: Energy consumption comparison

	Straw Bale	Masonry Brick
Energy Used	1435.9 KW	8066.0 KW

7.2.4 CO₂ Emissions

It is obvious from Table.8 that; straw bale house also saves 80 % CO_2 emissions than masonry brick house.

Table .8: CO2 emissions comparison

	Straw Bale	Traditional Materials
CO ₂ Emissions	45.9 Tons	257.7 Tons

7.3 Comparing Straw Bale Results'

in Egyptian Climatic Regions

7.3.1 U- Value Comparison

After analyzing straw bale house in 6th October city in three different climatic regions in Egypt, Table.9 shows a comparison between the three climatic region analysis results.

Table .9: Straw bale house results in the Egyptian	
-1:	

climatic regions							
Discomfort Hours				Heating and cooling Loads		Energy	$\rm CO^2$
Region	Total	Hot Deg/H	Cold Deg/H	Heating KWh	Cooling KWh	KWh	Tons
Hot Humid Region "El Arish"	4484.7	29.2	4455.5	1692.3	14.6	1693.5	54.14
Moderate "Cairo"	4010.6	167.5	3843.1	1403.6	44.5	1435.8	45.9
Hot Arid "Aswan"	5357.1	3142.5	2214.6	851.6	1015.6	1849.6	59.1

7.3.2 Discomfort Degree Hours

After comparing the results of discomfort degree hours of all the climatic regions, it is obvious from Fig.25 that, arid region (**Cairo**) has the least discomfort degree hours annually, and hot arid region (**Aswan**) has the biggest discomfort degree hours.

7.3.3 Heating and Cooling Loads

When using a mixed mode system for heating and cooling the house to achieve thermal comfort in all climatic regions, there are heating and cooling loads for this system. Fig.24 shows that, arid region (**Cairo**) has the least loads, and Hot Arid region (**Aswan**) has the biggest loads annually.

Although, as evidence from Fig.24 that; the arid region (Cairo) has the least loads 1448.1 KWh annually divided to 1403.6 KWh heating loads, and 44.5 KWh cooling loads. Following by Hot Humid Region (El Arish) has annually 1706.9 KWh loads divided to 1692.3 KWh heating loads, and 14.6 KWh cooling loads. Then Hot Arid (Aswan) has annually 1867.2 KWh loads divided to 851.6 KWh heating loads, and 1015.6 KWh cooling loads.

7.3.4 Energy Consumption

Fig.24 also evidences that the arid region (Cairo) is the least one in energy consumption with 1435.8 KWh annually. Hot Arid region is the biggest region in energy consumption as (Aswan) consumes 1849.6 KWh of energy.

7.3.5 CO₂ Emissions

Fig.24 evidences the arid region (Cairo) is the least region in emitting CO_2 45.9 tons annually. Hot Arid region is the biggest region in CO_2 emissions as (Aswan) emits 42.8 tons.

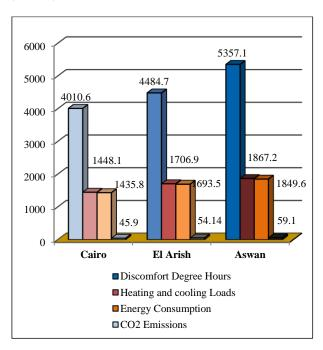


Fig. 24: Comparison of straw bale house results in all climatic regions

9. Conclusion

Reusing straw bale waste as building materials is one of the most effective solutions instead of burning it. Reused straw bale as building material has many benefits such as follows:

- Matching with Egyptian Code U-Value for walls.
- Discomfort degree hours for straw bale house are less by 40% than masonry brick house.
- Heating and cooling loads for straw bale house are less by 82 % than masonry brick house.
- Saving energy consumption by 82 % than traditional materials house "Masonry Brick".
- Saving the environment by reducing CO₂ emissions 82 % than masonry brick house.

Straw bale house also is suitable in arid region "Cairo", as it has the least results for discomfort degree hours, heating and cooling loads, energy consumption, and CO^2 emissions. Straw bale house is not suitable in hot arid region "Aswan", as it has the highest results for discomfort hours, heating and cooling loads, energy consumption, and CO^2 emissions. Straw bale house is effective in arid region "Cairo", following by hot humid region "El Arish".

10. Recommendations

Reused straw bale as a building material; can be used for slum housing, as it is cheaper. Besides, it needs unskilled labors, resulting in reducing construction costs and opens community participation especially in slum areas. Reused straw bale can be used for:

- New cities with low density.
- Economic housing.
- New cities with horizontal expansion area such as "Sinai", Egypt.
- Tourist villages.
- Lightweight constructions facilities such as camping, insurance army facilities, exhibitions, high way facilities, and kindergartens buildings.

11. References

- Garas G., El Kady H., and El Alfy A., "Developing a new combined structural roofing System of domes and vaults supported by Cementitious straw bricks", ARPN Journal of Engineering and Applied Sciences, (2009), pp.54
- Bhattarai P., Dhakal D., Neupane K., and Chamberlin Sh., "Straw Bale in construction of building and its future in India", International Journal of Modern Engineering Research (IJMER), Vol 2, (2012), pp.422.
- Allam M., Garas G., El Kady H., "Recycled Chopped Rice Straw- Cement Bricks: Mechanical, Fire Resistance & Economical Assessment", ARPN Journal of Engineering and Applied Sciences, (2011), pp.27

- Brojan L., Petric A., and Clouston P., "Comparative study of brick and straw bale wall systems from environmental, economical and energy perspectives", ARPN Journal of Engineering and Applied Sciences, (2013), pp.920
- Garas G., Allam M. and El Dessuky R., "Straw bale construction as an economic environmental building alternative- a case study", ARPN Journal of Engineering and Applied Sciences, (2010), pp.47
- 6. Elwatan Elarabi Magazine, February 2014: http://www.alwatanalarabi.com/article/1298/
- Gelbana O., "Towards a Design Approach for an Energy Saving Buildings (An Analytical Study at El-Arish Residential Buildings", Master Thesis, Cairo University, (2014)
- National Housing and Construction Research Center, "Egyptian code to improve energy efficiency in buildings, Part I: Residential Buildings", Code No.306/1, (2006),pp.10
- 9. National Housing and Construction Research Center, "Specifications thermal insulation work items: Requirements of the foundations of design and implementation", 2007, pp.7.