## POPULATION DENSITY OF THE MAIN MEALYBUG SPECIES ATTACKING MANGO TREES AND THEIR ASSOCIATED PREDATORY INSECTS AT MANSOURA REGION Hagar S.S. Awadalla\* and A.A. Ghanim\*\* \*Economic Entomology Den Ecculty of Agriculture Domiette University Equat



\*Economic Entomology Dep. Faculty of Agriculture, Damietta University, Egypt \*\*Economic Entomology Dep. Faculty of Agriculture, Mansoura University, Egypt

### ABSTRACT

The present studies were carried out in the experimental farm belonging to the Faculty of Agriculture, Mansoura University to evaluate the population density of the main mealybug species attacking mango trees (*Mangifera indica* L.), and their the seasonal activity of the main associated predatory insects. Also the interaction between these insect pests and their associated predatory insects in two successive years 2013/14 and 2014/15. The highest peak of *Icerya aegyptiaca* was recorded in the first week of November 2013 (67 indiv.) during the first year and in the fourth week of September 2015 (59 indiv.) during the second year. *Icerya seychellarum* recorded the highest peak in the third week of November 2013 during the first year and in the first week of *Planococcus citri* was found in the third week of July 2014 (156 indiv.) and in the fourth week of September 2015 (281 indiv.) during the two successive years, respectively. Moreover, the obtained results showed that *Macnollicoccus hirsutus* had the highest peak in the fourth week of August 2014 (191 indiv.) during the first year and in the second year.

The highest peak of *Rodolia cardinalis* in the first week of November 2013 and represented by 84 and 93 indiv. for the two successive years 2013/14 and 2014/15, respectively. *Chrysoperla carnea* had the highest peak in the second week of August 2014 (37 indiv.) in the first year and in the end of the second year (43 indiv.). While, the highest peak of *Nephus includens* was found in the second week of August 2014 (22 indiv.) and in the second week of September 2015 (29 indiv.) for the two successive years, respectively. Meanwhile, the highest peak of *Scymnus coccivora* showed in the second week of August 2014 and 2015 for the two successive years and represented by 29 and 25 indiv., respectively.

The highest average number of the main predatory insects were recorded in autumn and summer seasons and were coincided with the highest average number of the mealybug species during the two successive years 2013/14 and 2014/15. A highly positive significant effect were recorded between the highest abundant of the mealybug species as *I. seychellarum* and *P. citri* and the highest abundant predatory insects as *R. cardinalis* and *C. carnea* during the two successive years.

## **INTRODUCTION**

In Egypt, Mango (*Mangifera indica* L.) is considered the second important tropical fruit after bananas (El.Said 2006), and considered the king of fruits having delicious taste, captivating flavor with multifarious color and excellent source of nutritive values (Alam *et al.* 2006).

The different mealybug species are very injurious insect pests attacking mango trees cause serious damage, in addition, produce large amounts of the honeydew upon which saprophytic fungi develops, which interferes with photosynthesis and respiration and finally affecting quantity and quality of the fruits and causes economic loss in the crop (El-Dash 1997, Badawy et al. 2000, El-said 2006 and Mogahed and Abbas 2003).

Vedalia beetle *Rodolia cardinalis* Mulsant (Coleoptera: Coccinellidae) is an important coccinellid predator feeding on mealybug species (Ibrahim 2005 and Awadalla 2013). Biological control by the use of the chrysopid predator *Chrysoperla carnea* has gained importance which the larvae have a ferocious appetite for aphids, mealybugs, immature scales, whiteflies, thrips, spider mites and others pests (Saminathan and Baskaran 1999), easy to mass production (Elarnaouty 1991).

Biological control strategy depends on using the natural enemies as one of the main objectives of the Integrated Pest Management (El-Sahn and Gaber 2012). The role of insect predators in controlling the mealybug species in fruit orchards and effect of different host plants on the attractiveness of the predators has been studied (Abd el-Salam *et al.* 2013).

Therefore, the objective of the present study was to determine the population density of the main mealybug species attacking mango trees and the activity of their associated predatory insects. As well as evaluate the relationship between the mealybug species and their predatory insects.

## **MATERIALS AND METHODS**

The present studies were carried out in the experimental farm belonging to the Faculty of Agriculture, Mansoura University to evaluate the population density of the main mealybug species attacking mango trees (*Mangifera indica* L.), the seasonal activity of the main associated predatory insects and the interaction between these insect pests and their associated predatory insects during two successive years 2013/14 and 2014/15.

Five mango trees of the same age and size were chosen and used as replications. samples were taken biweekly during the successive years from the beginning of October 2013 tell the end of September 2015. Each sample contained 100 leaves which were collected randomly from the five trees (twenty leaves from each tree). The collected leaves were taken to the laboratory in polyethylene bags for further investigation of the mealybug species and their associated predatory insects. The number of the mealybugs and their associated predators were identification and counted. The predatory insects which observed an each sample in spot close to the colonies of the mealybugs were collected by an aspirator and counted.

Data were analyzed using one-way ANOVA by Costat software program (2004).

## **RESULTS AND DISCUSSION**

# The population density of the main mealybug species and their associated predatory insects:-

Data presented in Fig. (1) showed that the population density of the main mealybug species attacking mango trees during the first year 2013/14 at Mansoura region. *I. aegyptiaca* 

recorded two peaks of abundance, the first peak in the first week of November 2013 and the second one in the third week of June 2014 and and 56 represented by 67 individuals, respectively. While, I. seychellarum had four peaks of abundance in the third week of November 2013, in the 8<sup>th</sup> of May 2014, in the first week of July 2014 and third week of September 2014 and represented by 496, 245, 251 and 292 indiv., respectively. On the other hand, P. citri had two peaks, the first one in first week of November 2013 (116 indiv.) and the second peak in third week of July 2014 (156 indiv.). Moreover, M. hirsutus had two peaks of abundance in fourth week of October 2013 and in the fourth week of August 2014 and represented by 146 and 191 indiv., respectively.

The obtained data in Fig. (2) recorded the population density of the main mealybug species during the second year 2014/15 at Mansoura region. It can be noticed that, I. aegyptiaca had three peaks in the third week of November 2014, in the first week of June and in the end of the year (fourth week of September 2015) and represented by 48, 36 and 59 indiv., respectively. Also, I. seychellarum had three peaks of abundance and recorded in the first week of November 2014 (516 indiv.), in the first week of June (348 indiv.) and the end of the year (387 indiv.). Moreover, P. citri recorded three peaks in first week of November 2014 in the third week of June and in the fourth week of September 2015 and represented by 157, 124 and 281 indiv., respectively. On the other hand, M. hirsutus had only two peaks on mango trees during the second year 2014/15 and represented by 194 indiv. In the third week of November 2014 and 227 indiv. In the first week of August 2015.

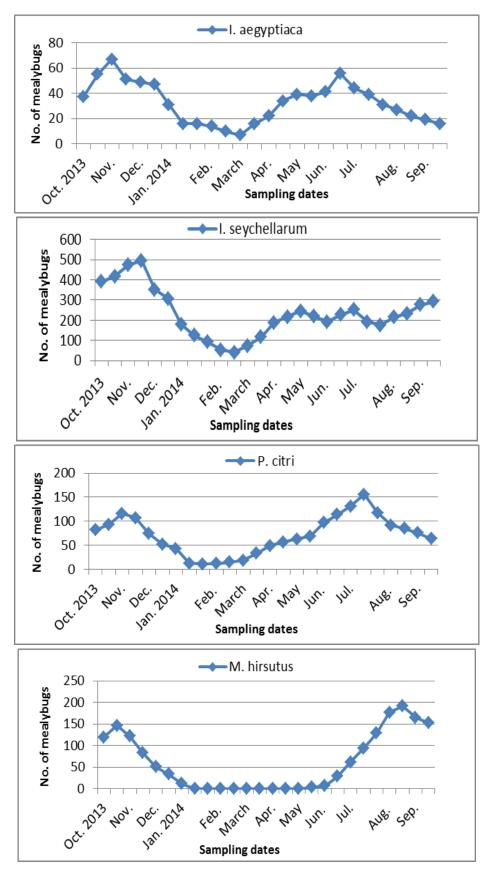


Fig. (1) The population density of the main mealybug species attacking mango trees during year 2013/14 at Mansoura region.

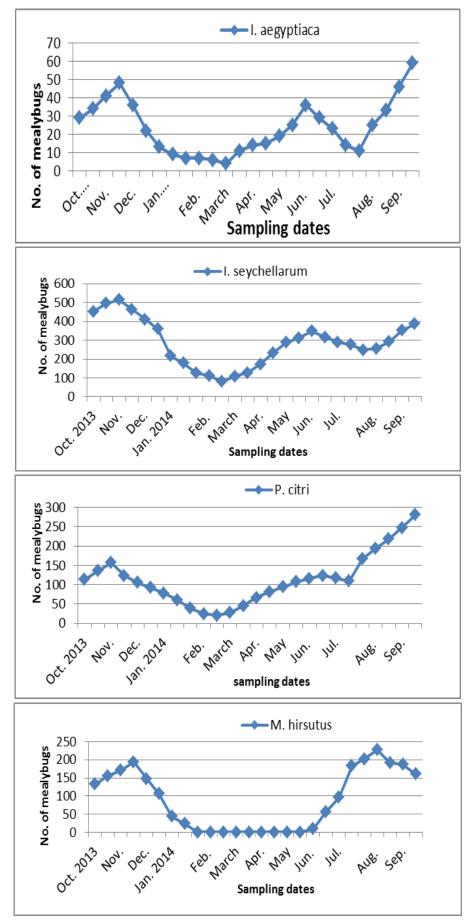


Fig. (2) The population density of the main mealybug species attacking mango trees during year 2014/15 at Mansoura region.

#### J. Plant Prot. and Path., Mansoura Univ., Vol.7(1), January, 2016

As conclusion, data arranged in Figs (1 and 2) indicated that, the highest peak of I. aegyptiaca was recorded in the first week of November 2013 (67 indiv.) during the first year and in the fourth week of September 2015 (59 indiv.) during the second year. I. seychellarum recorded the highest peak in the third week of November 2013 during the first year and in the first week of November 2014 in the second year and represented by 496 and 516 indiv., respectively. While, the highest peak of P. citri was recorded in the third week of July 2014 (156 indiv.) and in the fourth week of September 2015 (281 indiv.) during the two successive years, respectively. Moreover, M. hirsutus recorded the highest peak in the fourth week of August 2014 (191 indiv.) during the first year and in the second week of August 2015 (227 indiv.) in the second year.

Data arranged in Fig. (3) showed that the population density of the associated predatory insects on mango trees during the first year 2013/14 at Mansoura region. *R. cardinalis* recorded three peaks of abundance in the first week of December 2013, in the third week of May and in the end of July 2014 and represented by 84, 37 and 53 indiv., respectively. *C. carnea* had two peaks, the first one recorded in the third week of November 2013 (34 indiv.) and the second peak in the second week of August 2014 (37 indiv.). Also, *N. includens* had two peaks in the first week of December 2013 and in the second week of August 2014 and represented by 13 and 22 indiv., respectively. Moreover, *S. coccivora* had two peaks in the fourth week of October 2013 (21 indiv.) and in the second week of August 2014 (29 indiv.).

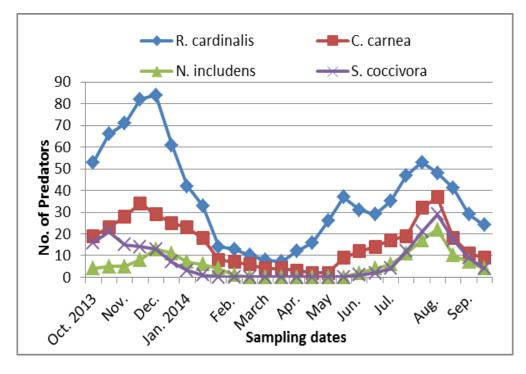


Fig. (3) The population density of the main predators inhabiting Mango trees during the first year 2013/14 at Mansoura region.

Data illustrated in Fig. (4) showed that the population density of the predatory insects inhabiting mango trees during the second year 2014/15 at Mansoura region. It can be noticed that, *R. cardinalis* recorded three peaks of abundance in the third week of November 2014, in the third week of June and in the fourth week of September 2015 and represented by 93, 61 and 67 indiv., respectively. *C. carnea* had also three peaks of abundance in the first week of December 2014

(32 indiv.) in the third week of June (29 indiv.) and in the end of September 2015 (43 indiv.). While, *N. includens* had two peaks of abundance in the beginning of December 2014 (16 indiv.) and in the second week of September 2015 (29 indiv.). Moreover, *S. coccivora* had two peaks of abundance in the third week of November 2014 and in the second week of August 2015 and represented by 17 and 25 indiv., respectively.

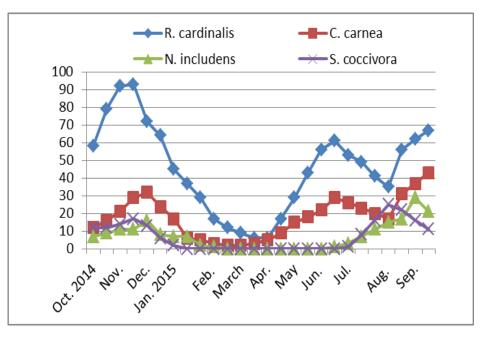


Fig. (4) The population density of the main predators inhabiting mango trees during the first year 2014/15 at Mansoura region.

As a conclusion data obtained in Figs (3 and 4) showed that, the highest peak of *R. cardinalis* in the first week of December 2013 and third week of November 2014 and represented by 84 and 93 indiv. for the two successive years 2013/14 and 2014/15, respectively. *C. carnea* had the highest peak in the second week of August 2014 (37 indiv.) in the first year and in the end of the second year (43 indiv.). While, the highest peak of *N. includens* recorded in the second week of August 2014 (22 indiv.) and in the second week of September 2015 (29 indiv.) for the two successive years, respectively. Meanwhile, the highest peak of *S. coccivora* showed in the second week of August 2014 and 2015 for the two successive years and represented by 29 and 25 indiv., respectively.

These results are agreement with those of Sayed (2008) and Bakry (2009) who found that, *I. seychellarum* had three peaks of abundance annually in May, August and October during two years of investigation on mango trees. Ghanim *et al.* (2013) studied the population density of common mealybug species attacking mandarin trees. They found that, the highest peak of *P. citri* on October while, *I. seychellarum* and *I. aegyptiaca* were recorded in September during the two years of study. Also, they found that the highest average number of *R. cardinalis* and *N. includens* were found in summer during the two seasons. Abdel-Salam *et al.* (2013) found that *P. citri* attractive to guava trees followed by mandarin and *I.* 

*seychellarum* attractive to persimmon trees followed by guava, ficus and mandarin as a host plants. Fahad (2015) found that, *R. cardinalis* as predator associated with *I. seychellarum* on mango trees had three peaks annually and the highest peak in the beginning of October for the two successive years.

# The relationship between the main mealybug species and their associated predatory insects:-

As shown in Table (1) data indicated that the seasonality average number of the main mealybug species and their associated predatory insects during the first year 2013/14. It can be noticed that, the highest average number for *I. aegyptiaca* and *I. seychellarum* were recorded in autumn and represented by  $51.0\pm4.11$  and  $405.7\pm30.02$  indiv., respectively. While, the highest average number for *P. citri* and *M. hirsutus* were recorded in summer during the first year and represented by  $103.1\pm12.67$  and  $138.6\pm17.90$  indiv., respectively.

Regarding to the predatory insects, the highest average number of *R. cardinalis*, *C. carnea* and *S. coccivora* were recorded in autumn and coincide with the highest average number of *I. aegyptiaca* and *I. seychellarum* and represented by  $69.5\pm5.02$ ,  $26.3\pm2.17$ and  $14.3\pm1.89$  indiv., respectively. On the other hand, *N. includens* had the highest average number in summer and coincide with the highest average number the highest number of *P. citri* and *M. hirsutus* and represented by  $11.0\pm2.47$  individuals.

#### J. Plant Prot. and Path., Mansoura Univ., Vol.7(1), January, 2016

2013/14.							
Insects		Autumn	Winter	Spring	Summer	Annualy Ave.	
Mealybug species	I. aegyptiaca	51±4.11a	15.7±3.46c	35.1±5.04b	28.3±3.99b	32.5±3.15	
	I. seychellarum	405.7±30.02a	94.5±21.64c	201±16.06b	233.9±16.25b	232.5±23.59	
	P. citri	87.3±9.7b	18.8±5.07c	68.9±10.75b	103.1±12.67a	70.8±7.83	
	M. hirsutus	92.5±18.3b	2±2.04c	5.6±4.1c	138.6±17.9a	60.6±13.24	
Associated predator	R. cardinalis	69.5±5.02a	20±5.84c	22.6±4.24c	39.6±4.1b	37.4±4.42	
	C. carnea	26.3±2.17a	11±3.18b	6.6±1.93c	20.4±3.99a	15.9±2.07	
	N. includens	7.7±1.53b	3±1.29c	0.9±0.60d	11±2.47a	5.7±1.11	
	S. coccivora	14.3±1.89a	0.7±0.50b	0.4±0.30b	13.7±3.55a	7.3±1.66	

Tab. (1) Seasonality average number of the main mealybug species and predatory insects during the first year 2013/14.

Means followed by the same letters in horizontal rows are not significantly difference 0.05 level of probability (Duncan's Multiple Range Test)

The obtained data in Table (1) indicated that, the lowest average number of the mealybug species were coincided with the lowest average number of the predatory insects and were recorded in winter season during the first year of the study.

Data illustrated in Table (2) showed that, the highest average number for *I. aegyptiaca* and *I. seychellarum* were recorded in autumn season during the second year of the study and represented by

 $35.0\pm3.78$  and  $450.0\pm23.85$  indiv., respectively. Meanwhile, the highest average number for *P. citri* and *M. hirsutus* were recorded in summer season and represented by  $190.3\pm24.73$  and  $178.3\pm15.93$  indiv., respectively. Statistical analysis revealed that, a highly significant differences were obtained for each mealybug species or each predatory insects between the different seasons during the two successive years.

Tab. (2) Seasonality average number of the main mealybug species and predatory insects during the second year 2014/15.

Insects		Autumn	Winter	Spring	Summer	Annualy Ave.
	I. aegyptiaca	35±3.78a	7.7±1.28c	21.3±3.5b	30.1±6.66a	23.7±2.88
Mealybug species	I. seychellarum	450±23.85a	137.2±21.02c	257±31.58b	300.4±19.6b0	285.6±24.39
	P. citri	121.2±9.67b	41.7±9.6c	19.6±10.88c	190.3±24.73a	113.2±13.08
	M. hirsutus	150.2±12.73a	11.2±7.72b	9.4±8.17b	178.3±15.93a	88.0±16.59
Associated predator	R. cardinalis	76.3±6.00a	24.8±6.03c	31.1±8.77c	51.9±4.33b	45.7±4.95
	C. carnea	22.3±3.17a	5.8±2.38c	14.4±3.62c	28.1±3.61a	17.9±2.26
	N. includens	10.3±1.33a	2.8±1.38b	$0.14{\pm}0.15b$	14.7±3.37a	7.03±1.51
	S. coccivora	12.3±1.5a	0.33±0.34b	0±0b	14.1±3.17a	6.7±1.57

Means followed by the same letters in horizontal rows are not significantly difference 0.05 level of probability (Duncan's Multiple Range Test)

summer seasons and were coincided with the highest average number of the mealybug species during the two successive years 2013/14 and 2014/15.

As a conclusion, the obtained data in Tables (1 and 2) indicated that, the highest average number of the main predatory insects were recorded in autumn and

Tab. (3) Simple correlation coefficient between mealybug species and their associated predatory insects on mango trees during years 2013/14 at Mansoura region

	Mealybug species									
Predators	I. aegyptiaca		I. seychellarum		P. citri		M. hirsutus			
	r	Р	r	Р	r	Р	r	Р		
R. cardinalis	0.745***	0.0001	0.813***	0.0001	0.576**	0.0021	0.492*	0.0107		
C. carnea	0.522**	0.0063	0.563**	0.0027	0.529**	0.0055	0.567**	0.0025		
N. includens	0.209 <sup>ns</sup>	0.3055	0.250 <sup>ns</sup>	0.2179	0.461*	0.0179	0.625***	0.0006		
S. coccivora	0.365 <sup>ns</sup>	0.0664	0.549**	0.0037	0.571**	0.0023	0.841***	0.0001		

\* Significant with varied degrees

r correlation coefficient

#### P probability

The obtained data in Table (3) showed that the simple correlation coefficient between the different mealybug species attacking mango trees and their associated predatory insects at Mansoura region during the first year 2013/14. It can be noticed that, a highly

positive significant effect were recorded between the mealybug species and predatory insects. Only *N. includens* showed a positive insignificantly effect with *I. aegyptiaca* and *I. seychellarum* and predator *S. coccivora* with *I. aegyptiaca*.

 Tab. (4) Simple correlation coefficient between mealybug species and their associated predatory insects on mango trees during years 2014/15 at Mansoura region

	Mealybug species									
Predators	I. aegyptiaca		I. seychellarum		P. citri		M. hirsutus			
	r	Р	r	Р	r	Р	r	Р		
R. cardinalis	0.809***	0.0001	0.916***	0.0001	0.593**	0.0014	0.690***	0.0001		
C. carnea	0.838***	0.0001	0.678***	0.0001	0.833***	0.0001	0.681***	0.0001		
N. includens	0.674***	0.0002	0.490*	0.0110	0.828***	0.0001	0.813***	0.0001		
S. coccivora	0.568**	0.0025	0.547**	0.0038	0.739***	0.0001	0.933***	0.0001		

\* Significant with varied degrees r correlation coefficient

#### P probability

The arranged data in Table (4) revealed that, a highly positive significant effect were recorded between the mealybug species and their associated predators on mango trees during the second year. Only predator *N. includens* with *I. seychellarum* showed a positive significant effect during the second year.

As a conclusion, the obtained data in Tables (3 and 4) indicated that, a highly positive significant effect were recorded between the main and the highest abundant of the mealybug species as *I. seychellarum* and *P. citri* and the main predatory insects as *R. cardinalis* and *C. carnea* during the two successive years 2013/14 and 2014/15.

These results are in agreement with those of Copland *et al.* (1993) they recorded that, the searching behavior of *Nephus reunioni* on different host plants

### REFERENCES

- Abdel-Mageed, Sanaa A. M. (2011): Studies on some natural enemies associated with the pink hibiscus mealybug. Ph.D. Thesis, Fac. Agric. Mansoura univ. pp. 185.
- Abdel-Salam, A. H.; Ghanim, A. A.; Elkady H. A; El-Nagar M. E. and Awadalla Hagar S. S. (2013). Effect of different host plants on the attractiveness the mealybug species and their associated predators at Mansoura district. J. Plant Prot. and Path., Mansoura Univ., 4(3): 287-292.
- Alam, M. A.; Islam, M. Z.; Uddin, J. C. and Quamruzmmaman, A. K. (2006). Effect of age of seedling and variety of scion in stone grafting of mango. International Journal of sustainabitity crop production 2: 27-32.

infested with P. citri and found that, the predator was most active on citrus as host plants. El-Serafi et al. (2004) found that, R. cardinalis and C. carnea were the associated predators with the mealybug species infesting guava trees. Abdel-Mageed (2011) found that, the most common predator associated with the pink hibiscus mealybug M. hirsutus was S. coccivora and observed with relatively high numbers on hibiscus and exhibited three peaks of abundance in both years of study 2006 and 2007. Abdel-Salam et al (2013) recorded that, R. cardinalis, C. carnea and N. includens were the main predators associated with the mealybug species attacking fruit orchards. Mohamed (2013) found that R. cardinalis, C. carnea, N. includens and Exochomus falvipes were associated with mealybug species attacking grapes vine trees at Mansoura district.

- Awadalla, Hagar S. S. 2013: Ecological and biological studies on some mealybug species and their associated natural enemies at Mansoura University. Ph. D. Thesis, Fac. Agric., Mansoura Univ. Egypt pp. 198.
- Bakry, M. M. S. (2009): Studies on some scale insects and mealybugs infesting Mango trees in Qena governorate. Thesis, Fac. Agric., Minia University, Economic Entomology, p181.
- Bedawy, M. A.; Barakat, A. A.; Helmy, E. I.; El-Imery, S. M. and Kwaiz, Fayza A. M. (2000). Field evaluation of certain organophosphorus insecticides against mango soft scale *Kilifia acuminata* (Signoret) and its residues in mango fruits. Ent. Soc. Egypt, Econ. Ser. 27: 17-27.
- CoHort Software. (2004). CoStat. Www.cohort.com. Monterey, California, USA.

- Copland, M. J. W.; Perera, H. A. S. and Heidari, M. (1993). Influence of host plant on the biocontrol of glasshouse mealybug. Bulletin –OILB-SROP, 16(8)44-47.
- El-Arnaouty, S. A. (1991). Studies on the biology and manipulation of *Chrysoperla Carnea* Stephens and *Chrysoperla sinica* Tjeder (Neuroptera: Chrysopidae) for controlling the green peach aphid *Myzus persicae* Sulzer (Homoptera: Aphididae) in green houses. Ph. D. Thesis, Cairo Univ., Egypt, pp 247.
- El-Dash, A. A. (1997). Abundance and Bionomics of *Lecanium acuminatum* Sign. (Homompetra: coccidae). Menufiya J. Agric. Res. 22(1): 155-166.
- El-sahn, Omnia M. N.; and Gaber, Nevien M. A. 2012. Feeding potential of *Chrysoperla carnea* (Stephens) on different stages of *planococcus citri* (Risso) under Laboratory conditions. Egyptian Journal of Biological Pest Control, 22(2), 217-221.
- El-Said, M. I. (2006). Studies on some Ecophysiological factors affecting resistance of five mango cultivars to the Margarodid mealybugs, *Icerya seychellarum* (Westwood). Ph.D. Thesis Fac. Agric. Cairo Univ. pp. 121.
- El-Serafi, H. A.; Ghanim, A. A.; El-Heneidy, A. H.; El-Sherbenie, M. K. (2004):Ecological studies on certain insects infesting guava orchards and their predatory insects at Mansoura District.
  Egyptian Journal of Biological Pest Control 14(1):77-85. Egyptian Society for Biological Control of Pests.

- Fahad, M. A. M. (2015). Ecological and biological studies on Seychellarum mealybug, *Icerya* seychellarum (Westwood) and its associated predatory insects. M. Sc. Thesis, Fac. Agric., Mansoura Univ. Egypt pp. 92.
- Ghanim A. A.; Abdel-salam, A. H.; ElKady, H.A.; El-Nager, M.E. and Awadalla, Hagar S. S. (2013): Ecological studies on some mealybug species attacking mandarin trees and their predatory insects at Mansoura district. J. Plant Protection and Pathology. Mansoura university.4 (3): 303-315.
- Ibrahim, M. M. 2005: Ecological and biological studies on persimmon (*Diospyros kaki* L.) pests and their natural enemies. Ph.D. Thesis, Fac. Agric. Mansoura Univ. Egypt pp. 154.
- Mogahed, I. M. and Abbas, A. A. (2003). Efficacy of seed extract of Indian Black pepper *Piper nigrum* (Fam. Piperceae) ic controlling mealybug *Icerya seychellarum* (Westwood). Bull. Ent. Soc. Egypt, Econ. Ser. 29: 35-41.
- Mohamed, Nadia E. (2013): Ecological studies on some mealybug species infesting grapevine trees and their associated predatory insects at Mansoura district. J. Plant Protection and Pathology. Mansoura university.4(10): 821-836.
- Saminathan, V. R. and Baskaran, R. K. M. (1999). Biology and predatory potential of green lacewing, *chrysoperla carnea* (Neuroptera: Chrysopidae) on different insect hosts. Indian J. Agri Sci., 69 (7): 502-505.
- Sayed, A. M. M. (2008): Studies on the mealybugs infesting some fruits trees and its natural enemies. Ph.D. Thesis, Fac. of Agric., Al-Azhar Univ., Egypt, 312 pp.

الكثافة العددية لأهم أنواع البق الدقيقي التى تهاجم أشجار المانجو ومفترساتها الحشرية المصاحبة لها فى منطقة المنصورة

> \*هاجر سمير صالح عوض الله و\*\* عبدالبديع عبدالحميد غانم \*قسم الحشرات الإقتصادية – كلية الزراعة – جامعة دمياط \*\*قسم الحشرات الإقتصادية – كلية الزراعة – جامعة المنصورة

أجريت هذه الدراسة في المزرعة البحثية التابعة لكلية الزراعة – جامعة المنصورة وذلك لتقدير الكثافة العددية لأهم أنواع البق الدقيقي التي تهاجم أشجار المانجو والنشاط الموسمي لأهم مفترساتها الحشرية المصاحبة لها وكذلك التداخل بين هذم الأفات الحشرية والمفترسات الحشرية المرتبطة بها خلال سنتي الدراسة ٢٠١٤/٢٠١٣ و ٢٠١٥/٢٠١٤.

سجل البق الدقيقي المصرى أعلى ذروة للتعداد فى الأسبوع الأول من نوفمبر ٢٠١٣ (٦٧ فرداً) خلال السنة الأولى والاسبوع الرابع من سبتمبر ٢٠١٥ (٥٩ فرداً) خلال السنة الثانية.

سجل البق الدقيقي السيشلارم ذروة للتعداد في الأسبوع الثالث من نوفمبر ٢٠١٣ خلال السنة الاولى والاسبوع الاول من نوفمبر ٢٠١٤ خلال السنة الثانية بمعدل (٤٩٦ & ٥١٦ فرداً) على التوالى. بينما كانت أعلى ذروة لبق الموالح الدقيقي كان في الأسبوع الثالث من يوليه ٢٠١٤ (١٥٦ فرد) والأسبوع الرابع من سبتمبر ٢٠١٥ (٢٨١ فرد) على مدار سنتى الدراسة على التوالى. علاوة على ذلك سجل بق الهبسكس الدقيقي أعلى ذروة للتعداد في الاسبوع الرابع من أغسطس ٢٠١٤ (١٩١ فرد) على مدار سنتى الدراسة الأولى وفي الأسبوع الثالث من أغسطس ٢٠١٥ (٢٢٧ فرداً خلال السنة الثانية.

أظهر المفترس أبوالعيد فيداليا أعلى تعداد في الأسبوع الأول من نوفمبر ٢٠١٣ وكان (٨٢ هـ مرداً خلال سنتى الدراسة على التوالى. سجل المفترس أسد المن الاخضر أعلى ذروة تعداد في الأسبوع الثاني من أغسطس ٢٠١٤ (٣٣ فرد) في السنة الأولى وفي نهاية السنة الثانية بمعدل ٤٣ فرد. بينما سجل المفترس N. includens أعلى ذروة تعداد في الأسبوع الثاني من أغسطس ٢٠١٤ (٢٢ فرد) والأسبوع الثاني من سبتمبر ٢٠١٥ (٢٩ فرداً) خلال سنتى الدراسة على التوالى. بينما أعلى ذروة تعداد لمفترس ٢٠١٤ (٢٠ فرد) في الاسبوع الثاني من أغسطس ٢٠١٤ (٢٩ فرداً) خلال سنتى الدراسة على التوالى. بينما أعلى ذروة تعداد لمفترس ٢٠١٢ (٢٠

أظهرت النتائج أن أعلى متوسط لتعداد المفترسات الحشرية كان فى فصلى الخريف والصيف وكان ذلك متزامناً مع أعلى متوسط تعداد لأنواع البق الدقيقي خلال سنتى الدراسة. وقد سجلت النتائج وجود فروق عالية المعنوية وموجبة بين أعلى وفرة عددية من أنواع البق الدقيقي مثل البق الدقيقي السيشلارم وبق الموالح الدقيقي وأهم المفترسات الحشرية وفرة مثل أبو العيد فيداليا و أسد المن خلال سنتى الدراسة.