MINERALOGY AND DIGENETIC IMPACTS ON CHEMICAL COMPOSITION OF PALEOZOIC MUDROCKS, SOUTHWESTERN SINAI, EGYPT

Ibrahim A.M.¹, Abdalla Soliman Alshami ², Abayazeed, S. D.³, and Saadawy D. A.⁴

- *1 and 4 Al-Azhar University, Faculty of Science, Geology Department.
- *2-Nuclear Material Authority Egypt.
- *3-Geological Science Department, National Research Center Egypt.

ABSTRACT

The present study deals with mineralogy, diagenesis and their impact on chemical composition for Early Paleozoic; Cambro-Ordovician (Adediya and Abu Hamata Formations) and Late Paleozoic; Early Carboniferous (El Hashash and Magharet El Maiah) mudrocks at South Western Sinai area.

Mineralogical study reveals the presence of kaolinite and illite clay minerals. The detection of kaolinite and illite clay minerals favour that the environment of formation was alkaline, and the origin of the clay minerals present is chlorite more probably than illite origin where illite can be derived from weathering of chlorite.

Diagenetic study reveals that; kaolinite can be neo-formed, transformed at high rainfall and a temperate climate which can transform muscovite and biotite into kaolinite together with some illite.

Chemical composition study; abundance, behavior and distribution of major and trace components reveals that the studied mudrocks seem to be formed under reducing alkaline environment.

Keywords: Paleozoic mudrocks – South Western Sinai – Mineralogy - Paleoenvironment- Diagenesis – kaolinite -illite- Chemical composition.

INTRODUCTION

Early and Late Paleozoic rock unites recorded at south western Sinai, to the east of Abu Zenima city, lies between latitudes '^o o' 00" and '90 o' N and longitudes 33° 2.

00'' and 33° Yo' 00'' E approximately were studied (Fig.1).

The mudrocks constitute about 15.42 % of the studied Paleozoic studied rock units. The study of their mineral composition, diagenesis

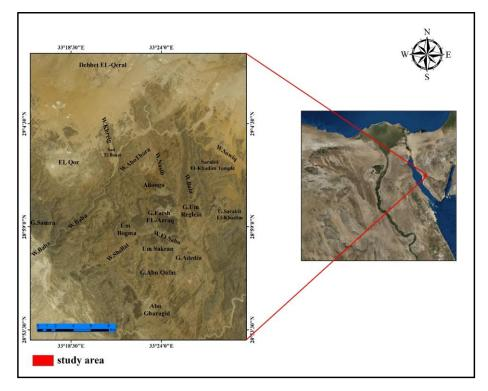


Fig (1): Location map of the studied area.

as well as the abundance and distribution of their major and trace chemical components aim to understand the long history of these units.

Early and Late Paleozoic in the studied area varies either in thickness or in facies and is subdivided according to **Soliman and Abu El Fetouh (1969)** into seven formations, where the Lower Series comprises Sarabit El Khadim,

Abu Hamata and Adediya Formations, the middle carbonate comprises the Um Bogma Formation and the Upper Series comprises El Hashash, Magharet El Maiah, Abu Zarab Formation (Fig.2). The mudrocks samples is recorded in Early Paleozoic; Cambro-Ordovician (Abu Hamata and Adediya Fms.) and Late Paleozoic; Early Carboniferous (El Hashash and Magharet El Maiah Fms.).




Fig.2: Composite columnar lithologic section of Paleozoic sedimentary formations in south western Sinai (modified after Aita, 1996).

MATERIALS AND METHODS

Eighteen samples which represented Early (12 samples) and Late (6 samples) Paleozoic mudrocks were collected from the studied area. X-ray diffraction analysis was carried out at The Egyptian mineral resource authority (E.M.R.A) using the Philips X-ray diffract to meter (Type PW/1050) with Ni-filter, Curadiation, $\lambda = 1.5 AA18$ A° at 30 kv, 10 mA, and a normal scanning speed 20/min was used for Seven clay samples were selected to represent Early (3 samples) and Late (4 samples) Paleozoic rock units.

Nine selected samples were chemically analyzed using X- Ray Flourocense analysis (N.R.C.E Labs.).to determine the Major oxides (Si, A1, Fe, Mg, Ca, Na, K, P, S and Cl) and trace elements (Ti, Cr, Y, Co, Mn, V, Ni, Cu, Zn, Pb, Sr, Ba, Rb, Zr, Ce, Th and Ga) chemical components

MINERALOGICAL COMPOSITION

The X-ray diffraction analyses data of the studied clay samples is shown in (Table 1 and Figs. 3-5) favour the presence of kaolinite and illite clay minerals.

The detection of kaolinite and illite clay minerals in Early and Late Paleozoic clays favour their formation under alkaline waters and alkaline digenesis and this agree with the conclusion of (Millot, 1970).

The study of clay mineral associations

reported in the Paleozoic clays reveals that the environment of formation was alkaline environment and that the origin of the clay minerals present is chlorite more probably than illite origin where illite can be derived from weathering of chlorite (**Droste et al., 1962**).

DIGENESIS

Clay minerals are particularly sensitive to pressure and temperature variations and to the chemical environment. This sensitivity is expressed in terms of their chemistry and mineralogy. According to Gutierrez-Mas et al., 1997; Srodon, 1999; Carretero et al., 2002; Lopez Aguayo, 1990 and Merriman, 2002Clay minerals mostly form from pre-existing minerals, primarily from rock-forming silicates by transformation, and/or neoformation, where rocks are in contact with water, air, or steam.

1. Weathering

The weathering environment is usually subaerial. It involves physical disaggregation and chemical decomposition, leading to transformation of original minerals into clay minerals. The factors controlling weathering include: rock type, climate (rainfall, chemical factor and temperature), topography and the presence of organisms and organic matter (Velde, 1992; Foley, 1999). The study belongs to tropical zones Mediterranean climates with seasonal contrast.

Table (1): X-ray diffraction da	ıta of Paleozoic	e different studied	l rock units.
---------------------------------	------------------	---------------------	---------------

			-	a N	Mineral		Normal		Glyc	olated			Heated	!
	Age		Fms.	S.No.	detected	dA^0	I/I_o	2θ	dA^0	I/I_o	2θ	dA^0	I/I_o	2θ
					Kaolinite	٣,٣٧	١	77,79	٣,٣٥	١	Y7,0Y			
		sn		75	Illite	1.,5.	٣,٠٩	۸,٥٨	١٠,٠٧	٣,٣٣	۸,۷۷	٣,٣٨	١	77,72
	oic	Carboniferous	Magharet El	72	Kaolinite	٣,٣٦	١	۲٦,٤٥	۲٦,٥٣	١	٣,٣٥			
	Paleozoic	juod	Maiah	73	Illite	1.,75	٣,٩٤	۸,٦٣	1.,77	٣,9٤	۸,٦٥	٣,٣٧	١	77,55
		Carl		"	Kaolinite	٧,١٧	١	۱۲,۳۳	٧,١٦	1	۱۲,۳٦			
ຍ	Late			66	Illite	٣,٠٧	17,0.	Y9,.V	٣,٠٦	17,77	79,1.	٣,٣٤	١	77,77
Paleozoic		Early	El II and and	(2)	Kaolinite	٧,١٨	١	17,57	٧,١٩	1	17,50			
alec			El Hashash	62	Illite	4.48	7.18	19.77	4.48	8.81	19.80	٣,٣٦	١	77,55
Ь		an	4 7 7	40	Kaolinite	٧,٢١	١	17,77	٧,٢٢	1	17,75			
	zoic	vici	Adedia	40	Illite	10,17	٧٣,٦٣	۸,٦٩	١٠,١٨	09,77	۸,٦٨	٣,٣٧	١	۲٦,٤٠
	Paleozoic	rdo		20	Kaolinite	٧,١٩	١	17,50	٧,٢٤	1	17,71			
	y Pe	0-0.	Abu	30	Illite	٣,٣٥	۳۷,۸٦	77,05	٣,٣٦	٤٣,١٦	17,01	٣,٣٧	١	۲٦,٤٠
	Early	Cambro-Ordovician	Hamata	25	Kaolinite	٧,١٨	١	17,77	٧,٢٣	١	17,77			
	'	Ca		25	Illite	١٠,٠٨	17,7.	۸,٧٦	1.,70	10,12	۸,٦٢	1.,.7	١	۸,۷۷

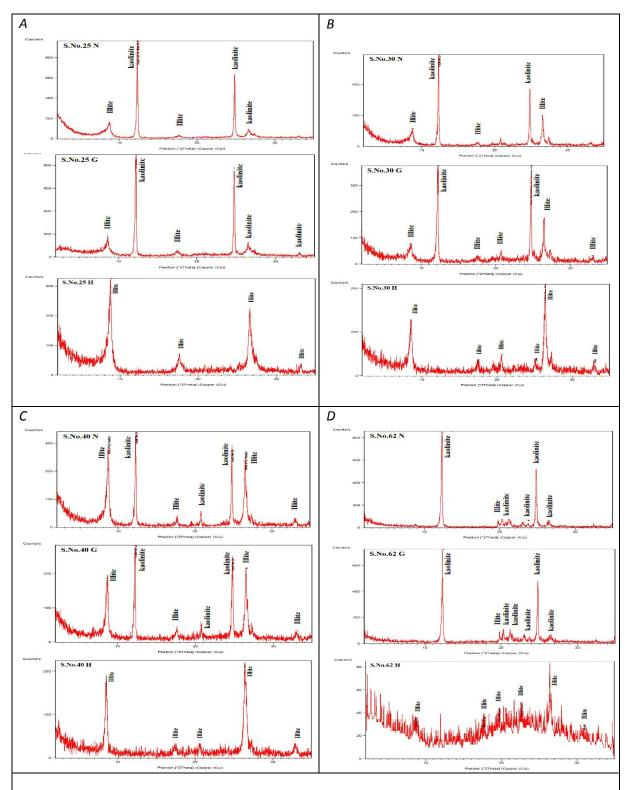
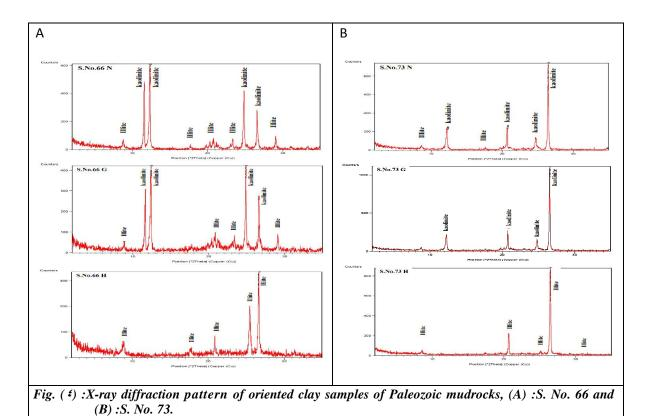
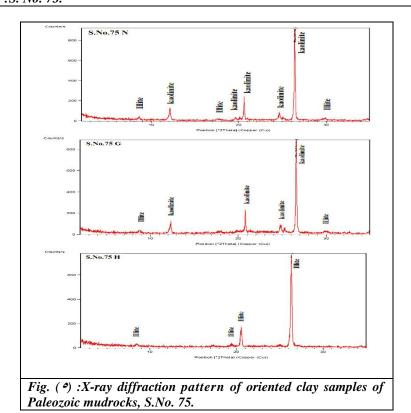


Fig. (7): X-ray diffraction pattern of oriented clay samples of Paleozoic mudrocks, (A): S. No. 25, (B): S. No. 30, (C): S. No. 40 and (D): S. No. 62.





Under this conditions kaolinite is the main clay mineral components. Kaolinite together with some Illite can be a neo-formed due to high rainfall and a temperate climate.

2. Sedimentation

A typical clay mineral distribution found from the coastline to the open sea is: kaolinite-illite-smectite. In general, clay minerals of sedimentary sequences mainly reflect the climate, relief, and lithology of source areas. Kaolinite is a typical clay mineral formed by direct precipitation.

3. Origin of kaolin's clay deposits

Kaolinite can be formed by weathering (residual kaolin's) and hydrothermal activity (hydrothermal kaolin) or occur as an authigenic sedimentary mineral. Sedimentary kaolin's are composed of kaolinized material from a source area that was eroded, transported, and deposited in a continental or coastal environment.

The previous study about the mineralogy supports the assumption about the origin of kaolin clay deposits, whereas kaolinite can be neo-formed, transformed, as already mentioned, at high rainfall and a temperate climate which can transform muscovite and biotite into kaolinite together with some Illite.

ABUNDANCE AND DISTRIBUTION OF MAJOR OXIDES

The mudrocks constitute about 15.42 % relative to the total thickness of the studied Paleozoic rock units. Major (Si, A1, Fe, Mg, Ca, Na, K, P, S and Cl) and trace (Ti, Cr, Y, Co, Mn, V, Ni, Cu, Zn, Pb, Sr, Ba, Rb, Zr, Ce, Th and Ga) chemical components were done.

Oxides forming silicates:

The distribution of the average SiO₂ content in Early and Late Paleozoic mudrocks is shown in (Tables2 and 3) and Fig. (7). The distribution shows no particular trend for silica distribution with decrease in age from Early towards Late Paleozoic rock units.

Alumina is similar to silica in its occurrence, where silica and alumina tend to organize together into clay minerals, if they do not, alumina stays in situ with iron, whereas silica is removed with lime and magnesia (Millot, 1970).

According to **Pettijohn** (1975) the silica/alumina ratio for Paleozoic mudrocks were computed (Tables 4 and Fig. V). It

Table (2): Chemi	ical compos	sition (major (compoi	nents ir	ı Wt. %	6) of Pa	aleozoi	c mud	rocks.	
Age	Fms.	S.No.	SiO ₂	Al_2O_3	Fe ₂ O ₃	MgO	CaO	Na ₂ O	K ₂ O	P_2O_5	

	Age		Fms.	S.No.	SiO ₂	Al_2O_3	Fe_2O_3	MgO	CaO	Na ₂ O	K ₂ O	P_2O_5	SO_3^{-2}	Cl ⁻	L.O.I
	Paleozoic	rous	Magharet	75	63.38	17.13	0.63	0.31	0.34	0.65	1.12	0.07	4.38	0.07	10.08
	ale	Early	El Maiah	73	67.40	17.08	0.70	0.24	1.42	0.08	0.84	0.18	2.8	0.02	8.08
١.	0)	E		66	39.24	17.02	0.62	0.50	10.00	0.30	0.53	0.09	17.42	0.24	12.44
10,	Late	Cai	El Hashash	62	69.68	24.00	0.38	0.20	0.38	0.06	0.44	0.09	0.06	0.01	3.67
Paleozoic	Paleozoic	n	Adedia	40	51.86	18.26	7.61	2.08	0.49	2.37	4.49	0.23	0.21	3.17	7.93
ď	; soa	ro- cian	Hucum	35	59.55	22.02	1.17	1.82	0.57	0.50	5.54	0.13	0.04	2.35	5.19
		Cambro rdovici	Abu	30	56.78	20.55	5.29	1.54	1.48	0.13	5.33	0.60	1.50	0.05	4.03
	Early	Cam Ordo	Hamata	25	54.70	23.57	6.19	1.99	0.56	0.89	5.75	0.24	0.15	0.53	4.08
	Ea		Humaa	23	48.69	17.82	7.34	2.53	0.59	3.81	5.31	0.29	0.06	4.29	7.92

Table (3): Average chemical composition (major components in Wt. %) of Paleozoic mudrocks.

	Age		Fms.	S.No.	SiO ₂	Al ₂ O ₃	Fe ₂ O ₃	MgO	CaO	Na ₂ O	K ₂ O	P ₂ O ₅	SO ₃ -2	Cl.	L.O.I
2	oic	Carboniferou	Magharet El	Min.	39.24	17.02	0.62	0.31	0.34	0.08	0.53	0.07	2.8	0.02	8.08
zoi	Paleozoic	įυος	Maiah	Max.	67.40	17.13	0.70	0.50	10.00	0.65	1.12	0.18	17.42	0.24	12.44
Paleozoic		Carl		Average	٥٦,٦٧	۱۷,۰۸	۰,۲٥	0.35	٣,٩٢	٠,٣٤	٠,٨٣	٠,١١	۸,۲۰	٠,١١	1.,7.
1	Late	carly	El Hashash	Average	69.68	24.00	0.38	0.20	0.38	0.06	0.44	0.09	0.06	0.01	3.67
		u		Min.	51.86	18.26	1.17	1.82	0.49	0.50	4.49	0.13	0.04	2.35	5.19
	oic	icia	Adedia	Max.	59.55	22.02	7.61	2.08	0.57	2.37	5.54	0.21	3.17	7.93	0.21
	Paleozoic	Ordovician		Average	55.71	20.14	4.39	1.95	0.53	1.44	5.02	0.18	0.13	2.76	6.56
	·ty P		Abu	Min.	48.69	17.82	5.29	1.54	0.56	0.13	5.31	0.24	0.06	0.05	4.03
	Early	Cambro	Hamata	Max.	56.78	23.57	7.34	2.53	1.48	3.81	5.75	0.60	1.50	4.29	7.92
		C		Average	53.39	20.65	6.27	2.02	٠,٨٨	1,71	5.46	0.38	0.57	1,77	5.34

indicates that the grain size of the Late Paleozoic mudrocks are coarser than that of Early Paleozoic mudrocks; suggesting that; the Late Paleozoic mudstone rock units are of the sandy type.

It seems that as Paleozoic mudrocks get younger they change from the clay to sandy through silty type and from immature to submature.

Iron oxides:

The distribution of Fe_2O_3 within Paleozoic mudrocks shows no particular trend for distribution with decrease in age from Early towards Late Paleozoic rock units. This can be attributed to the fact that Fe_2O_3 can occur in a

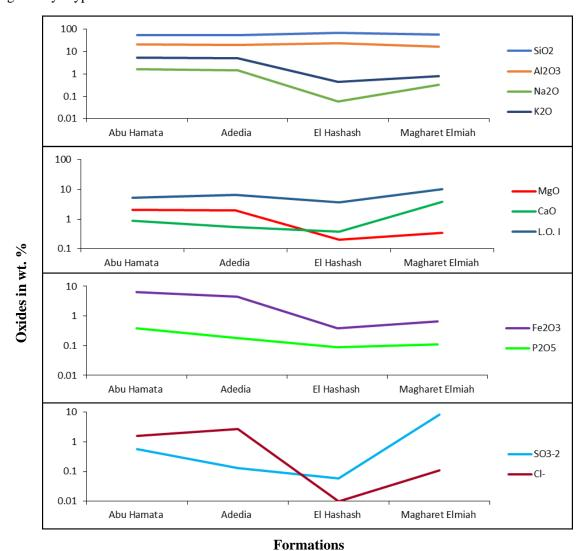


Fig. (4): Averages distribution curves of the studied mudrocks major chemical oxides.

Table (4): SiO₂ / Al₂O₃ ratio of the studied Paleozoic Mudrocks.

Ago			Paleozoic	
Age	Early I	Paleozoic	La	te Paleozoic
Formations	Abu Hamata	Adedia	El Hashash	Magharet El Maiah
SiO ₂	53.39	55.71	69.68	56.67
Al_2O_3	20.65	20.14	24.00	17.08
Ratio	2.58	2.77	2.90	3.32

from state as nigment or in the silicate state

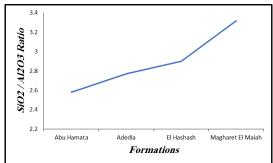


Fig. (): SiO₂ / Al₂O₃ ratio of the studied Paleozoic Mudrocks.

Calcium and Magnesium Oxides:

Calcium and magnesium are considered to be two ions with similar characteristics. The study shows that there is no particular trend for distribution of calcium and magnesium oxides with decrease in age from Early towards Late Paleozoic rock units. The relatively high values of CaO detected in Magharet El Maiah Formation can be attributed to the presence of calcareous material. Pettijohn (1975) stated that, lime in the shales occurs chiefly as carbonate, and can also present in the form of gypsum in some shales.

Vinogradov and Ronov (1956) suggest that the surface of the crystalline basement available for weathering has decreased through time. The computed Ca / Mg ratio for Early and Late Paleozoic studied mudrocks (Table 5 and fig.^) show values contra with Vinogradov and Ronov (1956) and this may be attributed to the topography of the studied rock units.

Sodium and Potassium Oxides:

The distribution of both potassium and sodium oxide through Early and Late Paleozoic mudrocks show a consistency. Whereas both show inconsistency with the distribution of aluminium oxide and this can be attributed to their presence as chlorides rather than in the silicate form.

The computed K/Na ratio (Table 6 and Fig. ¹) favors according to that crystalline igneous and metamorphic rocks contain as much potassium as sodium, and the K/Na ratio equals 2.8 for clays.

Table (5): Ca / Mg ratio of studied Paleozoic Mudrocks

Ago		Pal	eozoic	
Age	Early Pa	leozoic	Late Pa	leozoic
Formations	Abu Hamata	Adedia	El Hashash	Magharet El Maiah
Ca	0.63	0.38	0.27	2.80
Mg	1.22	1.18	0.12	0.21
Ca/Mg Ratio	0.52	0.32	2.25	13.33

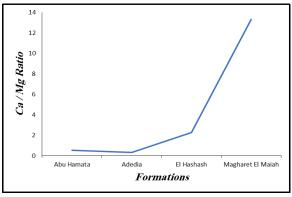


Fig. (A): Ca / Mg ratio of the studied Paleozoic Mudrocks.

K/Na ratio are equally important whereas high ratio's favour the formation of illite in agreement with **Vinogradov and Ronov** (1956). Also, the high values detected in the studied Paleozoic mudrocks can be attributed to formation in continental than marine environments in addition to the predominance of clays over silts (Garrels and Christ 1965, and Weaver, 1967).

Table (6): K / Na ratio of studied Paleozoic Mudrocks

A		Pa	leozoic	
Age	Early Pa	leozoic	Late P	aleozoic
Formations	Abu Hamata	Adedia	El Hashash	Magharet El Maiah
K	4.53	4.17	0.37	0.69
Na	1.19	1.07	0.04	0.25
K/Na	3.81	3.90	9.25	2.76

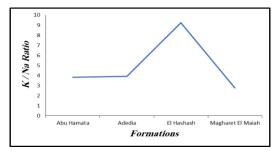


Fig. (9) K/Na ratio of the studied Paleozoic Mudrocks.

Phosphorous oxide:

According to **Turekian and Wedepohl** (1961), the average concentration of phosphorous oxide in shales is 0.07 %. The higher averages detected in Paleozoic mudrocks than that given by **Turekian and Wedepohl** (op.cit) indicate that oxidizing conditions prevailed during the diagenesis of the deposited sediments causing fixation of the phosphate ions.

Total Sulphate:

Generally, the average content of the SO3 is higher than that given by **Clarke** (**1924**) (SO₃ = 0.64 %). This relatively high contents indicate evaporation effect enhancing formation of Paleozoic mudrocks in semi-restricted environment.

Soluble chlorides:

The soluble chlorides content in Paleozoic mudrocks are relatively higher than that given by **Clarke** (1924) (180 ppm) indicate formation in semi-restricted environment with the prevalence of warm climate.

ABUNDANCE AND DISTRIBUTION OF TRACE ELEMENTS

Titanium:

Titanium is the most abundant trace element recorded in Paleozoic mudrocks. The distribution of titanium content doesn't shows any particular trend as the sediments get younger (Tables7 and8) and Fig. (1.).

The higher titanium content of Early Paleozoic; Abu Hamata Fm. and Late Paleozoic; Magharet El Maiah Fm. mud rocks than those given by **Turekian and Wedepohl** (1961) (4,600 ppm) can be attributed to the occurrence of titanium in probably authigenic anatase and rutile and is also structurally bound in iron minerals (Goldberg and Arrhenius, 1958). The lower titanium content of Early Paleozoic; Adedia Fm. and Late Paleozoic; El Hashash Fm. mudrocks can be attributed to the occurrence authigenic anatase and rutile in relatively small amount.

Isayeva (1971) suggested that under reducing environments titanium dissolved and can be adsorbed by clays. It seems that the

prevailed conditions favour formation of titanium as hydrolysates at low alkaline pH values under reducing environment.

Chromium:

The detected chromium in the studied mudrocks reveals no particular trend for distribution as the sediments get younger.

The higher chromium content detected in Early and Late Paleozoic mudrocks than those given by **Turekian and Wedepohl (1961)** (100 ppm) can be attributed to that the prevailed conditions favour formation of chromium as hydrolysates at low alkaline pH values under reducing environment. The lower Cr content than that given by **Nicholis (1967)** (Cr > 150 ppm) indicates that: the environment of formation of Early and Late Paleozoic mudrocks was continental environment.

Yttrium:

The detected yttrium in the studied mudrocks reveals no particular trend for distribution as the sediments get younger. The detected average yttrium content in both Early and Late Paleozoic formation mudrocks show that the lower content relative to that given by **Turekian and Wedepohl (1961)** (90 ppm) can be attributed to the low alkaline pH values prevailed causing the depletion of Y element in the studied formations.

Cobalt:

The detected cobalt in the studied mudrocks reveals no particular trend for distribution as the sediments get younger. The higher Co content detected in the studied Early and Late Paleozoic mudrocks than this given by **Turekian and Wedepohl (1961)** (74ppm) can be attributed to the presence of magnesium although they have similarities in ionic radii and charge ($\text{Co}^{2+} = 0.83\text{A}^0$ and $\text{Mg}^{2+} 0.080\text{A}^0$) (Fig. 11). It is clear that the Early and Late Paleozoic mudrocks were formed under alkaline conditions causing enrichment by cobalt trace elements

Niobium:

Niobium can substitute for Zr in zircon, since this mineral is widely distributed in igneous rocks. According to **Brookins** (1988)

niobium displays very low mobility under environment whereas, environment increases the solubility of Nb. The study reveals that the niobium content detected in the studied Early and Late Paleozoic

n.d. n.d.

Rb

Table (7): Chemical composition (major components in ppm) of the Paleozoic mudrocks.

El Hashash Adedia.

Paleozoic

snorstinodra

Early

Late Paleozoic

Magharet El

25 20

1bu Hamata.

nnisivobro

-o.quuv)

Early Paleozoic

mudrocks are higher than this given by Turekian and Wedepohl (1961) (14 ppm) and this can be attributed to not only the environment of formation but although the type of igneous rock detected

Table (8): Average chemical composition (Trace elements in ppm) of the Paleozoic mudrocks.

via Magharet Min. 7200 100 40 35 35 32 106 28 41 13 52 364 n.d. 21 40 Line Line Line 40 35 35 32 106 28 41 13 52 364 n.d. 90 386 Line Line 40 42 48 52 187 41 60 57 1149 n.d. 41 43 536 Line Line 40 42 48 52 187 41 60 57 1149 n.d. 41 536 Line 41 42 48 52 187 41 60 57 1149 n.d. 41 536 Line 41 42 42 48 52 187 41 60 57 114 n.d. 41 536 Min. 44 44 <th>-</th> <th>Age</th> <th></th> <th>Fms.</th> <th>S.No.</th> <th>Ξ</th> <th>Ċ</th> <th>></th> <th>Co</th> <th>NP</th> <th>Mn</th> <th>Λ</th> <th>ï</th> <th>Cu</th> <th>Zn</th> <th>Pb</th> <th>Sr</th> <th>Ba</th> <th>Rb</th> <th>Zr</th> <th>_</th> <th>၁</th> <th>Ce Th</th>	-	Age		Fms.	S.No.	Ξ	Ċ	>	Co	NP	Mn	Λ	ï	Cu	Zn	Pb	Sr	Ba	Rb	Zr	_	၁	Ce Th
Lange Lang		01020		Magharet	Min.	7200	100	40	35	35	32	106	28	41	13	52	364	n.d.	21		402	402 191	
Lo. Abelia Abelia Average 8600 112 69 42 48 52 187 41 60 57 216 584 n.d. 44 Lo. Lo. Lo. 172 29 83 26 61 538 56 59 33 356 13 172 13 Lo. Lo. 172 29 83 26 61 58 62 42 53 39 436 13 172 13 Lo. Abull Min. 200 104 23 68 20 11 78 47 159 64 73 118 20 Lo. Abull Average 280 111 28 84 23 19 80 70 44 11 107 81 20 227 Lo. Abull Min. 5600 100 32 76 17 213 80 4		מןה		El Maiah	Max.	9500	123	100	50	62	63	273	58	75	128	479	1149	n.d.	69	S	98	86 263	
Comparison Comparison Average 100 172 29 83 26 61 538 56 59 33 356 13 172 13 13 13 13 13 13 13 1		d a			Average	8600	112	69	42	48	52	187	41	09	57	216	584	n.d.	44	536		226	H
Min. 200 104 23 68 20 116 58 62 42 53 39 436 588 208		דען	Cŵ	El Hashash	Average	100	172	29	83	26	19	538	99	65	33	356	13	172	13	502		110	110 33
Adediia Max. 5400 117 32 99 25 321 101 78 47 159 64 739 1180 227 1180 227 219 227 219 227 219 227 219 227 219 227 219 227 219 227 22		J.			Min.	200	104	23	89	20	116	58	62	42	53	39	436	588	208	429		247	247 12
Abu Hamata Average 2800 111 28 84 23 219 80 70 45 106 52 588 884 218		1020		Adedia	Max.	5400	117	32	66	25	321	101	78	47	159	64	739	1180	227	476	-	520	520 13
Abu Hamata Min. Soo 100 32 76 17 275 152 71 41 107 81 269 820 227 227 238 34b 48r 283 94 44r 163 79 299 880 287 287 288 287 288 287 288 287 287 288 287 287 288 287 287 288 287 287 288 287 287 287 288 287 287 287 288 287	_	מןה			Average	2800	111	28	84	23	219	80	70	45	901	52	588	884	218	453		384	384 13
A.C. Abu Hamata Max. 12300 129 83 90 39 487 283 94 44 165 79 299 880 287 287		d A		1	Min.	2600	100	32	92	17	275	152	17	41	107	18	569	820	227	414		223	223 12
A.C Average 7900 116 52 82 25 377 201 80 42 134 80 289 848 249 249 (100 90 74 14 850 120 80 50 90 20 400 600 110		מען		Abu Hamata	Max.	12300	129	83	06	39	487	283	94	44	165	62	299	880	287	2237		300	300 62
4600 100 90 74 14 850 120 80 50 90 20 400 600 110 150		<i>T</i>			Average	0062	911	52	- 82	25	377	201	80	42	134	80	289	848	249	1049	2	270	70 37
				A.C		4600	100	06	74	14	850	120	80	50	06	20	400	009	011	150	345	vo.	7 2

N.B: A.C: Trace elements average concentration after Turkian and Wedipohl (1961).

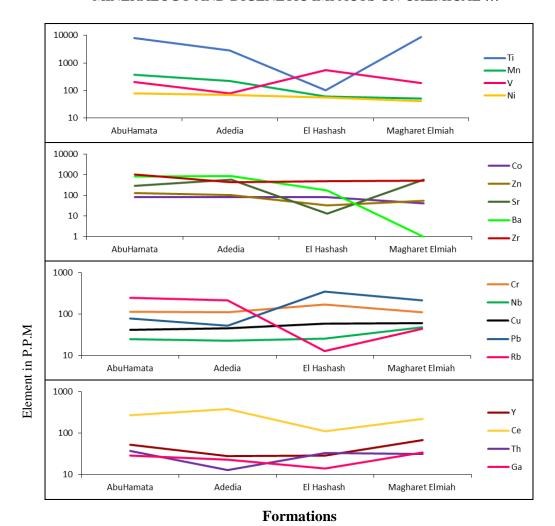


Fig. (10): Distribution curves of chemical components (Trace elements ppm of Paleozoic Mudrocks.

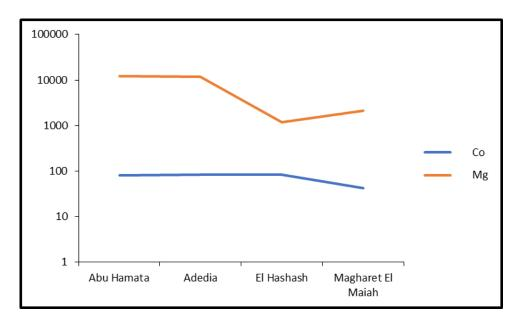


Fig. (11): Correlation between cobalt and magnesium in the studied Paleozoic Mudrocks.

Manganese

The lower manganese content than that given by **Turekian and Wedepohl (1961)** (850 ppm) can be attributed to that manganese is less mobile under oxidizing conditions and it will be mobilized in reducing environment (**Manheim**, 1961; **Wedepohl**, 1964 and **Hartmann**, 1964).

It seems that Paleozoic mudrocks were formed under reducing environments causing leaching of manganese and lowering its detected values.

Vanadium:

The study of Early and Late Paleozoic mudrocks reveals higher average vanadium content relative to the average given by **Turekian and Wedepohl (1961)** (V=120 ppm). Supporting the idea that the prevailing environment was slightly reduced. Since vanadium's solution and migration take place only at relatively high redox potential.

Nickel:

The lower nickel content than the average given by **Turekian and Wedepohl** (1961)(80 ppm) can be attributed to formation under slightly reducing and alkaline environment.

Copper:

The higher copper content than that given

by **Turekian and Wedepohl** (1961)(50 ppm) can be attributed to the relatively higher amount of organic matter recorded in the studied mudrocks.

Zinc:

The detected averages of zinc content show higher values than that given by **Turekian and Wedepohl** (1961)(90 ppm) in Early Paleozoic and vice versa for Late Paleozoic.

According to **Krauskopf** (1979) Zn^{2+} (ionic radii = 0.83 A°) follows Mg^{2+} (ionic radii = 0.80 A°) in its way of distribution. Fig (1 Y) shows that zinc in the studied mudrocks follows that of magnesium which may indicate its adsorption on the clay minerals.

Lead:

The detected lead average content shows higher values than that given by **Turekian and Wedepohl** (1961)(20 ppm) and this can be attributed to the environment of deposition which was alkaline, slightly reducing environment where the Eh was very low.

Strontium:

The lower strontium content (Early Paleozoic; Abu Hamata Fm. and Late Paleozoic; El Hashash Fm.) and vice versa for (Early Paleozoic; Adedia Fm. and Late Paleozoic; Magharet El Maiah Fm.) than the

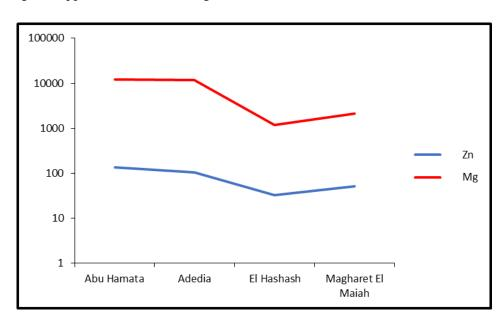


Fig. (12): Correlation between Zinc and magnesium in the studied Paleozoic Mudrocks.

average given by **Turekian and Wedepohl** (**1961**) (400 ppm) can be attributed to that Sr (1.21A°) can substitute both Ca^{2+} (1.08A°) and K^+ (1.46 A°) so its trend is a compromise between the trends of the two major elements. Strontium appears to be a poor salinity indicator in mudrocks and is especially incorporated in the carbonate phase and suffers all the diagenetic changes of the carbonate.

Barium:

It is generally believed that the Ba /Srratio (Table 9 and Fig. 17) increases with salinity. The higher barium average content detected for the Paleozoic mudrocks (except Late Paleozoic Fms.) than that given by **Turekian and Wedepohl (1961)**(600 ppm) indicate formation under alkaline conditions causing leaching of barium from Late Paleozoic Formations, and vice versa for Early Paleozoic Formations.

Rubidium:

The higher rubidium average content detected for the Paleozoic mudrocks (except Late Paleozoic Fms.) than that given by **Turekian and Wedepohl (1961)**(110 ppm) can

be attributed to the relative concentration of both sodium and potassium oxides and to the type of clay mineral present, whereas rubidium follows both two major elements in their way of distribution.

Zirconium:

According to **Turekian and Wedepohl** (1961) the average concentration of Zirconium content in mudrocks is 150 ppm showing that both Early and Late studied sandstones are characterized by abnormal Zirconium content due to adsorption onto clays.

Cerium:

The study of Early and Late Paleozoic mudrocks reveal lower average cerium content relative to the average given by **Turekian and Wedepohl (1961)** (345 ppm), supporting the idea that the prevailing environment was reducing. Since cerium's solution and migration take place only at relatively high redox potential.

Thorium:

The study of Early and Late Paleozoic

Table (9): Br / Sr ratio of studied Paleozoic Mudrocks. Paleozoic Age Early Paleozoic Late Paleozoic Formations Abu Hamata Adedia El Hashash Magharet El Maiah 884 172 Ba 848 0 584 Sr 289 588 13 2.93 13.23 Ba/Sr Ratio 1.50 0

Abu Hamata Adedia El Hashash Magharet El Maiah

Formations

Fig. (13): Br / Sr ratio of the studied Paleozoic Mudrocks.

Formation mudrocks reveal higher average thorium content relative to the average given by **Turekian and Wedepohl** (1961) (7 ppm), supporting the idea that the prevailing environment was reducing. Since thorium's solution andmigration take place only at relatively high redox potential.

Gallium:

The great similarity between Ga^{3+} ($r = 0.80A^{\circ}$) and Al^{3+} ($r = 0.61A^{\circ}$) and the consequent extensive substitution of Ga^{3+} for Al^{3+} in aluminosilicate minerals reveals that gallium flow aluminum in its way of distribution. Accordingly, Paleozoic mudrocks seem to be formed under relatively warm and slightly alkaline conditions in agreement with **Corbel (1959)**.

CONCLUSIONS

Mineralogical study reveals the presence of Kaolinite and Illite clay minerals. The detection of kaolinite and illite clay minerals favour that the environment of formation was alkaline, and the origin of the clay minerals present is chlorite more probably than illite origin where illite can be derived from weathering of chlorite. Diagenetic study reveals that; kaolinite can be neo-formed, transformed at high rainfall and a temperate climate which can transform muscovite and biotite into kaolinite together with some Illite. Chemical composition study; abundance, behavior and distribution of major and trace components reveals that the studied mudrocks seem to be formed under reducing alkaline environment.

REFERENCES

Aita, S. K. (1996): Geological, mineralogical and geochemical studies on some radioactive anomalies of the Paleozoic sediments of Um Bogma area, west central Sinai, Egypt. M. Sc. Thesis, Fac. Sci., Cairo Univ., 262p.

Brookins, D.G. (1988): Eh-pH diagrams for geochemistry. 176. Berlin: Springer

Carretero, M.I., Ruiz, F., Rodriguez Ramırez, A., Ca ceres, L., Rodriguez Vidal, J., Gonzalez Regalado, M.L., (2002): The use of clay minerals and microfossils in paleoenvironmental

reconstructions: the Holocene littoral of Las Nuevas (Donana National Park, SW Spain). Clay Minerals v. 37, pp. 93–103.

Carver, R.E. (1971): Procedures in sedimentary petrology New York-Wiley, 653 p.

Clark, F. H., (**1924**): the data of geochemistery, 5th ed. U. S. Geol. Surv. Bull. 770, 841 p.

Corbel J. (1959): Vitesse de 1'erosion. Zeitschr. f. Geomorphologie, N.F., Bd. 3, pp. 1-28, Gottingen.

Droste, J.B.J Bhattacharya, H. and Sunderman, J.A. (1962): Clay mineral alteration in some Indiana soils, clays and clay minerals (9th Nat. Conf. 1960), pp. 329-343.

Foley, N.K., (1999): Environmental characteristics of clays and clay mineral deposits. USGS Information Handout, 4 p.

Folk, R.L. (1968): Petrology of sedimentary rocks, Hemphill's Austin, Texas, pp. 170.

Garrels, E.M. and Christ, C.L. (1965): Solutions, Minerals and Equilibria. Harper and Raw, New York, N.Y., pp. 450.

Gibbs, R.J. (1965): Error due to segregation in quantitative clay mineral X-ray diffraction mounting techniques, Am. Mineralogist v.50. pp.741-751.

Gibbs, R.J. (1968): Clay mineral mounting techniques for x-ray diffraction analysis Jour. Sod. Petrol, v.38. pp.242-244.

Goldberg, E.D., and Arrhenius, G.O.S. (1958): Chemistry of pacific pelagic sediments. Geochim. Cosmochim. Acta. pp.131-153.

Gutierrez-Mas, J.M., Lopez Galindo, A., Lopez Aguayo, F. (1997): Clay minerals of Miocene–Pliocene materials at the Vera basin, Almerı'a, Spain. Geological interpretation. Mineralogica et Petrographica Acta 29A, pp. 259–266.

Hartmann, M. (1964): ZurGeochemie von Mangan und Eisen in der Ostsee. Meyniana 14, 3.

Isayeva, B.A., (1971): Relation between titanium and iron in the sediments of the Indian Ocean. Gcokhimiya, no.3, pp. 310-317.

Jackson, M.L. (1959): Frequency distribution of clay minerals in major great soil group as related to the factors of soil formation. Clays and clay minerals (6th Nat. Conf., 1957), pp. 133-143.

Krauskopf, K.B. (1979): Introduction to Geochemistry. Me-Graw-Hill, New York, pp. 617.

Lopez Aguayo, F. (1990): Aplicacion de la mineralogia de arcillas al ana´ lisis de cuencas. In: Galan, E., Ortega Huertas, M. (Eds.), IX y X

Reuniones Cientificas. Sociedad Espanola de. Arcillas. Universidad de Granada, Spain, pp. 69–86.

Manheim, F. (1961): A geochemical profile in the Baltic Sea Geochim. Cosmochim. Acta 25, 52.

Merriman, R.J. (2002): Contrasting clay mineral assemblages in British Lower Paleozoic slate belts: the influence of geotectonic setting. Clay Minerals 37, pp.207–219.

Millot T.G. (1970): Geology of clays. Keathering, sedimentology Geochemistry. C.R. Acad. Sci. Fr., Chapman Hall, London, pp. 429.

Nicholis C.D. (1967): Trace elements in sediments: an assessment of their possible utility as depth indicators. Marine Geology Amsterdam v. 5, pp. 539-555.

Pettijohn, F. J., Fetter, P.E., and Siever, R. (1975): Sedimentary Rocks. Harper & Row, New York, pp. 630.

Soliman, M.S. and Abu El-Fetouh M.A. (1969): Petrology of Carboniferous sandstone in west central Sinai. J. Geol. UAR 13, pp 61 – 143.

Srodon, J., (1999): Use of clay minerals in reconstructing geological processes: recent advances and some perspectives. Clay Minerals 34, pp. 27–37.

Turekian, K.K. and Wedepohl, K.h. (1961): Distribution of elements in Sama major units of earth's crust, Geol. Soc. Amer. Bull.v. 72, pp. 175-192.

Velde, B. (1992): Introduction to Clay Minerals. Chemistry, Origins, Uses and Environmental Significance. ix+ pp. 198. London, Glasgow, New York, Tokyo, Melbourne, Madras: Chapman & Hall. Price £14.95 (paperback). ISBN 0 412 37030 1.

Vinogradov, A.P. and Renov, A.B. (1956): Evolution of the chemical composition of clays of the Russian platform Geochemistry. The Geoch. Soc. Ann.-Artor, Mich. 2. p. 123-139.

Weaver, C.E. (1967): Potassium, illite, and the Ocean. Geochim. Cosmochim. Acta, 31, pp.281-296.

Wedepohl, K.H. (1964): Unters uchungen am kupferschiefer in Nordwestdevtschland; ein Beitragzur Deutung der Genese bitumiooser sedimente. Geochim. Cosmochim. Acta, pp.28.305.

ملخص البحث

يتناول هذا البحث دراسة التركيب المعدني وعمليات ما بعد الترسيب وتأثيرها علي التركيب الكيميائي للصخور الطينية التابعة لحقبة الباليوزوي المبكر:عصر الكمبرو-اوردوفيشي(متكون ابو حماطه وعديدية) وحقبة الباليوزوي المتاخر:عصر الكربوني المبكر(متكون الحشاش ومغارة المياه) المتواجدة بمنطقة جنوب غرب سبناء.

اوضحت الدراسات المعدنية ان هذه الصخور الطينية تتكون من معادن الكاولينيت والايليت ويدل وجود هذه المعادن علي ان بيئة التكوين كانت بيئة قلوية وان اصل هذه المعادن هو معدن الكلوريت حيث ان معدن الايليت قد تكون نتيجة عمليات التجوية التي اثرت علي معدن الكلوريت.

من خلال دراسة عمليات ما بعد الترسيب (Diagenesis) تبين ان معدن الكاولينيت قد يتشكل من جديد ويتحول عند هطول الامطار والمناخ المعتدل حيث يتحول معدن المسكوفيت والبيوتيت الي معدن الكاولينيت وبعض الايليت.

اظهرت دراسة التركيب الكيميائي وكذا وفرة وسلوك وتوزيع العناصر الغالبة والشحيحة للصخور الطينية ان هذه الصخور قد تكونت في بيئة قلوية ومختزلة.