F.A. Ismail, N.H. El-Gazar and D.M. Ali

Assessment of physical properties and sensory attributes of extruded corn snacks mixed with barley and supplemented with (guar and xanthan) gums.

F.A. Ismail, N.H. El-Gazar and D.M. Ali

Department of Food Technology, Faculty of Agriculture, Cairo University, Egypt.

ABSTRACT

Corn snacks mixed with barley flour in addition to guar and xanthan gumswere evaluated for their physical and sensory properties. Snacks samples were processed using corn grits mixed with 5% barley flour and (0.5-1%) guar gum or xanthan gum using traditional extrusion system conditions. The extruded samples were tested instrumentally direct after processing and at 3, 6, 9 and 12 months' storage (at room temperature) for bulk density, expansion ratio, shear force (hardness) and color. Sensory evaluation was made for snacks color, chewiness, surface characteristics and general appearance. Samples fortified with guar gum recorded the highest value of expansion ratio and shear force 2.82 cm and 16.1kg/cm² respectively. Xanthan gum had the lowest texture shear force values 14.7kg/cm² comparing control 15.3kg/cm² and recorded 2.61cm expansion comparing 2.25cm for control. Adding gum increased bulk density values from 0.52g/cm³ up to 0.69g/cm³. Sample mixed with guar and xanthan gums recorded the higher acceptability scores by panelists than other tested samples.

Key words: snacks, extrusion, barley flour, guar gum, xanthan gum, physical properties.

Bulletin of the National Nutrition Institute of the Arab Republic of Egypt. December 2017(50) 1

F.A. Ismail, N.H. El-Gazar and D.M. Ali

INTRODUCTION

Snacks became an important part of the eating habits of the majority of the world's population. Basically, they were prepared from natural different ingredients or components according to predesigned perfect plans in order to yield products with specified functional properties in addition to health benefit for (Thakur consumers and Saxena, 2000).

Faraj al, (2004)et reported that. extrusion technology, in recent times, has become one of the major processes for producing varieties of food, cereals are common ingredients in extruded products and barley flour has been incorporated into some extruded food. human Some of the advantages that had been attributed this to technique include low cost. high productivity. versatility and unique product shapes. Extrusion-cooked products such as snacks or breakfast cereals

contain significant calories amounts. One of the strategy ideas followed by the food industry companies was to reduce caloric energy of foods and increase their content of dietary fiber (Anderson et al., 2009). Eating between meals (snacking) was commonly seen in various countries around the world. Some studies found that this eating behavior linked with overweight and obesity, whereas others have shown that snacking could be helpful for energy regulation (Green et al., 2017).

Dietary fibers are carbohydrates that are resistant to digestion and absorption in the human small intestine and undergo complete or partial fermentation in large intestine. Diets moderate to high in fiber the risk help reduce of cardiovascular disease, diabetes and cancer as reported by WHO (2003). In producing such foods of acceptable quality, it is always a challenge to optimize the potential health benefit while

retaining the consumer acceptability. Gums, agar, alginate. galactomannan and pectin were soluble dietary fibers, in comparing with the insoluble types like cellulose and lignin (Brennan et al., 2002). Guar gum was a water-soluble, polysaccharide non-starch galactomannan found in the endosperm of the seed from the Indian cluster bean Cyamopsis *tetra-gonoloba*. Galactomannan consisted of a β -(1–4)-linked Dmannopyranosyl backbone. partially substituted with α -(1– p-galactopyranosyl 6)-linked side chains (Meir and Reid, 1982).

In contrast, xanthan gum is anionic extracellular an polysaccharide produced bv fermentation of the bacterium Xanthomonas campestris. Xanthan has a $(1\rightarrow 4)$ -linked β -D-glucan (cellulose) backbone solubilized by attachment of charged trisaccharide side chains $[\beta-D - mannopyranosyl-(1\rightarrow 4)$ β-D-glucur-onopyranosyl- $(1\rightarrow 2)$ -6-O-acetyl- β -D-manno-

F.A. Ismail, N.H. El-Gazar and D.M. Ali

pyranosyl] at O-3 of alternate glucose residues (BeMiller, **2011**). It is well known that hydrocolloids (gums) can alter the gelatinization and rheological characteristics of starches and improve texture and appearance of final baked products (Mariottiet al., 2009). Traditionally, gums like guar, xanthan and carboxymethyl cellulose (CMC) were widely used in starch-containing foods control rheological to and textural properties of foods, as well as to improve moisture retention and stability (Pérez-Carrilloa et al., 2017). Different types of gums were frequently used for improving the texture and structure of food in general, and bakery products in particular. So, most gums were qualified for "natural" labeling in most snacks products in the commercial markets. These features, along with the fatreplacement properties of gums, lead to a healthy imagination of that contain snacks specific 1999). (Pszczola, gums In

addition, regulations approved a health claim that consuming a diet low in saturated fat and cholesterol may reduce the risk of heart diseases. The effect of 1% addition of xanthan gum on the structural and the mechanical properties of corn flour pellets expanded by microwave heating was studied by Gimeno et al. (2004) they found that the addition of gum significantly improved the shape, structure, and texture. Also, the inclusion of non-starch polysaccharides in the formulation of extruded products has resulted in changes in physical characteristics (such as texture) as well as starch digestibility.

Moreover, Parade et al. (2011) observed the effect of guar gum (0-10%) added to flour (maize, potato, rice and wheat) prior to extrusion on the microstructure, physical properties (texture, expansion, density, and pasting) and nutritional properties. They reported that the inclusion of guar gum did not decrease starch

F.A. Ismail, N.H. El-Gazar and D.M. Ali

digestibility, but at10% guar gum adding; rapidly digestible starch increased by 24%, 15%, 25% and 43% in maize, potato, rice and wheat flour- based products. respectively. Also. Torres et al. (2013) observed industrial that processes involving operations such as baking and extrusion of flour based products, thickening and gelling agents depended on starch gelatinization. The use of hydrocolloids additives like modifies the starch gelatinization behavior. Each hydrocolloid affects in а different the thermal way properties of starch. This fact could be attributed to several factors such as the molecular structure of hydrocolloids and ionic charges of both starches and hydrocolloids.

Moreover, color is an important characteristic of extruded foods. Color changes can give information about the extent of browning reactions such as caramelization, Maillard reaction, degree of cooking and

pigment degradation that take place during the extrusion process (**Altan** *et al.*, 2008).

During the production of snacks, gums were used as fatsubstitution. Fat in flour-dough improved mouth feel. tenderness, shininess and the related color features in bakery products. But, fat because of its high-caloric source had replaced by a mixture of gums in many baking products (Jia et al., Also, Aravind et al. 2008). (2012) studied the adding of Guar gum in the mixture of durum wheat spaghetti and its sensory properties especially pasta color, they found that the color affected by guar gum with increase in redness at 10% guar and above, while decreases in brightness and yellowness occurred

above 10% guar. The 20% guar samples had the lowest L and b and the highest a. In addition, there were relatively minor impacts of guar gum with 2.5% and 5% substitution on technological properties, F.A. Ismail, N.H. El-Gazar and D.M. Ali

however at 10% guar and especially above 20%, pasta became softer, stickier, had higher cooking loss, absorbed more water and was duller and less vellow. Moreover, Jia et al. (2008) studied the effect of Xanthan and Arabic gums on sensory attributes especially, the color (L, a and b parameters) of Chinese moon cake processed from almond flour and maltitol They reported syrup. that reduction of oil or addition of gums had no significant effects on the color parameters. In contrast, the sensory panel's decisions were in agreement with the highest values of cohesiveness, chewiness, a value of color, in addition to less hardness and L values.

The objective of the study was to evaluate the physical and sensory properties of extruded corn snacks blended with barley flour and gums.

MATERIALS & METHODS

Materials

Yellow corn grits (Zea maize L.),barley flour (Hordeum vulgare L.) iodized edible fine salt, white sucrose sugar and Anato powder (E106b) were obtained from Mass Food Co. 6 October city, Egypt. Guar and xanthan gums were bought from Oxford lab. in Cairo.

Preparation different corn blends

Essential corn grits and raw ingredients (salt, sugar and Anato powder with equal percentages) were used; also (0.5-1%) gums and barley flour at 5% were added as follow:

Control: corn grits

Sample 1: replacement of corn grits by 1% xanthan gum and 5% barley flour.

Sample 2: replacement of corn grits by 1% guar gum and 5% barley flour.

Sample 3: replacement of corn grits by (0.5% xanthan and

0.5% guar) gums and 5% barley flour.

F.A. Ismail, N.H. El-Gazar and D.M. Ali

Extrusion process

Co-rotating twin screw (BC-82) extrusion system was used as reported by Gimeno et al. (2004) to prepare the three puffed snacks samples from different blends. The extrusion conditions were: Feed rate as 50gm/min, screw speed as308rpm, cutter speed as 70 rpm and moisture content were Die 15%. diameter was 0.4mm.Temperature profiles were: 75°C to maximum 80°C and 60°C at final under pressure of 1.0 Pa. After extrusion, corn snacks pops samples were dried in oven at 180°C for seconds. Then cooled to 30°C. Samples were packaged in high density poly ethylene packages and storage at room temperature for lab.and tested at time intervals of 0,3,6, 9, and 12 months.

Bulk density (BD)

The method of **Park** *et al.* (1993) was used for calculating the bulk density of extrudates,

whereas, a 250ml graduated cylinder was tired and filled with puffed extrudates. BD was calculated as weight of sample/unit of volume (g/cm³).

Expansion ratio(ER)

Expansion ratios of extrudates were determined as described by **Gujska and Khan** (**1990**) ER was calculated as follows:

ER= Diameter of extruded product / die of extruder

Texture (Shear force (SF))

The Warner-Bratzler shear force apparatus was used as reported by Herring (1976) to measure the crispiness of extrudates. The shear force values (kg/cm²) were reported for each sample. Low shear force values indicated high weakness of extrudates (high crispiness) and vice versa the high shear force related to hardness of extrudates (low crispiness).

F.A. Ismail, N.H. El-Gazar and D.M. Ali

Color measurement

The color of snacks extrudates after different storage time intervals was measured using Hunter Color. lab CHROMA-meter model CR400. China. Hunter color values were defined as described by Park et al, (1993). Hunter L values (0 =black. 100 = white) were indication of lightness, Hunter a values measure chromaticity with positive values indicating redness and negative values greenness, and Hunter b values with positive values indicating vellowness and negative values for blueness.

Sensory evaluation of processed snacks:

Sensory evaluations were carried out after snacks processing and after different time intervals. Ten panelists helped in obtaining the acceptable values of texture and color with 0 to 10 scores where 0=noresponse, 10=strong response and asstated by Abu-

Foul (1990) for the following characteristics:

Color: Yellow, yellowish and brown Chewiness: Tender, nearly tender, slightly hard and hard.

Surface characteristics: Smooth, semi rough and rough.General appearance: Excellent, good, satisfactory and unsatisfactory.

Data analysis

Statistical analysis was done for all parameters by using analysis of variance (ANOVA).

RESULTS & DISCUSION

Physical characteristics of corn- snacks mixed with gums

Bulk Density (BD)

density Bulk is an important property of the extrudate products. The size, volume. and pore shape irregularities inside the extrudates generated were because of the water evaporation and the effect of ingredient inside snacks structure (Chevanan et al., 2007).Results

F.A. Ismail, N.H. El-Gazar and D.M. Ali

given in Table (1) showed that addition of 1% guar gum had increased the density of snacks $0.52g/cm^3$ in from control sample to 0.66g/cm³ comparing, where percentage of change was 26.92%. Also, samples with 1% xanthan had increased density to (0.69g/cm³) and percentage of 32.69%.These change was results in agreement with Maga and Fapojuwo (1988) who reported that addition of cellulose gums and XG to corn grits before extrusion resulted in increased densitv for all extrudates. Figure (1) observed that values of bulk density were increased over time in all tested samples. Wang et al. (2007) described that guar gum might with amylose interact and amylopectin upon heating. leading to increase in the system viscosity paste duringextrusionwhich can be related to bubble formation. Moreover, values of our results, showed that the inclusion of guar gum increased the density of extruded products and that in

agreement with **Brennan et al.** (2008) reported that inclusion of guar gum increased the density of extruded products, possibly because it did not dilute starch and Guy. (2001) who found the extrudates with higher BD requires less space and packing.

Expansion ratio(ER)

Results in Table (1)showed that the ER of final products varied from 2.25 to 2.82 cm depending on type and level of added gums. Sample2 which fortified with 1% guar gum showed the highest value significantly (2.82 cm)and different compared with control and other samples. Garber et al. (1997) showed that the larger particle size caused the lower in the degree of expansion of corn extrudates. Also, Figure (2) showed that expansion values were slightly decreased in all samples during storage period. Gimeno et al. (2004) observed that the effect of XG addition (1%) to corn flour resulted in more uniform shaped samples

F.A. Ismail, N.H. El-Gazar and D.M. Ali

than the corn flour only. Moreover, **Parade et al. (2011)** reported that, the effect of soluble fiber on the expansion of extruded products also appears to depend on the type of cereal to which the fiber is added.

Shear force (SF)

The effects of adding gums on the texture properties of snacks samples were shown in Table (1). The results observed that adding 1% guar gum increased the shear force to 16.1 kg/cm² compared with control-sample (15.3kg/cm²), where percentage of change was 5.2%. However, the most crispness of samples reported (14.5 kg/cm²) was for sample fortified with guar and xanthan together, where percentage of change was (-5.4%). Wang et al. (2007) reported that changes of texture appeared to be related to the capacity of guar gum that enhanced modified or gelatinization and retrograstarch. dation behavior of

Moreover, Robin et al. (2012) reported that fiber type and quantity effect the texture of extruded products. Insoluble significantly reduced fiber expansion and volumes increased density of extruded products, leading to harder textures. Also, the results in figure (3) showed increasing trend in shear force values especially with 1%GG. But. shear force values for samples that containing XG had approximately the same value and trendas control sample. Gimeno et al. (2004) found significant effect of xanthan gum addition on the texture of the microwave-expanded samples and it was reason for а significantly lower variability in the mechanical properties as compared with the samples without gums. This also was in agreement with the opinion of Jia et al. (2008) who reported that gums could absorb water and made the molecules tightly or the reverse happened, so the addition of gums decreased the

F.A. Ismail, N.H. El-Gazar and D.M. Ali

hardness of products from 18.0 to16.7 kg/cm² in Chines moon cake.

Color evaluation

Data in Table (1) and Figure (4) showed the color properties of different blends after extrusion and during storage period intervals. There was not obvious effect in lightness. But, some reduction in Hunter "L" values were noted for samples which fortified with guar gum and also with both of gums together comparing samples that containing 1%XG. However. control sample recorded the highest vellow nessvalue (b). The same trend was observed by **Jin et al.(1994**) who reported that the reduction in redness and yellowness with increasing fiber contents might be explained as the possibility that fibrous gumswere lighter in had much color and less pigments than that of the corn meal itself. Also. Jia et al. (2008) observed a decrease in "L" value with increased the

Bulletin of the National Nutrition Institute of the Arab Republic of Egypt. December 2017(50) 10

adding of xanthan gum to Chinese mooncake by 0.1% to 0.3%. But, "b" and "a" value recorded an increase in the same products with increasing the gum ratio. Delgado-Nieblas et al. (2015) reported that the lowest values of L at low moisture content levels could be due to a greater friction of the material within the extruder, causing polymerization of the gum and starch molecules and formation of sugars which could suffered caramelization have and/or Maillard reactions and thus darkening the product. Moreover, and according to figure (4), color parameter (b) values were decreased gradually with storage time. This decrease

Sensory evaluations of corn snacks mixed with gums

The scores of panelists for snacks sample characteristics were showed in Table (2), where samples fortified with both of gums recorded higher scores in most characteristics with storage time. **Yang, et al. (2002) and**

F.A. Ismail, N.H. El-Gazar and D.M. Ali

was the same with all samples containing gums, but GG samples had the medium values. Aravind et al. (2012) explained that when added 5% guar gum during extrusion process for durum wheat spaghetti there were decreased in b values from 47.47 to 47.05. The results in table (1) observed that adding amount of guar gum caused higher in snacks yellowness than xanthan gum and snacks with guar only was more gold yellow than Xanthan gum plus guar gum. However, during storage bvalue (yellow color) showed down ward trends it decreased in all tested snacks samples and control as well.

Perry et al. (2003) reported that gums as a carbohydrate had stronger adhesion and improved the structure of moon cake by the property of absorbing water, which made a food system smoother and become similar to function of fat. In our study and for snacks surface smoothness, the highest

for values recorded snacks mixed with xanthan gum plus guar gum, but, it decreased at 12 months' storage. Also. smoothness tended to increase with xanthan gum alone than with guar gum. Gimeno et al. (2004) studied the effect of addition xanthan gum on the structural and the mechanical properties of corn flour pellets. They found that pellets micro-wave expanded bv heating significantly and the shape improved. Also, Souther (2005) reported that guar gum did exhibit interactions with starches and other gums such as xanthan. The interaction resulted in a synergistic increase in viscosity. The prime functions of guar gum in foods are to bind water.

to, improve mouthfeel, reduce chewiness, improves mixing tolerances, and to improve shelf life through moisture retention. In addition, **Jia et al. (2008)** reported that increasing the amount of XG and Arabic gum resulted in an increase in

F.A. Ismail, N.H. El-Gazar and D.M. Ali

chewiness values from 13.7 to 15.0 for moon cake. Chewiness values of corn grits fortified with gums extrudates were higher than corn grits extruded samples and that was in agreement with Shao et al. (2015) who reported that addition of guar and xanthan together improved gums hardness but increased chewiness values. Chewiness also increased by the was addition of xanthan gum in eggless cakes. Also, table (2) observed that sensory evaluation scores of all snacks decreased gradually, which could be due to the chemical reaction or the absorption of some moisture on prolonged storage time. The panelists recorded excellent scores for all xanthan gum snacks samples; whether added alone or mixed with guar gum.

On the other hand, the relationship between instrumental parameters and sensory properties of snacks samples were shownin figures (5), (6) and (7).In figure (5), instrumental yellow color values

(b-values) was strongly correlated with panelist color scores ($R^2= 0.7702$). Also, in figure (6), there were increasing trend towards instrumental shear-force values and panelists scores for chewiness with strong correlation value ($R^2=-13.35$). However, in figure (7) week relationship between overall

REFERANCES

Abu-Foul NSI. (1990):

Physico-chemical, nutritional and technological studies on food uses of glanded and glandless cottonseed protein. Ph.D. Thesis, *Fac. Of Agric.*, *Alex. Univ., Egypt.*

Altan A; Mccarthy KL andMaskan M (2008):

Evaluation of snack foodsfrombarley-tomatopomaceblendsbyextrusionprocessing.JournalofFoodEngineering, 84: 231-242.

F.A. Ismail, N.H. El-Gazar and D.M. Ali

snacks were appearance scores and the related property (expansion ratio values). From the previous demonstrated correlation. instrumental measurement for color and shear force can be used and directly reflect the sensory attribute for color and chewiness.

Anderson JW; Baird P; Davis JrRH; Ferreri S and Knudtson M (2009):

Physiochemical and sensory evaluation of extruded high fiber barley cereals. *Cereal Chem.*, 71:91-95.

Aravind N; Sissons M and Fellows M (2012):

Effect of soluble fibre (guar gum and carboxymethylcellulose) addition on technological, sensory and structural properties of durum wheat spaghetti. *Food Chem.*, *131:893-900*.

BeMiller JN (2011):

Pasting, paste, and gel properties of starchhydrocolloid combinations. *Carbohydrate Polymers,* 86(2):386-423.

Brennan CS; Tudorrica CM and Kuri V (2002):

Soluble and insoluble fibers (non-starch polysaccharides) and their effects on food structure and nutrition. *Food Industry Journal*, 5:261-272.

Brennan M; Monro JA and Brennan CS (2008):

Effect of inclusion of soluble and insoluble fibers into extruded breakfast cereal products made with reverse screw configuration.

International Journal of Food Science and Technology, 43: 2278-2288. F.A. Ismail, N.H. El-Gazar and D.M. Ali

Chevanan N; Rosentrater K A and Muthukumarappan K (2007):

TwinScrewExtrusionProcessing of Feed BlendsContaining Distillers DriedGrainswithSolubles(DDGS).CerealChemistry, 84: 428-436.

Delgado-Nieblasa CI; Zazueta-Moralesa JJ; Gallegos-JA Infanteb and Carrillo-Lópeza A(2015): Elaboration of functional snack foods using raw materials rich in carotenoids and dietary fiber: effects of extrusion processing. CvTA Journal of Food, Vol. 13, No. 1, 69–79.

Faraj A; Vasanthan T and Hoover R (2004):

The effect of extrusion cooking on resistant starch formulation in waxy and regular barley flour. *Food Research International.* 37:517-525.

Garber BW; Hsieh F and Huff HE (1997):

Influence of particle size on the twin-screw extrusion of corn meal. *Cereal Chemistry*, 74 (5), 656–661.

Gimeno E; Moraru CI and Kokini JL (2004):

Effect of Xanthan Gum and CMC on the structure and texture of corn flour pellets expanded by microwave heating. *Cereal Chemistry*, 81:100-107.

Green H; Siwajek P and Roulin A (2017):

Use of nutrient profiling to identify healthy versus unhealthy snack foods and whether they can be part of a healthy menu plan. *Journal of Nutrition&Intermediary Metabolism, 9:1-15.*

Gujska E and Khan K (1990):

Effect of temperature on properties of extrudates from high starch fraction of navy, pinto and F.A. Ismail, N.H. El-Gazar and D.M. Ali

garbanzo bean. Journal of Food Science, 55 (2): 466-469.

Guy R (2001):

Snack foods. In Extrusion Cooking. Technologies and Appli-cations, 1st ed.; Guy, R., Ed.;CRC: *Boca Raton, FL, USA, pp. 161– 181.*

Herring HK (1976):

Evaluation of Beef Texture In:" Objective Methods for Food Evaluation", A symposium 7 National Academy of Sci., Washington D.C. U.S.A.

Jia C; Kim Y; Huang W and Huang G (2008):

Sensory and instrumentalassessment of Chinese moon cake: Influences of almond flour, maltitol syrup, fat and gums. *Food Research International, 41: 930-936.*

Jin Z; Hsieh F and Huff HE (1994):

Extrusion cooking of corn meal with soy, fiber, salt and sugar. *Cereal Chem.*, *71(3): 227-234*.

Maga JA, and Fapojuwo OO (1988):

The effect of various hydrocolloids on some physical properties of extruded corn grits. International Journal of Food Science and Technology, 23: 49-56.

Mariotti M; Lucisano M; Pagani MA and Ng PK (2009):

The role of corn starch, amaranth flour, pea isolate, and Psyllium flour on the rheological properties and the ultrastructure of gluten-free doughs. *Food Research International,* 42(8): 963–975.

Meir H, and Reid JSG (1982):

Reserve polysaccharides other than starch in higher plants. In F. A. Loewus&

F.A. Ismail, N.H. El-Gazar and D.M. Ali

W. Tanner (Eds.), Enccyclopaedia of plant physiology (pp, 418-471). *New York: Springer-Verilog.*

Park J; Kim BK and Rhee KC (1993):

Single-screw extrusion of defatted soy flour, corn starch and raw beef blends. *Journal of Food Science*, *58(1): 9-20.*

Pérez-Carrilloa E; González-Fernándezb AG; Morales-Garzab MA and Treviño-Garzab E (2017):

Effect of sodium stearoyl-2-lactylate, carboxymethyl cellulose and guarxanthan gums on muffins enriched with soybean milk powder and amaranth flour. CyTA-*Journal of food*, *15(4): 538-543*.

Perry JM; Swanson RB; Lyon BG and Savage EM (2003): Instrumental and sensory

Instrumental and sensory assessment of oatmeal and

chocolate chips cookies modified with sugar and fat replacers. *Cereal Chemistry*, 80:45-51.

Prada J; Aguilera JM and Brennan C (2011):

Effect of guar content on some physical and nutritional properties of extruded products. *Food Technol., 103: 324-332*

Pszczola DE (1999):

Starches and gums move beyond fat replacement. *Food Technol.*, *53:* 74-80.

Pobin F; Dattinger S; Boire A; Horvat M; Schuchmann HP and Palzer S (2012):

Elastic properties of extruded starchy melts containing wheat bran using on-line rheology and Mechanical Dynamic Thermal Analysis. Journal of Food Engineering, 109(3): 414-423.

Shao YY; Lin KH and Chen YH (2015):

F.A. Ismail, N.H. El-Gazar and D.M. Ali

Batter and product quality of eggless cakes made of different types of flours and gums. *Journal of Food Processing* and *Preservation*, 39(6): 2959– 2968.

Souther BJ (2005):

The Effect of Xanthan Gum and Guar Gum on Enhancing the Quality and Preventing Lipid Rancidity Yeast Bread in Supplemented with Flaxseed. M.Sc. Thesis. Virginia Faculty of Polytechnic Institute and StateUniversity, Blacksburg, Virginia. *80pp*.

Thakur S and Saxena DC (2000):

Formulation of extruded snack food (Gum based cereal-Pulseblend):

Optimization of ingredient levels using response surface methodology, Lebensm. *Wiss. Technol.*, *33: 354-361.*,

F.A. Ismail, N.H. El-Gazar and D.M. Ali

Torres MD; Moreira R; Chenlo F and Morel MH (2013):

Effect of water and guar gum content on thermal properties of chestnut flour and its starch.33:192-198.

Wang J; Jin Z and Yuan X (2007):

Preparation of resistant starch from starch-guar gum extrudates and theirproperties. *Food Chemistry, 101:20-25.*

WHO (2003):

Diet, nutrition and the prevention of chronic diseases. Report of a joint FAO/WHO expert consultation. *World Health Organization.*

Yang M D; Yu YL and Geo F (2002):

The advance of studies of fat replacement in food production. *Food Science*,23:310-314

F.A. Ismail, N.H. El-Gazar and D.M. Ali

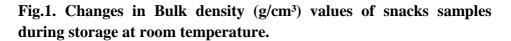
Table.1.	Physical	properties of	corn snacks	mixed with	barley and
gums	after	extrusion	process	(mean	value*)

Snacks mixtures**	BD	ER	SF	Hunter color values***		
	(g/cm ³)	(cm)	(Kg/cm ²)	L	a	b
Control; corn grits	0.52°	2.25 ^d	15.3 ^b	72.16°	3.37ª	28.99ª
only						
corn	0.69ª	2.61 ^b	14.7°	73.21ª	2.56°	23.95 ^d
grits+5%BF+1%XG						
corn	0.66 ^{ab}	2.82ª	16.1ª	72.41 ^b	2.75 ^b	25.39°
grits+5%BF+1%GG						
corn	0.62 ^b	2.33°	14.5°	72.33 ^b	2.69 ^b	24.99 ^b
grits+5%BF+0.5%						
GG+0.5%XG						

*Mean within each column with different letters are significantly different (p < 0.01)** BF: Barley Flour, GG: Guar Gum, XG: Xanthan Gum, BD: bulk density, ER: expansion ratio and SF: shear force.

***L: lightness, a: Redness and b: yellowness.

F.A. Ismail, N.H. El-Gazar and D.M. Ali



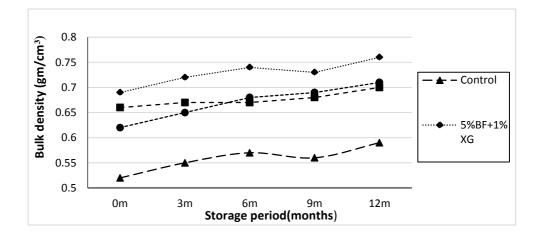
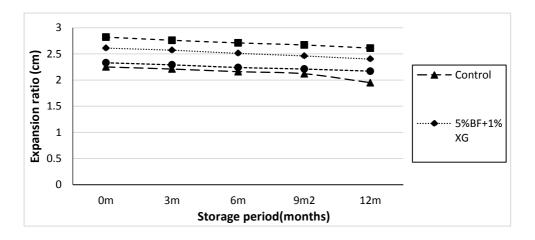


Fig.2. Changes in Expansion ratio (cm) values of snacks samples during storage at room temperature.



Bulletin of the National Nutrition Institute of the Arab Republic of Egypt. December 2017(50) 20

F.A. Ismail, N.H. El-Gazar and D.M. Ali

Fig.3. Changes in Shear force (kg/cm²) values of snacks samples during storage at room temperature

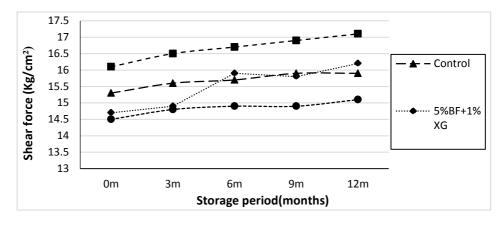
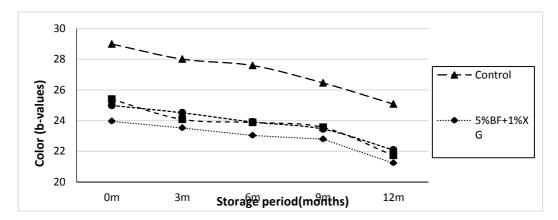


Fig.4.Changes in b- values of snacks samples during storage at room temperature.



F.A. Ismail, N.H. El-Gazar and D.M. Ali

Table.2. Sensory evaluation scores of corn snacks mixed with barley and gums during storage at room temperature (mean value*

Characteristics	Storage	Snacks samples**				
	period (month)	Control; Corn grits only	Corn grits+5% BF+1%XG	Corn grits+5% BF+1%G G	Corn grits+5% +BF+0.5% GG+0.5% XG	
Color	Zero	9.00ª	7.00 ^b	7.75 ^b	7.75 ^b	
	Three	8.75ª	7.00°	7.50 ^{bc}	7.75 ^b	
	Six	8.00ª	6.75°	7.25 ^{bc}	7.50 ^{ab}	
	Nine	7.50ª	6.50 ^b	7.00 ^{ab}	7.25ª	
	Twelve	7.25ª	6.25 ^b	6.75 ^{ab}	7.00ª	
Chewiness	Zero	6.00°	8.25ª	7.50 ^b	8.00 ^{ab}	
	Three	6.00°	8.00ª	7.25 ^b	8.00ª	
	Six	5.50 ^b	7.50ª	6.00 ^b	7.25ª	
	Nine	5.50 ^b	6.75ª	5.50 ^b	7.00ª	
	Twelve	5.00°	6.25 ^b	5.50°	7.00ª	
Surface	Zero	7.00 ^b	7.50 ^{ab}	7.25 ^b	8.00ª	
characteristics	Three	6.57ь	7.25 ^{ab}	7.00 ^{ab}	7.50ª	
	Six	6.25 ^b	7.00ª	6.25 ^b	6.75 ^{ab}	
	Nine	6.00°	6.50°	7.25 ^b	8.00ª	
	Twelve	6.00ª	6.25ª	6.00ª	6.50ª	
General	Zero	8.50 ^{ab}	8.00 ^b	8.00 ^b	9.00ª	
appearance	Three	8.25 ^{ab}	8.00 ^b	7.75 ^b	8.75ª	
	Six	8.00 ^{ab}	7.75 ^b	7.50 ^b	8.50ª	
	Nine	7.50 ^{ab}	7.50 ^{ab}	7.25 ^b	8.00ª	
*Maan within aad	Twelve	7.25ª	7.25ª	7.00ª	7.50ª	

*Mean within each row with different letters are significantly different (p<0.01). **BF: Barley, GG: Guar Gum and XG: Xanthan Gum.

F.A. Ismail, N.H. El-Gazar and D.M. Ali

Fig.(5) Relationship between panelists color score and instrumental b-values of corn snacks.

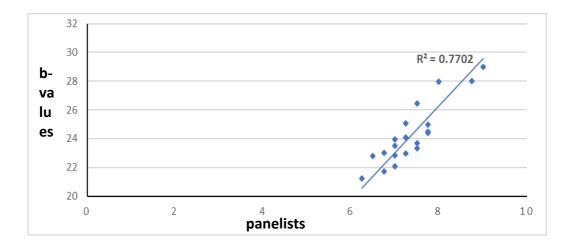
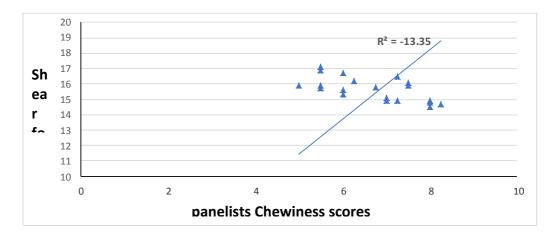
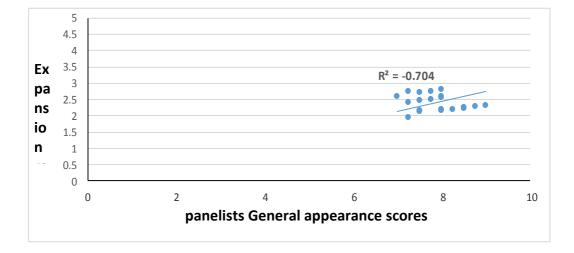


Fig.(6). Relationship between panelists chewiness scores and instrumentals hear force of corn snacks.



F.A. Ismail, N.H. El-Gazar and D.M. Ali

Fig.(7). Relationship between panelists appearances cores and instrumental expansion ratio of corn snacks.



F.A. Ismail, N.H. El-Gazar and D.M. Ali

تقييم الخواص الطبيعية والحسية لوجبات الذرة الخفيفة المبثوقة حرارياً المخلوطة بالشعير والمدعمة بصمغ الجوار وصمغ الزانثان

فريال عبد العزيز اسماعيل، نجلاء حسن الجزار، دينا محمد على

(قسم الصناعات الغذائية، كلية الزراعة، جامعة القاهرة)

الملخص العربي:

وجبات الذرة الخفيفة التى تم خلطها بدقيق الشعير بالإضافة إلى صمغ الجوار وصمغ الزانثانتم تقييمها من حيث خواصها الطبيعية والحسية. تم تصنيعمنتجات الذرة الخفيفة باستخدام جريش الذرة مخلوط بنسبة 5% شعير وينسبة (0,5-1%) من صمغ الجوار أو الزانثان تحت ظروف البثق الحرارى المحددة. تم جمع العينات بعد عملية البثق مباشرة لتحليلها كذلك على فترات تخزين متنالية (3، 6، 9كذلك 12شهر على درجة حرارة الغرفة) لقياس الكثافة الحجمية، ومعامل التمدد، والمقاومة الشد (الصلابة) وكذلك اللون. تم عمل التقييم الحسى للعينات لتقدير اللون، والقابلية للمضغ، وخصائص السطح وكذلك المظهر العام للعينات. النتائج المتحصل عليها سجلت الآتى: العينات المضاف إليها صمغ الجوار سجلت أعلى معامل تمدد وكذلك أعلى نسبة في قوة الشد فكانت (28,20سم و 16,1 كجم/ سم٢ السطح وكذلك المظهر العام للعينات. النتائج المتحصل عليها سجلت الآتى: العينات المضاف إليها صمغ على الترتيب). أما العينات المصاف إليها صمغ الحرانتين سجلتاقل قيمة لقوة الشد فكانت من 14,70كجم/سم٢) مقارنة بالكنترول (15,3 كجم/سم٢)، أما معامل تمدد لعينات المضاف إليها صمغ الزانثان فكانت 10,50 مقارنة بالكنترول (15,3 كجم/سم٢)، أما معامل تمدد لعينات المضاف إليها صمغ من (25,0 جم/سم٢) إلى (6,60جم/سم٢)، أما معامل تمدد لعينات المضاف إليها صمغ الزانثان وكانت المضانة بالكنترول (5,3 كجم/سم٢)، أما معامل تمدد لعينات المضاف إليها صمغ من (25,0 جم/سم٢) إلى (6,60جم/سم٢). بالإضافة الصموغ أزار دات الكثافة الحمية المختبرة المضاف إليها من (25,0 جم/سم٢) إلى (6,60جم/سم٢). بالإضافة إلى ذلك فإن كل العينة المختبرة المضاف إليها من الزائان وكانت المضانة بالكنترول ر 15,3 كجم/سم٢)، أما معامل تمدد لعينات المضاف إليها صمغ

الكلمات المفتاحية: الذرة – الشعير - صمغ الجوار - صمغ الزانثان