## Epidemiology of Acne Vulgaris: Prevalence, Severity and its Impact among School Teenagers in Makkah, Saudi Arabia

Enas H. Alfalogy<sup>1</sup>, Nahla H. Hariri <sup>2</sup>, Ibtihal T. Yamani <sup>3</sup>, Wedyan H. Al-Mosa <sup>3</sup>, Rawabi D. Majrashi <sup>3</sup> Family Medicine Department, Faculty of Medicine, Suez Canal University, Ismalia, Egypt.

<sup>2</sup>Community Department, College of Medicine, Umm Al-Qura University, Makkah,, Saudi Arabia.

<sup>3</sup>Medical student, College of Medicine, Umm Al-Qura University, Makkah, Saudi Arabia.

## **Abstract:**

**Background:** Acne vulgaris is one of the most prevalent chronic inflammatory dermatological problems among teenagers worldwide. It has a significant emotional and psychosocial impact on patient's quality of life. Acne vulgaris influence is found to be much higher in developing countries once compared to developed countries. Aim: to estimate the prevalence of acne vulgaris, severity, types and its influence on quality of life among Teenagers. Subjects and Methods: A cross sectional study was conducted on 196 female teenagers aged between 13-19 years who were selected randomly. They were surveyed using a self- administered questionnaire followed by a physical examination by global acne grading (GAG) system. Cardiff Acne Disability Index (CADI) was employed to evaluate effect of acne on quality of life. **Results:** The prevalence of acne vulgaris was (45.7%). The majority of teenagers had acne with moderate severity (38.9%) followed by mild acne (30%), severe acne (26.6%) and very severe acne (4.5%). The mean (CADI) score was (4  $\pm$  2.3). More than half (56.7%) have mild disability on their quality of life, 30% have moderate disability while 13.3% have severe disability. About 40% of the teenagers reported a major concern about their skin appearance and 33.4% consider their acne a bad problem. Predictors of disability were use of cosmetic, family history, menstrual disturbance and dietary factors. **Conclusions:** Acne is a very common skin problem among teenagers with the majority having moderate severity with mild to moderate disability. **Keywords:** Acne, adolescents, disability, quality of life.

Burden

of

**Introduction:** Acne vulgaris is one of the most common chronic inflammatory dermatological diseases among adolescents. It is characterized by obstruction and/or inflammation of the pilosebaceous unit. Acne can classified as noninflammatory lesions (comedones), inflammatory lesions, or a combination of both, affecting the face frequently however, may affect the chest and the back.(1) The burden of Acne exhibits worldwide. It is considered one of the major causes of disability adjusted life years (DALYs) in the late adolescent period (15–19 year olds) in developed and developing countries according to Global

Approximately 14% of dermatologists' consultations are related to Acne problems.(3) Clinically, Acne is described by a wide range of skin lesions such as comedones, papules, pustules and, reach nodules and scarring.(4) may Previous studies reported have different prevalence rates ranging from 28.9% to 91.3% across countries.(5-7) In United States, the life time prevalence of Acne vulgaris was 80% predominantly in Recently, most studies males.(8) have demonstrated a higher prevalence rates of acne among adolescents. One study

Disease

(GBD).(2)

<sup>\*</sup>Corresponding Author: Enas\_hamdy2007@yahoo.com

conducted in Lithuania among adolescents revealed that the occurrence of acne was 82.9%, and was predicted by age with highest rates in the teenagers (13-19 years). (9)

Another study was conducted in Malaysia, and revealed that the prevalence of students who had facial acne was 67.5%.(10) Similarly, The prevalence rate of Acne vulgaris among adolescents is high in Saudi Arabia 68.2 % and 53.5% in Riyadh city and Northern region of Saudi Arabia consequently.(11, 12) Genetic predisposition is considered the chief primary cause of acne vulgaris. In addition, other triggering factors are documented such as androgen excess, stress, hormonal disturbances and frequent use of Cosmetic agents.(13)

Remarkably, adolescents who suffer from Acne vulgaris are susceptible to psychosocial problems such as social avoidance, depressive disorders and problems. (14) anxiety Overall. these studies highlighted that acne has a negative effect on adolescents' quality of life. in Makah city one study reported that 40.8% of acne patients had depression in particular female patients. (15) Similar study was conducted in Addis Ababa, Ethiopia to estimate the prevalence and associated factors of anxiety in patients with acne which revealed that the prevalence of anxiety was 37.4% among acne patients. To our knowledge, no studies have examined the prevalence rate of acne vulgaris among adolescents in Makkah city. This study is aimed to examine the prevalence of acne vulgaris, its pattern and impact among Teenagers in Makkah city, Saudi Arabia.

**Methods:** A cross-sectional study was conducted among 196 teenager females who were selected using stratified random technique from preparatory, sampling secondary and high schools from 1st 2016 to 31<sup>st</sup> May 2017 in November Makah, Kingdom of Saudi Arabia. An informed consent was obtain from to the selected students and their parents. Students were interviewed by using a semi structured questionnaire socioto assess the demographic

data (age, education and onset of menarche), presence of acne (onset, duration, degree, site and its pattern) and possible risk factors for acne (stress, eating habits, caffeine intake, chocolate intake, use of cosmetics, family history, menstrual irregularities and frequent face washing). Diagnosis of acne was based on physical examination findings by researchers. The examination included the face, chest and upper back regions. The acne severity was assessed using Global Acne Grading (GAG) System [(mild (1-18), moderate (19-30), severe (31-38) and very severe >39]. (17)

Students who have acne were asked fill a self-reported Cardiff Acne Disability Index (CADI) questionnaire, Arabic version to assess the resulted disability from acne. (16) The Cardiff Acne Disability Index is planned for use in adolescents, and even young adults with acne. CADI questionnaire includes five statements with a Likert scale, four grades (0-3). The total score ranges from 0-15. The five statements are aggressive feeling or frustration, social life disturbance, public avoidance, concern about facial appearance and an indication of how bad the acne was. The CADI score was calculated by summing the score of every statement resulting in a possible highest score of 15 and least score of 0. CADI scores were classified as low (0-4), medium (5-9) and high (10–15). The lesser the CADI score, the minimal disability experienced by the teenager or adolescent while a greater score indicated a major disability.

Outcomes variables: Severity and disability from acne were assessed as outcome variables.

**Statistical analysis:** Data was investigated using IBM advanced SPSS statistical package version 23. Chi-square test was used to test the relation between categorical variables of precipitating factors. Multiple

linear regression analysis was performed to conclude which of the influences were independently associated with higher CADI score in teenagers with acne vulgaris as it was normally distributed without skewness. P value less than 0.05 was considered significant.

Ethical considerations: Ethical approval was gained from the research and ethics committee of the faculty of Medicine at Umm Al-Qura University, Makkah, Saudi Arabia. An informed consent was obtain from to the selected students and their parents.

Results: A total of 196 teenagers were assessed aged between 13-19 years (mean  $\pm$ SD 17.2  $\pm$ 1). The overall prevalence of acne was 45.7% (Figure 1). The majority of female teenagers had moderate acne in severity (38.9%) followed by mild acne (30%), severe acne (26.6%) and very severe acne (4.5%) (Figure 2). The mean of CADI score was  $4 \pm 2.3$ , more than half of subjects (56.7%) have mild disability, (30%) have moderate disability while (13.3%) have severe disability (Figure 3). About (40%) of the teenagers reported a major concern about their skin appearance and (33.4%) consider their acne a bad problem (Figure 4).

The risk factors of acne vulgaris among teenagers are shown in Table 1.

There was a significant relation between

acne and family history of acne (55.6 %), menstrual disturbance (80%), stress, (82.2%), dietary factors (54.4%), use of cosmetics (70%) and frequent face washing. Table 2 presents Predictors of disability resulted from acne; they were the use of cosmetic, family history of acne, menstrual disturbance and dietary factors.

**Discussion:** Acne is a chronic skin disease caused by an inflammation that increases sebum production of the pilosebaceous unit. In the current study, the age group of the participants ranged from 13 to 19 years old. The prevalence of facial acne in this study was found to be 45.7% among teenaged females in Makkah, Saudi Arabia. Similar results were reported in an Australian study which found that overall prevalence of acne among male and female participants was 36.1%. <sup>[5]</sup> in addition, another study was conducted in the Northern region of Saudi Arabia, which reported the prevalence of Acne vulgaris was 53.5% (12). There is consistency in the rates reported in recent studies despite the variation of the assessment tools used.Different results were reported in a cross-sectional study which was conducted in Turkey and found that the prevalence of acne among high school students both male and female was 23.1% which is comparatively different and diminished. (17)] On the other hand, In Riyadh city, the capital city, the prevalence rate of Acne vulgaris among adolescents is much higher that was 68.2% and the mean age of onset was 15.5 years <sup>(11)</sup>.

However, the low prevalence in our study may be due to the fact that our study was conducted on female participants only whereas this acne is more common in males. Furthermore the difference in prevalence rates between these studies was affected by different diagnostic criteria.

In the current study, it was observed that the symptoms of acne ranging from open and closed comedones to nodules. We also used the global acne grading system for assessment acne severity. The majority of female teenagers had acne with moderate severity (38.9%) followed by mild acne (30%), severe acne (26.6%) and very severe acne (4.5%).

Comparatively, the study conducted in Muar, Malaysia showed that 87.7% of the students had mild acne, 8.4 % had moderate acne, and 3.7 % had severe acne. Similarly, in a study conducted among adolescents in Sao Paulo showed that majority of the participants reported to have comedones acne (61.1 %) followed by mild acne (30.6%) and lastly moderate acne (7.6%). The difference in distribution of severity in these studies may be due to the difference in lifestyle and risk factors of acne.

In addition, the assessment of the effect of acne on the quality of life was done using the Cardiff Acne Disability Index. The index assessed the quality of life in teenagers suffering from acne and studied its relationship to aggressive feeling or frustration, social life disturbance, public avoidance, concern about facial appearance and an indication of how bad the acne was. The study compared these factors over the previous month. In addition, an indication was made to how bad the acne was doing presently. The mean of Cardiff Acne Disability Index was  $4 \pm 2.3$  and 56.7% of subjects have mild disability, 30% have moderate disability while 13.3% have severe disability. Likewise, the study conducted in Muar, Malaysia reported (1.8%) with score 13 in Cardiff Acne Disability Index which meant severe impairment. (10)

The current study revealed that about 40% of the teenagers reported a major concern about their skin appearance and 33.4% consider their acne a bad problem. In agreement with another study that conducted among teenaged Scottish school children as 50% of subjects had negative influence on emotions resulted from their acne. 20% of subjects had disturbances in their personal and social lives due to their acne. (19)

Furthermore, the mean of CADI score was 4.0 which is low. Overall this result indicates that the teenagers were mildly affected by acne in their lives. The high prevalence of mild acne and low prevalence of severe acne demonstrated that the impact of acne on the quality of life increased with the increase in severity of facial acne. This result is concurrent with previous studies which have shown a association between facial acne severity and the Cardiff Acne Disability Index. (7)

Conclusions: Acne vulgaris is a very common skin problem among teenagers with the majority having moderate severity.it has mild to moderate impact on the quality of life. Predictors of disability were frequent use of cosmetic, family history, menstrual disturbance and dietary factors.

Limitations of the study: Limitations of the study were that the study was conducted among females only. Short time devoted from school administrative bodies to fulfill the questionnaires and do the assessment. Refusal of some parents to examine their students.

**Financial support and sponsorship:** Nil.

**Conflicts of interest:** The authors confirm that they have no conflicts of interest to declare.

Acknowledgements: The authors express their thanks to Abrar Ghazi Najjar, Afnan Abdullah Basallom, Asalah Fahad Alhazmi, Bashayer Abdulrahman Althaqafi, Bashair Waleed Melibari, Bushra Waleed Melibari, Bayan Muhammad Fatani, Bayan Nasser Bugis, Bayan Saud Algethami, Haneen Mohammad Banjar, Lamis Hisham Bosy, Maumounah Faisal Al-Najjar, Muruj Salah Filfilan, Rawan Osama Mirza, Raghda Talal Alsharif, Ranin Mohammed Masarit, Salwa Obed Alomeri, And Shatha Awadh Althobaiti for their help in different steps of the research such as data collection and data entry.

## **References:**

- 1. Dawson AL, Dellavalle RP. Acne vulgaris. *BMJ*. 2013 May 8. 346:f2634.
- Haagsma JA, Graetz N, Bolliger I, Naghavi M, Higashi H, Mullany EC, et al. The global burden of injury: incidence, mortality, disability-adjusted life years and time trends from the Global Burden of Disease study 2013. Injury Prevention. 2016;22(1):3-1
- 3. Schmitt JV, Masuda PY, Miot HA.

  [Acne in women: clinical patterns in

- different age-groups]. Anais brasileiros de dermatologia. 2009;84(4):349-54.
- 4. Simpson NB, Cunliffe WJ.
  Disorders of sebaceous glands. In:
  Burns T, Breathnach S, Cox N,
  Griffiths C, editors. Rook.s
  Textbook of Dermatology, 7th ed.,
  Oxford: Blackwell publishing; 2004.
  p. 43.1 43.75.
- Stathakis V, Kilkenny M, Marks R. Descriptive epidemiology of acne vulgaris in the community. The Australasian journal of dermatology. 1997;38(3):115-23.
- 6. Galobardes B, Davey Smith G, Jefferys M, McCarron P. Has acne increased? Prevalence of acne history among university students between 1948 and 1968. The Glasgow Alumni Cohort Study. The British journal of dermatology. 2005;152(4):824-5.
- 7. Goulden V, Stables GI, Cunliffe WJ. Prevalence of facial acne in adults. Journal of the American Academy of Dermatology. 1999;41(4):577-80.
- 8. Collier CN, Harper JC, Cafardi JA, Cantrell WC, Wang W, Foster KW, et al. The prevalence of acne in adults 20 years and older. *J Am*

- Acad Dermatol. 2008 Jan. 58(1):56-9.
- Karciauskiene J, Valiukeviciene S, Gollnick H, Stang A. The prevalence and risk factors of adolescent acne among schoolchildren in Lithuania: a crosssectional study. Journal of the European Academy of Dermatology and Venereology. 2014;28(6):733-40.
- 10. Hanisah A, Omar K, Shah SA. Prevalence of acne and its impact on the quality of life in school-aged adolescents in Malaysia. Journal of primary health care. 2009;1(1):20-5.
- 11. AboEl-Fetoh N, Alghamdi R, Albarqi W, Asiri S, Alruwaili N. Epidemiology Of Acne Vulgaris In Adolescent And Young Females In Riyadh City, Kingdom Of Saudi Arabia. 2016; 589-98.
- 12. M Abo El-Fetoh N, G Alenezi N, G Alshamari N, G Alenezi O. Epidemiology of acne vulgaris in adolescent male students in Arar, Kingdom of Saudi Arabia2016. 144-9 p.
- 13. Al-Huzali SA-M, K; Al-Nikhali, S & Al-Matrafi, K. Prevalence of depression among acne patients in King Faisal Hospital and King Abulaziz Hospital in Makkah, Saudi

- Arabia. International Journal of Medical Science and Public Health. 2014;3(9):1150-6.
- 14. Demircay Z, Seckin D, Senol A, Demir F.Patient's perspective: an important issue not to be overlooked in assessing acne severity.Eur J Dermatol. 2008;18:181-4.
- 15. Abebe G AG. Andargie Getachew M, Tesfaw G. Prevalence **Factors** Associated with Anxiety among Patientswith Common Skin Disease on follow up at Alert Referral Hospital, Addis Ethiopia. J Psychiatry. Ababa, 2016;19.(367)
- 16. Motley RJ, Finlay AY. Practical use of a disability index in the routine management of acne. Clinical and Experimental Dermatology. 1992;17(1):1-3.
- 17. Gürel MS, Yanık M, 1imßek Z, Kati M, Karaman A. Quality of life instrument for Turkish people with skin diseases. Int J Dermatol 2005; 44: 933–938.
- 18. Bagatin E, Timpano DL, Guadanhim LRdS, Nogueira VMA, Terzian LR, Steiner D ,et al. Acne vulgaris: prevalence and clinical forms in adolescents from São Paulo, Brazil(). Anais brasileiros de dermatologia. 2014;89(3):428-35.

19. Walker N, Lewis-Jones MS. Quality of life and acne in Scottish adolescent schoolchildren: use of the Children's Dermatology Life Quality Index (CDLQI) and the

Cardiff Acne Disability Index (CADI). Journal of the European Academy of Dermatology and Venereology : JEADV. 2006;20(1):45-50.

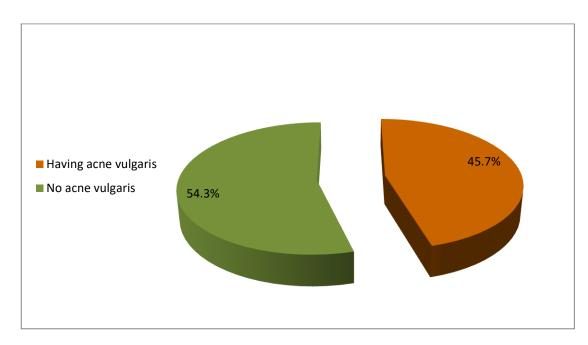


Figure (1):Prevalence of acne vulgaris among teenagers

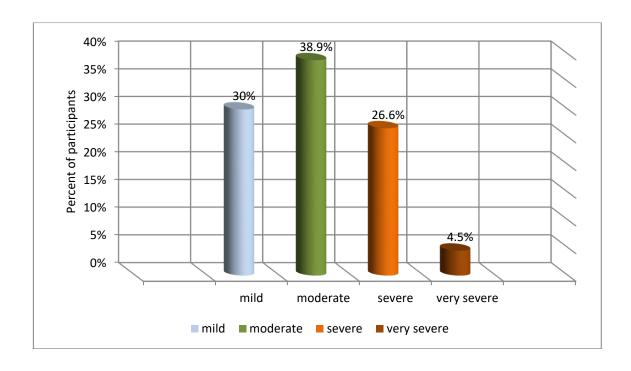


Figure (2): Severity of acne vulgaris based on GAG system.

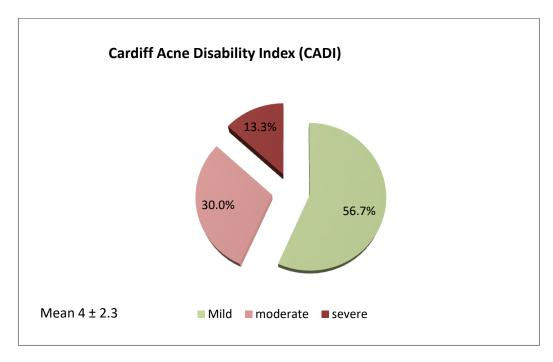


Figure (3): Cardiff acne disability index

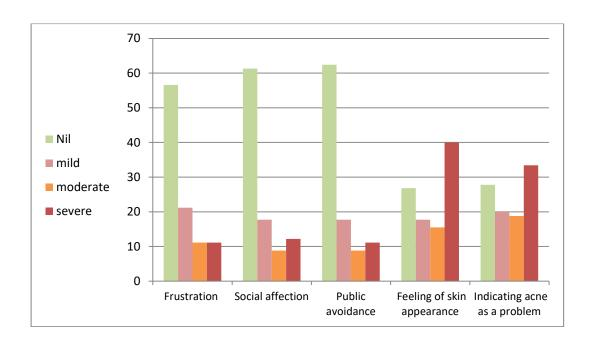


Figure (4): Domains of CADI score

Risk factors	Acne vulgaris							
	Yes	No	Total	$\mathbf{X}^{2}$	P -value			
<ul><li>Family history</li></ul>	50 (55.6 %)	9 (8.4%)	59(29.9%)	51.787	<0.001			
<ul><li>Menstrual</li></ul>	72 (80 %)	13(12.1%)	85 (43.1%)	91.741	<0.001			
disturbance								
<ul><li>Stress</li></ul>	74 (82.2 %)	39 (36.4 %)	113 (57.4%)	41.876	<0.001			
<ul> <li>Dietary factors</li> </ul>	49(54.4 %)	9 (8.4 %)	58 (29.4%)	49.865	<0.001			
<ul><li>Use of cosmetics</li></ul>	63 (70 %)	15 (14 %)	78 (39.6%)	64.053	<0.001			
<ul> <li>Frequent face</li> </ul>	28 (31.1 %)	6 (5.7 %)	34(17.3 %)	21.989	<0.001			
washing								

Table (1): Risk factors of acne vulgaris among teenagers

Table (2): Multiple linear regression model for CADI for teenagers with acne vulgaris

	Unstandardized Coefficients		Standa rdized	t	Sig.	95% Confidence Interval for B	
	В	Std. Error	Coeffic ients			Lower	Upper
<ul><li>Constant</li></ul>	3.219	0.391		8.230	<0.001	2.448	3.991
<ul> <li>Use of cosmetics</li> </ul>	-1.606	0.258	-0.347	6.218	<0.001	-2.115	-1.096
<ul><li>Family history</li></ul>	-1.492	0.260	-0.303	5.743	<0.001	-2.005	-0.980
<ul><li>Menstrual disturbance</li></ul>	1.423	0.231	0.311	6.172	<0.001	0.968	1.878
<ul><li>Dietary factors</li></ul>	-0.836	0.277	-0.167	3.014	<0.001	-1.384	-0.289

Variables excluded from model: frequent face washing and stress

## الملخص العربى وبائية حب الشباب: مدي انتشاره وشدته وتأثيره لدي المراهقين في مكة المكرمة - المملكة العربية السعودية

ايناس حمدي الفالوجي- نمله الحريري- ابتهال يماني – وديان الموسا- روابي المجراشي

الخلفية: يعد حب الشباب الشائع واحد من أكثر الأمراض الجلدية المزمنة انتشاراً بين المراهقين في جميع أنحاء العالم, ويؤثر سلبيا على النامية مقارنة بالبلدان المتقدمة. الهدف: تمدف الدراسة إلى حساب مدى انتشار حب الشباب الشائع ، أنواعه ، وأثره على جودة الحياة بين المراهقين. المنهجية وطرق المبحث : أجريت دراسة مقطعية مستعرضة على 196 مراهقة تتراوح أعمارهن بين 13 و 19 سنة تم اختيارهن عشوائياً. تم مسحهن باستخدام استبيان ذاتي ثم الفحص . تم استخدام مؤشر كارديف لحب الشباب لتقييم تأثير حب الشباب الجفيف (30 ٪) ، وكان انتشار حب الشباب الشديد يشكل (45.5 ٪) . معظم المراهقات لديهن حب الشباب الشديد جدا (4.5 ٪). كان المتوسط الحسابي مؤشر كارديف لحب الشباب الخفيف (20 ٪) اكثر من النصف يشكل (66.5 ٪) وحب الشباب الشديد جدا (4.5 ٪). كان المتوسط الحسابي مؤشر كارديف لحب الشباب (4± 2.3). أكثر من النصف (55.٪) يعانون من عجز خفيف على نوعية وجودة الحياة,(30٪) لديهم عجز متوسط , في حين أن ( 13.3 ٪) لديهن عجز شديد. وفي حوالي (40 ٪) من المراهقات شجل وجود قلق كبير حول مظهر الجلد , وكانت وجهة نظر (33.4 ٪) أن حب الشباب مشكلة سيئة. التنبؤ بالعجز والعوامل والتخائية .الخلاصة: : حب الشباب هو مشكلة جلدية شائعة بين المراهقين, و الغالبية متوسط الشدة, مع تأثيرخفيف إلى متوسط على نوعية وجودة الحياة . الكلمات المفتاحية: حب الشباب ، المراهقين ، العجز ، جودة الحياة .