



# DESIGN, SET-UP CONTROL UNIT SYSTEM TO EVALUATE THE PERFORMANCE OF SOLAR ENERGY SYSTEM FOR WARMING POULTRY HOUSE

[12]

# Nermen A. Radwan<sup>1\*</sup>, Mustafa<sup>2</sup> M.M., Baiomy<sup>3</sup> M.A. and El-Attar<sup>2</sup> M.Z.

- 1- General Organization for Export and Import Control, Ministry of Trade and Industry, Cairo International Airport, Egypt
- 2- Agricultural Engineering Dept., Fac. of Agric., Ain Shams Univ., P.O. Box 68, Hadayek Shoubra 11241, Cairo, Egypt
- 3- Agricultural Engineering Research Institute, Agric. Res. Center, Dokki, Giza, Egypt

\*Corresponding author: nermenahmedradwan@gmail.com

Received 20 March, 2020

Accepted 12 May, 2020

#### ABSTRACT

This study aims to use solar energy to warm poultry houses instead of traditional energies which have shortage and high cost of using. The prototype was designed and Fabricated at workshop of agriculture engineering research institute (AEnRI) -ARC and the experiments were conducted at Solar Energy Laboratory. Experiment was carried out during winter 2018 and 2019. The prototype was designed and fabricated from main frame was made from wood 80 cm × 80 cm × 70 cm, Trombe wall was fabricated from two different materials (bricks and concrete), bricks wall with dimension 40 cm x 70 cm x10 cm, the concrete trombe wall as following: the dimensions were 80 cm x 70 cm x10cm and changed the material to be concrete. Double of glass was mounted front of bricks or concrete wall, ventilation control system: it consists of (digital temperature controller, solenoid, moving arm, fan suction) and control unit (data logger). The results showed that the Trombe wall designed from concrete better than one of bricks. The prototype with trombe concrete wall was keeping the temperature at 30°C for 13 hour and 55 minutes of day. This system was saving 56.46% energy that consume from the traditional energy. Also, the Ten hours which the temperature drops below 30° C inside the poultry house, it is Compensating by lamp 100-watt that has been programmed to light when the temperature is below 30° C.

The average weight of broiler under experimental was comparing with the standard

weight of the breed. The results were higher than the standard. The death rate was 0%. The percentage of carbon dioxide and ammonia in poultry house air was not exceeding the standard ratio and the relative humidity was (50:94%).

**Keywords:** Passive solar system, Trombe wall, Heating, Brooding, Poultry houses, Control system.

## INTRODUCTION

The poultry industry in Egypt is witnessing a major collapse represented in the stoppage of dozens of farms that achieved large losses as a result of a significant increase in production costs due to the high prices of Fossil fuels, death of large numbers of birds as a result of the outbreak of many diseases and the high costs of heating from electricity, Gas and diesel fuel. The number of poultry farms in Egypt at the end of 2018 year exceeded one hundred thousand farms which produce about 1.3 billion broilers, as well the above 300 million birds that are raised in urban homes and in rural homes (FAO, 2018). Currently, the warming systems used electricity, gas, diesel fuel, kerosene or other Fossil fuels sources which Lead to high running cost, also the fossil fuels burning was a big enemy for environment because of producing more air pollutant emissions (El Zanaty, 2015).

The needed for a clean source of energy is important and need to be affordable and arisen from Renewable energy sources. The energy from the sun is meeting the requirements (Zalewski, 1997).

Solar energy is considered one of the important sources of renewable energy now and the future. Egypt is one of the best Locations where it received great amount of solar energy. The solar radiation on Egypt range from 5000 to 8000 W.h.m-2 /day and 2000 - 4000 hr. /year, (Taie, 2019). There are many ways to collect the solar energy such as (non-concentrated solar collectors, concentrated solar collectors, solar cells and trombe wall etc.). The Trombe Wall is most suitable to collect solar energy where characterized easy implementation and storage of heat for using it when solar energy is not available in addition it is low cost. (ASHRAE, 2011) and (ASABE,2008) recommend that air temperatures at bird level be preserved between 30 °C and 33 °C and piecemeal reduced by 3 °C /week until 21 °C is reached. (Kilic I., 2015) showed that 60% of broiler production costs are due to the heating requirements.

The comfort zone is defined as the temperature zone in which the birds are able to preserve their body temperature Fixed with minimum effort. Behavior of birds will when alter temperatures raise to upmost the comfort zone as they will start to pant and change their body status. When temperatures are less the comfort zone birds will also alter their body position and huddle together (Poultry Hub, 2013).

(**Nwakonobi et al 2013**) resulted that locally burnt clay bricks could be used to build passive solar walls for chick brooding since it can maintain temperature range of  $28 - 35^{\circ}$ C in the May – June, the month of rainy season. The efficiency of brick walls in transmitting heat energy to the brooding room is lowest in the morning, 37.40% and 41.14% for the month of May and June, respectively; and highest in the evening, 78.42% and 92.73% for the month of May and June, respectively. It is therefore a good thermal mass.

(Okonkwo and Akubuo, 2018) shown that Trombe wall passive solar energy heat storage system could maintain brooding environmental needs within the acceptable range without supplemental or auxiliary heating. Records showed that the Trombe wall solar energy powered poultry brooding house could maintain temperature range of  $28 - 35^{\circ}$ C and relative humidity of 55 - 87%.

The main aim of this study is developing a simplified model to convert solar energy to heat energy which use to warm poultry farms under Egyptian condition.

## MATERIALS AND METHODS

The prototype was designed and Fabricated at workshop of agriculture engineering research institute (AEnRI) - ARC and the experiments were conducted at Solar Energy Laboratory - Agricultural Engineering Department Faculty of Agriculture - Ain Shams University (Latitude 30° 02' N, Longitude 31° 21' E).Experiment was carried out during winter 2018 and 2019. The poultry house prototype is designed to simulate the natural model of the poultry house. It was minimized by a scale of 1:15. It consists of:

- Main frame: It was fabricated from wood material that thickness is 1 cm. There are four open areas in the different sides of the prototype, door, suction fan area and two windows. As shown in Figs. (1), (2) and (3).

- Trombe wall and orientation: It consists of glass wall, mass wall and insulation wall (Polystyrene). in this study two types of trombe wall were tested. first one were bricks (local cement bricks) and second one was concrete (cement: sand: gravel=1:2:4). The geometric parameters for them were as shown in Table (1) and Fig. (2).

- Insulating materials: it was Polystyrene, glass wool and gypsum board. The main frame was insulated from outside by gypsum board and from inside by glass wool as shown in **Fig. (4)**.

- **Poultry (broilers):** broiler was used to test the competence of poultry house prototype. Broilers Cobb500 were used at the age of one day and weighting between (40-42 gm.). In addition the feed was by water and feed feeder (starter feeder from 1:10 days, grower feeder from 11:22 days, finisher 1 from 23:35 days).

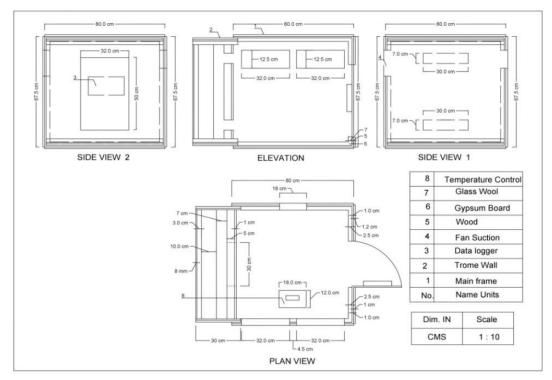


Fig. 1. Main assembly of the poultry house prototype

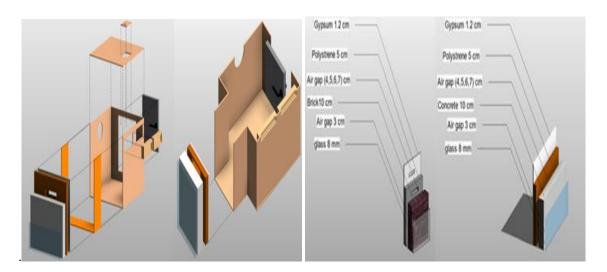


Fig. 2. Three-dimensional drawing of the poultry house



Fig. 3. The poultry house prototype



a) Polystyrene 5cm



b) glass wool 2.5 cm

Fig. 4. Insulating materials



c) gypsum board 1.2cm

Table 1. The geometric parameters of trombe wall

Geometric Parameters			
		Brick	Concrete
	trombe wall		trombe wall
Wall height	н	70 cm	65cm
Wall width	W	40 cm	74 cm
Glass thickness	Lg	0.8 cm	0.8
Interval between the glazing and the mass wall	L1	3 cm	3 cm
Mass wall thickness (brick)	Lm	10 cm	10
Interval between the mass wall and the insulating wall	L <sub>2</sub>	4 cm	4,5,6
Height of the orifices of the insulating wall	Hv	7 cm	7 cm
Width of the orifice of the insulating wall	Wv	20 cm	30 cm
Insulating wall thickness	Li	10 cm	5 cm
Gypsum thickness	L <sub>gy</sub>	1.2 cm	

- Control unit: A customized system was constructed, and the components are shown in the Table (2) and Fig. (5).

**1- Data logging:** It consists of Data logging and storage (SD module), Data logging, date and time (RTC module), Arduino Mega2650, microprocessor and microcontroller.

**2- Sensing unit:** It was consists of 14 temperature sensors (DSI8B20), 2 the temperature and humidity sensors (DHT22) and 2 the intensity of solar radiation sensors (LDR) that distributed in the poultry house and trombe wall as shown in fig. (6).

2-1 **Temperature measurement:** Temperature was measured by a programmable series of a digital temperature sensor model DS1820 with resolution of 0.0001°c, measuring range from -55°C to +125 °C and accuracy ranged from 10 °C to + 85 °C.

2-2 **Humidity measurement:** Digital-output relative humidity and temperature Polymer capacitor sensor module (DHT22) with resolution of 0.1 % RH and 0.1 °C, measuring range from 0-100 % RH and -40  $\sim$  +80 °C and accuracy ranged from ±2 (Max ± 5% RH) and > ±0.5 °C For humidity and temperature, respectively.

2-3 **Solar intensity measurement:** The solar intensity was measured with LDR (Light Dependent Resistor) sensor, calibrated with the solar radiation meter model MAC SOLAR SLM018C-E. According to the manufacturer data sheet it was found the LDR simulate and response to changes in the solar ray intensities during the day.

3- **Auxiliary heat source:** it is represented by lamp 100 W and raley.

- Ventilation system: it was consists of: Digital Temperature Controller, moving arm, solenoid and Suction fan. As shown in Fig. (7) and Fig. (8).

1- Digital Temperature Controller: It can be adjusted the desired temperature depending on the age of the broiler which connected with a thermocouple sensor that located in the house. With Temperature range  $-50^{-4} + 99$  c and Accuracy  $\pm 1$  c in the range of  $-50^{-4} + 70^{-1}$ C, as shown in Fig. (9).

**2- Solenoid:** It is an electric motor when the electric current through it, the electromagnetic field was created at that time the piston is attracting to move inside. When the electrical current is off or separating the piston is returning back to the outside as shown in **Fig. (10)**.

**3-** Moving Arm: It is shaped a U with dimensions  $(15 \times 5 \times 15)$  cm. And it has two arms 20 cm length shown in figure (11); It was fabricated from spring steel rod 4 mm diameter that is easy to Form and bend U part was connected with Solenoid piston and two arms were mounted on the two windows which mounded in the poultry housing prototype to open and close them when the piston is moving inside and outside solenoid.

- Extech CO220 Indoor Air Quality CO2 Monitor: It was used to measure carbon dioxide by ppm; in the house to make sure that the appropriate value of poultry was not surpassed.

- Aero Qual series 500: It was used to measure ammonia by ppm; through use of a head which contain a sensor to measure the percentage of ammonia in the house to make sure that the appropriate value of poultry was not exceeded.

- Kitchen scale (M-SCK4) : It was used to weight the chicks and feed weight by grams.

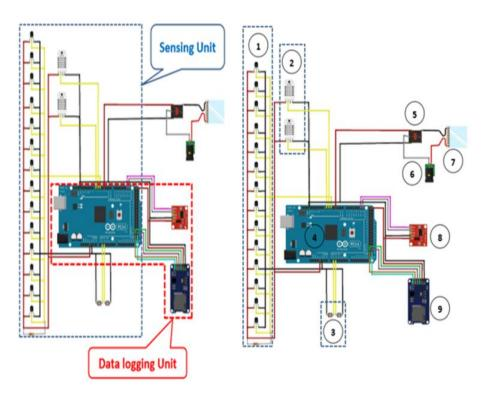
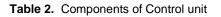
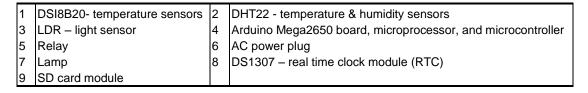
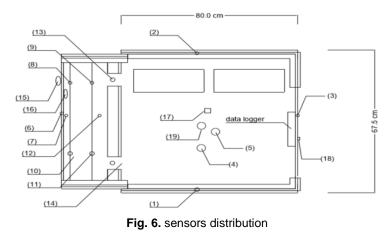


Fig. 5. Control unit





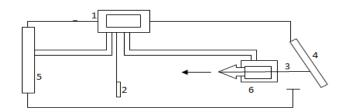


LDR – light sensor sensors ODSI8B20-temperature DHT22- temperature and humidity sensors

Design, set-up control unit system to evaluate the performance of solar energy system for warming poultry house



Fig. 7. Ventilation control system



**Fig. 8.** Schematic diagram of Ventilation control system, where 1- Digital Temperature Controller, 2- thermocouple sensor, 3- moving arm, 4- window, 5- Suction fan, 6- the solenoid

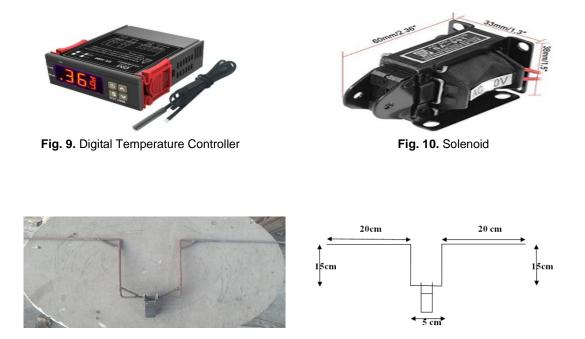


Fig. 11. Sketch and image of Equipped with arms

#### **RESULTS AND DISCUSSION**

In this study, trombe wall used as a means of collecting and storing heat, in order to provide the necessary heating to the broiler, which vary the temperature required to insure the life of those broiler, all parameters were performed without using the ventilation control system.

#### - Trombe wall

# 1- Comparison between two areas of trombe wall

The comparison was between brick trombe wall and concrete trombe wall. The difference between temperature values inside and outside the poultry house for them were 4.3° and 5.8°c respectively. (at peak hours and the brightness of the sun). But the differences between temperature values of them were nearest to be equal and 2.2°C respectively at the night and early in the morning as shown in **Figs.** (12) and (13). Where, the maximum difference between temperature values with brick and concrete walls was 5.2°C and 7.9°C at 7 to 8 and 8 to 9 pm respectively.

As the results showed that, the area 37% of the area facing the south wall is not ideal to provide the requirements of the poultry house for the heating process and the area was 100% better than 37% (Zhongting Hu et al 2016).

### 2- The effect different mass wall with temperature degree of trombe wall

The difference in temperatures between the two sides of the mass wall was very largeln for the same moment in The brick trombe wall, as shown in **Fig.** (14), but it wasvery small and almost there is no difference in the concrete wall as shown in **Fig. (15)** this indicates the weakness of the brick wall's ability to store heat and lose it easily because the mass wall was built of bricks alongside each other with a cement layer through which the heat can leak Without keeping it, and This is the opposite in the concrete wall, it is a single body with no weak places that allow the heat to leak. Where the maximum temperature obtained through the outer surface of the wall was 44.36°C and 44.56°C, 27.63°C and 41.44°C corresponded to the internal surface of the wall in The brick and concrete trombe wall.

As the results showed that concrete is better than local bricks in storing heat and reducing losses through it, this is consistent with previous research (Zhongting Hu et al 2016).

# **3- Comparison between two types of the glass:** Single glass and double glass were used with brick and concrete trombe wall and temperatures were

recorded at back of them during 24 hours, there was a large fluctuation in temperature compared with each it. From the recording data, the temperature behind the double wall was higher than it behind the single wall this indicates to the double wall has ability to absorb more solar radiation than the single wall as shown in **Figs. (16) and (17).** 

# - The effect different thickness of ventilation air gap with temperature degree of trombe wall:

In the concrete trombe wall, Temperature values were obtained as shown in **Table (3)**.

The results showed that the best thickness of the air gap is 5 cm, unlike what was mentioned in previous research that the best thickness is 1/10 of the height and is equal to 7 cm (Zhongting Hu et al 2016).

## Design, set-up control unit system to evaluate the performance of solar energy system for warming poultry house

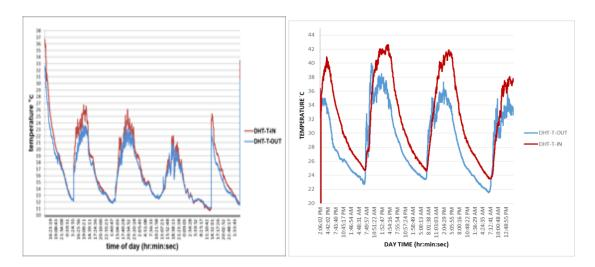


Fig. 12. Temperature in and out by using concrete trombe wall

Fig. 13. Temperature in and out by using brick trombe wall

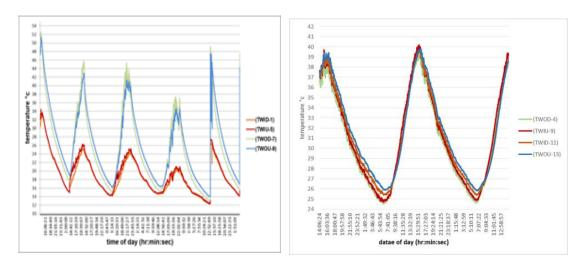
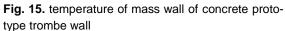
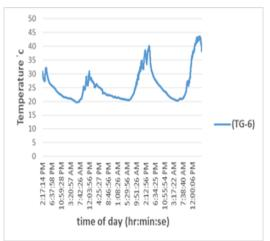


Fig. 14. temperature of mass wall of brick prototype trombe wall





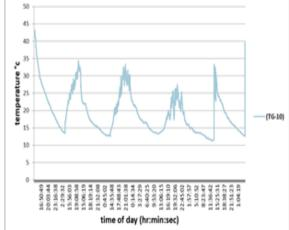


Fig. 16. The temperature of single glass of trombe wall

Fig. 17. The temperature of double glass of trombe wall

Difference	Ventilation	Ventilation	Ventilation	Ventilation			
	Air Gap 4 Cm	Air Gap 5 Cm	Air Gap 6 Cm	Air Gap 7 Cm			
The Air Temperature Inside and Outside The Poultry House							
Max temp. difference	10.8°c	12° c	9.2 °c	10.2°c			
	4 pm	5.45 pm	5.15 pm	2.54 pm			
Min temp.	4 °c	3.1 °c	3.1 °c	4 °c			
difference	6 am	7 am	7.04 am	3.05 am			
Max temp.	40.7 °c	37.4 °c	37.3 °c	36.9 °c			
	4 pm	3.12 pm	4.16 pm	2.17 pm			
Min temp.	22.9 °c	21.6 °c	22.2 °c	22 °c			
The Air Temperature In Upper And Done Vents							
Max temp. in upper vent	42.13°c	40.31 °c	38.81 °c	38.31°c			
Min temp. in done went	37.6°c	35 °c	34.19°c	33.38°c			
Min temp.							
Difference between two	1 °c	1.38°c	0.87°c	1.37°c			
vents							
The Air Temperature In Non-Ventilation And Ventilation Air Gap							
Max temp. non-ventilation	55.06°c	55.34°c	55.94°c	55.25°c			
Min temp. non-ventilation	36.06°c	36.13°c	36.44°c	35.75°c			
Max temp. ventilation	23.12°c	22.44°c	22.5°c	22.31°c			
Min temp. ventilation	24.56°c	24.12	24.5°c	23.5°c			

Table 3. The Air Temperature with different insulation

### 2- The effect of different layers of thermal insulation on the temperature of poultry house

Temperature values obtained as set in the **Table (4)** and curves in **Fig. (18)** as follows:

The results showed that the best isolation is the component of black gypsum Board thickness 1.2 cm and glass wool thickness 1 in.

## 3- Poultry (broiler)

## -weight with age of poultry

As shown in Fig. (19); when comparing the average weight of chicks under experiment with the

standard weight of the breed, we found that the same weight was gained approximately until the age of 15 days and then we found that the chicks under experiment decrease the average weight gained due to the increase in the density of chicks in relation to the area, and just by excluding almost half of them and so finding Average weights obtained above standard breed weight. As shown in **Fig. (20)**, Feed consumption rate increases with age of chicks which reflects their good health and the death rate was 0%.

- The percentage of Carbon dioxide and Ammonia in poultry house air does not exceed the standard ratio. As the relative humidity obtained (50:94) %.

The Air Temperature Inside And Outside The Poultry House							
Difference	Without Insulation (A)	Insulation By Gypsum Board (B)	Insulation By Gypsum Board And Glass Wool (C)	Insulation By Black Gypsum Board And Glass Wool (D)			
	20.0%-	40.4.%-					
Max temp.	36.6°c	40.4 °c	41.5 °c	44.2 °c			
Min temp.	19°c	26.1 °c	25.3 °c	26.3 °c			
Max temp. difference	5.2°c	7 °c	10.4 °c	11.6 °c			
Min temp. difference	0°c	2.9 °c	3.1 °c	4.3 °c			
Duration of obtaining	10.47 am	10.47 am :	10.39 am :	10.30 am :			
30 or above		11.11 pm	11.39 pm	12.25 am			
		= 12.24 hr.	= 13 hr.	= 13.55 hr.			

**Table 4.** The air temperature inside and outside the poultry house with different insulation

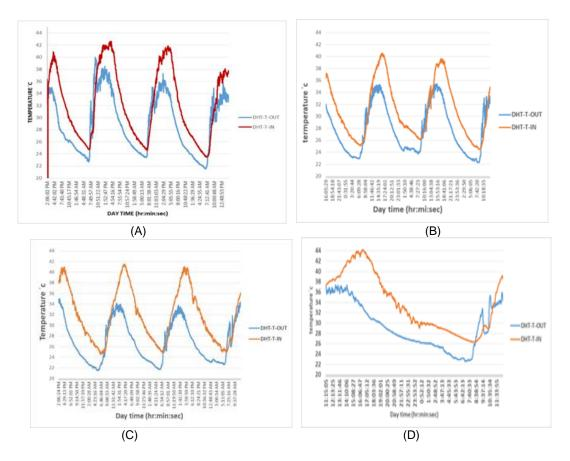


Fig. 18. The air temperature inside and outside the poultry house with different insulation

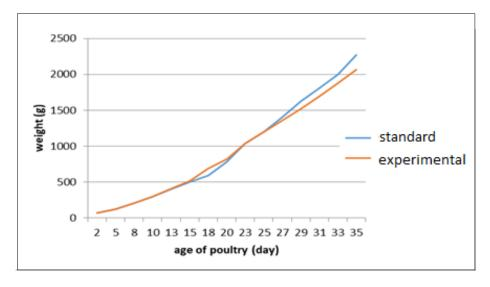


Fig. 19. Comparison between weights poultry (g)

## Design, set-up control unit system to evaluate the performance of solar energy system for warming poultry house

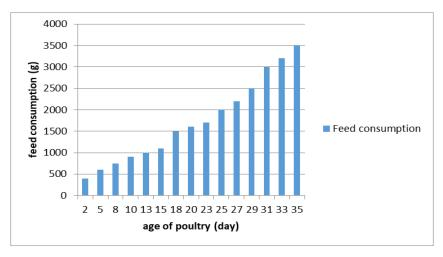


Fig. 20. Feed consumption of in poultry

# CONCLUSION

In this study, trombe wall was used as a means of collecting and storing heat, in order to provide the necessary heating to the broiler. Where several parameters were conducted on trombe wall, and the best the result:

- The area of trombe wall was 100% of the area facing the south wall.
- The concrete wall to store heat during the charging period from the sun and discharging it during the night hours.
- The double glass to reduce thermal losses through it.
- The thickness of the ventilation air gap 5cm.
- The isolation is the component of black gypsum Board thickness 1.2 cm and glass wool thickness 1 in.

Through these results, a temperature of 30°C was needed for poultry at the beginning of its life, for a period of 13hour and 55 minutes of 24 hours. It was provided 56.46 % from the energy consumed in poultry houses by traditional methods. In addition to the maximum temperature difference required to reach 30°C was 3.7°C. The percentage of carbon dioxide and ammonia in poultry house air does not exceed the standard ratio. As the relative humidity obtained (50:94)%.

### REFERENCES

- ASABE Stander, 2008. Design of ventilation systems for poultry and livestock, American Society of Agric. and Biological Eng., st. Joseph, mi.
- ASHRAE, 2011. Environmental control for animals and plants. Hvac applications, ashrae Inc., atlanta, ga.

- EI-Zanaty H. 2015. A Techno-Economic study for heating poultry houses using renewable energy.
   M.Sc. in Mechanical Engineering. Mechanical Engineering Dept., Fac. of Engineering, American University in Cairo, pp. 6-17.
- FAO, 2018. Broiler poultry industry: investment challenges and opportunities, No. 11 Rome.
- Kilic I. 2015. Analysis of the energy efficiency of poultry houses in the Bursa region of Turkey. J. of Applied Animal Res., 44(1), 165-172.
- Nwakonobi T.U., Obetta S.E. and Gabi M.N. 2013. Evaluation of a modified passive solar housing system for poultry brooding. J. of Sci. and Technology, 33(2), 50-58.
- Okonkwo W.I. and Akubuo C.O. 2018. Design, construction and performance evaluation of a trombe wall poultry chick brooding house. Asabe Annual International Meeting Sponsored by Asabe Detroit.
- **Poultry H. 2013.** Poultry hub climate in poultry houses, 2013, http:// www. poultryhub.org /pro-duction / husbandry management/ housing.
- Taie A.A.M. 2019. The use of solar energy for operating small stationary agricultural machines.
  M.Sc. in Agricultural Science, Agric. Eng. Dept., Fac. of Agric., Ain Shams Univ., Cairo, Egypt. pp. 4-20.
- Zalewski L., Chantant M., Lassue B.S. and Duthoit B. 1997. Experimental thermal study of a solar wall of composite type. Energy and buildings 25, 7-18.
- Zhongting H., Wei H., Jie J. and Shengyao Z. 2016. A review on the application of trombe wall system in buildings. Renewable and Sustainable Energy Reviews, 47, 217-229.

http://dx.doi.org/10.1016/j.rser.2016.12.003.



Arab Univ. J. Agric. Sci., Ain Shams Univ., Cairo, Egypt 28(1), 177-190, 2020 <u>Website: http://ajs.journals.ekb.eg</u>





تصميم واعداد نظام وحده تحكم لتقييم اداء نظام طاقة شمسية لتدفئة عنابر الدواجن

[12]

نرمين أحمد رضوان<sup>1\*</sup> - مبارك محمد مصطفي<sup>2</sup> - مجدى أحمد بيومي<sup>3</sup> - محمود ذكى العطار<sup>2</sup> 1- الهيئة العامة للرقابه على الصادرات والواردات – وزارة التجارة والصناعة – مطار القاهره الدولي – مصر 2- قسم الهندسة الزراعية - كلية الزراعة - جامعة عين شمس – ص.ب 68 – حدائق شبرا 11241 – القاهرة – مصر 3- معهد بحوث الهندسة الزراعية - مركز البحوث الزراعية – الدقى- جيزة – مصر

\*Corresponding author: <u>nermenahmedradwan@gmail.com</u>

Received 3 March, 2020

190

Accepted 12 May, 2020

الموجـــــز

تهدف هذه الدراسة إلى أستخدام الطاقة الشمسية لتدفئة عنابر الدواجن بدلا من الطرق التقليدية. تلك الطرق التى تواجه نقص وتكاليف تشغيل مرتفعة. صنع وصمم النموذج الاولى فى ورشة معهد بحوث الهندسة الزراعية – مركز البحوث الزراعيه. حيث اجريت التجارب المعمليه فى معمل الطاقة الشمسية أثناء شتاء 2019– 2018، والذى يتكون من إطار رئيسى صنع من مادة الخشب بأبعاد 80 × 80× 70 سم. جدار تروامب الذى صنع من الطوب المحلى بأبعاد 40 × 70× 10سم ثم المتكون من متحكم رقمى فى درجة الحرارة، سولنيد، زراع متحكم، شفاط هواء ونظام تحكم. النتائج النهائية من تصميم جدار تروامب من الخراسانة افضل من الطوب. متحكم، شغاط هواء ونظام تحكم. النتائج النهائية من

مئوية لمدة 13 ساعة و 55 دقيقة/ يوم ، وهذا يوفر حوالى 6.46% من الطاقة المستهلكة مقارنة بالطرق التقليدية، عندما تقل درجة الحرارة عن 30 درجة مئوية داخل عنبر الدواجن خلال 10 ساعات المتبقية فى اليوم حيث يتم رفع درجة الحرارة بواسطة لمبة 100 وات والمبرمجة للاضاءة عندما تقل عن 30 درجة مئوية. كما أن متوسط وزن الدواجن تحت التجرية أفضل من المتوسط للوزن القياسى لتلك السلالة. بالاضافة إلى أن معدلات الوفيات صفر %. ونسبة ثانى أكسيد الكربون والامونيا فى هواء عنبر الدواجن لا تتعدى النسبة المسموح بها، والرطوبة النسبية تتراوح ما بين 50-%94

الكلمات المفتاحية: النظام الشمسي السلبي، جدار الترومب، التدفئة، التحضين، بيوت الدواجن، نظام التحكم.

تحکیم: ۱.د سلیمان جاد ۱.د عبدالجواد محمد سعد