Egyptian Journal of Aquatic Biology & Fisheries Zoology Department, Faculty of Science, Ain Shams University, Cairo, Egypt. ISSN 1110 – 6131 Vol. 24(3): 157 – 168 (2020) www.ejabf.journals.ekb.eg



Diet Composition of Gilthead Sea Bream Sparus Aurata from Bardawil Lagoon, North Sinai, Egypt

Samah A. Mokbel¹*; Hassanen G. D.I¹; Nesreen K. Ibrahim² and Salem M.³

¹Fish Resources and Aquaculture Department, Faculty of Environmental Agricultural Sciences, Arish University, Egypt.

²Marine Science Department, Faculty of Science, Suez Canal University, Egypt.

³Aquaculture Faculty of Marine Fisheries, Arish University, Egypt.

*Corresponding Author: e-mail samahaliali666@gmail.com

ARTICLE INFO

Article History: Received: Feb. 15, 2020 Accepted: April 27, 2020 Online: May 2020

Keywords: Diet composition, Sparus aurata, North Sinai, Bardawil Lagoon.

ABSTRACT

The diet composition of 609 specimens of *Sparus aurata* respectively from Bardawil lagoon at three stations, were studied monthly from May 2017 to January 2018. The annual diet composition, monthly variations in the diet composition, the variations of the diet with lengths, and the intensity of feeding were studied. *Sparus aurata* feeds on a wide variety of prey types; crustacea, mollusks, polychaetes, algae, part of fish, undermined matter, and seagrasses. Crustaceans, mollusks, and polychaetes were the major food items in all months and were found in all length groups for *Sparus aurata*. Crustaceans and algae increased as the size increased, while mollusks and polychaetes decreased as the fish size increased. The feeding activities of *Sparus aurata* were quite high in September, December, and January at EL-Nasr, Tulul, and Igzwan stations respectively, and May at EL-Nasr. The finding result revealed that defining the relationships between *Sparus aurata* with other fishes in Bardawil lagoon, in order to understand the dynamic of this regional ecosystem.

INTRODUCTION

Indexed in Scopus

The Gilthead sea bream, *Sparus aurata* is an important species in the Egyptian coasts of Mediterranean Sea and the Bardawil lagoon fisheries. It was found in a wide variety of marine habitats, from rocky to sandy bottoms, at depths between 0 to 500 m, although it is usually more common at less than 150m deep, **Abecasis** *et al.* (2008). Information on diet composition of *Sparus aurata* in local waters is of utmost value to provied optimum nursery requirments for successful rearing in fish farmes. The aim of this work was to anlyse the food taken and to examine the feeding in relation to fish size, habitats and month for both wild and reared fish. The aim of this work was to anlyse the food taken and to fish size, habitats and month for both wild and reared fish.

ELSEVIER DOA

IUCAT

MATERIALS AND METHODS

The stomachs of (609) specimens of *Sparus aurata* were examined to study their feeding habits as a commercial catch (trammel nets) from three stations (EL- Nasr, Egswan and Tulul) from May 2017 to January 2018 in Bardawil lagoon.

Annual diet composition, seasonal variations of diet, variations of diet with length and feeding intensity of these species were estimated in the current study. For each fish specimen, total length was measured to the nearest 0.1 cm. Each fish was dissected and the alimentary tract removed by cutting at the point where the stomach entered the abdominal cavity and immediately before the anus. The degree of fullness of the stomach was assessed by visual estimation and classification as empty, half full and completely full respectively as described by **Pillay (1952)**. Then the stomach was cut, opened longitudinally, and its contents were scraped off and transferred into a small Petri dish containing a small amount of water. Food items were sorted out under a binocular microscope. They were identified down to their groups. A list of general diet composition was made. Food analysis was made by points of assessment (**Hynes, 1950; Hyslop, 1980**) then the results were subjected to further statistical evaluation according to **Godfriaux (1969)**, in order to givemore precise information about food and feeding habits of *Sparus aurata*.

RESULTS

1- Annual diet composition

A big variety of food items was found in the stomachs of the studied species and was represented in the Figure (1). Crustaceans were the main prey item in the diet of *S. auratu* (42.0%) followed by mollusks and polychaetes constituted 24.0% and 20.0%, respectively. Fish parts contributed about (4.0%) and algae (5.0%).Whereas, undetermined materials were those items that couldn't be identified and sediment (3.0%) and seagrassees (2.0%) were represented by the lowest percentage.

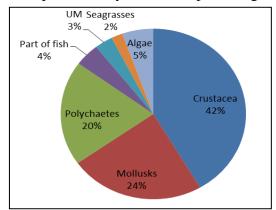


Fig. 1. The diet composition of *Sparus aurata* in Bardawil lagoon during 2017.

1-1-Monthly variation in diet composition

The monthly variation in food items are represented in Tables (1, 2 and 3). Food items occurred in all year round of the study. Crustaceans, mollusks and polychaetes were the major food items in all months, from May 2017 till January 2018 at the three studied

stations (EL- Nasr, Igzwan and Tulul) in Bardawil lagoon Tables (1, 2 and 3) and Figs. (2, 3 and 4).

Their contributions were 84.8%, 85.4 and 85.4% during 2017 at the three studied stations, respectively. The percentage of crustaceans attained the maximum value in September was 44.7% at El Nasr, 60.7% at Igzwan and 48% at Tulul during 2017. Also, the percentage of mollusks and polychaetes attained their maximum value from July to November at the three studied stations. Algae was occurred in all year round at El Nasr and Igzwan stations but absent during June and July at Tulul station.

On the other hand, part of fish reached their highest level of food items in October at Igzwan and Tulul station (10% and 8%) and September at EL-Nasr station (12.6%).

Undermined matter was frequently taken with the food items, occurred in all year round at Tulul and the maximum value in November was 6.3%. At the maximum value in June were 6.9 and 6% at El Nasr and Igzwan, respectively.

Whereas, seagrasses have been recorded the maximum value in July was (7.0%) at EL- Nasr station and disappeared in August, November and December. At Igzwan station, maximum value was recorded in August (12%). While at Tulul station, seagrasses were present in all year round and attained the maximum value in May (6.4%), and the minimum value in October (2.0%).

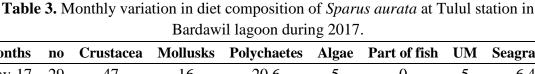
			Daluav	in lagoon dui.	mg 201 i	•		
Months	no	Crustacea	Mollusks	Polychaetes	Algae	Part of fish	UM	Seagrasses
May 17	26	40.7	27.0	20.0	3.7	4.0	0.6	4.0
Jun.	26	38.9	25.0	12.6	5.6	4.0	6.9	7.0
Jul.	30	37.5	32.5	16.5	6.0	0.0	2.5	5.0
Aug.	24	41.8	33.1	20.1	2.2	0.0	2.8	0.0
Sep.	22	44.7	20.0	16.4	0.0	12.6	2.0	4.3
Oct.	18	31.0	26.4	24.0	5.0	6.1	1.3	6.3
Nov.	19	30.0	30.0	26.7	5.0	5.3	3.0	0.0
Dec.	15	40.0	24.0	22.0	1.0	8.0	5.0	0.0
Jan. 18	15	37.7	24.0	20.3	7.0	4.0	4.0	3.0

Table 1. Monthly variation in diet composition of Sparus aurata at EL- Nasr station inBardawil lagoon during 2017.

Table 2. Monthly variation in diet composition of Sparus aurata at Igzwan station inBardawil lagoon during 2017.

Months	no	Crustacea	Mollusks	Polychaetes	Algae	Part of fish	UM	Seagrasses
May-17	29	45	22	24	5	2	0	2
Jun.	28	46	24	15	6	1.5	6	1.5
Jul.	29	50	23.2	17	6.2	1.8	0	1.8
Aug.	21	35	23.5	12.5	5	12	0	12
Sep.	19	60.7	20	15.4	3.4	0	0.5	0
Oct.	19	40	15	25	0.5	10	1.5	8
Nov.	20	60.5	15	12.5	6	0	4	2
Dec.	20	40.4	18.7	22	6.2	4	3.9	4.8
Jan-18	22	37	25	24	5.7	1.4	5	1.9

			Bardaw	11 lagoon duri	ng 2017	•		
Months	no	Crustacea	Mollusks	Polychaetes	Algae	Part of fish	UM	Seagrasses
May-17	29	47	16	20.6	5	0	5	6.4
Jun.	28	45	22	21.9	0	0	5	6.1
Jul.	29	37.2	31.8	22	0	4	1	4
Aug.	21	37	23	22	6	5	2	5
Sep.	19	48	14.6	17.2	7	5	3.2	5
Oct.	19	30	28	23	6	8	3	2
Nov.	20	32	26	22	5	5.2	6.3	3.5
Dec.	20	33	24	22	6.5	4.5	6	4
Jan-18	22	36	26	20	5	4	3	6



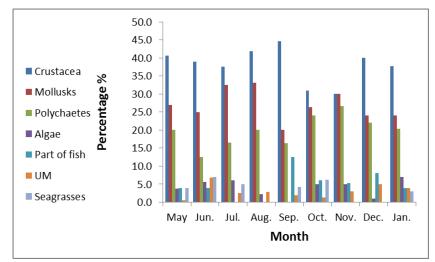


Fig. 2. Monthly variation in diet composition of Sparus aurata at EL- Nasr station in Bardawil lagoon during 2017.

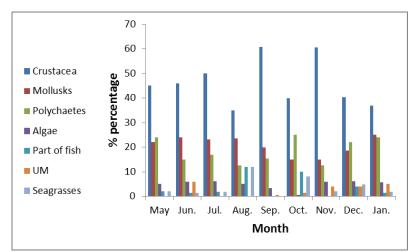


Fig. 3. Monthly variation in diet composition of Sparus aurata at Igzwan station in Bardawil lagoon during 2017.

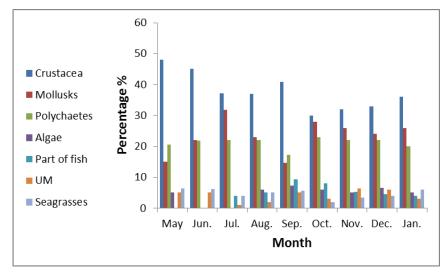


Fig. 4. Monthly variation in diet composition of *Sparus aurata* at Tulul station in Bardawil lagoon during 2017.

1-2-Diet composition in relation to fish size

The total length of *S. auratu* population was classified into 10 classes ranged from 13.5cm to 33.4cm with 1.9cm interval. The relation between diet composition and size of *S. auratus* is represented in tables (4, 5 and 6). Prey size differed with size individuals, where large sized fish ingested the large size prey and vice versa. Crustaceans, algae and undermined matter increased as the size increased while, mollusks and polychaetes decreased as the fish size increased.

Crustaceans, polychaetes and undermined matter were common in all length groups of *Sparus aurata*. It was found that the percentage of occurrence of crustaceans increased from 34.0, 31.0 and 35.0% in size class (13.5-15.4cm) to 63.0 and 55.2% in size class (31.4-33.4cm) and 53.3% in size class (27.4-29.4cm) at three stations (El Nasr, Igzwan and Tulul), respectively. On the other hand, the percentage of polychaetes decreased from (30.0, 28.5 and 30%) in size class (15.5-17.4cm) to (11, 12.6 and 15.1%) in size class (31.4-33.4cm) and (27.5-29.4%) at the same three stations, respectively.

Mollusks was ingested in size class (15.5- 15.4cm) by 9%, increased in the following length groups and recorded the highest percentage value 17% in the two size classes (25.5- 27.4cm) and (27.5-29.4cm) at El Nasr, while decreased in the diet composition at the following size groups. At the two other stations, mollusks reached their highest level in food composition at size class (25.5-27.4cm) by 23%.

Algae were found in the diet composition of most all sizes of *Sparus aurata* then disappeared in size class (21.5-23.4cm) and (25.5-27.4cm).

Size groups (cm)	No.	Crustacea	Mollusks	n Bardawil lag Polychaetes	Algae	Part of fish	UM	Seagrasses
13.5-15.4	3	34	13	30	12	6	5	0
15.5-17.4	30	42.5	9	23	12.3	5.2	8	0
17.5-19.4	43	43	10.5	22	6	0	12.5	6
19.5-21.4	10	47	14	15	5.6	4	7.4	7
21.5-23.4	7	55	14	12	0	3	4	12
23.5-25.4	6	56	16.8	11.7	4	0	4.3	7.2
25.5-27.4	9	61	17	11	2	0	6	3
27.5-29.4	6	61	17	6	2	7	5	2
29.5-31.4	2	62	11	10.5	5	5.5	3	3
31.5-33.4	2	63	10	11	6	2	4	4

Table 4. The percentage of diet composition (%) of different size classes of Sparusaurata at EL-Nasr station in Bardawil lagoon during 2017.

Table 5. The percentage of diet composition (%) of different size classes of *Sparus aurata* atIgzwan station in Bardawil lagoon during 2017.

Size groups (cm)	No ·	Crustacea	Mollusks	Polychaetes	Algae	Part of fish	UM	Seagrasses
13.5-15.4	62	31	20.1	28.5	6	5.4	9	0
15.5-17.4	36	35	21	23.7	1	6.3	9	4
17.5-19.4	61	43	13.3	22.7	2	4	9	6
19.5-21.4	28	43	10.6	13	5.2	10	9	9.2
21.5-23.4	18	50	15	14	8.4	0	5	7.6
23.5-25.4	13	52	15	12	9	8	2.1	1.9
25.5-27.4	15	52	23	10	0	0	5.5	9.5
27.5-29.4	10	52.4	12.1	15.1	10	4.4	6	0
29.5-31.4	2	53	18	12.5	6.7	0	2.7	7.1
31.5-33.4	1	55.2	14.2	12.6	6.8	5.2	4	2

	а	<i>urata</i> at Tul	ul station in	Bardawil lag	oon dur	ing 2017.		
Size groups (cm)	No.	Crustacea	Mollusks	Polychaetes	Algae	Part of fish	UM	Seagrasses
13.5-15.4	62	35	14	30	6	5	10	0
15.5-17.4	36	36	18.6	24	1	8.3	8.1	4
17.5-19.4	61	41	13.3	22	2	8.7	8	5
19.5-21.4	28	43	10.6	15	5.2	10	9	7.2
21.5-23.4	18	45	16.6	14	8.4	0	5	11
23.5-25.4	13	52	15	12	9	8	2.1	1.9
25.5-27.4	15	52	23	10	0	0	5.5	9.5
27.5-29.4	10	52.3	15	15.1	8.2	2	7.4	0
29.5-31.4								
31.5-33.4								

Table 6. The percentage of diet composition (%) of different size classes of Sparusaurataat Tulul station in Bardawil lagoon during 2017.

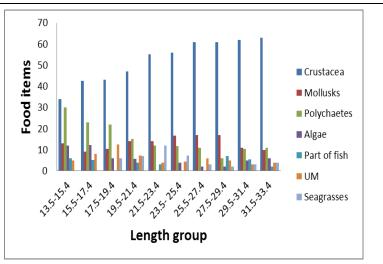


Fig. 5. The percentage of diet composition (%) of different size classes of *Sparus aurata* at EL-Nasr station in Bardawil lagoon during 2017.

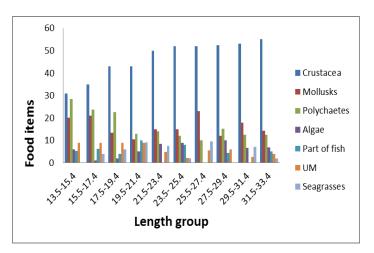


Fig. 6. The percentage of diet composition (%) different size classes of *Sparus aurata* at Igzwan station in Bardawil lagoon during 2017.

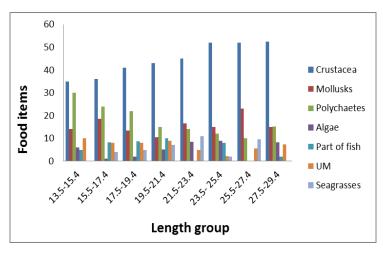


Fig. 7. The percentage of diet composition (%) of different size classes of *Sparus aurata* at Tulul station in Bardawil lagoon during 2017.

1-3-Feeding intensity

Stomach fullness has been categorized into three classes namely: empty, half and full. Generally, the intensity of feeding in *Sparus aurata* at three stations clearly indicates a low rate of feeding activity (Tables 6, 7 and 8). Fishes with stomach half full, and full of food constituted 53.57%, 53.21% and 50.48% of all analyzed individuals at the three studied stations (El Nasr, Igzwan and Tulul) during 2017, respectively. Whereas, those with stomachs that were empty or with traces of food represented 42.03%, 26.22% and 30.97% of the total specimens at the same stations, respectively.

When studying the monthly variation in intensity of feeding of *Sparus aurata*, it was noticed that the feeding activities were quite high during in September (91.67%), January (81.48%) and December (68.97%) at El Nasr, Igzwan and Tulul stations, respectively. There were minimal rate of feeding intensity in October (32.14% and 39.58%) El Nasr and Tulul. While the minimal rate of feeding intensity was clear in December (33.33%) at Igzwan station.

Months	No	State of stomachs						
WIOIIUIS	INO	Full	%	Half	%	Empty	%	
May	60	26	43.33	5	8.33	30	50.00	
Jun	47	26	55.32	7	14.89	14	29.79	
July	61	30	49.18	4	6.56	27	44.26	
Aug	28	24	85.71	1	3.57	3	10.71	
Sep	24	22	91.67	2	8.33	А	А	
Oct	56	18	32.14	8	14.29	30	53.57	
Nov	43	19	44.19	4	9.30	20	46.51	
Dec	27	15	55.56	3	11.11	9	33.33	
Jan	40	15	37.50	5	12.50	20	50.00	

Table 7. Monthly variation in the intensity of feeding of *Sparus aurata* at El Nasr station in Bardawil lagoon during 2017.

Remarks : Data expressed as percentage A = No food in class occurred.

Months	No	No State of stomachs							
withins	INU	Full	%	Half	%	Empty	%		
May	78	29	37.18	26	33.33	23	29.49		
Jun	42	28	66.67	10	23.81	4	9.52		
July	36	29	80.56	3	8.33	4	11.11		
Aug	31	21	67.74	5	16.13	5	16.13		
Sep	34	19	55.88	4	11.76	11	32.35		
Oct	46	19	41.30	7	15.22	20	43.48		
Nov	35	20	57.14	5	14.29	10	28.57		
Dec	60	20	33.33	10	16.67	20	33.33		
Jan	27	22	81.48	А	А	5	18.52		

Table 8. Monthly variation in the intensity of feeding of *Sparus aurata* from Igzwanstation in Bardawil lagoon during 2017.

Remarks : Data expressed as percentage A = No food in class occurred.

Table 9. Monthly variation in the intensity of feeding of Sparus aurata from Tulul stationin Bardawil lagoon 2017.

Months	No						
wonths	INO	Full	%	Half	%	Empty	%
May	59	29	49.15	18	30.51	12	20.34
Jun	72	28	39.89	23	30.94	21	29.17
July	47	29	61.70	А	А	18	38.30
Aug	37	21	56.76	7	18.92	9	24.32
Sep	46	19	41.30	8	17.39	19	41.30
Oct	48	19	39.58	6	12.50	23	47.92
Nov	34	20	58.82	4	11.76	10	29.41
Dec	29	20	68.97	3	10.34	6	20.69
Jan	38	22	57.89	7	18.42	9	23.68

Remarks : Data expressed as percentage A = No food in class occurred.

DISCUSSION

The food and feeding habits of seabreams have been studied by many authors (Blaber, 1974; Coetzee and Baird, 1981; Wassef and Eisawy, 1985; Rosecchi, 1987; Rosecchi and Nouaze, 1987; Papaconstantinou and Caragitsou, 1989; Harvath *et al.*, 1990; Buxton and Clarke, 1992; Abdel-Rahman and Abdel-Barr, 2003 and Osman and Mahmoud, 2009).

Seabreams inhabit tropical and temperate coastal water. They found near the shore in shallow inlet and bays less often at moderate depths. Generally, seabreams are carnivorous feed on crustacean, mollusks and small fishes which they crush with their molar form teeth, but some species feed also on seagrasses and algae (**Bauchot and Smith, 1983**). Diet selection varies with species and environments, **Ellis** *et al.* (1976).

In the present study *Sparus aurata* were found to consume a wide range of food items ranging from of crustaceans (42.0%), mollusks and polychaetes constituted 24.0% and 20.0%, respectively. Fish parts contributed abou (4.0%), algae (5.0%), undetermined, sediment (3.0%) and seagrassees (2.0%) were represented by the lowest percentage, this is similar to **Golanei** *et al.* (2006).

In the present study crustaceans, mollusks and polychaetes formed the major food group this is agreement with (Elham and Eisawy, 1985) on studying the feeding habit of *Sparus aurata* in Med eastern Mediterranean Sea. On the other hand Golani *et al.* (2006) and Hana and Elmor (2015) found that crustaceans, supplemented by cephalopods and green algae formed the major food group for *Diplodus puntazzo*.

In the present study, In September the fish preferred crustaceans, algae Parts of fish, mollusks, polychaetes and undetermined In October and November. the fish preferred the sea grasses during the period from May to July, this is similar to **Abdel-Rahman and Abdel-Barr (2003)** and **Abou-Seedo** *et al.* (1990) on studying the feeding habit of *Diplodus noct* in Kuwait Bay, *Rhabdosargus haffara* in Suez Canal (Al-Oraimi, 1996), some Sparid fishes from Northern Sinai coasts of Red Sea (Ahmed, 1999) and *Diplodus annularis* in Benghazi coast on the Mediterranean Sea (Buzaid, 2008). Generally, the food extent demands and ability for food acquisition increase with fish development (Honda, 1984).

In the present study crustaceans and algae increased as the size increased while polychaetes decreased as the fish size increased. Crustaceans were found in all length groups of *S.aurata*, mollusks ingested in size class (15.5-15.4 cm) by 13% increase in the following length groups and recorded the highest value 17 and 23% in size class (25.5-29.4cm), Algae were found in all length groups of *Sparus aurata*. Which is agreement with **Hana and Elmor (2015)**.

In the present study intensity of feeding is subject to seasonal changes, activity being rather low during October and November than other time of the year. The decrease in feeding rate during October and November for immature and adult fish might be attributed to changes in water temperature and food availability rather than to the breeding of effect of fish in such months. **Mazzola and Rallo (1981)** recorded similar lower feeding activity of *Sparus aurata* in Italy during winter months. Also **Wassef and Abu EL Wafaa (1985)** proved that *Sparus aurata* farmed in Egypt feeds at a lower during winter, December to February, when water temperature was below $16^{\circ}c$.

CONCLUSION

Sparus aurata feed on a wide variety of prey types: crustaceans, mollusks, polychaetes, green algae, seagrasess, parts of fish and undermined matter. The crustaceans, mollusks and polychaetes, were the major food item all year round and it was found in all length groups.

In the present work is defining the relationships between *Sparus aurata* with other fishes in Bardawil lagoon, in order to understand the dynamic of this regional ecosystem. Beside results from diet composition of *Sparus aurata* may have direct implications for aquaculture.

REFERENCES

Abdel-Rahman, M. and Abdel-Bar, B. (2003). Biological studies on fisheries of family Sparidae in Alexandria waters. Ph.D. Thesis. Alex. Univ. Dep. Of Oceanography.

Abecasis, D.L.; Bentes, R.; Coelho, C.; Correia, P. G.; Lino, M.; Monteiro, S.; Goncalves, J. S.; Ribeiro, and Erzini, K. (2008). Ageing seabreams: A comparative study between scales and otoliths. Fisheries research, 89: 37-48.

Abou-Seedo, F.; Wright, J. M. and Clyton, D.A. (1990). Aspect of the biology of Diplodus noct Kotschyi; (Sparidae) from Kuwait Bay. Cybium. 14(3): 217-223.

Ahmed, A. I. (1999). Biological and ecological studies on some sparid fishes from SouthernSinai coasts (Red Sea). Ph.D. Fac. Sci., Suez Canal Univ., 261pp.

Al-Oraimi, A. M. (1996). Fisheries and biological studies on Rhabdosargus haffara (family: Sparidae) in Suez Canal. M.Sc. Fac. Sci., Suez Canal Univ., ARE. 161pp.

Bauchot, M. L. and Smith J. L. B. (1983). Sparidae. In: FAO species identification sheets for fishery purposes. (Western Indian Ocean Fishing area 51). vol.4 (W. Fisher and G. Bianchi; eds) FAO, Rome.

Blaber, S. J. M. (1974). Field studies of diet of Rhabdosargus holubi. J. Zool. Lond., 173: 407-417.

Buxton, C, D. and Clarke, J. R. (1992). The biology and bronzebream, Pachynetopon grande (Teleostei: Sparidae) from the South-east Cape Coast, South Africa. S. Afr. J. Zool. 27(1) 21-33.

Buzaid, E. M. (2008). By-catch analysis of the trawling nets on Benghazi Coast – Libya. M.Sc. Fac. Nat. Res. Omar Al-Mukhtar Univ., Libya, 195pp.

Coetzee, P. S. and Baird, D. (1981). Age, growth and food of Cheimerius nufar (Eherenberg, 1820) (Sparidae), collected off St Croix Island, Algoa Bay. S. Afr. J. zool., 16(3): 137-143.

Elham, W. and Eisawy, A. (1985). Food and feeding habits of wild and reared gilthead bream *sapuras aurata L.* Institute of Oceanography and Fisheries , Alexandria ,Egypt, Cybium , 9 (3): 233-242.

Ellis, J. E.; Wiens, J. A. and Rodell, C. F. (1976). Aconceptual model of diet selection as an ecosystem process. J. Theor. Biol., 60:93-108.

El-Mor, M. and E-Maremie, H.A. (2008). Feeding Habits of the Nokt Diplodus noct, from Southern Sinai, Gulf of Suez, Red Sea, Egypt, Arabian Aquaculture Society Journal, Vol. 3 No 1.

Godfriaux, B. L. (1969). Food predatory demersal fish in Hauraki Gulf. 1. Food and feeding habits of the snapper Chrysophyrs auratus. N. Z. Mar. Freshw. Res., 3: 518-544.

Golani, D.; Öztürk, B. and Basusta, N. (2006). Fishes of the Eastern Mediterranean. Turkish Marine Research Foundation, Istanbul, Turkey. 259 pp.

Hana, M. S. and El-Mor, M. (2015). Feeding Habits Of The Sharp Snout Sea Bream, *Diplodus Puntazzo* (Cetti, 1777) (Teleostei: Sparidae) From Benghazi Coast, Eastern Libya. Zoology Department, Faculty of Science, Omar Almokhtar University, P.O.box 919 El-Bayda, Libya. Int. J. Bioassays, 4 (05), 3860-3865.

Honda, H. (1984). Food acquisition patterns in some demersal telosts, Tohoku. J. Aqric. Res. 35 (1), pp. 33-54.

Horvath, M. L.; Grimes, C. B. and Huntsman, G. R. (1990). Growth, mortality, reproduction and feeding of Knobbed progy, *Calamus nodosus*, along the South eastern united State Coast, Bull. Mar. Sci., 46(3): 677-687.

Hynes, H. B. (1950). The food of fresh water sticklebacks (Gasterosteus aculeatus and Pygosteus pungitius) with a review of methods used in studies of food fishes. J. Anim. Ecol., 19: 36-58.

Hyslop, E. J. (1980). Stomach contents analysis – a review of methods and their applications. J. Fish Biol., 17: 411-429.

Mazzola, A. and Rallo, B. (1981). Further experience in the intensive culture of sea bream *Sapura aurata L*, J. world Maricul . Soc., 12(2) 137:42.

Osman, E. and Mahmoud, M. (2009). Feeding biology of *Diplodus sargus* and *Diplodus vulagaris* (teleostei, Sparidae) in Egyptian Mediterranean waters. W. J. of F. and Mar. Sci. 290-296.

Papaconstantinou, C. and Caragitsou, E. (1989). Feeding interaction between two sympatric species *Pagrus pagrus* and *Phycis phycis* around Kastellorizo Island (Dodecanese, Greece). Fish. Res., 7:329-342.

Pillay, T. V. R. (1952). A critique of the methods of study of food of fishes, J. Zool. Soc. India, 4: 181-199.

Rosecchi, E. (1987). L'utilization de *Diplodus annularis, Diplodus sargus, Diplodus vulgaris* et Sparus aurata (Pisces, Sparidae) dans le Golfe due lion et lagunes littorals. Rev. Trav. Inst. Peches Marit., 49 (3&4): 125-141.

Wassef, E. and Abu EL Wafaa, M. (1985). Effect of varying dietary protlens on the growth and body composition of gilthead sea bream *Sapura aurata L*, (unpublished data). J. Egypt Vet, Med, Ass., 45(1): 41-52.

الملخص العربى

التركيب الغذائي لأسماك الدنيس Sparus aurata بمنخفض البردويل - شمال سيناء - مصر

سماح علي مقبل'، جابر دسوقي إبراهيم حسنين'، نسرين قدري ابراهيم' ومحمد سالم أحمد" ل قسم الثروة السمكية والأحياء المائية، كلية العلوم الزراعية البيئية، جامعة العريش. ل قسم علوم البحار، كلية العلوم، جامعة قناة السويس. ل كلية الاستزراع المائي والمصايد البحرية، جامعة العريش.

الملخص العربى

تم دراسة التركيب الغذائي لأسماك الدنيس Sparus aurata بمنخفض البردويل وتمت الدراسة على عدد (٦٠٩) عينة من أسماك الدنيس. والتى تم تجميعها شهريًا في الفترة من مايو ٢٠١٧ إلى يناير ٢٠١٨ بواسطة شباك الدبة. وتم دراسة العادات الغذائية وتغيراتها الشهرية والتغيرات الملحوظة في نوعية وكمية الغذاء بالنسبة للطول وشدة الاغتذاء، وقد أظهرت الدراسة أن شدة الاغتذاء منخفضة في الأسماك تحت الدراسة وتزيد شدة الاغتذاء في الدنيس في أشهر سبتمبر، وديسمبر ويناير لكلا من محطات النصر، والتلول واغزيوان على التوالى. كما وجد أن أسماك الدنيس فى بحيرة البردويل تتغذى على القشريات والرخويات والديدان الشوكية وأجزاء من الأسماك والأعشاب البحرية بالاضافة إلى الطحالب وجزء من تربة القاع غير معروف التصنيف. كما أظهرت الدراسة أن ولاعشاب البحرية بالاضافة إلى الطحالب وجزء من تربة القاع غير معروف التصنيف. كما أظهرت الدراسة أن ولذ أوضحت الدراسة أيضًا أن نسبة القشريات والرخويات والديدان الشوكية وأجزاء من الأسماك ولاعشاب البحرية بالاضافة إلى الطحالب وجزء من تربة القاع غير معروف التصنيف. كما أظهرت الدراسة أن ولذ أوضحت الدراسة أيضًا أن نسبة القشريات والحوليات خال شماك المولية والخرامية أن ولقد أوضحت الدراسة أيضًا أن نسبة القشريات والمحالب في أسماك الدنيس ترداد بزيادة الأطوال. ولقد أوضحت الدراسة أيضًا أن نسبة القشريات والطحالب في أسماك الدنيس ترداد بزيادة الأطوال. ولقد أوضحت الدراسة أيضًا أن نسبة القشريات والطحالب في أسماك الدنيس ترداد بزيادة الأطوال. ولقد أوضحت الدراسة أيضًا أن نسبة القشريات والطحالب في أسماك الدنيس ترداد بزيادة الأطوال. بينما تقل نسبة التغذي على الديدان الشوكية والرخويات بزيادة الأطوال. والهدف من البحث هو تحديد العلاقة بين أسماك الدنيس