# SELECTING OPTIMUM METHOD FOR SOWING CANOLA CROP (BRASSICA RAPUSL)

# AL-Gezawe, A. A. I .\*

#### **ABSTRACT**

The aim of this research is to study the effect of some manual and mechanical planting methods on canola crop yield. Three manual as well as two mechanical methods of planting canola crop were conducted. Mechanical planting methods were carried out under four different forward speed. Manual and mechanical planting methods were evaluated in terms of field capacity and field efficiency, plant characteristics, crop yield, energy requirements and planting cost. The main results in this study can be summarized in the following points:

\*The heihest yield (1580 kg/fed) was obtained by using pneumatic planter with row spacing of 40 cm, while lowest yield (924 kg/fed)was obtained by using manual broadcasting method.

\*The heihest value of cost per feddan (300 L.E/fed)was obtained by using manual transplanting method, while the lowest value(14.8L.E./fed)was obtained by using seed-drill.

It is recommended to use the pneumatic planter at a forward speed 4 km/h for planting canola crop to maximize crop yield and minimize planting cost.

#### **1. INTRODUCTION**

anola plant grown primarily for the production of oil .Where tanks second in the world in terms of vegetable oils after soyabeans. Grown widely in North America and Canada is one of the first countries producing canola crop accounting for 63 % of total oil producer. Also considered crop fifth world in were the world trade after rice, wheat, corn, and cotton. Oils extracted from plant canola containing 94% saturated fatty acids, and only 6% unsaturated fatty acids and the proportion of oil in the grain from 45% to 50% (Dr. Bahaa EL-Din Makky professor of crop National Research Center newspaper Al-Aram 13/3/2010 ). Reach Egypt,s oil production does not exceed 10%. Therefore should pay attention to the planting of canola plant during

\* Researcher of Agric. Res. I nst., Agric. Res. Center, Dokki, Egypt.

the winter season where is the economic gain because it is high productivity without being influenced by the situation of the soil where graciously in most types of land. The twenty most important vegetables in the world planting in total area of about one million hectares, with an annual production of about ten million metric. El-shal (1987) concluded that the pneumatic planter is too effective for all seeds and grains of different sizes and shapes under special suction pressure and feed plate speed to produce high uniformity of seeds distribution and high filling percentage .As well as, Moustafa (1993) mentioned that the highest number of vegetative branches and the highest yield were obtained under pneumatic planter. Mechanical planting (pneumatic planter and seed drill) saved about 67.6 and 31.6%, respectively of seeds per feddan compared by manual planting. He also added that the mechanical planting treatment produced heavy grains. Abdou (1995) investigated different methods of planting to recommend the most of profitable system, he concluded that using of seed-drill gave the highest sound seedling compared with row planter. Imbabi (1996) indicated that the planting by machine in flate soil surprised the planting in furrow soil in all the mechanical criteria evaluation. Jamal et al., (2000) sown canola using four different sowing techniques included drill, broadcast, furrow and ridge with 4 replecation in random arrangement. The result showed that highest grain yield and yield compormls were recorded when seed were grown with ridge sowing. Grain yield in ridge sowing were higher by 45.31 and 28 %than broadcast, drill and furrow sowing methods respectively. Gamal et al. (2001) found that canola sowing by seed drill with a suitable raw width of 40 cm gave the highest yield and the lowest energy consumption compared with manual planting and planter. El Sayed et al. (2001) concluded that the highest yield of canola seeds (1450 kg/fed) was obtained by using seed-drill with row spacing of 40 cm, and the lowest yield (682.84 kg/fed) was obtained by using manual sowing with row spacing of 60 cm. Gomaa (2003) compared the performance of two types of planters (pneumatic and mechanical) in cowpea planting. He found that the best seed germination, seed scratterig, planting depth and total yield were obtained under planting forward speed of 3.16 km/h. Also he said that the best results of planting uniformity and total yield were obtained with pneumatic planter compared to mechanical planter. Yehia et al. (2005) reported that the grain

emergence percentage of cowpea using pneumatic planter was higher than using manual planting, seed drill and mechanical planter in flat and furrow soil. They added that the optimum grain emergence of 99.1% was obtained by using pneumatic planter in furrow and minimum of 62.44 % was obtained by using manual planting in flat soil. Also they reported that the highest seed productivity (1313 kg/fed) was obtained by using pneumatic planter in furrow soil.

So, the objectives of the present study are to investigate some manual and mechanical methods for canola planting and select optimum machine forward speed.

## 2. MATERIALS AND METHOD

The main experiments were carried out during the agricultural season 2012 / 2013 at Kafr El-Hamam research station, Sharkia Governorate.

## 2.1. MATERIALS:

**2.1.1. The used crop:** (canola crop –sarw 4 variety), Mass of 1000 seeds, (4 - 4.3 gm)

2.1.2. Sowing machines:

- Mounted seed-drill (Gaspardo): 21 rows, spacing of 12 cm and seed rate of 2.3 kg/fed.

- **Pneumatic planter (KOYMAK)**: 4 rows, spacing of 40 cm and working width 160 cm. No. of cells on the disk of 40 cells, seed rate 1.5 kg/fed.

- **Tractor Universal 650–M:** of (75 Hp -55.93 kW) was used as a power source with all sowing implements.

#### 2.2. METHODS:

The experimental area was about 2275  $m^2$  divided into five similar plots (455  $m^2$  each) to be sown by the different sowing methods.

#### 2.2.1. Experimental conditions:

- **Sowing methods:** Five sowing methods were investigated (manual broadcasting - manual in ridge - manual transplanting- seed drill and pneumatic planter)

- Manual transplanting: After 30 days from sowing. No. of plant  $/m^2$  19 plant row spacing of 60 cm. investigated

- Manual in ridge: Row spacing of 60 cm with seed rate of 3.7 kg.

The mechanical sowing methods were carried out under four different forward speeds of 2.2, 4.0, 5.3 and 6.3 km/h.

### 2.3. MEASUREMENT:

**2.3.1. Actual Field capacity:** was the actual average time consumed during planting equation, (**Keppner et al. 1982**):

$$F.C_{act} = \frac{60}{Tu + Tl}, \quad (fed/h)$$
(1)

Where:  $F.C_{act} = Actual field capacity.$ 

 $T_u$  = Utilization time per feddan in minutes.

 $T_1$  = Summation of lost time per feddan in minutes.

**2.3.2. Field efficiency:** is calculated by using the values of the theoretical field capacity and actual field capacity rates as, (**Keppner et al. 1982**):

$$\eta_{\rm f} = \frac{F.C_{\rm act}}{F.C_{\rm th}} \times 100 \quad (\%) \tag{2}$$

Where:  $\eta_f$  = Field efficiency.

**2.3.3. Germination ratio:** A sample of 100 seeds was germination and replicated three times before planting to investigate seed germination.

**2.3.4. Plant emergency:** was calculated by the following formula after three weeks from planting date.

Em. = 
$$\frac{P}{d} \times 100$$
, (%) (3)

Where: P = Average number of plants per 1 m<sup>2</sup>.

d = Average number of seeds delivered from metering device per 1 m<sup>2</sup>.

**2.3.5. Plant characteristics:** several plant characteristics were investigated during both flowering and harvesting stages such as:

- Average number of plant per m<sup>2</sup> (population).

- Average plant height in cm measured from soil surface to the top of the main stem.

- Average number of seeds per plant.

- Average seed yield per plant.

2.3.6. Crop yield: Yield of canola was measured as follows:

- Average grain yield kg/fed.
- Average straw yield kg/fed.
- Average total yield kg/fed.

**2.3.7. Energy consumed:** To estimate the engine power during planting process, the decrease in fuel level accurately measuring immediately after

each treatment. The following formula was used to estimate the engine power. (Hunt, 1983).

$$EP = [f.c(1/3600)PE \times L.C.V \times 427 \times \eta_{thb} \times \eta_{m} \times 1/75 \times 1/1.36], kW (4)$$

Solving equation the consumed energy can be calculated as following:

Engine power(Diesel) = 
$$3.16$$
 f.c. , kW (5)

Where: f.c = The fuel consumption, (l/h).

PE = The density of fuel, (kg/l), (for Diesel = 0.85).

L.C.V = The lower calorific value of fuel, (11.000 k.cal/kg).

 $\eta_{\text{thb}}$  = Thermal efficiency of the engine (35 % for Diesel).

427 = Thermo-mechanical equivalent, (kg.m/k.cal).

 $\eta_m$  = Mechanical efficiency of the engine (80 % for Diesel).

Hence, the specific energy consumed can be calculated as follows:

Consumed energy = 
$$\frac{\text{Engine power,(kW)}}{\text{Actual field capacity,(fed/h)}}$$
, kW.h/fed (6)

**2.3.8. Planting cost:** The total cost of planting operation was estimated using the following equation (**Awady et al. 1982**):

$$Operating cost = \frac{Machine cost (L.E/h)}{Actual field capacity (fed/h)}, L.E/fed (7)$$

Machine cost was determined by using the following equation (Awady, 1978):

$$C = \frac{P}{h} \left( \frac{1}{a} + \frac{i}{2} + t + r \right) + \left( 1.2 \text{ W.S.F} \right) + \frac{m}{144}$$
(8)

Where:

C = Hourly cost, L.E/h.	P = Price of machine, L.E.
h = Y early working hours, h/year.	a = Life expectancy of the machine, year.
i = Interest rate/year.	F = Fuel price, L.E/l.
t = Taxes, over heads ratio.	$\mathbf{r} = \mathbf{Repairs}$ and maintenance ratio.
m = Monthly average wage, L.E	1.2 = Factor accounting for lubrications.
W = Engine power, hp.	S = Specific fuel consumption, l/hp.h.

144 = Reasonable estimation of monthly working hours.

# 3. RESULTS AND DISCUSSION

The obtained results will be discussed under the following items.

### **3.1. Field capacity and field efficiency:**

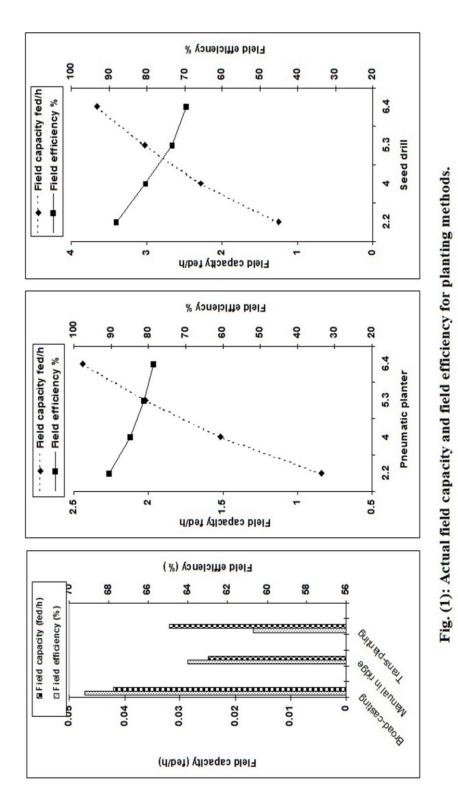
Field capacity and field efficiency significantly varies from one planting method to another. Fig.1. show the effect of forward speed on both field capacity and field efficiency of the pneumatic planter and seed drill .Results obtained show a remarkable drop in the field efficiency with consequently sharp rise in field capacity as the forward speed increased. Increasing forward speed from 2.2 to 6.4 km/h increased the field capacity from 0.84 to 2.4 fed/h and from1.25 to 3.66 fed/h. respectively. While decreased the field efficiency by 90.4 to 81.1% and from 88.1 to 69.4% respectively under the same previous conditions. The major reason for the reduction in field efficiency as the forward speed increased is due to the less theoretical time consumed in comparison with the other items of time losses. Results also show that the field capacity of manual broadcasting was 0.042 fed/h while their values were 0.025 and 0.032 fed/h under manual in ridge and manual transplanting respectively. Mean while field efficiency values were 69.20, 64.0 and 60.7 % under the same previous conditions.

## 3-2 Plant characteristics:

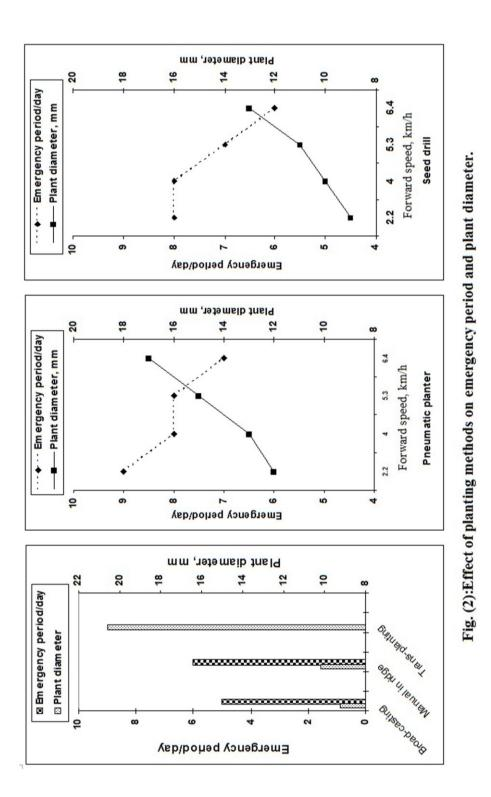
Regarding to the emergence period, Fig.2. show that the complete emergence of plant was noticed after 8, 9, 5, and 6 days under seed drill, pneumatic planter, manual broadcasting, and manual in ridge respectively

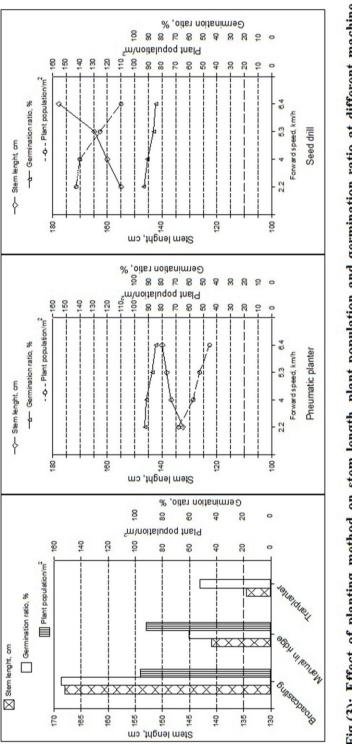
This can be attributed to the fact that the depth of planting could not be adjusted under the mechanical planting methods. Considering the plant diameter, results in Fig.2 show that stem diameter values were 9.25, 10.2 and 20.6 mm under manual broad casting, manual in ridge and transplanting. While, under mechanical planting methods increasing forward speed from 2.2 to 6.4 km/h increased stem diameter from 9 to 13 and 12 to 17 mm under seed drill and pneumatic planter, respectively.

Referring to the plant population, Fig.3. Increasing forward speed from 2.2 to 6.4 km/h, decreased plant population from 68 to 46 plant  $/m^2$  for pneumatic planter, and from 143 to 110 plant/ m<sup>2</sup> for seed drill respectively. Also Fig.3. show that the maximum stalk length of 177 cm was remarked under seed drill ,while it decreased to 168, 145, 143, and 133 for manual broadcasting, manual in ridge, manual transplanting, and pneumatic planter respectively.



- 981 -







This can be attributed to the competition between adjacent plants under seed drill, which pushed them in the vertical direction to obtain enough light. Also to the effect of forward speed and planting method on germination ratio from results in Fig.(3) increasing forward speed from 2.2 to6.4km/h decreased germination ratio from 92.8 to 86.4 % for pneumatic planter and from 93.2 to 85.7% for seed drill respectively.

While germination ratio values were 96.3, 92.1% and - for manual broadcasting, manual in ridge and manual transplanting respectively.

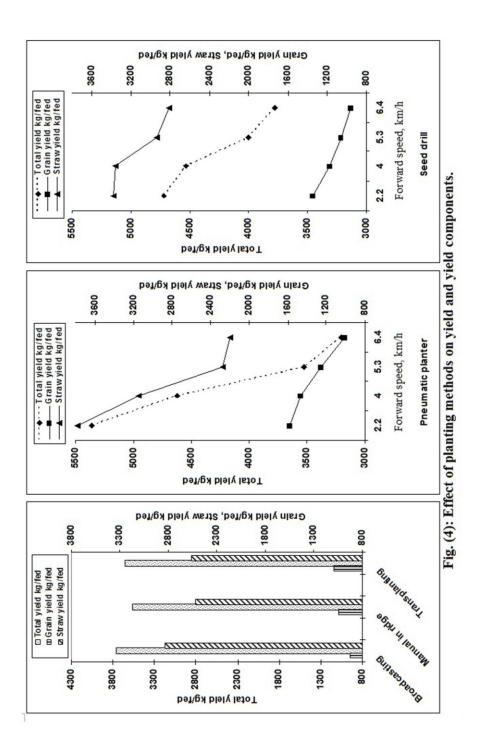
#### 3-3 The yield and yield components of canola:

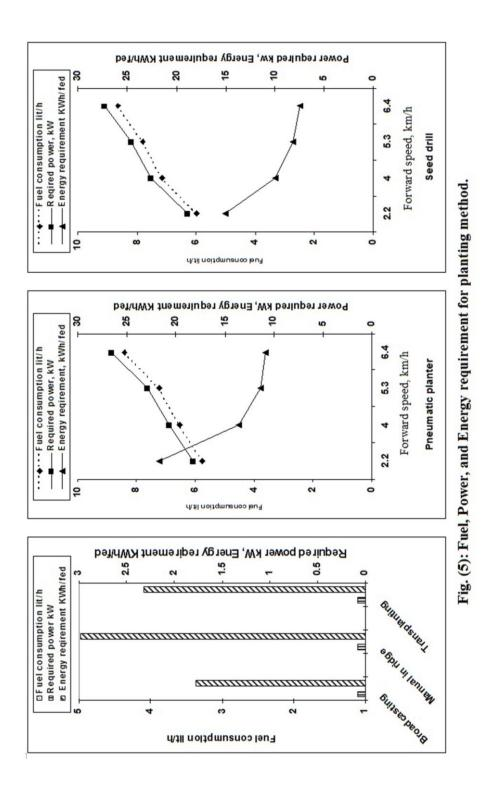
Fig.4. show the effect of planting methods on canola yield under different forward speeds. Results showed that increasing forward speed from 2.2 to 6.4 km/h decreased the seed yield of canola from 1580 to 1008 kg/fed and from 1344 to 966 kg/fed under pneumatic planter and seed drill respectively. This attributed to the low plant number due to the low emergence ratio at high forward speeds. While the average values of manual planting methods (manual broadcasting, manual in ridge and manual transplant) were 924 1050 and 1093 kg/fed, respectively. Although the plant population was 152, 43, and 19 plant/m<sup>2</sup>, manual broadcasting, manual in ridge, and manual transplant respectively. This is due to an increase in yield components of increased basal blanches and carrying the same number of fruiting branches on the main plant thus increase, the number of pods in the plant and thus increase the yield.

#### 3-4 Energy consumed:

Fig.5. show the effect of different planting methods on the consumed energy under different forward speeds. Data indicate that, increasing forward speed from 2.2 to 6.4 km/h, increased power required from 18.23 to 26.54 kW, and 18.86 to 27.33 kW, under pneumatic planter and seed drill respectively. While the trend of energy consumed was against, since it were decreased from 21.7 to 10.87 kW.h/fed and 15.08 to 7.47 kW.h/fed under the same proviso conditions. This is attributed to the increase in field capacity.

Mean while energy values were 1.77, 2.98 and 2.32 kWh/fed under manual broadcasting, manual in ridge and manual transplanting respectively.





#### 3-5 The operational cost:

The total cost of performing a field operation includes charges for the machine, the power utilized and labor. Machine cost includes deprecation, interest on investment, taxes, insurance, shelter, repairs and maintenance, lubrication and fuel. Fig.6. show the effect of forward speed on hourly and operational cost under planting methods. Results clarified that hourly cost increased by increasing forward speed, while vice versa was noticed with operational cost. Increasing forward speed, increased fuel consumption and hence increased hourly cost. The hourly cost values under different forward speeds of 2.2, 4, 5.3, and 6.4km/h with the use of pneumatic planter and seed drill were 47.5, 48.3, 49.1, and 50.4L.E./h and 51.4, 52.7, 53.4, and 54.4 L.E/h, respectively. Concerning the operational cost, it decreased by increasing forward speed. This may by due to the increase in field capacity when forward speed increased. While the average values of manual planting methods (manual broadcasting, manual in ridge and manual transplant) were 119.04, 194.50 and 300 L.E/fed, respectively.

## **4. CONCLUSION**

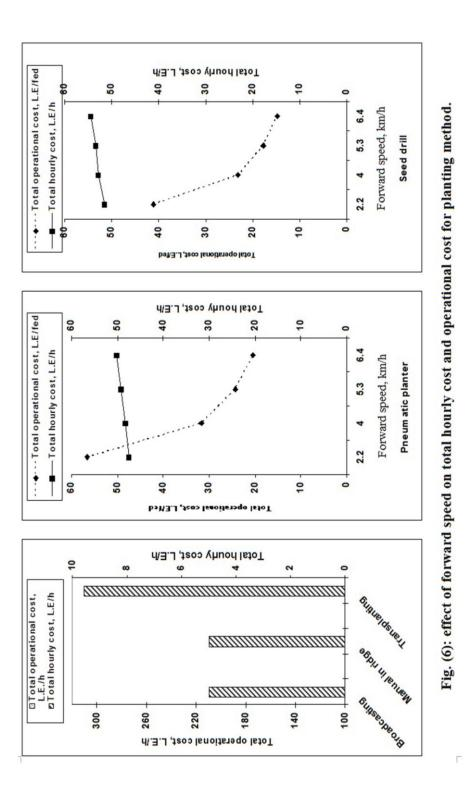
From the obtained data it could be concluded the followings:

- The maximum canola yield of 1580 kg/fed was recorded with the use of pneumatic planter under forward speed of 2.2 km/h,
- The minimum power required and maximum energy consumed of 18.23 kW and 21.7 kW.h/fed were recorded at pneumatic planter forward speed of 2.2 km/h.
- The minimum planting cost of 14.8 L.E/fed was recorded with the use of seed drill at forward speed of 6.4 km/h. compared with manual planting which recorded 300 .194.5 and 119.04 L.E/fed, for manual transplanting, manual in ridge and manual broadcasting respectively.

#### **5. REFERENCES**

Abdou, F. M; (1995): Effect of seed-bed preparation and plant population on onion crop production, The Role of Ag. Eng. IN Sustainable Development 3<sup>rd</sup> Conf. of Misr Society of Ag.Eng, 5-6 October 1995: 153 – 162

Awady, M. N. (1978): Tractor and farm machinery. Text book, Faculty of Agriculture, Ain-Shams University. Pp: 164-167.



- 988 -

- Awady, M. N; E. Y. Ghoneim and A. I. Hashish (1982): A critical comparison between wheat combine harvester under Egyptian conditions. R. S. No. 1920, Ain-Shams University. (FAO) J.
- El-Sayed, G.H; M.A., El- Attar, S. E. ,Badr, and I.,Yehia, 2001.Effect of some mechanical planting systemes on canola crop yield, 9<sup>th</sup> Conf of Misr Soc. of Ag. 10- 12 December, under Publishing .
- El-Shal, M. S.(1987): A study on usability of pneumatic planter under Egyption.
- Gamal, H. E., M. A. El-Attar., S. E. Bader and I. Yahia (2001). Effect of mechanical planting system on Canola crop yield. Misr J. Agric. Eng., 18 (4): 163-172.
- Gomaa, S.M.(2003):Performance evaluation of pneumatic and mechanical planters for cowpea planting. Misr J.Ag.Eng.,20 (4):965 979
- Hunt, D. (1983): Farm power and machinery management. 8<sup>th</sup> Ed. Iowa state Univ., Press Ames, USA. Ames, Iowa, USA: 364-368
- Imbabi, A. T., (1996) :Effect of field dimension on the performance and productivity of the planter machine for planting sun flower seeds in flat and furrow soil. Misr J.Ag.Eng.13 (3) july.
- Jamal M. khan, Rian A. Khattak and M. Asim Khan (2000): Influence of sowing methods on the productivity of canola grown in saline field. Pakistan Journal of biological. 3 (4) : 687-691.
- Kepner, R. A; K. Bainer and E. L. Barger (1982): Principles of farm machinery. 3<sup>rd</sup> Ed., AVI Pub. Com. Inc., Westport. 527pp.
- Moustafa, E.M.(1993): Mechanization of soybean crop. M. Sc. Thesis, fac. Ag. Zagazig Univ.
- Sharma, D.N., Bansal, N.K., and Jain, M. I., (1983): Design, development and testing of bullock-drawn, row seed-cum – fertilizer drill, A M A 14(2): 37 – 40.
- Srrivastava, A.C,(1993): Elements of farm machinery. Oxford and IBH publishing Co. New Delhi.
- Yehia, I.,S.E. Bader; and A. Lotfy (2005):Effect of some planting systems on cowpea crop productivity. The 13 <sup>th</sup> conference of the Misr society of Ag. Eng. 14-15 December. 670- 678.

#### الملخص العربى

اختيار الطريقة المثلى لزراعة محصول الكانولا

د. عادل أحمد إبر هيم الجيز اوى \*

إنتاج مصر من الزيوت لا يتعدى ١٠% ومعظمه من بذور القطن نبات الكانو لا يحتل المرتبة الثانية من ناحية الزيوت النباتية بعد فول الصويا ويزرع على نطاق واسع في أمريكا الشمالية وكندا بالإضافة إلى دول الاتحاد الأوربي و دول شرق أسيا .وتعتبر كندا من أوائل الدول المتجهة لمحصول الكانو لا حيث يمثل ٢٣% من جملة الزيوت المنتجة .كما يعتبر المحصول الخامس من حيث التجارة لإنتاج الزيت حيث تتراوح نسبة الزيوت المنتجة .كما يعتبر المحصول الخامس من حيث التجارة لإنتاج الزيت حيث تتراوح نسبة الزيوت المنتجة .كما يعتبر المحصول الكانو لا انه يزرع على ٩٤% أحماض دهنية غير مشبعة و ٦% فقط أحماض مشبعة .والكسب الناتج كعلف للحيوان على ٩٤% أحماض دهنية غير مشبعة و ٦% فقط أحماض مشبعة .والكسب الناتج كعلف الحيوان علي الجودة كما أن المحصول لا يحتاج إلى مياه كثيرة حيث يحتاج ما يتراوح من ٤٠ إلى ٥٠%من والجيرية والرملية كما يساعد على امتصاص الملوحة من الأراضي ويساعد على استصلاحها من هنا يعتبر نبات الكانو لا من النباتات التي يجب الاهتمام بزراعتها خلال موسم الشتاء. تم إجراء البحث في محطة بحوث كفر الحمام بالشرقية موسم الموحة من الأراضي ويساعد على استصلاحها من محصول الكانو لا من النباتات التي يجب الاهتمام بزراعتها خلال موسم الشتاء. تم إجراء البحث في محطة بحوث كفر الحمام بالشرقية موسم ٢٠١٢/ ٢١٢ بغرض اختيار أفضل الطرق لزراعة محصول الكانو لا للحصول على أعلى إنتاجية والوصول للسرعة المناسبة للزراعة .وتمت الزراعة محصول الكانو لا للحصول على أعلى إنتاجية والوصول للسرعة المناسبة للزراعة .وتمت الزراعة بطريقتين:

- الطريقة الآلية وتشتمل على:
- الزراعة بالبلانتر الهوائى على مسافة ٤٠ سم بين الخطوط الزراعة بآلة الزراعة في سطور. وتم ذلك من خلال أربع سرعات أمامية هي ٢.٢ – ٤ – ٣.٥ – ٤.٢ كم/س.
  - الزراعة اليدوية وتشتمل على:
- الزراعة بالنثر. الزراعة فى خطوط على مسافة ٦٠ سم بين الخطوط الشتل بعد ٣٠ يوم من الزراعة. تم قياس أداء الطرق المتبعة أخذا فى الاعتبار كل من السعة و الكفاءة الحقلية ؛ بعض المواصفات النباتية ؛ إنتاجية المحصول ؛ الطاقة المستهلكة و تكاليف التشغيل.

### وقد أظهرت النتائج المتحصل عليها على ما يلي:

- أعلى إنتاجية لمحصول الكانولا كانت ١٥٨٠ كجم/ الفدان مع استخدام آلة الزراعة البلانتر الهوائي عند سرعة ٢.٢ كم/ س.
- أقل قدرة مطلوبة كانت ١٨.٢٣ كيلو وات وأعلى طاقة مستهلكة كانت ٢١.٧ كيلو وات ساعة/الفدان مع استخدام البلانتر الهوائى وعند السرعة ٢.٢ كم/س.
- أقل تكلفة لعملية الزراعة كانت لآلة الزراعة في سطور وسجلت ١٤.٨٠ جنيه/ الفدان عند السرعة ٢.٤ م/س تليها البلانتر الهوائي ٢٠٥٠ جنيه/الفدان عند نفس السرعة ثُم الزراعة بالنثر تليها الزراعة على خطوط تليها الشتل وكانت ١٩٩.٠٤ – ١٩٤.٥٠ – ٣٠٠ جنيه/ الفدان على التوالي.

\*باحث - معهد بحوث الهندسة الزراعية - مركز البحوث الزراعية - مصر.